BRITISH ELECTION STUDY

British Election Study 2014-2024

Combined Waves 1-29 Internet Panel Codebook

University of Manchester University of Oxford Royal Holloway

Introduction

The British Election Study 2019-2024 is managed via a consortium of the University of Manchester, the University of Oxford and Royal Holloway, University of London. The Scientific Leadership Team is comprised of Professor Ed Fieldhouse, Professor Jane Green, Professor Geoff Evans, Dr Jonathan Mellon and Dr Christopher Prosser. The team is supported by Drs. Jack Bailey, James Griffiths and Stuart Perrett.

Wave 1

30,590 respondents took wave 1. Wave 1 was conducted by YouGov between 20th February 2014 and 9th March 2014.

Wave 2

30,219 respondents took wave 2, 26,870 of these also took wave 1. The overall wave on wave retention was 88.9%. Wave 2 was conducted by YouGov between 22nd May 2014 and 25th June 2014.

Wave 3

27,839 respondents took wave 3 of the British Election Study, 24,016 of these also took wave 2. The overall wave on wave retention was 79.4%. In total there are 21,471 respondents who took all of the first three waves of the survey, 71.0% of the respondents who originally took wave 1. Wave 3 was conducted by YouGov between 19th September 2014 and 17th October 2014.

Wave 4

31,328 respondents took wave 4 of the British Election Study. 23,542 of these also took wave 3. The overall wave on wave retention was 84.6%. There are 18,958 respondents who took all of the first four waves of the survey, 62.7% of respondents who originally took wave 1. Wave 4 was conducted by YouGov between 4th March 2015 and 30th March 2015.

Wave 5

30,725 respondents took wave 5 of the British Election Study. 28,073 of these also took wave 4, an overall wave on wave retention rate of 89.6%. 17,673 respondents took all of the first five waves of the survey, 58.5% of respondents who originally took wave 1. Wave 5 was conducted by YouGov between 31st March 2015 and 6th May 2015.

Wave 6

30,027 respondents took wave 6 of the British Election Study. 27,926 of these also took wave 5, an overall wave on wave retention rate of 90.9%. 26,112 respondents took all three election waves (4,5 and 6). 16,799 respondents took all of the first six waves of the survey, 55.6% of respondents who originally took wave 1. Wave 6 was conducted by YouGov between 8th May 2015 and 26th May 2015.

Wave 7

30,895 respondents took wave 7 of the British Election Study. 21,044 of these also took wave 6, an overall wave on wave retention rate of 70.0%. 13,309 respondents took all of the first seven waves of the survey, 44.0% of respondents who originally took wave 1. Wave 7 was conducted by YouGov between 14th April 2016 and 4th May 2016.

Wave 8

33,502 respondents took wave 8 of the British Election Study. 24,432 of these also took wave 7, an overall wave on wave retention rate of 79.1%. 11,408 respondents took all of the first 8 waves of the

survey, 37.7% of respondents who originally took wave 1. Wave 8 was conducted by YouGov between 6th May 2016 and 22nd June 2016.

Wave 9

30,036 respondents took wave 9 of the British Election Study. 27,555 of these also took wave 8, an overall wave on wave retention rate of 82.2%. 10,170 respondents took all of the first 9 waves of the survey, 33.6% of respondents who originally took wave 1. Wave 9 was conducted by YouGov between 24th June 2016 and 4th July 2016.

Wave 10

30,319 respondents took wave 10 of the British Election Study. 19,380 of these also took wave 9, an overall wave on wave retention rate of 64.5%. 7,351 respondents took all of the first 10 waves of the survey, 24.3% of respondents who originally took wave 1. Wave 10 was conducted by YouGov between 24th November 2016 and 12th December.

Wave 11

31,014 respondents took wave 11 of the British Election Study. 21,990 of these also took wave 10, an overall wave on wave retention rate of 70.9%. 6,472 respondents took all of the first 11 waves of the survey, 21.2% of respondents who originally took wave 1. Wave 11 was conducted by YouGov between 24th April 2017 and 3rd May 2017.

Wave 12

34,464 respondents took wave 12 of the British Election Study. 25,395 of these also took wave 11, an overall wave on wave retention rate of 81.9%. 5,832 respondents took all of the first 12 waves of the survey, 19.3% of respondents who originally took wave 1 Wave 12 was conducted by YouGov between 5th May 2017 and 7th June 2017.

Wave 13

31,196 respondents took wave 13 of the British Election Study. 26,669 of these also took wave 12, an overall wave on wave retention rate of 77.4%. 5,300 respondents took all of the first 13 waves of the survey, 17.5% of respondents who originally took wave 1. Wave 13 was conducted by YouGov between 9th June 2017 and 23rd June 2017.

Wave 14

31,063 respondents took wave 14 of the British Election Study. 20,393 of these also took wave 13, an overall wave on wave retention rate of 65.5%. 4,191 respondents took all of the first 14 waves of the survey, 13.9% of respondents who originally took wave 1. Wave 14 was conducted by YouGov between 4th May 2018 and 21st May 2018.

Wave 15

30,842 respondents took wave 15 of the British Election Study. 20,129 of these also took wave 14, an overall wave on wave retention rate of 64.8%. 3,206 respondents took all of the first 15 waves of the survey, 10.6% of respondents who originally took wave 1. Wave 15 was conducted by YouGov between 11th March 2019 and 29th March 2019.

Wave 16

37,959 respondents took wave 16 of the British Election Study. 20,063 of these also took wave 15, an overall wave on wave retention rate of 65.1%. 2,427 respondents took all of the first 16 waves of the

survey, 8% of respondents who originally took wave 1. Wave 16 also included a panel refresh, see below for more details. Wave 16 was conducted by YouGov between 24th May 2019 and 18th June 2019.

Wave 17

34,366 respondents took wave 17 of the British Election Study. 22,394 of these also took wave 16, an overall wave on wave retention rate of 59%. 1,882 respondents took all of the first 17 waves of the survey, 6.2% of respondents who originally took wave 1. Wave 17 was conducted by YouGov between 1st November 2019 and 12th November 2019.

Wave 18

37,825 respondents took wave 18 of the British Election Study. 25,425 of these also took wave 17, an overall wave on wave retention rate of 74%. 1,589 respondents took all of the first 18 waves of the survey, 5.2% of respondents who originally took wave 1. Wave 18 was conducted by YouGov between 13th November 2019 and 11th December 2019.

Wave 19

32,177 respondents took wave 19 of the British Election Study. 26,227 of these also took wave 18, an overall wave on wave retention rate of 69.3%. 1,394 respondents took all of the first 19 waves of the survey, 4.6% of respondents who originally took wave 1. Wave 19 was conducted by YouGov between 13th December 2019 and 23rd December 2019. 7th

Wave 20

31,468 respondents took wave 20 of the British Election Study. 17,794 of these also took wave 19, an overall wave on wave retention rate of 55.3%. 898 respondents took all of the first 20 waves f the survey, 2.9% of respondents who originally took wave 1. Likewise, 2,100 respondents (12.7%) took all waves between wave 9 (the post-EU referendum wave) and wave 20 and 3,885 respondents (19.5%) took all waves between waves 13 (the post-2017 election wave) and wave 20. Wave 20 was conducted by YouGov between 3 and 21 June 2020.

Wave 21

30,281 respondents took wave 21 of the British Election Study. 16,514 of these also took wave 20, an overall wave on wave retention rate of 52.5%. 629 respondents took all of the first 21 waves of the survey, 2.1% of respondents who originally took wave 1. Wave 21 was conducted by YouGov between 7th May 2021 and 25th May 2021.

Wave 22

28,113 respondents took wave 22 of the British Election Study. 19,241 of these also took wave 21, an overall wave on wave retention rate of 63.5%. 532 respondents took all of the first 22 waves of the survey, 1.7% of respondents who originally took wave 1. Wave 22 was conducted by YouGov between 26th November 2021 and 15th December 2021.

Wave 23

30,949 respondents took wave 23 of the British Election Study. 20,235 of these also took wave 22, an overall wave on wave retention rate of 72%. 458 respondents took all of the first 23 waves of the survey, 1.5% of respondents who originally took wave 1. Wave 23 was conducted by YouGov between 6th May 2022 and 26th May 2022.

Wave 24

This was a supplemental wave with a reduced sample size, that mainly includes only core BESIP questions. As such, 15,439 respondents took wave 24 of the British Election Study. 12,911 of these also took wave 23, an overall wave on wave retention rate of 41.7%. 252 respondents took all of the first 24 waves of the survey, 0.8% of respondents who originally took wave 1. Wave 24 was conducted by YouGov between 1st December 2022 and 14th December 2022.

Wave 25

30,407 respondents took wave 25 of the British Election Study. 19,549 of these also took wave 23 with a retention rate of 63%. 11,391 took wave 24, with a retention rate of 74%. Wave 25 was conducted by YouGov between 5th May 2023 and 23rd May 2023.

Wave 26

30,064 respondents took wave 26 of the British Election Study. 9,933 respondents who completed wave 26 also completed wave 24 (a retention rate of 64.3%); 19,942 respondents who completed wave 26 also completed wave 25 (65.6%). Wave 26 was fielded by YouGov between May 3rd 2024 and May 22nd 2024.

Wave 27

30,445 respondents took wave 27 of the British Election Study. 22,237 respondents who completed wave 27 also completed wave 26 (a retention rate of 74.0%). Wave 27 was fielded by YouGov between May 24th 2024 and 7th June 2024.

Wave 28

31,582 respondents took wave 28 of the British Election Study. 23,249 respondents who completed wave 28 also completed wave 28 (a retention rate of 76.4%). Wave 28 was fielded by YouGov between June 10th 2024 and July 3rd 2024.

Wave 29

31,098 respondents took wave 29 of the British Election Study. 24,796 respondents who completed wave 29 also completed wave 28 (a retention rate of 78.5%); Wave 29 was fielded by YouGov between July 5th 2024 and July 19th 2024. The retention rate between wave 26 and wave 29 is 72%, and the retention between wave 27 and wave 29 is also 72%.

Wave-on-wave retention

Respondents who drop out of one wave of the panel are re-invited to take later waves of the survey, and so the wave-on-wave retention rate for any pair of waves is considerably higher than the overall panel retention rate.

Waves	Frequency	Percentage	Cumulative Percentage
1	23,048	19.43	19.43
2	12,539	10.57	30.01
3	10,397	8.77	38.77
4	8,082	6.81	45.59
5	6,655	5.61	51.2
6	6,129	5.17	56.37
7	5,036	4.25	60.61
8	4,608	3.89	64.5
9	4,521	3.81	68.31
10	4,029	3.4	71.71
11	3,738	3.15	74.86
12	3,690	3.11	77.97
13	3,578	3.02	80.99
14	2,878	2.43	83.42
15	2,297	1.94	85.35
16	2,117	1.79	87.14
17	2,089	1.76	88.9
18	2,033	1.71	90.61
19	1,898	1.6	92.21
20	1,591	1.34	93.55
21	1,361	1.15	94.7
22	1,255	1.06	95.76
23	1,118	0.94	96.7
24	1,033	0.87	97.57
25	930	0.78	98.36
26	778	0.66	99.01
27	645	0.54	99.56
28	389	0.33	99.89
29	135	0.11	100
Total	118,597	100	100

Frequency distribution of waves taken by a respondent

Geography

This dataset includes the old (2010-2024) and new (2024 onwards) constituency boundaries. All geographic variables in the BES Internet Panel come from YouGov's database of panellist-specific profile data. YouGov collects these data on panellists from time to time, most often outside of our panel. We link these data (routed from postcode sector) to each of our respondents in the panel, and take the most recently observed instance of each geographic variable before the date that each respondent took our survey. In some cases, the respondent's postcode sector will overlap more than one linked geographical area. In these cases, we assume that the respondent lives in the area that the postcode sector shares the greatest overlap. As such, we advise our users to check the geographic variables in the data carefully before conducting any analyses.

We have retroactively separated respondents into the new constituencies for all waves of the panel, even though these constituencies did not exist at the time the survey was taken. This is to allow for analyses of change over time using the new boundaries.

Weights and samples

Around 30,000 respondents were interviewed in each wave (referred to as the full sample). However, for waves 1-9 we also defined a smaller core sample of around 21,000 respondents in each wave that constitute a cross-sectional group which is more representative than the full sample (i.e. the range of weights is smaller than in the full sample). From waves 1 to 21, the panel uses a European elections franchise as its sampling frame, whereafter a local elections franchise is used (following the UK leaving the EU).

For waves 1-9 we provide two cross-sectional weights for each wave, e.g. the full weight that covers all respondents who took the wave 6 survey (e.g. wt_full_W6) and the core weight that weights a smaller more representative sample of respondents (e.g. wt_core_W6). From wave 10 onwards we use an updated YouGov weighting schema (e.g. wt_new_W25) and no longer provide the core weights. For wave 10 and 11 we also provide weights using the original full weighting scheme for comparison. We recommend using the new weighting schema where it is available. We have also retrospectively calculated weights for previous panel waves using the new weighting schema.

The panel dataset includes a cumulative weight that covers respondents who have taken all waves so far in the study. Until wave 9, this weight is named with the total number of waves covered by the weight (e.g. wt_full_W1W2W3W4W5W6W7W8W9). To avoid increasingly long variable names, from wave 10 onwards we adopt a new naming convention, which covers the start and end waves of the cumulative weights (e.g. wt_full_W1_W13, which covers respondents who have taken all waves between wave 1 and wave 13).

We also include cumulative panel weights that cover smaller combinations of waves that were fielded around key electoral events:

- 2015 election pre-campaign-post waves (wt_full_W4W5W6)
- 2016 EU referendum pre-campaign-post-waves (wt_full_W7W8W9)
- 2017 election pre-campaign-post waves (wt_new_W11_W13)
- 2019 election pre-campaign-post waves (wt_new_W17W18W19)
- 2024 election pre-campaign-post waves (wt_new_W27W28W29)

For the four campaign waves (waves 5, 8, 12 18, and 28) we also provide daily weighting variables (e.g. wt_daily_W5) that cover respondents who took the survey on a particular day (see below for more information about the campaign wave sampling).

All of these weights are constructed at the regional level (i.e. Scotland, England, Wales and London are weighted separately to population values) and then adjusted to account for the oversampling of Scottish and Welsh voters.

While we have a pretty large sample of people who took wave 19 and wave 29 (15,083), there are a relatively low number of 18-24 year olds in this sample (227). This is partly because of the long gap between the two waves compared to other elections, but also because wave 19 had a lower number of 18-24 year olds than usual. As a result, it is not possible to split the weights by region, so YouGov created an overall Great Britain weight. This produces some high weights (highest five weights – 47,35, 35, 29, 29) and has a low weighting efficiency (33.4%). We are looking at ways to resolve this in a future update.

Country items

In addition to the core items, there are sets of questions written specifically for each of the nations included in this survey: England, Scotland and Wales (note that Northern Ireland is not included in this survey due to the very different political situation there).

The largest country-specific section is in Scotland, where the BES includes items inquiring about many aspects of the Scottish referendum campaign and preferences about independence.

To allow for a comparison of different devolved contexts, many of these questions are repeated in Wales.

Top up items

Top up items are asked to all respondents in the first wave that they take part in. These are generally demographic and attitudinal variables that are believed to be fairly stable over time. These include:

- Occupation
- Parent's occupation
- Country of birth
- Union membership
- Left-right values

While some of these can change, they do not need to be asked in every wave. These top up items are combined into multiwave variables that can used to identify the wave in which respondents were asked these question, which is the first wave indicated by the suffix in which the respondent appears. E.g. a question with a W1W2W3 suffix would mean that the variable is measured in wave 1 for all those who took the survey in wave 1, wave 2 for those who joined the survey in wave 2, wave 3 for those who joined the survey in wave 3 etc, whilst a variable with W3W4W5 would indicate that the question was asked to all respondents in wave 3, and then new respondents who joined in wave 4 and wave 5 in wave 4 and wave 5 respectively. Given the number of waves now completed, this has been truncated where appropriate, eg to W1_W23 if topped up in each of the waves from 1 to 23.

In addition to these variables, the BES also includes much of the information that YouGov routinely collects about all members of their panel.

- Age
- Highest qualification
- Home ownership
- Marital status
- Age left education (we already have highest qualification)
- Ethnicity
- Local authority and education authority
- Household income
- Personal income
- Household size
- Number of children in household
- Preferred daily newspaper
- Vote choice in 2010
- Religiosity
- Religious denomination
- Type of organization worked for

Having these measures from YouGov's existing data leaves more space for other important questions on the rest of the survey and avoids asking respondents for information they've already provided in the past. These variables have the prefix 'p_'. Profile variables are collected at intervals determined by YouGov and therefore should not be assumed to be measured at the time of a wave. Profile information with a wave identifier attached indicates that the profile data was the most up to date available at the time of that survey.

Playground items

The playground contains items that are only asked to subsets of respondents. Because of the number of questions asked to Scottish and Welsh respondents, initially these questions are only asked to English respondents. As survey space allowed, Scottish and Welsh respondents were added to the playground as well. These questions are primarily suggested by the community of academic users. Additionally, some questions from the previous round of the British Election Study in 2010 are included in the playground for comparability. Finally, the playground includes a number of items that the BES team felt are useful to include in the survey but didn't need to be asked to all respondents in every wave.

Campaign waves (waves 5, 8, 12, 18, and 28)

Four campaign waves (5, 8, 12, 18, and 28) were conducted as a rolling daily survey, with a subsample of respondents invited to complete the survey on each day of the campaign (the 2015 General Election campaign in the case of wave 5, the EU referendum campaign in the case of wave 8, the 2017 General Election campaign in wave 12, the 2019 General Election campaign in wave 18, and the 2024 General Election campaign in wave 28). There are five variables which record which day of the campaign a respondent completed the survey – CampaignDayW5, CampaignDayW8, CampaignDayW12, CampaignDayW18, and CampaignDayW28, which is the numeric day of the campaign period and respdateW5, respdateW8, respdateW12, respdateW18, and respdateW28, which is a formatted date variable. See above for information about the daily weighting variables (e.g. wt_daily_W5) available for the campaign wave.

Due to a technical error the party contact questions were not asked of those respondents who took the survey during the first weeks of the campaign in wave 5. It was asked of respondents who took the survey on and after April 24th 2015.

Panel refresh (wave 16)

The British Election Study Internet Panel offers huge advantages to studying British politics. So much of the current political situation can only be understood in terms of how individual voters are changing their attitudes and behaviours. The 16 waves of the panel conducted since 2014 offer an unparalleled picture of the volatile journey taken by British voters over this turbulent period.

However, panel data is not without its drawbacks. Taking all 16 waves of the panel means that a respondent would have spent more than five hours taking BES surveys over this time period. It is therefore a reasonable question to ask whether any normal person can be expected to do this, and whether even a normal person might be changed by spending so much time taking political surveys. In technical terms, these are the problems of panel attrition (politically engaged people are differentially likely to stay in a panel) and panel conditioning (taking surveys can change people's opinions or behaviours).

Unlike some studies, our panel is designed to remain cross-sectionally representative at each wave. That means that you should be able to take a sample taken in wave 13 (2017 post-election wave) and make inferences about the attitudes of people at that time. To do this, YouGov samples replacement respondents who resemble the kind of people who had dropped out. This means that the raw sample at each timepoint remains representative of the population in terms of the factors that YouGov quota samples from. However, the potential concern is that the respondents who do stay in the sample within these factors will be unusual.

For instance, imagine that the only factors that are important are whether you were below the age of 40 or above the age of 40 and political interest. Young people have lower levels of political interest than older people. For the purposes of this hypothetical we weight and sample for age but we do not observe political interest.

In wave 1, we start with half the sample over 40 and half below with both groups having reasonable levels of political interest. However, in wave 2, many of the politically disinterested will have dropped out. Because young people have lower political interest, we have lost more young people than old people. To make the sample representative again we would sample young and old voters in the correct proportions. However, the problem comes because, while the sample of young people who dropped out was disproportionately uninterested in politics, the sample who are used to replace them are just normally interested in politics. At wave 3, the same thing happens again, with politically disengaged people dropping out and those who are interested in politics staying in the panel. Repeating this over many waves will gradually make the remaining young people more and more interested in politics because the disinterested to pups tend to drop out while the politically interested topups tend to stay in.

In practice, YouGov's sampling procedures include a lot more factors than just age, so this problem should be reduced substantially. Most importantly, the sampling and weighting accounts for education, past turnout and political attention, which are probably the variables of most concern.

It is therefore an open empirical question as to whether the Internet panel's cross-sectional samples are skewed by differential attrition in practice and, if so, by how much. To test whether this was a problem (and to provide a solution), in wave 16 we conducted a panel refresh.

The idea behind this was that a new sample of 18,000 respondents (18,217 in practice) would be drawn from YouGov's panel without regards to whether they had taken part in previous BES surveys in addition to the standard goal of maximising retention. By chance, many of these respondents would have taken previous surveys, but the idea is that this 18,217 person sample represents the sample that we would expect to achieve if we started an entirely new panel with YouGov.

Because the longitudinal element of the BES is obviously highly important we did not want to risk the panel refresh interfering with long-term panel retention. To achieve both of these goals, we increased the total sample size for wave 16 to 37,959. This allows us to achieve both normal retention and a fresh sample could be simultaneously.

While there is much work left to do comparing the samples, our initial analysis does not suggest that the standard cross-sectional wave 16 sample yields meaningfully different results than our fresh wave 16 sample. Comparisons for vote intention, likelihood to vote, European Parliament vote choice and turnout are shown below using YouGov's standard weighting:

Vote intention	Fresh	Full
I would not vote	7.9	8.1
Conservative	11.7	12.1
Labour	14.3	14.1
Liberal Democrat	13.9	14.1
Scottish National Party (SNP)	2.8	2.7
Plaid Cymru	0.6	0.5
United Kingdom Independence Party (UKIP)	1.6	1.4
Green Party	6.9	6.4
Other	0.9	0.9
Change UK- The Independent Group	1.8	1.4
Brexit Party/Reform UK	18.3	18.1
Don't know	19.5	20.2

18,21 37,95 7 9

EP vote	Fresh	Full
Conservative	6.2	6.7
Labour	10.5	10.7
Liberal Democrat	19.8	20.0
Scottish National Party (SNP)	3.1	3.2
Plaid Cymru	1.0	0.9
United Kingdom Independence Party (UKIP)	1.8	1.7
Green Party	14.5	13.8
Other	2.1	2.1
Change UK- The Independent Group	3.5	3.5
Brexit Party/Reform UK	35.7	35.7
Don't know	1.8	1.8
	11,77 0	25,83 7
EP Turnout	Fresh	Full
Did not vote	35.8	35.5
Voted	62.7	63.0
DK	1.6	1.6
	18,21 7	37,95 9

Turnout intention	Fresh	Full
Very unlikely that I would vote	9.5	9.6
Fairly unlikely	3.3	3.1
Neither likely nor unlikely	4.5	4.7
Fairly likely	11.2	11.2
Very likely that I would vote	67.3	66.9
Don't know	4.2	4.6
	1821 7	3795 9

EU referendum vote intention	Fresh	Full
Stay/remain in the EU	46.7	46.5
Leave the EU	39.8	39.8
I would/will not vote	6.6	6.8
Don't know	6.83	6.88
n	18,21 7	37,95 9

In each case, the weighted fresh and standard samples do not yield hugely differing results and there is no clear indication of a bias caused by the standard cycle of attrition and replenishment. The results of the panel refresh are encouraging for the ongoing quality of the panel. Panel attrition is not random and respondents who have taken very large numbers of waves should still be analysed cautiously. However, there is no evidence so far that the overall quality of the Internet panel is declining. There is no evidence that we should be more concerned about the representativeness of an internet panel cross-section wave conducted at wave 15 than at wave 2.

However, even if it does turn out later that some important factor is affected by panel attrition and conditioning, the fresh sample in wave 16 will ensure that there is a subsample of the panel that can be

used to diagnose this problem and correct it if needed. The indicator variable for the fresh sample is fresh_sampleW16 in the panel and the relevant weight is wt_fresh_W16.

Data updates

The most recent waves of the the British Election Study may be subject to updates. Users are encouraged to check their variables carefully and report any problems they find.

Legacy file

We maintain a legacy file for retired variables that we have removed due to a lack of reliability. This includes the personality items, which were included in previous versions of the panel, but have since been removed. We do not recommend the use of these variables, but we maintain the legacy file for replication purposes.

Most important issue (MII) coding

In each wave of the British Election Study Internet Panel, respondents are asked the following question, with the option to provide an open text response: "As far as you're concerned, what is the SINGLE MOST important issue facing the country at the present time?" Any response provided is then manually coded into a range of 50 codes (mii_cat), before being further collapsed into 12 (small_mii_cat) and then 4 categories (LRAL_mii_cat).

Where a respondent mentions only one word, whether the name of a code or something clearly related, these were assigned a code accordingly. However, other responses are less clear-cut, and are therefore hand-coded individually by research associates working on the BES.

Where an individual mentioned more than one issue, for example "Health and education", their response was coded as the first one they mentioned. An effort was made to interpret misspellings or autocomplete errors, but where this was impossible these were marked as 46 – Uncoded.

To provide more information to users on these variables, what follows is a list of the codes and some exemplar responses coded under these (exemplar responses are presented verbatim), followed by two tables summarising how these codes are collapsed into a smaller number of categories in the small_mii_cat and LRAL_mii_cat variables. While the main panel and individual wave files include only these categorised variables, the original verbatim responses are available in the strings file on the BES website, should users wish to carry out their own analysis.

Open text responses in wave 26 were coded using large language models – GPT-40 from OpenAI – and not by BES research associates. As such, these variables are named mii_cat_llm, mii_small_cat_llm, and LRAL_mii_cat_llm. This approach quickly and accurately codes the open-ended survey responses for the most important issue, with the validity of this approach tested within <u>Mellon et al. (2024)</u>.

1. Health

Generally, these responses referred to the health service itself, whether directly or referencing threats to it: "NHS", "Health Service", "NHS crisis", "NHS underfunding", "Privatisation of NHS", "Junior doctors". Also included were responses such as "nhs freeloaders". Note that this code excludes Covid-19 specific responses, which have their own code from wave 20 onwards.

2. Education

Apart from just the single word "education", this also includes related responses such as "poor standards of education", "underfunding in education", "skill shortages", "university tuition fee", "state of schools", "Teacher's salaries".

3. Election outcome

This code was used when the respondent is referring to the result of a recent or upcoming election but in a way that is relatively neutral (or insufficiently negative to be coded as either pol-neg or partisanneg), or positive about a particular outcome. This includes references to internal party elections (eg those to select Theresa May's successor). Examples include: "election", "The up coming General Election", "hung parliament", "23-Jun-2016", "Ensuring the Conservative party are successful", "the next prime minister", "The possible election of Jeremy Corbyn", "Choosing the right Government!".

4. Pol-neg

Responses were coded pol-neg whenever the respondent was negative about the current states of politics or politicians in general. Examples include: "Lying politicians", "corruption", "The unelected Government", "untrustworthy MPs", "political chaos", "no strong leadership", "Lack of democracy", "Honesty", "Lack of compassion", "Indecision", "Dysfunctional political system". Complaints about media bias, regardless of the alleged direction of the bias, were coded pol-neg. Examples include: "biased media", "The media i.e. BBC and tabloids" "misinformation" and "Mainstream Media bias". However, accusations of media bias or control that explicitly reference antisemitic conspiracy theories were instead coded with other conspiracy theories as 8 – Nat ident, goals-loss.

5. Partisan-neg

Conversely, the partisan-neg code is used when individuals are negative about a specific political party or politician. Sometimes this is just the name of the party or individual (which in the context of the most important issue facing the country implies a negative interpretation), but these are also often accompanied by clearly negative statements. For example: "getting the tories OUT", "Keeping Jeremy Corbyn out of Downing Street!!", "Disposing of the Clown – Boris Johnson", "DUP being involved in forming a government", "useless Labur party". Partisan-neg is only used when a specific party or politician is explicitly named. Responses that insinuate a particular politician or party, but do not name them, are coded as pol-neg. Examples of this include: "Changing prime minister for someone truthful", "Corrupt government/prime minister" and "Corrupt dishonest government led by a habitual liar who is unfit to be PM" which are all coded as 4 – Pol-neg.

6. Societal divides

This code is used when respondents refer to division or a lack of cohesion in British society, but without making reference to either economic or cultural divides specifically. This includes references to regional division, eg "Widening gap between London and the rest of the country". Examples of responses coded this way include: "unity", "social cohesion", "Acceptance of each other's differences", "the break down of society", "healing a very divided country", "Division and lack of understanding".

7. Morals

Responses coded under morals tend to either refer to morals directly, or to issues generally considered under this grouping, e.g. "Declining moral standards", "ethics", "Lack of moral compass". It also includes responses referring specifically to the need for religious or spiritual guidance, eg "Disregard of God", "Turning away from Christian faith and values". This code is also used for non-criminal and non-religious moral behaviour that the respondent views as having a corrupting effect on society, for example "a general selfishness and concentration on money", "endemic self interest", "greed", "Lack of compassion and love", "selfishness".

8. Nat ident, goals-loss

This code is used where an individual is expressing concern about cultural change, sometimes to an extreme and prejudiced degree, but without direct reference to immigration. For example, some individuals just put "Islam", while others contextualised this: "Muslims wanting England to change to Islam.Must never happen!!!!". There was also sometimes a sense of nostalgia and loss: "Britain losing its identity". This code includes responses directly expressing opposition to Black Lives Matter: "BLM - it should be ALL INNOCENT LIVES MATTER, do not destroy British history", "BLM scum running riot", "BLM riots". However, responses that might be referencing Black Lives Matter in Wave 20 (which took place in June 2020), but do not name it specifically, are coded as 41 – Pol values – auth (e.g. "Civil unrest and anarchic protests", "Demonstrations, thuggery & vandalism", "rioting and violence"). The 'nat ident, goals-loss' code also includes responses stating their opposition to alleged conspiracies, such as "a global agenda to force us into a one world government", "stopping the new world order" or "The Elite (Klaus Schwab from the World Economic Forum)". However, conspiracy theories explicitly about Covid-19 are coded as 48 – Coronavirus.

9. Racism/discrimination

In general, this code is used where individuals identify racism or discrimination directly as the most important issue facing the country. This includes discrimination against other marginalised groups, such as those with disabilities or immigrants. Examples include: "Intolerance", "Xenophobia", "Bigotry and misinformation", "Rising racism", "The mistreatment of the windrush generation", "Abuse of disabled people's human rights". This code also includes responses expressing support for Black Lives Matter or those for whom support/opposition is ambiguous. For example: "Black Lives Matter", "Racism and Black Lives Matter movement" and "Right wing and authoritarian responses to the BLM protests".

10. Welfare

This code is used when respondents mention either the welfare system or benefits generally, including responses such as "benefits", "Welfare state", "ATOS" etc. Note that as with most of the other codes, this can be either broadly positive or negative about the welfare state, and so includes responses such as "The attack on benefits" or "Persecuting those who rely on the welfare state", but also "scroungers" and "Benefits dependency".

11. Terrorism

Responses were coded this way if they mentioned terrorism directly (even if this was qualified eg "Possible terrorism" or "Islamic terrorism"), "extremism", the name of a terrorist group such as "ISIS" or a specific terrorist act, eg "Manchester bombing" or "Murder of female MP".

12. Immigration

If a respondent mentioned immigration or related issues then this code was used – except if they specifically referenced asylum or refugees, which is coded separately below. This includes responses simply saying "immigration" or "to many migrants", as well as qualifiers or related terms such as "Illegal immigration", "Uncontrolled immigration", "the cost of immigration", "ECONOMIC MIGRATION" and "control of our borders". It also includes responses that emphasise overpopulation, except where these make explicit reference to environmental concerns (which are coded as 40 – Environment), or to global overpopulation, which is coded as 45 – Other.

13. Asylum

This code was used when respondents specifically referenced asylum or refugees, whether using solely these particular words or in the context of a longer response, eg: "too many asylum seekers/immigrants coming into our country". In some cases this included those in support of refugees, eg "Fair deal for asylum seekers", "uk should be taking in more refugees".

14. Crime

When the respondent mentioned either "crime", "Anti-social behaviour" or specific crimes it was coded this way, eg "Killings", "Knife crime", "Fraud", "Gangs". In addition, references to "law", "law and order", "legal system" and "policing" were put under this code. Additionally, responses referencing "drugs" generally or specific drugs, eg "Cannabis use" were also coded this way.

15. Europe

Responses referencing Brexit, the EU and the EU referendum were put under this code, including those which referenced the consequences of Brexit, eg: "Industries leaving UK due to brexit". Where responses were primarily negative about politicians (even if this was in relation to Brexit), this was coded as 4 – Pol-neg.

16. Constitutional

This code was used for constitutional topics (excluding devolution and Scottish independence, which are coded separately), such as mentions of "constitution" or "constitutional change", calls for changes to the electoral system, abolition of the monarchy, Welsh independence, or around the West Lothian question, eg "English voting by English MP's". It also includes responses regarding Northern Ireland's future as part of the United Kingdom, and issues related to Northern Ireland's governance, such as the Good Friday Agreement. This code also includes complaints about the current electoral system, e.g. "Fair Voting system".

17. International trade

Responses focusing on trade or related terms were coded under this category, for example "Balance of Trade", "TRADE DEFICIT", "TTIP", "Cheap Beef Imports". This included references to post-Brexit trade deals, eg "Leaving the EU with trading arrangements in place", "Probable Trade agreement with US to import chlorinated chicken". This code is also used for answers where the respondent wants the UK to be less reliant on international trade and increase self-sufficiency, or concerns about which countries will supply the UK with essential goods and commodities, eg "Where to get energy. Definitely not Russia", "Country is reliant on too many other countries for energy and investment" or "UK trade deficit, and separately lack of UK self sufficiency (fuel, etc.), leaking money out of the country and diminishing UK wealth and power."

18. Devolution

This code was used where an individual specifically referenced devolution, either on its own or in reference to a specific constituent nation of the UK, eg "Devolution of power across the UK", "Devo Max".

19. Scot-ind

Conversely this code was used when an individual made specific reference to Scottish independence or related subjects, eg: "Scottish independence vote", "Preservation of the Union", "The fight for independence", "the 'yes' vote".

20. Constitution

This code is collapsed into code 16, and so is not present in the final data.

21. Foreign affairs

This is a residual code, which captures any responses relating to foreign affairs that are not specifically about war or defence, nor referencing Brexit or the EU. For example, "global instability", "Our relationship with other nations", "Trump" It also includes references to foreign aid, eg "Foreign aid costing us billions". With regards to the 2022 invasion of Ukraine, when respondents have said the word 'conflict', 'war' or 'invasion' it is coded as 22 – War, but if they, instead, only say words such as 'Putin', 'Ukraine' or 'Russia' without other context it has gone in foreign affairs.

22. War

This code is used for specific references to war or military intervention, eg "prospect of war", "world war 3", "The new war in Iraq", "The air strikes", "Nuclear war", "War in Ukraine", "Russia's invasion". It also includes references to the opposite, the need for peace, eg "world peace".

23. Defence

Responses which focus on either "Defence" or "Security", reference the funding of the military eg "Level of Armed Forces", or specific military spending eg "Decision on renewal of Trident", but do not mention war or conflict, are coded under this category. With regards to energy, food or fuel, responses on this topic that refer to their security are coded as defence. Examples include: "food and energy security", "Energy security" or "Making our country more resilient - security/energy wise".

24. Foreign emergency

This code is used when an individual references a foreign emergency that is not specifically about war, for example "Hong Kong", "Natural disasters" or "Genocide".

25. Domestic emergency

Relatedly this code is used when the respondent refers to a particular domestic emergency affecting Britain at the time. Examples include "Flooding", "storms" and "Grenfell Tower". It also includes respondents speculating on future potential emergencies, such as running out of energy or power blackouts in the wake of Russia's invasion of Ukraine.

26. Economy-general

This code is used for any response that refers to the economy in general, whether by simply saying "economy" or related terms such as "recession" or "Financial stability". This code also includes generic references to "supply chain issues" when there is no specific reference to what is being supplied. References to strikes and labour relations are under this code too. However, this code excludes responses that are more focused on the economic consequences of Brexit, which comes under code 15 – Europe, or the Covid-19 pandemic, which is given its own code (49 – Covid-economy). It also excludes more specific references to economic phenomena, such as unemployment and inflation, which are also coded separately as below.

27. Economy-personal

Conversely this code is used when the respondent focuses specifically on their own economic circumstances or that of their family. For example: "not being able to pay my bills", "family finances", "christmas debt", "The future prospects of my kids".

28. Unemployment

This category is used for issues relating to the labour market, so when the respondent mentioned "unemployment" directly, as well as "jobs" or simply "work", it was coded under this category. However, also included are responses that refer to the conditions of work, for example "Zero hours contracts", as well as references to labour shortages.

29. Taxation

This code is used for responses mentioning "taxation" generally, "high taxes" or specific taxes, eg "Inheritance Tax". In addition, references to "Tax avoidance" and related terms are also included here.

30. Debt/deficit

This code is used for any references to public debt or "the deficit", eg "National debt", "Government debt", "Debt Crisis". It also includes references to public waste or "overspending by Government". If a respondent just says "debt" with no other context, this code is used. References to personal debt is coded under 27 – Economy-personal above.

31. Inflation

Whenever a response focuses directly on inflation, eg "inflation and interest rate rise", this code is applied.

32. Living costs

Conversely, when the response is focused more on the cost of living, this code is used. Sometimes this phrase or variants of it are used, but the code also includes references to prices of essentials eg "the price of food", "cost of gas and electric" or "Utilities", as well as the impact of wages eg "low pay and rising prices" or "falling living standards".

33. Poverty

This code is used when the response either directly references poverty or related topics, such as "food banks" or "People suffering below the breadline".

34. Austerity

References to "austerity" directly, or cuts to public services more generally, are coded under this category. Example responses include: "Cuts", "Public Services being destroyed", "Reductions in public spending leading to lack of essential services", "cut backs at local government level".

35. Inequality

This code is used for mentions of "inequality" and related concepts, such as "the wealth divide", "the massively widening gap between rich and poor", "Creating a fair society", "the split between the haves and have nots", "The young generation being let down by baby boomers". Also coded here are references to regional inequality, eg "Inequality between London/SE and rest of UK".

36. Housing

All references to housing are put under this code, including responses such as "Lack of affordable housing", "house prices", "affordable social housing", "Housing bubble". Note that this includes references to homelessness, except where the respondent was very explicit about the relationship between poverty and homelessness, where this was coded as 33 – Poverty.

37. Social care

Where the respondent specifically said social care, or related topics such as "Care for the elderly", this code was used. This included references to other forms of state-funded care, such as for children or that for disabled people, as well as carer's allowance. Where respondents mentioned both health and social care, the response was coded by whichever was mentioned first.

38. Pensions/ageing

This code covers two main themes – any mentions of pensions specifically, and references to the effects of an ageing population, eg "Cost of aging population" or "OLD PEOPLE". It also included references to specific pensions issues, such as "WASPI Women".

39. Transport/infrastructure

This code was used when respondents mentioned either transport or infrastructure generally, but also specific types of infrastructure (eg "Lack of buses", "Railways", "pot holes on the road", "energy generation", "energy provisions"), or particular infrastructure projects ("wasting money on HS2").

40. Environment

References to the environment directly, or to climate change and its consequences, are put under this code. For example, this includes responses such as "Global warming", "Confronting climate change", "Destruction of countryside", "Environmental degradation", "Sustainability", "the decline of bees due to pesticide use". This category also includes responses that challenge the existence or importance of

climate change. In addition, concerns about the effect of planning on the local environment are also coded here, eg "Building on greenbelt", "Fracking". While flooding is placed under domestic or foreign emergencies as appropriate, this code is used for references to flood prevention, or if referenced more generically as a result of climate change. Single word responses relating to "energy", "food" or "fuel" with no other context is placed in this category. Responses that worry where future energy sources will come from due to climate change concerns (eg "depleting oil supplies") go in this category, whereas general worries about where to procure energy supplies outside of the UK are coded as 17 – International trade.

41. Pol values – auth

This code – the first of those based on the political values scales – is used to code those responses that do not fit into the above policy or issue priorities, and are aligned with the authoritarian position on the social values axis. There are three main types of response coded this way. The first is issue-based, where the respondent references a political issue in line with authoritarian opinion: "The rise in identity politics", "Victim culture", "Political correctness gone mad", "Veganism". The second captures political tribalism, where the respondent negatively describes their perceived opposition: "Left liberalism – wokeness", "wokerati", "Left wing anarachists". The third more relates to outlook, demonstrating the authoritarian preference for hierarchy, order and tradition, and pessimism where this is lacking: "respect for authority", "social order", "Safety of all residents", "The importance of discipline", "social decline". Responses that say that there is a lack of respect for authority or from young people are placed in this category, eg "lack of discipline and respectfulness amongst children of school age", "No respect for authority and very poor leadership", "Respect for elders". However, when the response is a vaguer and does not specify who or what is being disrespected, or is lamenting the lack of mutual respect within society, the response is coded as 7 – Morals, eg "Lack of respect & care", "Lake of respect for each other", "Disregard and disrespect".

42. Pol values – liberal

This code is used similarly to 'Pol values – auth', but on the other side of the axis. In this way, related policy issues are responses such as "animal welfare", "state intrusion into privacy", "IP Bill", "Dignity in dying", "Protecting the BBC", "Internet neutrality". Tribal opposition is captured in responses like "Fascism", "Nationalism", "The rise of far-right groups such as Britain First", "jingoism", "alt right", "Populist nationalist authoritarianism". Finally, responses that more relate to the liberal outlook include "freedom", "Tolerance", "Access to justice", "Civil Liberties", "Freedom of speech", "Human rights", "peace and compassion".

43. Pol values – right

The next political values code captures those response that align with the right-wing pole of the economic values axis. Policy priorities mentioned put under this code include: "unions getting more power", "bbc licence fee", "Nanny state", "too much red tape", "Inefficient Government/Civil Service". Tribal opposition is represented by responses such as: "The evils of socialism" "Far Left", "Marxism", "Communists". While responses that more generally express this outlook include: "People's lack of responsibility", "Too much government", "Statism", "The Work Shy".

44. Pol values – left

The final political values code is for responses that sit on the left of the economic values axis. Policy or issues priorities mentioned that are coded this way include: "privatisation of public services", "Workers rights". While responses that are more tribally opposed to a group, ideology or identity coded like this are: "Capitalism", "Neo Liberalism", "corporatism", "Extreme Right Wing Views", "Banking Cartel", "The Bourgeoisie", "multi national companies". Finally, those responses placed in this category that reflect the left-wing economic outlook are: "Redistribution of wealth", "Social Justice", "Lack of empathy towards the less fortunate in society", "economic injustice".

45. Other

Any response that clearly mentioned a political issue or policy area but could not be placed in any of the previous categories was coded under this category.

46. Uncoded

Conversely, this code is used for those responses which cannot be coded as they are unintelligible, are excessively vague as to what aspect of politics they are getting at (eg "So many issues, not sure where to start", "attitudes", "our future"), do not relate to politics or society in any meaningful way or when it is impossible to choose between multiple possible codes.

47. Referendum unspecified

This code is used when the respondent refers to a referendum but it is not clear which one they are referencing, whether that for Scottish Independence, for leaving the EU, or another.

48. Coronavirus

This code is used from wave 20 onwards for all references to Covid-19, except those where the primary focus is on the economic effects of the pandemic. Examples include: "Coronavirus pandemic", "Covid-19", "Track, test and isolate to drastically reduce Covid 19", "People ignoring self distancing". Indirect references to Coronavirus, its effects, the response to it and its aftermath are also coded this way. This includes "getting everything back up and running", "getting freedom back in this country", "Getting life back to normal", "Loss of personal freedom", "travelling abroad" and "the fact that thousands of Indians and Pakistanis havebeen allowed into the country without being tested, therefore bringing the virus into the country". Responses that downplay the importance of Covid-19 or suggest that it is a conspiracy (e.g. "the plandemic") are also coded here.

49. Covid-economy

This code was also introduced in wave 20 to capture concern about the impact of the Covid-19 pandemic and the subsequent policy response on the economy. Examples include: "Economy during coronavirus", "Business failure due covid19", "Finding a way to protect health without killing the economy", "Managing the balance of the economy and Coronavirus", "Furlough scheme/covid".

50. Gender/sexuality/family

This code is used for references to gender, sexuality or family issues, regardless of the political perspective of the response. Specific issues in this code include abortion, LGBT+ issues, feminist and

anti-feminist perspectives, and the role and quality of contemporary family life. Examples include: "Abortion are too easy to access", "Sex is male and female", "Transgender ideology", The patriarchy", "Rape culture", "Gender Discrimination against men", "homophobia", "affecting me, it would be transphobia", "family breakdown", "marriage and the family" and "parental role and responsibilities". Note, responses about 'WASPI' women's pensions are coded as ageing/pensions. With regards to childcare, just the response 'childcare' is in the social care category, and responses about its cost (eg "cost of childcare") are in the living costs category.

	small_mii_cat		mii_cat
1	Europe	15	Europe
2	Immigration	12	Immigration
		26	Economy-general
		27	Economy-personal
		28	Unemployment
3	Economy	29	Taxation
		30	Debt/deficit
		31	Inflation
		32	Living costs
		1	Health
4	Health	48	Coronavirus
		49	COVID-economy
5	Terrorism	11	Terrorism
		33	Poverty
7	Inequality	35	Inequality
		36	Housing
8	Environment	40	Environment
		2	Education
		10	Welfare
9	Austerity/spending	34	Austerity
		37	Social care
		38	Pensions/ageing
		4	Pol-neg
10	Negativity	5	Partisan-neg
		6	Societal divides
		7	Morals
		8	Nat ident, goals loss
		9	Racism/discrimination
		14	Crime
11	Other lib-auth	21	Foreign affairs
11	Other lib-auth	22	War
		23	Defence
		41	Pol values-auth
		42	Pol values-liberal
		50	Gender/sexuality/family
12	Other left-right	43	Pol values-right
12		44	Pol values-left
		16	Consitutional
		17	International trade
		18	Devolution
13	Other	19	Scot-ind
13	other	24	Foreign emergency
		25	Domestic emergency
		45	Other
		47	Referendum unspecified
	NA	46	Uncoded

	LRAL_mii_cat		mii_cat
	···· <u>·</u> ···· <u>·</u> ····	1	Health
		2	Education
		10	Welfare
		26	Economy-general
		27	Economy-personal
		28	Unemployment
		29	Taxation
		30	Debt/deficit
		31	Inflation
		32	Living costs
1	Left-Right values	33	Poverty
		34	Austerity
		35	Inequality
		36	Housing
		37	Social care
		38	Pensions/ageing
		39	Transport/infrastructure
		43	Pol values-right
		44	Pol values-left
		49	COVID-economy
		7	Morals
		8	Nat ident, goals loss
		9	Racism/discrimination
		11	Terrorism
		12	Immigration
		13	Asylum
		14	Crime
2	Lib-auth values	15	Europe
		21	Foreign affairs
		22	War
		23	Defence
		40	Environment
		41	Pol values-auth
		42	Pol values-liberal
		50	Gender/sexuality/family
		4	Pol-neg
3	General-negativity	5	Partisan-neg
		6	Societal divides
		3	Election outcome
		16	Consitutional
		17	International trade
		18	Devolution
4	Other	19	Scot-ind
-	Other	24	Foreign emergency
		25	Domestic emergency
		45	Other
			Referendum unspecified
		48	Coronavirus
	NA	46	Uncoded

country

eligible	Created
Codes respondent's country	
¹ □ England	
² 🗆 Scotland	
³ ^D Wales	

Eligible

eligible	MULTIPLE CHOICE		W1W8W14W15W16W17W21
Are you a citizen of any of the following?		lowing?	
ukCitizen		The United Kingdom (Great Britain	and Northern Ireland)
euCitizen		Any member state of the European	Union
commonwealthCitizen		Any commonwealth country	
otherCitizen		Any other country	

eligiblenew

MULTIPLE CHOICE

W22W23W24W25W26

Are you a citizen of any of the following?

ukCitizen	The United Kingdom (Great Britain and Northern Ireland)
irishCitizen	The Republic of Ireland
maltacyprusCitizen	Malta or Cyprus
euCitizen	Any other member state of the European Union
commonwealthCitizen	Any commonwealth country
otherCitizen	Any other country

leavetoremain if eligiblenew not 1 in eligiblenew and not 2 in eligiblenew

W22W23W24W25W2 SINGLE CHOICE 6

Do you have leave to enter or remain in the UK (sometimes referred to as settled or pre-settled status)?

- ¹ O Yes
- ° 0 No
- 99 O Don't know

mii

mii SINGLE CHOICE

As far as you're concerned, what is the SINGLE MOST important issue facing the country at the present time?

ALL WAVES

- ¹ O (open [MII_text])
- ² O None
- ³ O Don't know

mii_cat

mii_cat

ALL WAVES Manually coded responses from MII_text (most important issue).

- Health 1
- Education 2
- Election outcome 3
- 4 o Pol-neg
- Partisan-neg 5
- Societal divides 6
- o Morals 7
- Nat ident, goals loss 8
- Racism/discrimination 9
- o Welfare 10
- Terrorism 11
- o Immigration 12
- o Asylum 13
- o Crime 14
- o Europe 15
- Consitutional 16
- International trade 17
- 18 Devolution
- o Scot-ind 19
- Foreign affairs 21
- o War 22
- Defence 23
- 24 O Foreign emergency

- ²⁵ O Domestic emergency
- ²⁶ O Economy-general
- ²⁷ O Economy-personal
- ²⁸ O Unemployment
- ²⁹ O Taxation
- 30 O Debt/deficit
- 31 O Inflation
- 32 O Living costs
- 33 O Poverty
- ³⁴ O Austerity
- 35 O Inequality
- 36 O Housing
- 37 O Social care
- 38 O Pensions/ageing
- ³⁹ O Transport/infrastructure
- 40 O Environment
- 41 O Pol values-auth
- 42 O Pol values-liberal
- 43 O Pol values-right
- ⁴⁴ O Pol values-left
- 45 O Other
- 46 O Uncoded
- 47 O Referendum unspecified
- 48 O Coronavirus
- ⁴⁹ O COVID-economy
- 50 O Gender/sexuality/family

small_mii_cat

small_mii_cat

ALL WAVES

Manually coded and collapsed responses from mii_cat.

- 1 O Europe
- ² O Immigration
- ³ O Economy
- ₄ o Health
- 5 O Terrorism
- 7 O Inequality
- 8 O Environment
- o Austerity/spending
- 10 O Negativity
- 11 O Other lib-auth
- ¹² O Other left-right
- 13 O Other

LRAL_mii_cat

LRAL_mii_cat

ALL WAVES

Manually coded political values dimension of MII response, collapsed from mii_cat.

- 1 O Left-right
- 2 O Lib-auth
- ³ O General-negativity
- ₄ o Other

mii_cat_llm

mii_cat

W26

Al-coded responses from MII_text (most important issue). See main documentation for more details.

- 1 O Health
- ² O Education
- ³ O Election outcome
- ₄ o Pol-neg
- 5 O Partisan-neg
- 6 O Societal divides
- 7 O Morals
- 8 O Nat ident, goals loss
- 9 O Racism/discrimination
- 10 O Welfare
- 11 O Terrorism
- ¹² O Immigration
- 13 O Asylum
- 14 O Crime
- 15 O Europe
- 16 O Consitutional
- 17 O International trade
- 18 O Devolution
- ¹⁹ O Scot-ind
- ²¹ O Foreign affairs
- 22 O War
- 23 O Defence

- 24 O Foreign emergency
- 25 O Domestic emergency
- ²⁶ O Economy-general
- 27 O Economy-personal
- ²⁸ O Unemployment
- 29 O Taxation
- 30 O Debt/deficit
- ³¹ O Inflation
- 32 O Living costs
- 33 O Poverty
- 34 O Austerity
- 35 O Inequality
- 36 O Housing
- 37 O Social care
- ³⁸ O Pensions/ageing
- ³⁹ O Transport/infrastructure
- 40 O Environment
- 41 O Pol values-auth
- 42 O Pol values-liberal
- 43 O Pol values-right
- 44 O Pol values-left
- 45 O Other
- 46 O Uncoded
- 47 O Referendum unspecified
- 48 O Coronavirus
- ⁴⁹ O COVID-economy
- 50 O Gender/sexuality/family

small_mii_cat_llm

W26

Al-coded responses from MII_text (most important issue). See main documentation for more details.

- ¹ O Europe
- ² O Immigration
- ³ O Economy
- ⁴ o Health
- ⁵ o Terrorism
- 6 O Inequality
- ⁷ O Environment
- ⁸ O Austerity/spending
- ° O Negativity
- ¹⁰ O Other lib-auth
- ¹¹ O Other left-right
- ¹² O Other

small_mii_cat_llm

Al-coded responses from MII_text (most important issue). See main documentation for more details.

- ¹ O Left-right
- ² O Lib-auth
- ³ O General-negativity
- ⁴ o Other

bestOnMII

37

W26

		OnMII- Show if MII==1	SINGLE CHOICE	ALL WAVES
W	hich	party is best able to handle this issue?		
0	0	No party is best able to handle this issue		
1	0	Conservative		
2	0	Labour		
3	0	Liberal Democrat		
4	0	Scottish National Party (SNP) if country==2		Show if country==2
5	0	Plaid Cymru if country==3		Show if country==3
6	0	United Kingdom Independence Party (UKIP)		
7	0	Green Party		
8	0	British National Party (BNP)		
11	0	Change UK – The Independent Group W15W16	5	
12	0	Brexit Party/Reform UK W16W17W18W19W20)W21W22W23W24W	25
9	0	Other party (open [bestOnMIIOth])		
99 99	0	Don't know		

Module: generalElection

turnoutUKGeneral

turnoutUKGeneral

SINGLE W1W2W3W4W5W10W11W12W15W16W17W18 CHOICE W20W21W22W23W25W26W27W28

Many people don't vote in elections these days. If there were a UK General Election tomorrow\$turnoutText, how likely is it that you would vote? (W1W2W3W4W10)

Many people don't vote in elections these days. The UK General Election is being held on May 7th. How likely is it that you will vote? (W5)

Now thinking about UK General Elections. If there were a UK General Election tomorrow, how likely is it that you would vote? (W15W16W20W21W22W23W25W26)

Many people don't vote in elections these days. The UK General Election is being held on December 12th. How likely is it that you will vote? (W17W18)

Many people don't vote in elections these days. The UK General Election is being held on July 4th. How likely is it that you will vote? W27W28

- ⁵ O Very likely that I would vote
- ⁴ Fairly likely
- ³ O Neither likely nor unlikely
- ² O Fairly unlikely
- ¹ O Very unlikely that I would vote
- 99 O Don't know

decidedVote

W4W5W11W12W17W18W27 decidedVote SINGLE CHOICE W28 If you do vote in the General Election, have you decided which party you will vote for, or haven't you decided yet? 1 • Yes, decided 2 0 No, not decided yet 3 0 Will not vote 99 99 Don't know

genElecTurnoutRetro

SINGLE CHOICE W6W7W13W18W19

Talking to people about the General Election on May 7th, we have found that a lot of people didn't manage to vote. How about you – did you manage to vote in the General Election?

¹ O Yes, voted

- • No, did not vote
- 99 O Don't know

earlyElecSupport

SINGLE CHOICE

W11

Do you support or oppose the decision to call an early general election?

- ¹ O Strongly oppose
- ² O Oppose
- ³ O Neither oppose nor support
- ^₄ O Support
- ^₅ O Strongly support
- 99 O Don't know

generalElectionVote

ge	ene	ralElectionVote	SINGLE CHOICE			V12W13W14W15W16 V23W24W25W26W27	
And if there were a UK General Election tomorrow, which party would you vote for?							
lft	here	e were a UK General El	ection tom	orrow, which party	would you vote f	for? (W24)	
Wł	nich	party is that? (W5W17	7W18W27V	V28)			
W	nich	party did you vote for	? (W6W13V	W19W29)			
0	0	I would not vote					
1	0	Conservative					
2	0	Labour					
3	0	Liberal Democrat					
4	0	Scottish National Par	ty (SNP)			Show if country==2	
5	0	Plaid Cymru				Show if country==3	
6	0	United Kingdom Inde	pendence F	Party (UKIP)			
7	0	Green Party					
8	0	British National Party	(BNP)				
11	0	Change UK – The Inde	ependent G	iroup (W16)			
12	0	Brexit Party/Reform I (W16W17W18W19W		3W24W25)			
12	0	Reform UK (W21)					
13	0	Independent Candida	ate (W17W1	18W19W22W23)			
9	0	Other (open [general	ElectionVot	teOth1])			

99 0 Don't know

generalElectionVoteTIG

		ralElectionVoteTIG there were a UK General Election tomorrow, which party w	SINGLE CHOICE vould you vote for?	W15
0	0	I would not vote		
1	0	Conservative		
2	0	Labour		
3	0	Liberal Democrat		
4	0	Scottish National Party (SNP)	Show if country==2	2
5	0	Plaid Cymru	Show if country==3	}
6	0	United Kingdom Independence Party (UKIP)		
7	0	Green Party		
11	0	The Independent Group		
9	0	Other (open [generalElectionVoteOth1TIG])		
99 99	0	Don't know		

		etsIHaveAFew a have any regrets about how you voted in the gene	SINGLE CHOICE eral election?	W13W19W W6 29
1	0	Yes		
0	0	No		
99 99	0	Don't know		
VC	otin	gWish if regretsIHaveAFew==1	SINGLE CHOICE	W6W13W19W29
Нс	w d	o you wish you had voted?		
1	0	Conservative		
2	0	Labour		
3	0	Liberal Democrat		
4	0	Scottish National Party (SNP)	Show	if country==2
5	0	Plaid Cymru	Show	if country==3
6	0	United Kingdom Independence Party (UKIP)		
7	0	Green Party		
8	0	British National Party (BNP)		
9	0	Other (open [generalElectionVoteOth1])		
12	0	Brexit Party/Reform UK W19		
13	0	An independent candidate W19		
99 99	0	Don't know		

re	gre	tsIHaveAFewEU	SINGLE CHOICE	W9W10W11W14W15W16W 17	
lf y	ou v	oted in the EU referendum on 23rd Jun	ie 2016, do you have any r	egrets about how you voted?	
	Thinking back to the 2016 Brexit referendum, if you voted in the EU referendum in 2016, do you have any regrets about how you voted? W16				
1					
1	0	Yes			
0	0	No			
3	0	l did not vote			

99 O Don't know

reasonForVote

reasonForVote

W6W13W1 SINGLE CHOICE 9W29

Which one of the reasons on this card comes closest to the main reason you voted for the party you chose?

Which one of the following reasons comes closest to the main reason you voted for the party you chose? W19

- ¹ O I always vote that way
- ² O I thought it was the best party
- ³ O I thought that party had the best candidate
- ⁴ O I really preferred another party but it had no chance of winning in this constituency
- ⁵ Other [ReasonForvoteOth]
- • None of these
- 99 O Don't know

partyPreferred if reasonForVote in [4]

W13W19W SINGLE CHOICE 29

Which party did you really prefer?

- ¹ O Conservative
- ² O Labour
- ³ O Liberal Democrat
- ⁴ O SNP if country==2
- ⁵ O Plaid Cymru if country==3
- ¹² O Brexit Party/Reform UK
- ⁷ O Green Party
- 6 O UKIP
- ⁹ O Other [partyPreferredOth open]
- 99 O Don't know

voteMethod

voteN	/let	thod W6W19W2 SINGLE CHOICE 9
Thinkin	g ba	ck to Election Day, which of the following describes how you cast your ballot?
voteMethod _1	0	I voted by post
voteMethod _2	0	I visited the polling station on my own
voteMethod _3	0	I visited the polling station with another person who voted
voteMethod _4	0	I visited the polling station with someone who did NOT vote
voteMethod _5	0	Someone else voted for me (proxy voting)
voteMethod _99	0	Don't know

vote	Me	thod	SINGLE CHOICE	W9
How di	d yo	u cast your vote in the EU referendum? W9		
1	0	In person		
2	0	By post		
3	0	By proxy (someone else voted on my behalf)		
9999	0	Don't know		

voteMethod

SINGLE CHOICE

W13

Thinking back to Election Day, which of the following describes how you cast your ballot?

- ¹ I voted by post
- ² O I visited the polling station on my own
- ³ O I visited the polling station with someone
- ⁵ O Someone else voted for me (proxy voting)
- 9999 O Don't know

voteMethodb if localTurnoutRetro==1

SINGLE CHOICE

W25W26

Thinking back to Election Day, which of the following describes how you cast your ballot?

¹ o I voted by post
 ² o I visited the polling station
 ⁵ o Someone else voted for me (proxy voting)
 ⁹⁹⁹⁹ o Don't know

askedForID if localTurnoutRetro==1

SINGLE CHOICE

W25W26W 29

Were you asked for voter identification before you voted?

1	0	Yes
0	0	No
9999	0	Don't know/don't remember

attemptTurnout if localTurnoutRetro==0	SINGLE CHOICE	W25W26W 29
Did you go to the polling station to try to vote in t	the local elections on May 4th? (W25)	
Did you go to the polling station to try to vote in t	he local elections May 2 nd ? (W26)	
Did you go to the polling station to try to vote in t	he General Election on July 4th? (W29)	
Did you go to the polling station to try to vote in t	the General Election on July 4th? (W29)	

- ¹ o Yes
- ° o No
- 9999 O Don't know/don't remember

reasonForTurnaway if attemptTurnout==1

{multiple order=randomize} W25W26W 29

Why were you not able to vote at the polling station?

reasonForTurnaway_1 Couldn't find name on electoral register reasonForTurnaway_2 Didn't have valid voter identification reasonForTurnaway_3 My voter identification was not accepted Polling station was not open reasonForTurnaway_4 reasonForTurnaway_5 Another reason reasonForTurnaway_111 None of these Don't know reasonForTurnaway_99 1 0 Yes 0 0 No 9999 Don't know 0

reasonNonVoter if localTurnoutRetro==0

{single order=randomize} W25W26W 29

What is the main reason you did not vote?

1	0	l forgot
2	0	I was not interested
3	0	I was too busy
4	0	I didn't like any of the choices
5	0	I was not registered to vote
6	0	I didn't have the correct photographic identification
7	0	I was away at the time
8	0	I was unwell / I have a disability that made it impossible to vote
9	0	I couldn't get to the polling state/vote by post
10	0	The weather was too bad to go and vote
11	0	The queue to vote was too long
12	0	I was not allowed to vote at the polls, even though I tried
13	0	I requested but did not receive a postal ballot
14	0	I requested but could not vote by proxy
15	0	I did not know where to vote
16	0	I did not feel I know enough about the choices
17	0	Other
9998	0	Prefer not to say

generalElectionVoteSqueeze

generalElectionVoteSqueeze if decidedVote in [2,9999]

SINGLE W5W17W18 CHOICE

Which party do you think you are most likely to vote for?

- 0 0 I would not vote
- 1 Conservative
- 2 Labour 0
- 3 Liberal Democrat
- 4 Scottish National Party (SNP) 0
- 5 • Plaid Cymru
- 6 United Kingdom Independence Party (UKIP) 0
- 7 • Green Party
- 8 • British National Party (BNP)
- 9 • Other (open [generalElectionVoteOthwish])
- 12 • Brexit Party/Reform UK (W17W18)
- 13 • Independent Candidate (W17W18) (open [generalElectionSqueezeInd])
- 99 Don't know 99

Show if country==2

Show if country==3

W27W28

generalElecCertainty

generalElecCertainty- Show if generalElectionVote in [1,2,3,4,5,6,7,8,9]

W1W2W3W4W5W11W W17W SCALE 12 18W26

You said that you would be most likely to vote for \$generalElectionVotetext in a General Election. How certain are you that you would vote for this party?

max	7
min	1
dk	9999

generalElecCertainty- Show if generalElectionVote in [1,2,3,4,5,6,7,8,9] and getsNewPlayground==1]

SCALE W17W18W27W28

You said that you would be most likely to vote for \$generalElectionVotetext in a General Election. How certain are you that you would vote for this party?

max	7
min	1
dk	9999

generalElecCertainty2

<pre>generalElecCertainty2 if generalElectionVoteSqueeze in [1,2,3,4,5,6,7,8,9,11,12,13] and getsNewPlayground==1]{scale 1 7 dk = 1 dk_text="Don't know"}</pre>	W17	7W18W27W
	SCALE	28
You said that you would be most likely to vote for \$generalElectionVote certain are you that you would vote for this party?	etext2 in the Gene	ral Election. How

max	7
min	1
dk	9999

partydiffconlab

pa	arty	/diffconlab	SINGLE CHOICE	W5W11W14W15W16W17W2 7W28
Сс	onsic	dering everything the Conservative and Labo	ur Parties stand for,	would you say that:
1	0	There is a great difference between them		
2	0	There is some difference		
3	0	There is not much difference between them		
99 99	0	Don't know		

bestLeaderCampaign

⁶ O

⁷ O

0

¹⁰ O

0

0

99 99

	bestLeaderCampaign	SINGLE CHOICE	W5W6
	Thinking overall about how the par party leader do you think is perform	ty leaders are performing during the election campaign, which have been approximately a set of the term of the many set of the term of ter	nich
	Thinking overall about how the par leader do you think performed best	ty leaders performed during the election campaign, which t? (W6)	party
1	0	David Cameron	
2	0	Ed Miliband	
3	0	Nick Clegg	
4	0	Nicola Sturgeon (Scotland only)	
5	0	Leanne Wood (Wales only)	

Nigel Farage

Natalie Bennett

None/no leader

Don't know

All leaders equally good

worstLeaderCampaign

worstLeaderCampaign

SINGLE CHOICE

W5W6

And, overall, which party leader do you think has performed worst during the election campaign thus far? (W5)

And, overall, which party leader do you think performed worst during the election campaign? (W6)

1	0	David Cameron
2	0	Ed Miliband
3	0	Nick Clegg
4	0	Nicola Sturgeon (Scotland only)
5	0	Leanne Wood (Wales only)
6	0	Nigel Farage
7	0	Natalie Bennett
0	0	None/no leader
10	0	All leaders equally good
99 99	0	Don't know

debateOneWatch

deb	at	eOneWatch		W5W8W12W	
			SINGLE CHOICE	18	
		see or hear all or part of the first nation s held on April 2 nd ?	ally televised debate among	the seven party	leaders
		see or hear all or part of the nationally t that was held on 19th November on ITV		ris Johnson and	Jeremy
¹ 0)	Yes			
° 0)	No			
99 99 O)	Don't know			
املم	~ #				
leba	Ĵτ	eTwoWatch			
deb	at	eTwoWatch	SINGLE CHOICE	W5W8W12	W18
		see or hear all or part of the second nat	ionally televised debate amo	ng the five party	/ leaders

Did you see or hear all or part of the nationally televised Question Time Leaders Special debate between Boris Johnson, Jeremy Corbyn, Jo Swinson and Nicola Sturgeon that was held on 22nd November on the BBC? W18

- ¹ O Yes
- ° 0 No
- 99 0 Don't know

debateClimateWatch

SINGLE CHOICE W18

Did you see or hear all or part of the nationally televised debate on climate change between Jeremy Corbyn, Jo Swinson, Nicola Sturgeon, Adam Price and Sian Berry that was held on 28th November on Channel 4?

1	0	Yes

- ° o No
- 99 O Don't know

debateThreeWatch

debateThreeWatch

SINGLE CHOICE W5W8W12

Did you see or hear all or part of the nationally televised interviews with the three party leaders (David Cameron, Ed Miliband and Nick Clegg) that was broadcast on April 30th?

- ¹ O Yes
- ° 0 No
- 99 O Don't know

debateFourWatch

debateFourWatch

SINGLE CHOICE W18

Did you see or hear all or part of the nationally televised debate between Rishi Sunak, Richard Burgon, Jo Swinson, Nicola Sturgeon, Adam Price, Sian Berry and Nigel Farage that was held on 1st December on ITV?

1	0	Yes
0	0	No
99 99	0	Don't know

debateSixWatch

de	ba	teSixWatch	SINGLE CHOICE	W18
		u see or hear all or part of the nationally televised n that was held on 6th November on the BBC?	debate between Boris Jo	ohnson and Jeremy
1	0	Yes		
0	0	No		
99 99	0	Don't know		

ро	lPrefer		DYNGRID	W5W6W18W28
Hov	v much do you	agree or disagree with th	e following statement?	
Rowo	rder	randomize		
ROWS	5			
poll	PreferToFight	Parties and politicians in with furthering the publi	the UK are more concerned with figh c interest.	nting each other than
COLU	MNS			
1	0	Strong	y disagree	
2	0	Disagre	е	
3	0	Neither	agree nor disagree	
4	0	Agree		
5	0	Strong	/ agree	
9999	0	Don't k	now	

campaignTone

campaignTone

DYNGRID W5W6W12W18

In their campaigns political parties can focus on criticising the policies and personalities of other parties, or they can focus on putting forward their own policies and personalities. What is, in your view, the focus of the campaign of each of the following parties?

Roworder	randomize
ROWS	
conTone	Conservatives
labTone	Labour
ldTone	Liberal Democrats
snpTone	SNP if country==2
pcTone	Plaid Cymru if country==3
ukipTone	UKIP
grnTone	Greens
brexitTone	Brexit Party/Reform UK

COLUMNS

1	0	1 – Focuses mainly on criticising other parties
2	0	2
3	0	3
4	0	4
5	0	5 – Focuses mainly on putting forward their own policies and personalities
9999	0	Don't know

bringTogether

Do you think that the election campaign will bring together people who have different political views or will it drive them apart?

COLUMNS

- ¹ O Bring people together
- ² O Drive them apart
- 99 O Don't know

SINGLE

W18

campaignGoing		GRID	W18
How well do you think	each of the following parties' e	election campaigns are going?	
Roworder r	andomize		
ROWS			
conCampaignGoing	Conservatives		
labCampaignGoing	Labour		
ldCampaignGoing	Liberal Democrats		
brexitCampaignGoing	Brexit Party/Reform UI	<	

COLUMNS

1	o Very badly
2	o Badly
3	 Neither well nor badly
4	o Well
5	o Very well
9999	o Don't know

Module: postvote

postalapply

p	osta	alapply	SINGLE CHOICE	W5W8W12W18 W28	
	It is possible to vote by post in UK general elections. Have you applied for a postal vote for the upcoming general election on May 7 th ? W5W8W12				
	It is possible to vote by post in UK general elections. Have you applied for a postal vote for the upcoming general election on December 12th? W17				
It is possible to vote by post in UK general elections. Have you applied for a postal vote for the upcoming general election on July 4th? W28					
1	0	Yes			
0	0	No			
99 99	0	Don't know			

postalTurnout

Postalapply if postalapply==1		alapply if postalapply==1	SINGLE CHOICE	W5W8W12W18W28
An	And have you already voted (by post)?			
1	0	Yes		
0	0	No		
99 99	0	Don't know		

generalElectionVotePost generalElectionVotePost if postalTurnout==1 W5W12W18 SINGLE CHOICE W28 Which party did you vote for? 0 I would not vote 0 1 Conservative 0 2 o Labour 3 o Liberal Democrat 4 Scottish National Party (SNP) Show if country==2 0 5 • Plaid Cymru Show if country==3 6 United Kingdom Independence Party (UKIP) 0 7 • Green Party 8 British National Party (BNP) 0 9 Other (open [generalElectionVoteOth1]) 12 Brexit Party/Reform UK W17 13 • An independent candidate (open [generalElectionVotePostInd]) W17 99 Don't know 99

Module: partyldmod

partyld

partyld			SINGLE CHOICE	ALL WAVES	
Ge	Generally speaking, do you think of yourself as Labour, Conservative, Liberal Democrat or what?				
1	0	Conservative			
2	0	Labour			
3	0	Liberal Democrat			
4	0	Scottish National Party (S country==2	SNP) if	Show if country==2	
5	0	Plaid Cymru if country==	3	Show if country==3	
6	0	United Kingdom Indeper W1W2W3W4W5W6W7	ndence Party (UKIP) W8W9W10W11W12W13W14W15W16W17	W18W19	
7	0	Green Party			
8	0	British National Party (BN W1W2W3W4W5W6	NP)		
11	0	Change UK – The Indepe W16	ndent Group		
12	0	Brexit Party W16W17W1	18W19W20		
12	0	Reform UK W21W22W23	3W24W25		
9	0	Other party (open [party	yldOth1])		
10	0	No – None			
99 99	0	Don't know			

partyIdTIG

pa	arty	Id1TIG	SINGLE CHOICE	W15	
Ge	Generally speaking, do you think of yourself as Labour, Conservative, Liberal Democrat or what?				
1	0	Conservative			
2	0	Labour			
3	0	Liberal Democrat			
4	0	Scottish National Party (SNP)		Show if country==2	
5	0	Plaid Cymru		Show if country==3	
6	0	United Kingdom Independence Party (U	IKIP)		
7	0	Green Party			
11	0	The Independent Group			
9	0	Other party (open [partyIdOth1TIG])			
10	0	No – None			
99 99	0	Don't know			

partyIdANES if pidversion ==1

SINGLE CHOICE

W16

Generally speaking, do you usually think of yourself as Conservative, Labour, an independent, or what?

- ¹ O Conservative
- ² O Labour
- ³ O Liberal Democrat
- ⁴ O Scottish National Party (SNP)
- ^₅ O Plaid Cymru
- ⁶ O United Kingdom Independence Party (UKIP)
- ⁷ O Green Party
- ¹¹ O Change UK The Independent Group
- ¹² O Brexit Party/Reform UK
- ° O Other
- ¹⁰ O No preference
- 98 O An independent
- 99 O Don't know

Show if country==2

Show if country==3

pi	dan	yCSES if pidversion==2	SINGLE CHOICE	W16		
Do	Do you usually think of yourself as close to any particular party?					
1	0	Yes				
2	0	No				
99 99	0	Don't know				

pidsqueezeBSA if pidanyBSA in [2,99]			SINGLE CHOICE	W16	
Do	Do you think of yourself as a little closer to one political party than to the others?				
1	0	Yes			
2	0	No			
99 99	0	Don't know			

or	pid	dBSA if pidanyBSA==1 squeezeBSA==1 party is that?	SINGLE CHOICE	W16
1	0	Conservative		
2	0	Labour		
3	0	Liberal Democrat		
4	0	Scottish National Party (SNP)		Show if country==2
5	0	Plaid Cymru		Show if country==3
6	0	United Kingdom Independence Party (U	IKIP)	
7	0	Green Party		
11	0	Change UK – The Independent Group		
12	0	Brexit Party/Reform UK		
9	0	Other party (open [partyldOth1])		
10	0	No – None		
99 99	0	Don't know		

partyIdCSES if pidanyCSES==1 or pidsqueezeCSES==1]

SINGLE CHOICE

W16

Show if country==2

Show if country==3

Which party do you feel closest to?

- ¹ O Conservative
- ² O Labour
- ³ O Liberal Democrat
- ⁴ O Scottish National Party (SNP)
- ⁵ Plaid Cymru
- ⁶ O United Kingdom Independence Party (UKIP)
- ⁷ O Green Party
- ¹¹ O Change UK The Independent Group
- ¹² O Brexit Party/Reform UK
- ⁹ O Other party (open [partyIdOth1])
- ¹⁰ O No party None
- 99 0 Don't know

	French version					
ра	rtyl	d4pt if pidversion ==4	SINGLE CHOICE	W16		
Ev	en i	f you don't always support them in e	very election, which par	rty do you feel closest to?		
1	0	Conservative				
2	0	Labour				
3	0	Liberal Democrat				
4	0	Scottish National Party (SNP)		Show if country==2		
5	0	Plaid Cymru		Show if country==3		
6	0	United Kingdom Independence Party (UKIP)			
7	0	Green Party				
11	0	Change UK – The Independent Group				
12	0	Brexit Party/Reform UK				
9	0	Other party (open [partyldOth1])				
10	0	No party – None				
99 99	0	Don't know				

German version

partyId5pt if pidversion==5

SINGLE CHOICE

W16

Many people in Britain feel close to a particular political party for a longer period of time even if they occasionally vote for another party. What about you? In general terms, do you feel attached to a particular political party? And if so, which one?

- ¹ O Conservative
- ² O Labour
- ³ O Liberal Democrat
- ⁴ O Scottish National Party (SNP)
- ⁵ O Plaid Cymru
- ⁶ O United Kingdom Independence Party (UKIP)
- ⁷ O Green Party
- ¹¹ O Change UK The Independent Group W16
- ¹² O Brexit Party/Reform UK W16W17
- ⁹ O Other party (open [partyIdOth1])
- ¹⁰ O No-None
- 99 O Don't know

Show if country==2

Show if country==3

partyIdSqueeze

partyldSqueeze- Show if partyld in [10,9999]

SINGLE CHOICE ALL WAVES

Do you generally think of yourself as a little closer to one of the parties than the others? If yes, which party?

- ¹ O Conservative
- ² O Labour
- ³ O Liberal Democrat
- ⁴ O Scottish National Party (SNP)
- ^₅ o Plaid Cymru
- O United Kingdom Independence Party (UKIP)
 W1W2W3W4W5W6W7W8W9W10W11W12W13W14W15W16W17W18W19
- ⁷ O Green Party
- ⁸ O British National Party (BNP) W1W2W3W4W5W6
- ¹¹ O Change UK The Independent Group (W16)
- ¹² O Brexit Party (W16W17W18W19W20)
- ¹² O Reform UK W21W22W23W24W25
- ⁹ O Other (open [partyldSqueezeOth1])
- ¹⁰ O No-None
- 99 O Don't know

- Show if country==2
- Show if country==3

partyIdSqueeze1TIG

partyIdSqueeze1TIG- Show if partyIdTIG in SINGLE W [10,9999] CHOICE 15 Do you generally think of yourself as a little closer to one of the parties than the others? If yes, which party? 1 Conservative 0 2 o Labour 3 Liberal Democrat 0 4 • Scottish National Party (SNP) Show if country==2 5 Show if country==3 • Plaid Cymru 6 United Kingdom Independence Party (UKIP) 0 7 • Green Party 11 The Independent Group 0 9 • Other (open [partyIdSqueezeOth1TIG]) 10 0 No – None 99 99 Don't know

pi	pidsqueezeCSES if pidanyCSES in [2,99]] SINGLE CHOICE W16				
DC	o yo	u feel yourself a little closer to one of	the political parties than the other	S ?	
1	0	Yes			
² o No					
99 99 O Don't know					

partyIdStrength

[1	partyldStrength- Show if (partyld in [1,2,3,4,5,6,7,9, 11, 12] or partyldSqueeze in [1,2,3,4,5,6,7,9, 11,12])				
W	ould	d you call yourself very strong, fairly strong, or not very		ALL WAVES	
1	0	Very strong			
2	0	Fairly strong			
3	0	Not very strong			
99 99	0	Don't know			

pidstrengthANES - Show if (partyIdANES in [1,2,3,4,5,6,7,11, 12]

SINGLE CHOICE

W

16

Would you call yourself strong \$partyANES or not very strong \$partyANES?

- ¹ O Strong
- ² O Not very strong
- 99 O Don't know

pidstrengthCSES if partyIdCSES in [1,2,3,4,5,6,7,8,9,11,12]	SINGLE CHOICE	W 16
Do you feel very close to this party, somewhat close	, or not very close?	

³ O Very close

² O Somewhat close

- ¹ O Not very close
- 99 O Don't know

pidstrengthBSA if partyldBSA in W [1,2,3,4,5,6,7,8,9,11,12] SINGLE CHOICE 16 Would you call yourself very strong \$partyBSA, fairly strong, or not very strong? 16 ^a o Very strong \$partyBSA 16 ^a o Very strong \$partyBSA 16 ^a o Not very strong \$partyBSA 16 ^a o Fairly strong 16 ^a o Fairly strong 16 ^b o Not very strong 16

French version		W
pidstrength4 if partyId4pt in [1,2,3,4,5,6,7,8,9,11,12]	SINGLE CHOICE	16
Would you say that you are usually very close, fairly clos this party?	e, not very close, or not close at all t	0

- ⁴ O Very close
- ³ Fairly close
- ² O Not very close
- ¹ O Not close at all
- 99 O Don't know

German version

pidstrength5 if partyId5pt in [1,2,3,4,5,6,7,8,9,11,12]

SINGLE CHOICE

All in all, how strongly or weakly attached are you to this party?

- ⁵ O Very strongly
- ⁴ O Strongly
- ³ Moderately
- ² O Weakly
- ¹ O Very weakly
- 99 O Don't know

electionInterest

electionInterest

SINGLE CHOICE

W4W5W6W11W12W13W17W 18W27W28

How interested are you in the General Election that will be held on May 7th this year? (W4W5) How interested were you in the General Election that was held on May 7th this year? (W6) How interested are you in the General Election that will be held on December 12th this year? (W17W18)

How interested are you in the General Election that will be held on July 4th this year? W27W28

- 4 O Very interested
- ³ O Somewhat interested
- ² O Not very interested
- ¹ O Not at all interested
- 99 O Don't know

W 16

German election study version

interest5pt if interestversion==1

SINGLE CHOICE

W 16

In general terms, how interested in politics are you?

- ⁵ O Extremely interested
- ⁴ O Very interested
- ³ Moderately interested
- ² O Slightly interested
- ¹ O Not interested at all
- 99 O Don't know

BES FSF Version W interest4pt if interestversion==2 SINGLE CHOICE How interested would you say you are in politics? Would you say you are...

- ⁴ O Very interested
- ³ Fairly interested
- ² O Not very interested
- ¹ O Not at all interested
- 99 O Don't know

	Butler and Stokes version					
		st3pt if interestversion==3 nuch interest do you generally have in what's goir	SINGLE CHOICE	16		
3	0	A good deal				
2	0	Some				
1	0	Not much				
99 99	0	Don't know				
Ca	inad	lian version				
at	tent	tion3ptCA if interestversion==4	SINGLE CHOICE	W 16		
Ge	ener	rally, would you say that you follow politics very cl	osely, fairly closely or not much at a	?		
3	0	Very closely				
2	0	Fairly closely				
1	0	Not much at all				
99 99	0	Don't know				

Netherlands version		W
interest7pta if interestversion==5	SCALE	16
Can you indicate your degree of interest in politics		

max	7 (Very much interested)
min	1 (Not at all interested)
dk_text	Don't know
dk	9999

polAttention

polAttention	W1W2W3W4W6W7W8W10W11W13W14W15W16W17W19W SCALE 20W21W22W23W25W26W28W29
How much atten	tion do you generally pay to politics?
max	10
dk	1
dk_text	Don't know
min	0
trustMPs	
trustMPs	W1W2W3W4W6W7W9W10W12W15W16W17W18W1 SCALE 9W20W21W23W25W26W27W28W29
How much trust	do you have in Members of Parliament in general?
22 Q.V.	7 (A great deal of truct)
max min	7 (A great deal of trust) 1 (No trust)
dk_text	Don't know
dk	9999
trustYourMP	
crustrouriu	SCALE W1W2W3W4W16W17W27
How much trust	do you have in the MP in your local constituency?
max	7 (A great deal of trust)
min	1 (No trust)
dk_text	Don't know
dk	9999

trustParliamentScale

trustParlian e	mentRespons	SCALE	W17
How much do	you trust the Parliament at Westmins	ster?	
max	7 (Trust a great deal)		

	(0)
min	1 (Do not trust at all)
dk_text	Don't know
dk	9999

trustCourtsScale

trustParliamentRespons e		SCALE	10/17
How much do you trust British Courts?		SCALE	W17
max	7 (Trust a great deal)		
min	1 (Do not trust at all)		
dk_text	Don't know		
dk	9999		

trustWestminster

SINGLE CHOICE W19 W20

How much of the time do you think you can trust the government in Westminster to do what is right?

- ¹ O Hardly ever
- ² O Some of the time
- ³ O Most of the time
- ⁴ O Just about always
- 99 O Don't know

trustScotGovt if country==2

SINGLE CHOICE

W19

How about the Scottish government? How much of the time do you think you can trust the Scottish government to do what is right?

- ¹ O Hardly ever
- ² O Some of the time
- ³ O Most of the time
- ⁴ O Just about always
- 99 99 O Don't know

trustWelshGovt if country==3

SINGLE CHOICE W19

How about the Welsh government? How much of the time do you think you can trust the Welsh government to do what is right?

¹ O Hardly ever

- ² O Some of the time
- ³ O Most of the time
- ⁴ O Just about always
- 99 O Don't know

representMayDealGrid

DYNAMIC GRID

W16

Recently, Parliament voted three times on the deal negotiated by the Conservative government to leave the European Union under certain arrangements. The Prime Minister's deal would allow for reciprocity between all UK citizens currently in the EU and all EU citizens currently in the UK, would arrange to settle all accounts between the UK and the EU, and would prevent a "closed" or "hard" border between the UK and Northern Ireland. ROWS

representMayDealSelf	Do you support or oppose the Prime Minister's proposal?
representMayDeal1	Parliament first voted on January 15th. Do you think your member of Parliament voted
represent May Deal 2	In the second vote on March 12th, do you think your member of Parliament voted
represent May Deal 3	In the third vote on March 29th, do you think your member of Parliament voted

COLUMNS

2	0	Oppose
1	0	Support
99 99	0	Don't know

re	epres	sentSecondRefGrid	DYNAMIC GRID	W16
		e 14th March, Parliamen s to leave the European	t voted on a proposal to hold a second refe Union or to remain).	erendum on Brexit
ROV	VS			
re	pres	sentSecondRefSelf	Do you support or oppose this proposal t referendum** on Brexit?	o hold **a second
re	pres	sentSecondRef	Do you think your member of Parliament	voted
COL	UMN	15		
2	0	Oppose		
1	0	Support		

repr	es	entNoDealGrid	DYNAMIC GRID W16	
			DTNAMIC GRID W16	
			t voted on a proposal to leave the European Union without deals, also called no-deal Brexit.	
ROWS				
repr	es	entNoDealSelf	Do you support or oppose this proposal to have a no-dea Brexit?	Ξl
repr	es	entNoDeal	Do you think your member of Parliament voted	
COLUN	ЛN	S		
² C	2	Oppose		
1 C	C	Support		
99 99 C	C	Don't know		
auto	om	ation if getsHuddy=		W
			SINGLE CHOICE	16
		kely do you think it is ork currently done by	s that in the next 30 years robots and computers will do much	of

- ⁵ O Very likely
- ⁴ O Fairly likely
- ³ O Neither likely nor unlikely
- ² O Fairly unlikely
- ¹ O Very unlikely
- 99 O Don't know

automationEffects if getsHuddy==1

W 16

And do you think robots and computers doing more of the work currently done by humans would be good or bad for...

DYNGRID

automationEffectsSelf : you personally

automationEffectsCountry: the country as a whole

- ⁵ O Very good
- ⁴ O Good
- ³ O Neither good nor bad
- ² O Bad
- ¹ O Very bad
- 99 O Don't know

labourpeoplesvote2

SINGLE

W

16

There has been a lot of recent speculation about whether Labour would back a second referendum or 'people's vote'. Following a Labour Party meeting that took place on April 30th a Labour MP tweeted that the Labour manifesto would "not contain a pledge" to hold a referendum.
br/>cbr/>Do you agree or disagree with Labour's position on whether or not to hold another referendum on Brexit?

- ⁵ O Strongly agree
- ⁴ O Agree
- ³ Neither agree nor disagree
- ² O Disagree
- ¹ O Strongly disagree
- 99 0 Don't know

leaderLike

leaderLike	GRID	ALL WAVES
How much do you like or disl	ike each of the following party leade	rs?

roworder randomize

ROWS

likeConLeader	David Cameron	W1W2W3W4W5W6W7W8W9
	Theresa May	W9W10W11W12W13W14W15W16
	Boris Johnson	W17W18W19W20W21W22W23
	Rishi Sunak	W24W25W26W27W28W29
likeLabLeader	Ed Miliband	W1W2W3W4W5W6
	Jeremy Corbyn	W7W8W9W10W11W12W13W14W15W16W17W18W19
	Keir Starmer	W20W21W22W23W24W25W26W27W28W29
likeLDLeader	Nick Clegg	W1W2W3W4W5W6
	Tim Farron	W7W8W9W10W11W12W13
	Vince Cable	W14W15W16
	Jo Swinson	W17W18W19
	Ed Davey	W19W20W21W22W23W25W26W27W28W29
likeSNPLeader	Alex Salmond	W1W2W3
	Nicola Sturgeon	W4W5W6W7W8W9W10W11W12W13W14W15W16W17W18W19W 20W21W22W23
	Humza Yousaf	W25

	John Swinney	W26W27W28W29
likePCLeader	Leanne Wood	W1W2W3W4W5W6W7W8W9W10W11W12W13W14
	Adam Price	W15W16W17W18W19W20W21W22W23W25
	Rhun ap Iorwerth	W26W27W28W29
likeGrnLeader	Adrian Ramsey	W22W23W25W26W27W28W29
	Carla Denyer	W22W23W25W26W27W28W29
likeUKIPLeader	Nigel Farage	W1W2W3W4W5W6W7W8W9
	Paul Nuttall	W10W11W12W13
	Gerard Batten	W14W15W16
likeBrexitLeader	Nigel Farage	W17W18W19W20 W28W29
	Richard Tice	W21W22W23W25W26W27

COLUMNS

0	0	0- Strongly dislike
1	0	1
2	0	2
3	0	3
4	0	4
5	0	5
6	0	6
7	0	7
8	0	8
9	0	9
10	0	10 – Strongly like
99 99	0	Don't know

pr	mGı	rid	GRID	W1
Th	inkir	ng about past Prime Ministe	ers, do you think these Prime Ministers wer	e good or bad for Britain?
ROW	VS			
tha	atch	erGood	Margaret Thatcher	
bla	airGo	ood	Tony Blair	
COLU	UMN	IS		
1	0	Bad for Britain		
2	0	Good for Britain		
3	0	Neither		
99 99	0	Don't know		
99				

goodTimePurchase

go	ood	TimePurchase W1W2W3W4W6W7W9W10W11W14W15W16W17W SINGLE CHOICE 20				
	Do you think now is a good or a bad time for people to buy major household items (furniture, kitchen appliances, televisions, and things like that)?					
1	0	Good time to buy				
0	0	Bad time to buy				
3	0	Neither good nor bad time to buy				
99 99	0	Don't know				

mpLooksAfterConstInterest

mpLooksAfterConstInterest

SINGLE CHOICE

W4 W16

Please tell me how far you agree or disagree with the following statement: My member of parliament tries hard to look after the interests of people who live in my constituency.

How much do you agree or disagree with the following statement:

hr/>My Member of Parliament tries hard to look after the interests of people who live in my constituency. W16

- ¹ O Strongly disagree
- ² O Disagree
- ³ O Neither agree nor disagree
- ⁴ O Agree
- ^₅ O Strongly agree
- 99 O Don't know

mpLooksAfterConstituencyInteres ts

SINGLE CHOICE

W16

How much do you agree or disagree with the following statement:
br/>>br/>My Member of Parliament tries hard to look after the interests of people who live in my constituency.

- ¹ O Strongly disagree
- ² O Disagree
- ³ O Neither agree nor disagree
- ^₄ o Agree
- ⁵ Strongly agree
- 99 O Don't know

winConstituencyPlacement

winConstituencyPlaceme W10W11W12W16W17W nt W4W5 18W27W28 PLACEMENT How likely is it that each of these parties will win the General Election in your local constituency? Please drag and drop each item either onto the scale or into the "Not sure" box in order to continue with the roworder randomize ROWS winConstituencyCon Conservatives winConstituencyLab Labour winConstituencyLD Liberal Democrats winConstituencyUKIP UKIP winConstituencyTIG Change UK – The Independent Group W16W17 Brexit Party/Reform UK winConstituencyBrexit W16W17W18W27W28 winConstituencyInd An independent candidate W17W18 winConstituencyGreen Greens winConstituencySNP- Show if SNP country==2 winConstituencyPC- Show if country==3 Plaid Cymru

COLUMNS

- ° o O- Very unlikely to win
- $_{0}^{10}$ o 100- Very likely to win
- 99 99 O Not sure

winConstituencyPlacement_2

	winConstituency _2	yPlacement		1440
			PLACEMENT	W18
	Roughly what percen whole at the upcomi		ou think each of these parties will get in Great Britain	as a
r	oworder	randomize		
R	OWS			
	voteShareCon		Conservatives	
	voteShareLab		Labour	
	voteShareLD		Liberal Democrats	
	voteShareBrexit		Brexit Party/Reform UK	
	voteShareGreen		Greens	
	voteShareSNP		SNP	

voteSharePCPlaid CymruvoteShareOtherOther

COLUMNS

- ° 0% of votes
- $_{0}^{10}$ 0 100% of votes
- 99 99 O Not sure

winConstituencyConstPlacement _2

winConstituencyConstPlacement _2	PLACEMENT	W18
And roughly what percentage of the vote do you think eac constituency at the upcoming election?	h of these parties will get in your	

roworder randomize

voteShareConstConConservativesvoteShareConstLabLabourvoteShareConstLDLiberal DemocratsvoteShareConstBrexitBrexit Party/Reform UKvoteShareConstGreenGreensvoteShareConstSNP if country==2SNPvoteShareConstPC if country==3Plaid Cymru	ROWS			
voteShareConstLDLiberal DemocratsvoteShareConstBrexitBrexit Party/Reform UKvoteShareConstGreenGreensvoteShareConstSNP if country==2SNP	voteShareConstCon	Conservatives		
voteShareConstBrexitBrexit Party/Reform UKvoteShareConstGreenGreensvoteShareConstSNP if country==2SNP	voteShareConstLab	Labour		
voteShareConstGreen Greens voteShareConstSNP if country==2 SNP	voteShareConstLD	Liberal Democrats		
voteShareConstSNP if country==2 SNP	voteShareConstBrexit	Brexit Party/Reform UK		
	voteShareConstGreen	Greens		
voteShareConstPC if country==3 Plaid Cymru	voteShareConstSNP if country==2	SNP		
	voteShareConstPC if country==3	Plaid Cymru		
voteShareConstOther Other	voteShareConstOther	Other		

COLUMNS

0	0	0%	of	votes
---	---	----	----	-------

¹⁰₀ 0 100% of votes

99 99 O Not sure

winConstituencyPlacementExp

winConstituencyPlacementExp	PLACEMENT W18 would win the General Election in *this constituency*?
oworder randomize	
ROWS	
winConstituencyConExp	Conservatives
winConstituencyLabExp	Labour
winConstituencyLDExp	Liberal Democrats
winConstituencyBrexitExp	Brexit Party/Reform UK
winConstituencyGreenExp	Greens
winConstituencySNPExp if country==2	SNP
winConstituencyPCExp if country==3	Plaid Cymru
winConstituencyUKIPExp	UKIP
winConstituencyIndExp	Other

COLUMNS

- • Very unlikely to win
- $_{0}^{10}$ O Very likely to win
- 99 99 O Not sure

generalElectionExp

SINGLE

W18

Which party do you think you would most likely vote for if you lived in this constituency?

0	0	I would not vote
1	0	Conservatives
2	0	Labour
3	0	Liberal Democrats
12	0	Brexit Party/Reform UK
7	0	Greens
4	0	SNP
5	0	Plaid Cymru
6	0	UKIP
13	0	An independent candidate
9	0	Other
9999	0	Don't know

partyWin2017 if getsTT==1

1

2

SINGLE

W18

Which party won in your constituency in the 2017 General Election?

• Conservatives o Labour 3 Liberal Democrats 4 SNP if country==2 5 • Plaid Cymru if country==3 6 o UKIP 7 o Green 9 o Other 9999 o Don't know

partySecond2017 if getsTT==1

SINGLE

W18

And which party came second in your constituency in the 2017 General Election?

- ¹ O Conservatives
- ² O Labour
- ³ O Liberal Democrats
- ⁴ SNP if country==2
- ⁵ Plaid Cymru if country==3
- ⁶ O UKIP
- ⁷ O Green
- ⁹ O Other
- ⁹⁹⁹⁹ O Don't know

constituencyWinReaso ns

MULTIPLE

W17W 18

In the previous question, on what information did you base your opinion about how likely each party is to win in your constituency? *Tick all that apply*

constituency Win Reasons 1	2017 result (or by-election)
constituency Win Reasons 2	Local election results
constituencyWinReasons3	National Opinion polls
constituency Win Reasons 4	Coverage in local newspapers
constituency Win Reasons 5	Coverage in national newspapers
constituency Win Reasons 6	Talking to people locally
constituency Win Reasons 7	Tactical voting websites
constituency Win Reasons 8	The internet
constituency Win Reasons9	Coverage on TV or radio
constituency Win Reasons 10	Canvassers from political parties
constituency Win Reasons 11	Leaflets from political parties
constituencyWinReasons12	Social media post from political parties (e.g. Facebook, Twitter)
constituencyWinReasons13	Other reason [conwinreasonopen] {open prompt = "please specify"}
constituencyWinReasons111	None of these

constituencyWinReaso ns

MULTIPLE

W27W 28

In the previous question, on what information did you base your opinion about how likely each party is to win in your constituency? *Tick all that apply*

constituency Win Reasons 1	2019 result (or by-election)
constituency Win Reasons 2	Local election results
constituency Win Reasons 3	National Opinion polls
constituency Win Reasons 4	Coverage in local newspapers
constituency Win Reasons 5	Coverage in national newspapers
constituency Win Reasons 6	Talking to people locally
constituency Win Reasons 7	Tactical voting websites
constituency Win Reasons 8	The internet
constituency Win Reasons9	Coverage on TV or radio
constituency Win Reasons 10	Canvassers from political parties
constituency Win Reasons 11	Leaflets from political parties
constituencyWinReasons12	Social media post from political parties (e.g. Facebook, Twitter)
constituencyWinReasons13	Other reason [conwinreasonopen] {open prompt = "please specify"}
constituencyWinReasons111	None of these

electionOutcomePrefsrank

electionOutcomePrefsra nk	RANK	W4W5 W28
Please rank these election outcom	es from your most preferred outcome to least	preferred outcome:
roworder randomize		
ROWS		
preferConCoalition	Conservative led coalition	
preferconcoantion	conservative led coalition	
preferLabCoalition	Labour led coalition	
preferConMajority	Conservative Majority	
preferLabMajority	Labour Majority	
preferOtherGov	Some other government W28	
preferOtherGov	Other government W10	

1	0	Ranked first
2	0	Ranked second
3	0	Ranked third
4	0	Ranked fourth
5	0	Ranked fifth
99 99	0	Not sure

noChanceCoalition

noChanceCoalition	MULTIPLE	W4W5	
	as part of a coalition)? Tick all that apply	overnine	
roworder randomize			
Options			
noChanceCoalitionLab	Labour		
noChanceCoalitionCon	Conservatives		
noChanceCoalitionLD	Liberal Democrats		
noChanceCoalitionSNP	SNP		
noChanceCoalitionPC	Plaid Cymru		
noChanceCoalitionGrn	Green Party		

noChanceCoalitionBrexit Brexit Party/Reform UK (W17W18) noChanceCoalitionUKIP United Kingdom Independence Party (UKIP) W4W5

noChanceCoalitionDUPDemocratic Unionist Party (DUP)noChanceCoalitionNoneAll parties have a chance

Responses

0 0 No 1 0 Yes ⁹⁹ 0 Don't know

labCoalitionPartners

labCoalitionPartners

W4W5W11W17W18W2 GRID 7W28

Which of the following parties do you think would be willing to join a coalition with the Labour party?

roworder	randomize	
ROWS		
labPartnerLD		Liberal Democrats
labPartnerSNP		If country==2 SNP
labPartnerPC		If country==3 Plaid Cymru
labPartnerGreen		Green Party
labPartnerUKIP		United Kingdom Independence Party (UKIP) W4W5W11
labPartnerBrexit		Brexit Party/Reform UK (W17W18)
COLUMNS		

0	0	Would not join Labour
1	0	Would join Labour
99 99	0	Don't know

conCoalitionPartners

conCoalitionPartners

W4W5W11W17W18W2 GRID

7W28

Which of the following parties do you think would be willing to join a coalition with the Labour party?

roworder	randomize	
ROWS		
conPartnerLD		Liberal Democrats
conPartnerSNP		If country==2 SNP
conPartnerPC		If country==3 Plaid Cymru
conPartnerGreen		Green Party
conPartnerUKIP		United Kingdom Independence Party (UKIP) W4W5W11
conPartnerBrexit		Brexit Party/Reform UK (W17W18)

0	0	Would not join Conservatives
1	0	Would join Conservatives
99 99	0	Don't know

majorityParty

majorityParty		GRID	W4W5	W10W11W12W17W 18W27W28		
	How likely do you think it is that either of these parties will win more than half of the seats in the General Election so it will be able to form a government on its own ?					
roworder r	andomize					
ROWS						
majorityPartyCon	Conser	rvatives				
majorityPartyLab	Laboui	-				
majorityPartyLD	Libera	Democrats W17W18				
majorityPartyBrexit	Brexit	Party/Reform UK W17	'W18			

COLU		12
0	0	0 – Very unlikely
1	0	1
2	0	2
3	0	3
4	0	4
5	0	5
6	0	6
7	0	7
8	0	8
9	0	9
1 0	0	10- Very likely
99 99	0	Don't know

hungParliament hungParliamentRespon se

SCALE W18 W17 W27W28

How likely do you think it is that there will be a hung parliament, that is, no party wins more than half the seats in the General Election?

0	0	0 – Very unlikely
1	0	1
2	0	2
3	0	3
4	0	4
5	0	5
6	0	6
7	0	7
8	0	8
9	0	9
1 0	0	10- Very likely
99 99	0	Don't know

immigrationLevel

in	immigrationLevel SINGLE CHOICE W4W6					
		a think the number of immigrants from foreign countries who are permitted to come to the Kingdom to live should be increased, decreased, or left the same as it is now?				
1	0	Decreased a lot				
2	0	Decreased a little				
3	0	Left the same as it is now				
4	0	Increased a little				
5	0	Increased a lot				
99 99	0	Don't know				

deficitReduce

deficitReduce

SINGLE CHOICE

W4W6W10W11W15W17W 20W21W23W25W27

How necessary do you think it is for the UK Government to eliminate the deficit over the next 3 years – that is close the gap between what the government spends and what it raises in taxes?

- ⁴ O It is completely necessary
- ³ O It is important but not absolutely necessary
- ² O It is not necessary but it would be desirable
- ¹ O It is completely unnecessary
- 99 O Don't know

howToReduceDeficit

ho	ิพไ	ForeduceDeficit W4W6W10W11W15W1 SINGLE CHOICE 7W27			
	If the government does cut the deficit over the next 3 years, should it do so mainly by increasing taxes, by cutting public spending, or by a mixture of both?				
1	0	Only by increasing taxes			
2	0	Mainly by increasing taxes, but also by cutting spending			
3	0	An equal balance of spending cuts and tax increases			
4	0	Mainly by cutting spending, but with some tax increases			
5		Only by cutting spending			
99 99	0	Don't know			
racismAmount					
ra	cisı	mAmount SINGLE CHOICE W4			

Do you think there is a lot of racial prejudice in Britain nowadays, a little or hardly any?

- 3 O A lot
- ² O A little
- ³ O Hardly any
- 99 0 Don't know

voteMakesDifference

voteMakesDifference GRID W4W11W27

How likely is it that **your** vote will make a difference in terms of which party wins the election in **your** local constituency?

COLUMNS

° o 0−Very unlikely 1 o 1 2 o 2 3 o 3 4 o 4 5 o 5 6 06 7 o 7 8 0 8 9 o 9 10 0 10 – Very likely 99 99 Don't know

prPreference

prPreference

W4W6W9W11W13W15W16 SINGLE CHOICE W19W29

Thinking about the outcomes of general elections, which of these statements is more important to you? (Please tick the statement you prefer)

- ¹ O That one party get more than half the seats in parliament so it can govern on its own
- ² O That every party's percentage of seats in parliament is the same as their percentage of the vote

tryReduceImmig

tryReduceImmig	SINGLE CHOICE	W4
Do you think any of the following political parties immigration in Britain?	would try – if elected – to reduce	e the level of

OPTIONS

tryReduceImmigCon	Conservative
tryReduceImmigLab	Labour
tryReduceImmigLD	Liberal Democrat
tryReduceImmigSNP	Scottish National Party (SNP) if country==2
tryReduceImmigPC	Plaid Cymru if country==3
tryReduceImmigGrn	Green Party
tryReduceImmigBNP	British National Party (BNP)
tryReduceImmigNon e	None of these
tryReduceImmiDK	Don't know

RESPONSES

0 0 No

1 o Yes

.....

achieveReduceImmig

achieveReduceImmig

 SINGLE
 W7W9W10W11W12W14W15W16W17W18W

 CHOICE
 W4
 20W21W27W28W29

Would any of the following political parties be successful – if elected – in reducing the level of immigration?

Would any of the following political parties be successful - if they were in government - in reducing the level of immigration? W15W16W17W18W20W21W27W28

OPTIONS	
achieveReduceImmigCon	Conservative
achieveReduceImmigLab	Labour
achieveReduceImmigLD	Liberal Democrat
achieveReduceImmigSNP	Scottish National Party (SNP) if country==2
achieveReduceImmigPC	Plaid Cymru if country==3
achieveReduceImmigGrn	Green Party
achieveReduceImmigBNP	British National Party (BNP)
achieveReduceImmigUKIP	United Kingdom Independence Party (UKIP)
achieveReduceImmigTIG	The Independent Group W15W16
achieveReduceImmigBrexit	The Brexit Party/Reform UK W15W16W17W18W20
achieveReduceImmigBrexit	Reform UK W21
achieveReduceImmigNone	None of these
	Don't know

RESPONSES

0 0 No

1 o Yes

tryReduceInequality

tryReduceInequality	SINGLE CHOICE	W4		
Do you think any of the following political parties would try – if elected – to reduce inequalities between those on very high incomes and those on very low incomes?				

OPTI	ONS
------	-----

tryReduceInequalityCon	Conservative
tryReduceInequalityLab	Labour
tryReduceInequalityLD	Liberal Democrat
tryReduceInequalitySNP	Scottish National Party (SNP) if country==2
tryReduceInequalityPC	Plaid Cymru if country==3
tryReduceInequalityGrn	Green Party
tryReduceInequalityBNP	British National Party (BNP)
tryReduceInequalityNone	None of these
tryReduceInequalityDK	Don't know

RESPONSES

0 o No 1 o Yes ⁹⁹ o Don't know

successReduceInequality

successReduceInequality	SINGLE CHOICE	W4W12W2 8
Would any of the following politication inequalities?	al parties be successful – if elected – in red	ucing income
OPTIONS		
successReduceInequalityCon	Conservative	
successReduceInequalityLab	Labour	
successReduceInequalityLD	Liberal Democrat	
successReduceInequalitySNP	Scottish National Party (SNP) if country==2	2
successReduceInequalityPC	Plaid Cymru if country==3	
success Reduce In equality Grn	Green Party	
successReduceInequalityBNP	British National Party (BNP)	
successReduceInequalityNone	None of these	
successReduceInequalityDK	Don't know	

RESPONSES

0 0 No

1 o Yes

.....

enviroGrowth

enviroGrowth		W4W6W7W16W17W20W23		
	SCALE	W25W26W27W28		

Some believe that protecting the environment should have priority even if that reduces economic growth. Others believe that economic growth should have priority even if that hinders protecting the environment. What is your opinion?

- O Economic growth should have priority
- ¹ 0 1
- ² 0 2
- ³ 0 3
- ⁴ 0 4
- ⁵ o 5
- ⁶ 0 6
- ⁷ o 7
- ⁸ 0 8
- ° 0 9
- 10 0 10 Protecting the environment change should have priority
- 99 99 O Don't know

enviroGrowth

GRID

W17W26W27W28

And where would you place the political parties on this scale?

enviroGrowthCon	Conservatives
enviroGrowthLab	Labour
enviroGrowthLD	Liberal Democrats
enviroGrowthSNP	SNP
enviroGrowthPC	Plaid Cymru
enviroGrowthGreen	Greens
enviroGrowthBrexit	Brexit Party/Reform UK

99 99	0	Don't know
10	0	10 – Protecting the environment change should have priority
9	0	9
8	0	8
7	0	7
6	0	6
5	0	5
4	0	4
3	0	3
2	0	2
1	0	1
0	0	0 – Economic growth should have priority

partyEmotions

	partyEmotions		GRID-CHECK	W4W6	W14	
	Now we would like to know something about the feelings you have towards each of the parties. Which of these emotions do you feel about each of the parties? Tick all that apply					
r	oworder	randomize				
R	OWS conEmotion		Conservatives			
	labEmotion		Labour			

ldEmotion	Lib Dems
snpEmotion	SNP if country==2
pcEmotion	Plaid Cymru if country==3
ukipEmotion	UKIP
grnEmotion	Green

COLUN 0	□ Angry
1	Hopeful
2	□ Afraid
3	□ Proud
0	None of these
999 9	Don't know

infoLevel

infoLevel i	fgets	SNewPlayground==1 GRID	W18
In the past 7 c	lays, h	ow much election news or information have you heard about	
InfoNational National politics, parties and candidates			
infoLocal		My constituency's local constituency politics, parties, and candidates	
0	0	No information	
1	0	1	
2	0	2	
3	0	3	
4	0	4	
5	0	5	
6	0	6	
7	0	7	
8	0	8	
9	0	9	
10	0	A lot of information	
9999	0	Don't know	

tacticalVoteWebsite

W18W28

During the campaign, have you visited any websites advising you how to vote tactically?

0	0	No
1	0	Yes
9999	0	Don't know

partyAgree if (partyld1 in [1,2,3,4,5,12,7,6,9] or partyldSqueeze1 in [1,2,3,4,5,12,7,6,9]) and (getsTT==1)]

PLACEMENT W17W18

Thinking of the people you discuss politics with, what proportion do you think support \$partyPlural?

0 O None of them support this party

- 100 All of them support this party
- 9999 O Don't know

tryConvince

MULTIPLE

W18W28

During the last seven days, did anyone you know, for example, a friend, a member of your family, or someone at work, try to convince you how to vote in the general election?

- ¹ O Yes, a friend or friends
- ² O Yes, family
- ³ O Yes, at work
- ⁴ O Yes, other
- ⁰ O NO
- 99 0 Don't know

partiesConvinced_grid if tryConvince.has_any([1,2,3,4])]

GRID-CHECK

W18W28

Which party or parties did they ask you to vote for? *Tick all that apply**Please select all that apply.*

	convinceFriends if 1 in tryConvince	Friends
	convinceFamily if 2 in tryConvince	Family
	convinceWork if 3 in tryConvince	People at work
	convinceOther if 4 in tryConvince	Other people
¹ O	Conservative	

- ² O Labour
- ³ O Liberal Democrat
- ⁴ O SNP if country==2
- ⁵ O Plaid Cymru if country==3
- 6 O UKIP
- ⁷ O Green Party
- ¹² O Brexit Party/Reform UK
- ¹³ O An independent candidate
- 99 O Don't know

personalContact_grid if tryConvince.has_any([1,2,3,4])

GRID-CHECK

W18W28

How did they to try to convince you? *Tick all that apply*

	methodFriends if 1 in tryConvince	Friends
	methodFamily if 2 in tryConvince	Family
	methodWork if 3 in tryConvince	People at work
	methodOther if 4 in tryConvince	Other people
0	In person, face to face	
0	By mail	
0	By telephone	
0	By text message or SMS	
0	By email	
0	Through a social network site or other web-based method	
0	None of these	

99 0 Don't know

1

2

3

4

5

6

0

MappingQsForAll

mapdefined

MULTIPLE CHOICE W3

For the next set of questions, we'd like you to picture in your mind what you think of as our local community.

This can be as large or small an area as you like, and you can imagine one or multiple areas that make up your local community.

The next questions refer to this local community.

What were you thinking about as you were imagining your local community? Please tick all that apply.

mapdefined_1	0	People like you
mapdefined_2	0	People you see on a regular basis
mapdefined_3	0	What you see in newspapers, on television, or on the internet
mapdefined_4	0	Your workplace or school
mapdefined_5	0	Family and friends
mapdefined_6	0	People or places you think about when you may vote in an election
mapdefined_7	0	Your grocery store, library, post office, church, or other places you visit on a regular basis
mapdefined_8	0	Your neighbourhood
mapdefined_dk	0	Don't know

mapBelong SINGLE CHOICE

Please tell me how strongly you feel you belong to your local community.

- ¹ O Not at all strongly
- ² O Not very strongly
- ³ O Fairly strongly
- ⁴ Very strongly
- 9999 o Don't know

mapBelong

SINGLE CHOICE

W3

W3

Please tell me how strongly you feel you belong to your local community.

- ¹ O Not at all strongly
- ² O Not very strongly
- ³ O Fairly strongly
- ⁴ O Very strongly
- 9999 O Don't know

mapRepresent

How much do you think the interests and views of people in your local community are listened to when important decisions affecting them are made by national government?

- 4 O A great deal
- 3 O Somewhat
- 2 O Not very much
- 1 O Not at all
- 99 O Don't know

mapLiveWork

SINGLE CHOICE

Do you currently live and work in the local community you drew?

- ¹ I live and work there
- ² 0 I just live there
- ³ O I just work there
- ⁴ 0 I neither live nor work there
- ⁹⁹⁹⁹ O Prefer not to answer

W3W21

W3

mapLiveTime if mapLiveWork in [1,2]

SINGLE CHOICE

How long have you lived in this <<i>your local community</i>>?

- ¹ O I live and work there
- ² O I just live there
- ³ O I just work there
- ⁴ O I neither live nor work there
- ⁹⁹⁹⁹ O Prefer not to answer

mapNames

OPEN INTRANGE 0-10000

W3

W3

Roughly how many people would you say you know by name in your local community? Please enter the number of people (using numbers not words) in the box. It does not have to be exact.

mapEcon

SINGLE CHOICE

Thinking about <<i>your local community, how do you think the general economic situation has changed over the last 12 months? Has it:

- ¹ O Got a lot worse
- ² O Got a little worse
- ³ O Stayed the same
- ⁴ O Got a little better
- 5 Got a lot better
- ⁹⁹⁹⁹ O Prefer not to answer

W3

mapInequality

How large are the differences in income in your local community? Please give your best guess by choosing a point on the following scale.

0	0	0 – Differences in income are very small
1	0	1
2	0	2
3	0	3
4	0	4
5	0	5
6	0	6
7	0	7 – Differences in income are very large
99 99	0	Don't know

mapTurnout

RULE W3

What percentage of the people inyour local community do you think usually vote in general elections? Please give your best guess by moving the marker on the following scale.

Left 0 – Nobody votes

Right 100 – Everybody votes

dk 9999

mapParty

PLACEMENT

W3

What percentage of people in your local community do you think usually vote for the following political parties? Please give your best guess by dragging and dropping the party names onto positions on this scale (the numbers do not have to add up to 100):

ROWS	
mapCon	Conservatives
mapLab	Labour
mapLD	Liberal Democrats
mapUKIP	UKIP
mapGreen	Greens

- 0 0 No one supports this party
- ¹⁰⁰ O 100- Everyone supports this party
- 9999 o Don't know

mapClass

PLACEMENT

W3

What percentage of people in your local community belong to the following groups? Please give your best guess by dragging and dropping the labels onto positions on this scale (the numbers do not have to add up to 100):

ROWS

mapWorkingClass	Working class
-----------------	---------------

mapMiddleClass

Middle class

COLUMNS

- 0 0 0% of people are from this group
- ¹⁰⁰ 0 100- 100% of people are from this group
- 9999 o Don't know

mapEthnic

PLACEMENT

W3

What percentage of people in your local community belong to the following groups? Please give your best guess by dragging and dropping the labels onto positions on this scale (the numbers do not have to add up to 100):

ROWS

mapBlack	Black
mapAsian	Asian
mapWhite	White

COLUMNS

- 0 0 0% of people are from this group
- 100 $\,$ 0 100- 100% of people are from this group

mapTurnout

RULE W3

W3

What percentage of the people in your local community do you think were not born in the UK? Please give your best guess by moving the marker on the following scale.

Left 0 - 0% of people are from this group

Right 100 – 100% of people are from this group

dk 9999

diversityChange

Has the mix of people from different ethnic groups in your local community become more or less diverse in the last five years? Is it:

¹ O Much less diverse

- ² O Somewhat less diverse
- ³ O About the same
- ⁴ Somewhat more diverse
- ⁵ O Much more diverse
- ⁹⁹⁹⁹ O Prefer not to answer

mapHouse

Where would you place your **own household** in relation to the rest of the UK, where 0 means *among the poorest*, and 100 means *among the richest*?

0	0	Poorest

100 O Richest

9999 O Don't know

amenities

How well served is your local community by local services and amenities (e.g. hospitals, libraries, transport, shops, entertainment, schools, parks)?

- 5 0 Very well
- 4 O Fairly well
- 3 O Neither well nor poorly
- 2 O Fairly poorly
- 1 o Very poorly
- 99 O Don't know

W21

W21

areaRichPoor

Where would you place your **local community** in relation to the rest of the UK, where 0 means among the *poorest areas*, and 100 means among the *richest areas*?

0 0	D Po	oorest
100 c	> Ri	ichest
⁹⁹⁹⁹ C		on't know

areaCrime

W21

W21

Where would you place your **local community** in relation to the rest of the UK, where 0 means it has the *lowest level of crime*, and 100 means it has the *highest level of crime*?

0 o Lowest Crime 100 o Highest Crime

Don't know

areaCrime

0

9999

Where would you place your **local community** in relation to the rest of the UK, where 0 means it has the *lowest level of crime*, and 100 means it has the *highest level of crime*?

- 0 O Lowest Crime
- 100 O Highest Crime
- ⁹⁹⁹⁹ O Don't know

W21

mapUnemployment_a

What percentage of the people in 1) <<i>your local community</i>> and 2) <<i>the UK as a whole</i>>, do you think are unemployed? Please give your best guess.

localUnemployment_a			local unemployment
nationalUnemployment_a			UK employment
0	0	0	
100	0	100	
9999	0	Don't know	

W21

risksEcon

ri	sksl	Econ DY	W1W2W3W4W6W8W9W10W11W14W15W16W17W NAMIC GRID 20W21W22W23W25W26W27		
Du	uring	the next 12 months, how l	ikely or unlikely is it that		
ROW	15				
		verty	There will be times when you don't have enough money to cover your day to day living costs		
ris	riskUnemployment		You will be out of a job and looking for work		
COLUMNS					
1	0	Very unlikely			
2	0	Fairly unlikely			
3	0	Neither likely nor unlikely			
4	0	Fairly likely			
5	0	Very likely			
99 99	0	Don't know			

econPersonalRetro

econPersonalRetro SINGLE W1W2W3W4W6W7W8W10W11W12W13W14W15W16W17W CHOICE 20W21W22W23W24W25W26W27W29

Now, a few questions about economic conditions. How does the *financial situation of your household* now compare with what it was 12 months ago? Has it:

- 1 • Got a lot worse
- 2 • Got a little worse
- 3 • Stayed the same
- 4 • Got a little better
- 5 • Got a lot better
- 99 99 Don't know

econGenRetro

econGenRetro			SINGLE CHOICE	W1W2W3W4W6W7W8W10W11W12W13W14W15W16W17W 20W21W22W23W24W25W26W27W29
How do you think the *general economic situation in this country* has changed over the *last 12 months*? Has it:				
1	0	Got a lot worse		
2	0	Got a little worse		
3	0	Stayed the same		
4	0	Got a little better		
5	0	Got a lot better		
99 99	0	Don't know		

govtrust

govtrust		GRID	W5
	f the following political parties to do Election (either by themselves or as		
ROWS			
conGovTrust	Conservatives		
labGovTrust	Labour		
ldGovTrust	Liberal Democrats		
snpGovTrust – Show if country==2	SNP		
pcGovTrust – Show if country==3	Plaid Cymru		
ukipGovTrust	United Kingdom Independence Par	rty (UKIP)	
grnGovTrust	Green Party		

COLUMNS					
1	0	1	Would do a bad job		
2	0	2			
3	0	3			
4	0	4			
5	0	5			
6	0	6			
7	0	7	Would do a good job		
99 99	0	Don't know			

economyResponsible

SINGLE CHOICE

W17

How much is the UK government responsible for how the nation's economy has changed over the past 12 months?

- ¹ O Not at all
- ² O A little
- ³ O A moderate amount
- ⁴ O A lot
- ^₅ O A great deal
- 99 O Don't know

inequalityLevel

SINGLE CHOICE

W25

Do you think the difference in incomes between rich people and poor people in the UK today is too high, too low or about right?

- ¹ O Much too high
- ² O Too high
- ³ O About right
- ⁴ O Too low
- ^₅ O Much too low
- 99 O Don't know

partyLike

partyLikeGrid1 (Like/PTV randomised W1	-W6)	GRID	ALL WAVES
How much do you like or dislike e	ach of the following part	ies?	
OWS			
likeCon	Conservatives		
likeLab	Labour		
likeLD	Liberal Democrats		
likeSNP- Show if country==2	SNP	All countries in wave 6	second half of wave 5 and
likePC- Show if country==3	Plaid Cymru		

COL	JMN	1S	
0	0	0	Strongly dislike
1	0	1	
2	0	2	
3	0	3	
4	0	4	
5	0	5	
6	0	6	
7	0	7	
8	0	8	
9	0	9	
10	0	10	Strongly like
99 99	0	Don't know	

partyLikeGrid2

(Like/PTV randomised W1-W6)

GRID

ALL WAVES

And how much do you like or dislike each of the following parties?

ROWS	
likeUKIP	UKIP W1W2W3W4W5W6W7W8W9W10W11W12W13W14W15W16W17W 18
likeGrn	Greens
likeTIG	The Independent Group W15W16
likeBNP	BNP W1W2W3W4W5W6
likeDUP	Democratic Unionist Party (DUP) W15
likeBrexitParty	The Brexit Party/Reform UK W15W16W17W18W19W20
likeBrexitParty	Reform UK W21W22W23W25W26W27W28W29

0	0	0	Strongly dislike
1	0	1	
2	0	2	
3	0	3	
4	0	4	
5	0	5	
6	0	6	
7	0	7	
8	0	8	
9	0	9	
10	0	10	Strongly like
99 99	0	Don't know	

PTVGrid1

PTVGrid1 (Like/PTV randomised W1-W6)	GRID	W6W7W8W9W10W11W12W13W15W16W17W18 W20W21W22W23W25W26W27 of the following parties?
ROWS		
ptvCon	Conservati	ves
ptvLab	Labour	
ptvLD	Liberal Der	nocrats
ptvSNP- Show if country	==2 SNP	
ptvPC- Show if country==	=3 Plaid Cymr	u

0	0	0	Very unlikely
1	0	1	
2	0	2	
3	0	3	
4	0	4	
5	0	5	
6	0	6	
7	0	7	
8	0	8	
9	0	9	
10	0	10	Very likely
99 99	0		
	••••••		

PTVGrid2

PTVGrid2

(Like/PTV randomised W1-W6)

W1W2W3W4W5W6W7W9W10W GRID 15W16W17W18W20W25 How likely is it that you would ever vote for each of the following parties?

ROWS

ptvUKIP	UKIP W1W2W3W4W5W6W7W8W9W10W11W12W13W14W15W16W1 7W18
ptvGrn	Greens
ptvBNP	BNP W1W2W3W4W5W6
ptvTlG	The Independent Group W15W16
ptvBrexitParty	Brexit Party/Reform UK W15W16W17W18W20W21W22W23W25W26W27
ptvAlba if country==2	Alba Party W21

 		-	
0	0	0	Very unlikely
1	0	1	
2	0	2	
3	0	3	
4	0	4	
5	0	5	
6	0	6	
7	0	7	
8	0	8	
9	0	9	
10	0	10	Very likely
 99 99	0	Don't know	

knowparties if getsBrandenburg= =1

multiple order=randomize columns=2

W16

Which of the following political parties in Britain have you heard of *please tick all that apply*?

knowpartiesgrid_1	The Remain Party
knowpartiesgrid_2	The Leave Means Leave Party
knowpartiesgrid_3	The Men's Equality Party
knowpartiesgrid_4	The Pro Business Alliance
knowpartiesgrid_5	Friends of the Environment
knowpartiesgrid_6	Change UK – The Independent Group
knowpartiesgrid_7	The Brext Party
knowpartiesgrid_8	The Scottish National Party
knowpartiesgrid_9	Plaid Cymru
knowpartiesgrid_10	The Official Monster Raving Loony Party
knowpartiesgrid_11	The Women's Equality Party
knowpartiesgrid_12	The Pirate Party

¹ Have heard of this party

² Have not heard of this party

Module: cutsAndDebt

responsibleDebt

responsible Debt

MULTIPLE CHOICE W1W2W3W4

In your opinion, who is responsible for the size of Britain's national debt? *Please tick all that apply.*

responsibleDebtConservatives	The Conservatives in the UK government	
responsibleDebtLiberalDemocrats	□ The Liberal Democrats in the UK government	
responsibleDebtLabour	□ The previous UK Labour government	
responsibleDebtUKBanks	□ British banks	
responsibleDebtGlobalBanks	□ Global financial institutions	
responsibleDebtTradeUnions	□ Trade unions	
responsibleDebtEU	□ The European Union	
responsibleDebtOther	□ Other	
responsibleDebtNone	□ None of these	Exclude other punches
responsibleDebtDontKnow	∟ Don't know	Exclude other punches

goneTooFarServiceGrid

goneTooFarServ	viceGrid		DYNGRID	W1W2W3W4W6W	/7W12W14W18W 20W21W25W26
Do you think that eac	ch of these ha	as gone too fa	r or not far enou	gh?	
roworder	randomize				
ROWS					
cutsTooFarNational			c spending in gen 4W6W7W12W14	neral 4W18W20W25W26	
cutsTooFarNHS		Cuts to NHS	spending*		
		W1W2W3W	4W6W7W12W1	4W18W20W25W26	
cutsTooFarLocal			services in my a	rea 4W18W20W21W25V	N26
					V20
privatTooFar			oanies running p 4W6W7W12W1		
enviroProtection		Measures to	protect the envi	ronment	
		W1W2W3W	4W6W7W12W1	4W18W25W26	
tuitionFeesTooFar		Increases in	tuition fees for U	niversity students (W	/613)

COLUMNS

- ¹ O Not gone nearly far enough
- ² O Not gone far enough
- ³ O About right
- ⁴ O Gone too far
- ⁵ O Gone much too far
- 99 0 Don't know

*The wording for this item is randomized between "Cuts to NHS spending" and "Cuts to NHS services".

goneTooFarServiceGrid2

DYNGRID

W21

Do you think that each of these went too far or did not go far enough?

roworder randomize

ROWS

closeSchoolTooFar Closing schools to prevent coronavirus infections

- ¹ O Did not go nearly far enough
- ² O Did not go far enough
- ³ O About right
- ⁴ O Went too far
- ⁵ Went much too far
- 99 0 Don't know

Module: accountability

changelssue1

changelssue1	GRID	W1W2W3W W7W8W9W10W11W12W14W15W16W17W 4 18W20W21W22W23W25W26W27
Do you think that eac	ch of the follo	owing are getting better, getting worse or staying about the same?
roworder	randomize	
ROWS		
changeEconomy		The economy W9W10W11W12W14W15W16W17W18W20W21W22W23W25W2 6W27
changeNHS		The NHS
changeEducation		Schools (not W20W22W23W26)
changeCorona		The coronavirus crisis W20W21W22W23

1	0	Getting a lot worse
2	0	Getting a little worse
3	0	Staying about the same
4	0	Getting a little better
5	0	Getting a lot better
99 99	0	Don't know

changelssue2

changelssue2		GRID		W7W8W10W11W14W15W16W 17W25W26W27
Do you think that ea	ch of the followi	ing are getting hig	sher, getting lov	ver or staying about the same?
roworder	randomize			
ROWS				
changeCostLive	T	he cost of living		
changelmmig	T	he level of immig	ration	
changeCrime	Т	he level of crime		

- ¹ O Getting a lot lower
- ² O Getting a little lower
- ³ O Staying about the same
- ⁴ O Getting a little higher
- ^₅ O Getting a lot higher
- 99 99 O Don't know

responsibleGrid

responsibleGrid- Show if changeEconomy in [1,2,3,4,5] or changeNHS in [1,2,3,4,5] or changeEducation in [1,2,3,4,5] or changeCostLive in [1,2,3,4,5] or changeImmig in [1,2,3,4,5] or changeCrime in [1,2,3,4,5]

GRID-CHEC K W1W

W1W2W3W4

Thinking about the changes you just described. Who do you think these are the result of? *Please tick all that apply for each issue.*

ROWS

responsibleEcon- Show if changeEconomy in [1,2,3,4,5]	The economy \$economy_text
responsibleNHS- Show if changeNHS in [1,2,3,4,5]	The NHS \$NHS_text
responsibleEducation- Show if changeEducation in [1,2,3,4,5]	Schools \$education_text
responsibleCostLive- Show if changeCostLive in [1,2,3,4,5]	The cost of living \$costlive_text
responsibleImmig- Show if changeImmig in [1,2,3,4,5]	Immigration \$immig_text
responsibleCrime- Show if changeCrime in [1,2,3,4,5]	Crime \$crime_text

COLU	13	
1	Conservatives in UK Government	
2	Liberal Democrats in UK government	
3	The last Labour UK government	
4	The Scottish government	Show if country==2
5	The Welsh government	Show if country==3
0	None of these	Exclude other punches
99 99	Don't know	Exclude other punches

responsibleGrid W20

re	espo	onsibleGrid- Show if changeEconomy in [CHEC
		ng about the changes you just described. Who do yo t apply for each issue.*	K W20W21 u think these are the result of? *Please tick
ROV			The second sec
	spon 20W	sibleEcon- Show if changeEconomy in [1,2,3,4,5] 21	The economy \$economy_text
re	spon	sibleNHS- Show if changeNHS in [1,2,3,4,5] W20	The NHS \$NHS_text
COL	UMN	IS	
1		The UK Government	
2		The European Union	
3		The coronavirus crisis	
4		The Scottish government	Show if country==2
5		The Welsh government	Show if country==3
6		British businesses	
11		Brexit W21	
7		Other	
0		None of these	
99 99		Don't know	Exclude other punches

responsibleGridCorona

responsibleGridCorona if changeCorona in [1,2,3,4,5] and getsNewPlayground==1

GRID-CHEC K

W20W21

Thinking about the changes you just described for the coronavirus crisis. Who do you think these are the result of? *Please tick all that apply.*

ROWS

responsibleCorona if changeCorona in [1,2,3,4,5]

The coronavirus crisis \$corona_text

COLUMNS

- ¹

 The UK Government
- ²

 The European Union
- ⁴
 ^D The Scottish government
- ⁵

 The Welsh government
- ⁶

 Expert advisors
- ⁸
 □ The NHS
- ¹⁹ 🗆 Other
- 11 🛛 Brexit
- D None of these
- 99 □ Don't know

Show if country==2

Show if country==3

changelssueLab1

changelssueLab1	GRID	W1W2W3W4W10W11W12W 14	W17W18W2 0W21W26
If there were a *Labour* UK gove getting better, getting worse or st		hink that each of the following v	would be
roworder randomize			
ROWS			
changeEconomyLab	The economy		
changeNHSLab	The NHS		
changeEducationLab	Schools W1W2W3W4	W7W10W12W18	

COLUMNS

¹ o Getting a lot worse
 ² o Getting a little worse
 ³ o Staying about the same
 ⁴ o Getting a little better
 ⁵ o Getting a lot better
 ⁹⁹ o Don't know

changelssueLab2

changelssueLab2		W1V GRID	V2W3W4W7W 10W26
	* UK government today, do ower or staying about the s	,	the following would be
roworder ra	indomize		
ROWS			
changeCostLiveLab	The cost of living	g	
changeImmigLab	The level of imm	nigration	
changeCrimeLab	The level of crim	ne	

- ¹ O Getting a lot lower
- ² O Getting a little lower
- ³ O Staying about the same
- ^₄ o Getting a little higher
- ⁵ O Getting a lot higher
- 99 99 O Don't know

econImpactPlacement

econImpactPlacement PLACEMENT

W23W25

How much impact do you think each of the following are having on Britain's economy?

ROWS

brexitEconImpact	Brexit
ukraineEconImpact	Invasion of Ukraine
pandemicEconImpact	COVID pandemic
globalEconomyEconImpact	Global economy
ukGovtEconImpact	UK government

- • 0 Large negative impact
- ¹⁰⁰ O 100- Large positive impact
- ⁹⁹⁹⁹ O Don't know

Module: euroVote

euroTurnoutRetro

euroTurnoutRetro if youngPerson!=1

SINGLE CHOICE

W2 W16

A lot of people didn't manage to vote in the European Elections on the 22nd May. How about you? Did you manage to vote in the European Elections? (W2)

A lot of people didn't manage to vote in the European Elections on the 23rd May.
>> How about you? Did you manage to vote in the European Elections? (W16)

- ¹ O Yes, I voted
- ^o O No, I did not vote
- 99 O Don't know

euroElectionVoteYoung

euroElectionVoteYoung if youngPerson==1 SINGLE CHOICE W2 Which party would you have voted for in the European Elections if you had been old enough to vote? 0 • I would not have voted 1 • Conservative 2 o Labour 3 • Liberal Democrat 4 • Scottish National Party (SNP) Show if country==2 5 o Plaid Cymru Show if country==3 6 • United Kingdom Independence Party (UKIP) 7 o Green Party 8 • British National Party (BNP) 9 • Other (open [euroElectionVoteYoungOth]) 9999 O Don't know

euroTurnout

		Turnout SINGLE CHOICE W1 people don't vote in elections these days. \$euroturnoutQtext
5	0	Very likely that I \$turnoutWillWould vote
4	0	Fairly likely
3	0	Neither likely nor unlikely
2	0	Fairly unlikely
1	0	Very unlikely that I \$turnoutWillWould vote
99 99	0	Don't know

euroElectionVote

		lectionVote oteText	SINGLE CHOICE	W1
0	0	l \$turnoutWillWould not vote		
1	0	Conservative		
2	0	Labour		
3	0	Liberal Democrat		
4	0	Scottish National Party (SNP)		Show if country==2
5	0	Plaid Cymru		Show if country==3
6	0	United Kingdom Independence Party (UKIP)		
7	0	Green Party		
8	0	British National Party (BNP)		
9	0	Other (open [euroElectionVoteOth])		
9999	0	Don't know		

eur	oE	lectionVote (retrospective)		
eu	roE	lectionVote (retrospective)	SINGLE CHOICE	W2W16
Wh	ich p	party did you vote for in the European Elections?		
1	0	Conservative		
2	0	Labour		
3	0	Liberal Democrat		
4	0	Scottish National Party (SNP)		Show if country==2
5	0	Plaid Cymru		Show if country==3
6	0	United Kingdom Independence Party (UKIP)		
7	0	Green Party		
8	0	British National Party (BNP)		
11	0	Change UK – The Independent Group (W16)		
12	0	Brexit Party/Reform UK (W16)		
9	0	Other (open [euroElectionVoteOth])		
9999	0	Don't know		

euroElectionVoteNonVoter if euroTurnoutRetro==0

SINGLE CHOICE

If you had voted in the European Parliament elections, which party would you probably have voted for?

- ¹ O Conservative
- ² O Labour
- ³ O Liberal Democrat
- ⁴ O Scottish National Party (SNP)
- ^₅ o Plaid Cymru
- ⁶ O United Kingdom Independence Party (UKIP)
- ⁷ O Green Party
- ¹¹ O Change UK The Independent Group
- ¹² O Brexit Party/Reform UK
- ° O Other (open [euroElectionVoteNonVoterOth])
- ⁹⁹⁹⁹ O Don't know

Show if country==2

W16

Show if country==3

euVoteReasons if euroTurnoutRetro=

grid-open

W16

What was the main reason you voted for this party?

- ¹ O (open [_text])
- ² O None

=1

³ O Don't know

 euNonVoteReasons
 if

 euroTurnoutRetro=
 grid-open

 What was the main reason why you didn't vote in the European Parliament elections?
 W16

- ¹ O (open [_text])
- ² O None
- ³ O Don't know

localTurnoutRetro

localTurnoutRetro

W8W12W14 W16W21W23 SINGLE CHOICE W2 W25W26

What about the local elections on the same day? Did you manage to vote in your local election? W2

Many areas of England held local elections on May 5th. Did you vote in your local election? W8

Many areas of Britain held local and/or Mayoral elections on May 4th. Did you vote in your local or Mayoral election? W12

Many areas of England held local elections on May 3rd. Did you vote in your local election? W14

Many areas of England held local and/or Mayoral elections on May 2nd. Did you vote in your local election? W16

Many areas of Britain held local and/or mayoral elections on May 4th. We have found that a lot of people *didn't* manage to vote. Did you vote in your **local** election? W25

Many areas of Britain held local and/or mayoral elections on May 2nd. We have found that a lot of people *didn't* manage to vote. Did you vote in your **local** election? W25

- ¹ O Yes, I voted
- • No, I did not vote
- ³ O There wasn't a local election in my area
- 9999 O Don't know

mayorTurnout if oslaua in [108,
184, 185, 186, 187, 188, 34, 35, 36,
37, 38, 39, 40, 41, 42, 43,44, 45, 46,
47, 48, 78,70, 71, 72, 73, 74,58, 59,
60, 61, 62, 63, 64,96, 97, 99,65, 66,
67, 68, 69,97,50,45,55,39]

W21 SINGLE CHOICE W26

Talking to people about the Mayoral Election on the 6th May, we have found that a lot of people *didn't* manage to vote. Did you vote in the Mayoral Election in your area? W21

Talking to people about the Mayoral Election on the 2nd May, we have found that a lot of people *didn't* manage to vote. Did you vote in the Mayoral Election in your area? W26

- ¹ O Yes, voted
- • No, did not vote
- ³ O There wasn't a Mayoral Election in my area
- 9999 O Don't know

localTurnout

localTurnout

SINGLE CHOICE

W7

How likely is it that you will vote in the local elections on May 5th?

- ⁵ O Very likely that I will vote
- ⁴ O Fairly likely
- ³ O Neither likely nor unlikely
- ² O Fairly unlikely
- ¹ O Very unlikely that I will vote
- 99 99 O Don't know

localElectionVote

loc	alT	IlectionVote if TurnoutRetro==1	SINGLE CHOICE	W2	W6W7W8W14W 16W21W23W25 W26
1	0	Conservative			
2	0	Labour			
3	0	Liberal Democrat			
4	0	Scottish National Party (SNP)		Show	/ if country==2
5	0	Plaid Cymru		Show	/ if country==3
6	0	United Kingdom Independence Party (UKIP)			
7	0	Green Party			
8	0	British National Party (BNP)			
9	0	Other (open [localElectionVoteOth])			
12	0	Reform UK W21W23W25W26			
9999	0	Don't know			

localElectionVoteScot

localElectionVoteScot if

localTurnoutRetro==1 and country==2

RANKED CHOICE

W23

Which party did you vote for in the local elections?

localElectionScotRank1

localElectionScotRank

localElectionScotRank3

localElectionScotRank4

localElectionScotRank5

localElectionScotRank6

localElectionScotRank7

- ¹ O Conservative
- ² O Labour
- ³ O Liberal Democrat
- ⁴ O Scottish National Party (SNP)
- ⁷ O Green Party
- ¹² O Reform UK
- ⁹ O Other (open [localElectionVoteOth])
- 9999 O Don't know

bedfordMayor if localTurnoutRetro==1 and oslaua in [110]

grid W16

Which candidates did you choose for your first and second preference in the Bedford Mayoral Election?

bedfordFirstChoice

bedfordSecondChoice

0	 Did not choose a candidate
1	 Giovanni Carafano (Conservative)
2	 Jenni Jackson (Labour)
3	 Dave Hodgson (Liberal Democrat)
6	 Adrian Haynes (UKIP)
7	 Adrian Spurrell (Green Party)
9999	 Don't Know

bedfordMayor if mayorTurnout==1 and oslaua in [110]

grid W25

Which candidate did you vote for in the Bedford Mayoral Election?

- 0 O Did not choose a candidate
- ¹ Tom Wootton (Conservative)
- ² Saqhib Ali (Labour)
- ³ Dave Hodgson (Liberal Democrat)
- ⁷ Adrian Spurrell (Green Party)
- ⁸ Alberto Thomas (Heritage Party)
- 9999 o Don't Know

leicesterMayor if mayorTurnout==1 and oslaua in [89]

grid W25

Which candidate did you vote for in the Leicester Mayoral Election?

- 0 O Did not choose a candidate
- ¹ Sanjay Modhwadia (Conservative)
- ² Peter Soulsby (Labour)
- ³ Permit Singh Gill (Liberal Democrat)
- ⁷ Mags Lewis (Green Party)
- ⁸ Steve Score (TUSC)
- ¹⁰ Rita Patel (Independent)
- ⁹⁹⁹⁹ O Don't Know

mansfieldMayor if mayorTurnout==1 and oslaua in [324]

grid W25

Which candidate did you vote for in the Bedford* Mayoral Election?

Did not choose a candidate 0 0 1 • Andre Camilleri (Conservative) 2 Andy Abrahams (Labour) 0 9 Mick Barton (Mansfield Independent) 0 8 Karen Seymour (TUSC) 0 15 Julie Margaret Tasker-Love-Birks (Independent) 0 9999 Don't Know 0

*Question mentioned Bedford in error.

middlesbroughMayor if mayorTurnout==1 and oslaua in [71]

grid W25

Which candidate did you vote for in the Middlesbrough Mayoral Election?

- 0 O Did not choose a candidate
- ¹ John Henry Cooper (Conservative)
- ² Chris Cooke (Labour)
- ¹³ Andy Preston (Independent)
- ¹⁴ Jon Rathmell (Independent)
- 9999 O Don't Know

WM_MayorVI if mayorTurnout==1 and oslaua in [58, 59, 60, 61, 62, 63, 64]

single W26

Which candidate did you vote for in the West Midlands Mayoral Election?

- ²²² o Did not choose a candidate
- ¹ Andy Street (Conservative)
- ² Richard Parker (Labour)
- ³ Sunnt Virk (Liberal Democrat)
- ⁶ Elaine Williams (Reform UK)
- ⁷ Siobhan Harper-Nunes (Green Party)
- ⁹ Akhmed Yakoob (Independent)
- ⁹⁹⁹⁹ O Don't Know

TV_MayorVI if mayorTurnout==1 and oslaua in [74, 70, 71, 72, 73]

single W26

Which candidate did you vote for in the Tees Valley Mayoral Election?

- ²²² O Did not choose a candidate
- ¹ Ben Houchen (Conservative)
- ² O Chris McEwan (Labour)
- ³ Simon Thorley (Liberal Democrat)
- ⁹⁹⁹ O Don't Know

NY_MayorVI if mayorTurnout==1 and oslaua in [87, 454]

single W26

Which candidate did you vote for in the York and North Yorkshire Mayoral Election?

- ²²² o Did not choose a candidate
- ¹ Keane Duncan (Conservative)
- ² O David Skaith (Labour)
- ³ Felicity Cunliffe-Lister (Liberal Democrat)
- ⁷ Kevin Foster (Green Party)
- ⁸ Paul Haslam (Independent)
- ⁹ Keith Tordoff (Independent)
- ⁹⁹ O Don't Know

EM_MayorVI if mayorTurnout==1 and oslaua in [88, 195, 196, 197, 198, 199, 200, 201, 202, 91, 320, 321, 322, 323, 324, 325, 326]

single W26

Which candidate did you vote for in the East Midlands Mayoral Election?

- ²²² O Did not choose a candidate
- ¹ Ben Bradley (Conservative)
- ² Claire Ward (Labour)
- ³ Helen Tamblyn-Saville (Liberal Democrat)
- ⁶ Alan Graves (Reform UK)
- ⁷ Frank Adlington-Stringer (Green Party)
- ⁸ Matt Relf (Independent)
- 99 O Don't Know

NE_MayorVI if mayorTurnout==1 and oslaua in [54, 55, 76, 53, 56, 57, 75]

single W26

Which candidate did you vote for in the North East Mayoral Election?

- ²²² O Did not choose a candidate
- ¹ Guy Renner-Thompson (Conservative)
- ² KimMcGuinness (Labour)
- ³ Aidan King (Liberal Democrat)
- ⁶ Paul Donaghy (Reform UK)
- ⁷ Andrew Gray (Green Party)
- ⁸ Jamie Driscoll (Independent)
- ⁹⁹ O Don't Know

WY_MayorVI if mayorTurnout==1 and oslaua in [65, 66, 67, 68, 69]

single W26

Which candidate did you vote for in the West Yorkshire Mayoral Election?

- ²²² O Did not choose a candidate
- ¹ Arnold Craven (Conservative)
- ² Tracey Brabin (Labour)
- ³ Stewart Golton (Liberal Democrat)
- ⁷ Andrew Cooper (Green Party)
- ⁸ O Johnathan Tilt (Independent)
- ¹² Bob Buxton (Yorkshire Party)
- 99 O Don't Know

SY_MayorVI if mayorTurnout==1 and oslaua in [49, 50, 51, 52]

single W26

Which candidate did you vote for in the South Yorkshire Mayoral Election?

- ²²² O Did not choose a candidate
- ¹ Nick Allen (Conservative)
- ² Oliver Coppard (Labour)
- ³ Hannah Kitching (Liberal Democrat)
- ⁷ O Douglas Johnson (Green Party)
- ⁸ David Bettney (Social Democrat Party)
- 99 O Don't Know

LCR_MayorVI if mayorTurnout==1 and oslaua in [45, 44, 46, 47, 48, 78]

single W26

Which candidate did you vote for in the Liverpool City Region Mayoral Election?

- ²²² O Did not choose a candidate
- ¹ Jade Marsden (Conservative)
- ² Steve Rotheram (Labour)
- ³ Rob McAllister-Bell (Liberal Democrat)
- ⁷ Tom Crone (Green Party)
- ⁹⁹ O Don't Know

GM_MayorVI if mayorTurnout==1 and oslaua in [36, 39, 43, 34, 35, 38, 37, 41, 40, 42]

single W26

Which candidate did you vote for in the Greater Manchester Mayoral Election?

- ²²² O Did not choose a candidate
- ¹ Laura Evans (Conservative)
- ² Andy Burnham (Labour)
- ³ Jake Austin (Liberal Democrat)
- ⁶ O Dan Barker (Reform UK)
- ⁷ Hannah Spencer (Green Party)
- ⁸ Nick Buckley (Independent)
- ⁹⁹ O Don't Know

csplLocals

W25

How fairly do you think the recent local elections in England were conducted?

g00	dConductLocals	Local elections were conducted fairly Local elections were conducted unfairly
1	0	Conducted fairly
2		2
3	0	3
4	0	4
5	0	Conducted unfairly
9999	0	Don't know

voterIDSupport

W25 single W29

Do you support or oppose requiring people to show photo identification before they can vote?

- ¹ O Strongly oppose
- ² O Oppose
- ³ Neither support nor oppose
- ⁴ O Support
- ⁵ O Strongly support
- 9999 o Don't know

voterIDViews if getsHuddy==1

dyngrid W25

At the next general election, all UK voters will be required to present photo identification at polling stations such as a passport, driving licence, or a free voter authority certificate. How much do you agree or disagree with the following statements about voter identification?

	V	oterIDConfident	Voter ID makes me more confident in election results	
	V	oterIDFraud	Voter ID prevents fraud	
	V	oterIDVote	Voter ID makes me less likely to vote	
	V	oterIDDifficult	Voter ID makes voting more difficult	
1	0	Strongly disagree		
2	0	Disagree		
3	0	Neither agree nor disagree		
4	0	Agree		
5	0	Strongly agree		
9999	0	o Don't know		

copelandMayor if localTurnoutRetro==1 and oslaua [192]

grid W16

Which candidates did you choose for your first and second preference in the Copeland Mayoral Election?

copelandFirstChoice

copelandSecondChoice

0	 Did not choose a candidate
1	 Chris Whiteside (Conservative)
2	 Steve Gibbons (Labour)
9	 Mike Starkie (Independent)
9999	○ Don't Know

leicesterMayor if localTurnoutRetro==1 and oslaua in [89]

grid W16

Which candidates did you choose for your first and second preference in the Leicester Mayoral Election?

leicesterFirstChoice

leicesterSecondChoice

0	Did not choose a candidate
1	Sandip Verma (Conservative)
2	Peter Soulsby (Labour)
3	Nigel Porter (Liberal Democrat)
6	Stuart Young (UKIP)
7	Mags Lewis (Green Party)
9	Sanjay Gogia (Independent)
13	Stephen Score (Socialist Alternative)
9999	Don't Know

mansfieldMayor if localTurnoutRetro==1 and oslaua in [324]

grid W16

Which candidates did you choose for your first and second preference in the Mansfield Mayoral Election?

mansfieldFirstChoice

mansfieldSecondChoice

0 0	Did not choose a candidate
1 0	George Jabbour (Conservative)
2 0	Andy Abrahams (Labour)
⁹ O	Kate Allsop (Mansfield Independent)
13 O	Steve Garner (Independent)
¹⁴ O	Phillip Shields (Independent)
9999 O	Don't Know

middlesbroughMayor if localTurnoutRetro==1 and oslaua in [71]

grid W16

Which candidates did you choose for your first and second preference in the Middlesbrough Mayoral Election?

middlesbroughFirstChoice

$middles brough {\tt SecondChoi}$

се

0	 Did not choose a candidate
1	• Ken Hall (Conservative)
2	 Mick Thompson (Labour)
9	 Peter Longstaff (Independent)
13	 Andy Preston (Independent)
9999	○ Don't Know

northOfTyneMayor if localTurnoutRetro==1 and oslaua in [54,55,76]]

grid W16

Which candidates did you choose for your first and second preference in the North of Tyne Mayoral Mayoral Election?

northOfTyneFirstChoice

northOfTyneSecondChoic

e••Did not choose a candidate••Did not choose a candidate••Charlie Hoult (Conservative)••Jamie Driscoll (Labour)••Jamie Driscoll (Labour)••John Appleby (Liberal Democrats)••Hugh Jackson (UKIP)••John McCabe (Independent)••Don't Know

mayorTurnout if oslaua in [108,
184, 185, 186, 187, 188, 34, 35, 36,
37, 38, 39, 40, 41, 42, 43,44, 45, 46,
47, 48, 78,70, 71, 72, 73, 74,58, 59,
60, 61, 62, 63, 64,96, 97, 99,65, 66,
67, 68, 69,97,50,45,55,39]

SINGLE CHOICE W21

Talking to people about the Mayoral Election on the 6th May, we have found that a lot of people *didn't* manage to vote. Did you vote in the Mayoral Election in your area? W21

¹ O Yes, voted

- • No, did not vote
- ³ O There wasn't a Mayoral Election in my area
- 9999 O Don't know

mayorTurnout if oslaua in [49,50,51,52,8,12,23,25,30,259]

SINGLE CHOICE W23

Talking to people about the Mayoral Election on the 6th May, we have found that a lot of people *didn't* manage to vote. Did you vote in the Mayoral Election in your area? W23

- ¹ O Yes, voted
- • No, did not vote
- ³ O There wasn't a Mayoral Election in my area
- 9999 o Don't know

mayorTurnout if oslaua in [110,89,324,71]

SINGLE CHOICE W25

Did you vote in the **mayoral** election in your area?

- ¹ O Yes, voted
- • No, did not vote
- ³ O There wasn't a Mayoral Election in my area
- 9999 o Don't know

cambridgeMayor if mayorTurnout==1 and oslaua in [108, 184, 185, 186, 187, 188]

grid W21

Which candidates did you choose for your first and second preference in the Cambridgeshire and Peterborough Mayoral Election?

cambridgeFirstChoice		First choice
cambridgeSecondChoice		Second choice
0	0	Did not choose a candidate
1	0	James Palmer (Conservative)
2	0	Nik Johnson (Labour)
3	0	Aidan Van de Weyer (Liberal Democrat)
9999	0	Don't Know

gmMayor if mayorTurnout==1 and oslaua in [34, 35, 36, 37, 38, 39, 40, 41, 42, 43]

grid W21

Which candidates did you choose for your first and second preference in the Greater Manchester Mayoral Election?

gmFirstChoice		First choice
gmSecondChoice		Second choice
0	0	Did not choose a candidate
1	0	Laura Evans (Conservative)
2	0	Andy Burnham (Labour)
3	0	Simon Lepori (Liberal Democrat)
7	0	Melanie Horrocks (Green Party)
12	0	Nick Buckley (Reform UK)
13	0	Stephen Morris (English Democrats)
14	0	Marcus Farmer (Independent)
15	0	Alex Marvel (Independent)
16	0	David Sutcliffe (Independent)
9999	0	Don't Know

liverpoolRegionMayor if mayorTurnout==1 and oslaua in [44, 45, 46, 47, 48, 78]

Which candidates did you choose for your first and second preference in the Liverpool City Region Mayoral Election?

liverpoolRegionFirstChoic e		First choice
liverpoolRegionSecondCh oice		Second choice
0	0	Did not choose a candidate
1	0	Jade Marsden (Conservative)
2	0	Steve Rotheram (Labour)
3	0	David Newman (Liberal Democrat)
7	0	Gary Cargill (Green Party)
9999	0	Don't Know

teesRegionMayor if mayorTurnout==1 and oslaua in [70, 71, 72, 73, 74]

grid W21

grid W21

Which candidates did you choose for your first and second preference in the Tees Valley Mayoral Election?

teesRegionFirstChoice	First choice
teesSecondChoice	Second choice
0	 Did not choose a candidate
1	 Ben Houchen (Conservative)
2	 Jessie Joe Jacobs (Labour)
9999	○ Don't Know

westMidMayor if mayorTurnout==1 and oslaua in [58, 59, 60, 61, 62, 63, 64]

grid W21

Which candidates did you choose for your first and second preference in the West Midlands Mayoral Election?

westMidFirstChoice	First choice
westMidSecondChoice	Second choice
0	 Did not choose a candidate
1	 Andy Street (Conservative)
2	○ Liam Byrne (Labour)
3	 Jenny Wilkinson Democrat)
7	 Steve Caudwell (Green Party)
12	 Pete Durnell (Reform UK)
9999	 Don't Know

westEngMayor if mayorTurnout==1 and oslaua in [96, 97, 99]

grid W21

Which candidates did you choose for your first and second preference in the West of England Mayoral Election?

westEngFirstChoice	First choice
westEngSecondChoice	Second choice
0	 Did not choose a candidate
1	 Samuel Williams (Conservative)
2	 Dan Norris (Labour)
3	 Stephen Williams Democrat)
7	 Jerome Thomas (Green Party)
9999	○ Don't Know

westYorkMayor if mayorTurnout==1 and oslaua in [65, 66, 67, 68, 69]

grid W21

Which candidates did you choose for your first and second preference in the West Yorkshire Mayoral Election?

westYorkFirstChoice	First choice	
westYorkSecondChoice	Second choice	
0	Did not choose a candidate	
1	Matt Robinson (Conservative)	
2	 Tracy Brabin (Labour) 	
3	Stewart Golton Democrat)	
7	Andrew Cooper (Green Party)	
12	• Waj Ali (Reform UK)	
13	Therese Hirst (English Democrats)	
14	Bob Buxton (Yorkshire Party)	
9999	Don't Know	

bristolMayor if mayorTurnout==1 and oslaua in [97]

grid W21

Which candidates did you choose for your first and second preference in the Bristol Mayoral Election?

bristolFirstChoice		First choice
bristolSecondChoice		Second choice
0	0	Did not choose a candidate
1	0	Alastair Watson (Conservative)
2	0	Marvin Rees (Labour)
3	0	Caroline Gooch Democrat)
7	0	Sandy Hore-Ruthven (Green Party)
12	0	Robert Clarke (Reform UK)
13	0	Tom Baldwin (Trade Unionist and Socialist Coalition)
14	0	Sean Donnelly (Independent)
15	0	John Langley (Independent)
16	0	Oska Shaw (Independent)
9999	0	Don't Know

doncasterMayor if mayorTurnout==1 and oslaua in [50]

grid W21

Which candidates did you choose for your first and second preference in the Doncaster Mayoral Election?

doncasterFirstChoice		First choice
doncasterSecondChoice		Second choice
0	0	Did not choose a candidate
1	0	James Hart (Conservative)
2	0	Ros Jones (Labour)
7	0	Warren Draper (Green Party)
12	0	Surjit Duhre (Reform UK)
14	0	Andy Budden (Yorkshire Party)
15	0	Joan Briggs (Independent)
16	0	Frank Calladine (Independent)
9999	0	Don't Know

liverpoolMayor if mayorTurnout==1 and oslaua in [45]

grid W21

Which candidates did you choose for your first and second preference in the Liverpool Mayoral Election?

liverpoolFirstChoice		First choice
liverpoolSecondChoice		Second choice
0	0	Did not choose a candidate
1	0	Katie Burgess (Conservative)
2	0	Joanne Anderson (Labour)
3	0	Richard Kemp (Liberal Democrats)
7	0	Tom Crone (Green Party)
13	0	Roger Bannister (Trade Union and Socialist Coalition)
14	0	Steve Radford (Liberal Party)
15	0	Stephen Yip (Independent)
9999	0	Don't Know

northOfTyneMayor if mayorTurnout==1 and oslaua in [55]

grid W21

Which candidates did you choose for your first and second preference in the North Tyneside Mayoral Election?

northOfTyneFirstChoice		First choice
northOfTyneSecondChoic e		Second choice
0	0	Did not choose a candidate
1	0	Steve Robinson (Conservative)
2	0	Norma Redfearn (Labour)
3	0	John Appleby (Liberal Democrats)
6	0	Jack Thomson (UKIP)
9999	0	Don't Know

salfordMayor if mayorTurnout==1 and oslaua in [39]

grid W21

Which candidates did you choose for your first and second preference in the Salford Mayoral Election?

salfordFirstChoice		First choice
salfordSecondChoice		Second choice
0	0	Did not choose a candidate
1	0	Arnie Saunders (Conservative)
2	0	Paul Dennett (Labour)
3	0	Jake Overend (Liberal Democrats)
7	0	Wendy Olsen (Green Party)
13	0	Stephen Ord (Independent)
14	0	Stuart Cremins (Independent)
9999	0	Don't Know

southYorksMayor if mayorTurnout==1 and oslaua in [49,50,51,52]

grid W23

Which candidates did you choose for your first and second preference in the South Yorkshire Mayoral Election?

	First choice
	Second choice
0	Did not choose a candidate
0	Clive Watkinson (Conservative)
0	Oliver Coppard (Labour)
0	Joe Otten (Liberal Democrats)
0	Bex Whyman (Green Party)
0	David Bettney (Social Democratic Party)
0	Simon Biltcliffe (Yorkshire Party)
0	Don't Know

croydonMayor if mayorTurnout==1 and oslaua in [8]

grid W23

Which candidates did you choose for your first and second preference in the Croydon Mayoral Election?

croydonFirstChoice		First choice
croydonSecondChoice		Second choice
° C	0	Did not choose a candidate
1 C	0	Jason Perry (Conservative)
2 C	0	Val Shawcross (Labour)
з С	0	Richard Michael Howard (Liberal Democrats)
7	0	Peter Underwood (Green Party)
¹³ C	0	Farah London (Taking the Initiative Party)
¹⁴ C	0	Winston McKenzie (Independent)
¹⁵ C	0	Gavin Palmer (Independent)
¹⁶ C	0	Andrew Pelling (Independent)
9999 C	0	Don't Know

hackneyMayor if mayorTurnout==1 and oslaua in [12]

grid W23

Which candidates did you choose for your first and second preference in the Hackney Mayoral Election?

hackneyFirstChoice		First choice
hackneySecondChoice		Second choice
0	0	Did not choose a candidate
1	0	Oliver Hall (Conservative)
2	0	Philip Glanville (Labour)
3	0	Helen Baxter (Liberal Democrats)
7	0	Zoë Garbett (Green Party)
13	0	Gwenton Dennis Sloleyn (People Before Profit)
9999	0	Don't Know

lewishamMayor if mayorTurnout==1 and oslaua in [23]

grid W23

Which candidates did you choose for your first and second preference in the Lewisham Mayoral Election?

lewishamFirstChoice		First choice
lewishamSecondChoice		Second choice
0	0	Did not choose a candidate
1	0	Caroline Attfield (Conservative)
2	0	Damien Egan (Labour)
3	0	Chris Maines (Liberal Democrats)
7	0	Nick Humberstone (Green Party)
13	0	Andy Beadle (Trade Union and Socialist Coalition)
14	0	Maureen Martin (Christian Peoples Alliance)
15	0	Roger NM Mighton (Independent)
9999	0	Don't Know

newhamMayor if mayorTurnout==1 and oslaua in [25]

grid W23

Which candidates did you choose for your first and second preference in the Newham Mayoral Election?

newhamFirstChoice		First choice
newhamSecondChoice		Second choice
0	0	Did not choose a candidate
1	0	Attic Rahman (Conservative)
2	0	Rokhsana Fiaz (Labour)
3	0	Saleyha Ahsan (Liberal Democrats)
7	0	Robert Alexander Callender (Green Party)
13	0	Lois Austin (Trade Union and Socialist Coalition)
14	0	Simeon Adewole Ademolake (Christian Peoples Alliance)
15	0	Mehmood Mirza (Independent)
9999	0	Don't Know

towerHamletsMayor if mayorTurnout==1 and oslaua in [30]

grid W23

Which candidates did you choose for your first and second preference in the Tower Hamlets Mayoral Election?

towerHamletsFirstChoice		First choice
towerHamletsSecondChoi ce		Second choice
0	0	Did not choose a candidate
1	0	Elliott Weaver (Conservative)
2	0	John Biggs (Labour)
3	0	Rabina Khan (Liberal Democrats)
7	0	Andrew Wood (Green Party)
13	0	Hugo Pierre (Trade Union and Socialist Coalition)
14	0	Lutfur Rahman (Aspire)
15	0	Pamela Anne Holmes (Independent))
9999	0	Don't Know

watfordMayor if mayorTurnout==1 and oslaua in [259]

grid W23

Which candidates did you choose for your first and second preference in the Watford Mayoral Election?

watfordFirstChoice		First choice
watfordSecondChoice		Second choice
0	0	Did not choose a candidate
1	0	Binita Mehta-Parmar (Conservative)
2	0	Asif Khan (Labour)
3	0	Peter Taylor (Liberal Democrats
9999	0	Don't Know

voteMethodEurope

voteMethodEurope if euroTurnoutRetro==1

W2W MULTIPLE CHOICE 16

Thinking back to Election Day on May 22nd, which of the following describes how you cast your ballot? *Tick all that apply.* (W2)

Thinking back to European Parliament Election Day on May 23rd, which of the following describes how you cast your ballot? *Tick all that apply.* (W16)

voteMethodEurope_1	o I voted by post
voteMethodEurope_2	 I visited the polling station on my own
voteMethodEurope_3	 I visited the polling station with another person who voted
voteMethodEurope_4	 I visited the polling station with someone who did NOT vote
voteMethodEurope_dk	o Don't know

Module: Networks

discussPol

discussPolDays

W8W11W12W17W SCALE W2W4W5W6 18W27W28

During the last week, roughly on how many days did you talk about politics parties with other people?

- ° o 0 I did not discuss politics last week
- ¹ 0 1
- ² 0 2
- ³ 0 3
- ⁴ 0 4
- ⁵ 0 5
- ⁶ 0 6
- ⁷ o 7 I discussed politics every day last week
- 99 99 O Don't know

normPartyVote

SINGLE W27W28

Which party do you think *most people you know* will vote for in the UK General Election on July 4th?

- ° o They will not vote
- ¹ O Conservative
- ² O Labour
- ³ O Liberal Democrat
- ⁴ O Scottish National Party (SNP) if country==2
- ⁵ O Plaid Cymru if country==3
- ¹² O Reform UK
- ⁷ O Green Party
- ¹³ O An independent candidate [normPartyVoteeInd = opentext]
 - Other [normPartyVoteother = opentext]
- 99 O Don't know

discussantNameGenerator

discussantNameGenerator

grid-open

W2W4

Can you think of anyone you sometimes talk to about politics? These people might or might not be relatives. *Provide up to three names starting from the top box. For example, if you only to talk to one person please fill in the top box, if you talk to two people please fill in the top two boxes, if you do not talk to anybody please skip the question.* (If you prefer, you can provide a nickname or initials)

name1 O Name1 name2 O Name2 name3 O Name3

Note: the text data for names are not included in data releases to preserve anonymity. Instead name1, name2 and name3 are binary variables indicating whether a name was given.

discussantsRelationship

discussantsRelationship- Show if name1[0] or name2[0] or name3[0]

GRID W2W4W

What is your relationship to each of these people?

ROWS

relationshipName1- Show if name1[0]	\$name1
relationshipName2- Show if name2[0]	\$name2
relationshipName3- Show if name3[0]	\$name3

- ¹ O Your spouse or partner
- ² O Another relative
- ³ O A friend
- ⁴ O A neighbour or co-worker
- ⁷ O Other

discussantsSameAddress – Show if name1[0] or name2[0] or name3[0]

Which, if any, of these people live at the same address as you? *Please tick all that apply.*

discussantsSameAddress _1	\$name1	Show if name1[0]
discussantsSameAddress _2	\$name2	Show if name2[0]
discussantsSameAddress _3	\$name3	Show if name3[0]
	None of these people live at the same address as me	Not randomized, exclude other punches
	Don't know	Exclude other punches

discussantsDays1

discussPolDaysD1- Show if name1[0]

On how many days during the last week did you talk about politics and the political parties with \$name1?

Max	7
min	0
dk	9999

discussantsDays2

discussPolDaysD2- Show if name2[0]

On how many days during the last week did you talk about politics and the political parties with \$name2?

Max	7
min	0
dk	9999

discussantsDays3

discussPolDaysD3- Show if name3[0]

On how many days during the last week did you talk about politics and the political parties with \$name3?

Max	7
min	0
dk	9999

SCALE W2W4

SCALE W2W4

SCALE W2W4

discussantClass

discussantClass- Show if name1[0] or name2[0] or name3[0]

GRID W2

Do you ever think of each of these people as belonging to any particular class?

ROWS

discussantClassName1- Show if name1[0]	\$name1
discussantClassName2- Show if name2[0]	\$name2
discussantClassName3- Show if name3[0]	\$name3

- ¹ O Yes, middle class
- ² O Yes, working class
- ³ O Yes, other
- 999 o Don't know

discussant_Ethnicity

discussantEthnicity- Show if name1[0] or name2[0] or name3[0]

GRID W

Which of these people do you consider to be part of the same ethnic group as you?

ROWS

discussantEthnicity1- Show if name1[0]	\$name1
discussantEthnicity2- Show if name2[0]	\$name2
discussantEthnicity3- Show if name3[0]	\$name3

- ¹ O Same ethnicity
- ² O Different ethnicity
- 99 O Don't know

discussantVote

discussantVote- Show if name1[0] or name2[0] or name3[0]

GRID W2W4W 12

Show if country==2

Show if country==3

Which political party do you think each of these people usually votes for?

ROWS

discussantVoteName1- Show if name1[0]	\$name1
discussantVoteName2- Show if name2[0]	\$name2
discussantVoteName3- Show if name3[0]	\$name3

- ¹ O Labour
- ² O Conservative
- ³ O Liberal Democrat
- ⁴ O SNP
- ⁵ O Plaid Cymru
- ⁶ O Greens
- ⁷ O UKIP
- ⁸ O BNP
- ° O Other
- ¹⁰ O They do not vote
- 99 O Don't know

discussantTurnoutEU

discussantTurnoutEU- Show if name1[0] or name2[0] or name3[0]

GRID W2 W4

As far as you know, did each of these people vote in the recent European Elections?

ROWS

discussantturnoutName1- Show if name1[0] \$name1

discussantturnoutName2- Show if name2[0] \$name2

discussantturnoutName3- Show if name3[0] \$name3

- • No, didn't vote
- ¹ O Yes, they voted
- 99 O Don't know
- ² O They were not eligible to vote

askVote

discussantsAskedYouToVote- Show if youngPerson and youngPerson !=1

MULTIPLE W2W1 CHOICE 2

Thinking back to the day of the elections on May 22nd, did any of these people ask you to go to vote together? *Please tick all that apply.*

askVoteDiscuss1	🗆 \$name1	Show if name1[0]
askVoteDiscuss2	□ \$name2	Show if name2[0]
askVoteDiscuss3	□ \$name3	Show if name3[0]
askVotePartner	Your partner or spouse	Show if relationshipname1 != 1 and relationshipname2 != 1 and relationshipname3 != 1
askVoteLivingWith	 Someone else living at the same address as you 	
askVoteOther	 Any other person not mentioned above 	
	None of these	Exclude other punches
	Don't know	Exclude other punches

$discussants \\ Accompanied \\ Vote$

discussantsAccompaniedVote- Show if voteMethodEurope.has_any ([3,4])

MULTIPLE CHOICE

W2

You said earlier that you went to vote on May 22nd with someone else. Who was that?

discussantsAccompaniedVote_1	\$name1	Show if name1[0]
discussantsAccompaniedVote_2	\$name2	Show if name2[0]
discussantsAccompaniedVote_3	\$name3	Show if name3[0]
discussantsAccompaniedVote_4	Your partner or spouse	Show if relationshipname1 != 1 and relationshipname2 != 1 and relationshipname3 != 1
discussantsAccompaniedVote_5	Someone else living at the same address as you	
discussantsAccompaniedVote_6	Any other person not mentioned above and not living at your address	
discussantsAccompaniedVote_no	None of these	Exclude other punches
discussantsAccompaniedVote_dk	Don't know	Exclude other punches

discussantApprovalVote

discussantApprovalVote- Show if (youngPerson and youngPerson !=1) and (name1[0] or name2[0] or name3[0])

DYNAMIC GRID W2W4W 12

Do you think this person cares whether or not you voted in the European Elections? (W2) Do you think this person cares whether or not you vote in the General Election on May 7th? (W4)

ROWS

discussantApprovalVoteName1- Show if name1[0]	\$name1
discussantApprovalVoteName2- Show if name2[0]	\$name2
discussantApprovalVoteName3- Show if name3[0]	\$name3

COLUMNS

Ves
 No
 Don't know

eesEUGrid- Show if getsPTV==1

GRID W1W2W3W4W6

Some say European unification should be pushed further. Others say it has already gone too far. What is your opinion? And where would you place the following parties on this scale?

roworder	randomize		
ROWS			
eesEUIntegrationSelf	:	Yourself	
eesEUIntegrationCor	1	Conservatives	
eesEUIntegrationLab		Labour	
eesEUIntegrationLD		Liberal Democrats	
eesEUIntegrationUKI	Р	UKIP	
eesEUIntegrationGre	en	Greens	W2W3W4W6
eesEUIntegrationSNF	P- Show if country==2	SNP	
eesEUIntegrationPC-	Show if country==3	Plaid Cymru	

0	0	0	Unification has already gone too far
1	0	1	
2	0	2	
3	0	3	
4	0	4	
5	0	5	
6	0	6	
7	0	7	
8	0	8	
9	0	9	
10	0	10	Unification should be pushed further
99 99	0	Don't know	

EUIntegrationGrid

EUIntegrationGrid-Show if getsPTV==2 and getsEUTT==2

W1_W4 W6_W14 W15W16 W17W18W19W21W22W23W24W25W2 6W27W28W29

Some people feel that Britain should do all it can to unite fully with the European Union. Other people feel that Britain should do all it can to protect its independence from the European Union. Where would you place yourself and the political parties on this scale? W1_W4 W6_W14

GRID

Some people feel that Britain should do all it can to unite fully with the European Union. Other people feel that Britain should do all it can to protect its independence from the European Union. Where would you place **yourself** on this scale? W15W16W17W18W19W20W21W22W23W24W25W26W27W28W29

And where would you place the political parties on this scale? W15W16W17W18W19W20W21W22W23W24W25W26W27W28W29

randomize roworder ROWS Yourself EUIntegrationSelf EUIntegrationCon Conservatives EUIntegrationLab Labour EUIntegrationLD Liberal Democrats **EUIntegrationUKIP** UKIP Not from W19 EUIntegrationGreen Greens Not W1 EUIntegrationSNP- Show if country==2 SNP EUIntegrationPC- Show if country==3 Plaid Cymru EUIntegrationTIG The Independent W15W16 Group/Change UK EUIntegrationBrexit Brexit Party/Reform UK W16W17W18W19W 20W21W22W23W24 W26W27W28W29

0	0	0	Unite fully with the European Union
1	0	1	
2	0	2	
3	0	3	
4	0	4	
5	0	5	
6	0	6	
7	0	7	
8	0	8	
9	0	9	
10	0	10	Protect our independence
99 99	0	Don't know	

selfUSTies_grid GRID W19

Some people think Britain should have much closer economic ties with the United States, while other people think that Britain should protect its independence from the United States? What do you think?

ROWS

selfUSTie1	Yourself
COLUMNS	

0	0	0 Much closer economic ties to the US
1	0	1
2	0	2
3	0	3
4	0	4
5	0	5
6	0	6
7	0	7
8	0	8
9	0	9
10	0	10 Protect our independence from the US
999 9	0	Don't know

selfEUCertainGrid

selfEUCertainGrid		W1W2W4W6
	GRID	W7

Now thinking about the scale above, some people feel very certain about their own position on this scale, while others may feel somewhat certain or not at all certain. How certain are you about your position on this scale?

ROWS

selfEUCertain

- ³ O Not at all certain
- ² O Somewhat certain
- ¹ O Very certain
- 99 O Don't know

partyEUTTGrid

partyEUTTGrid		GRID	W1W2W4W6 W7
And where would you place	te the political parties or	this scale?	
ROWS			
EUIntegrationTTCon	Conservatives		
EUIntegrationTTLab	Labour		
EUIntegrationTTLD	Liberal Democrats		
EUIntegrationTTUKIP	UKIP		
EUIntegrationTTGreen	Greens		W2W4W6W7
EUIntegrationTTTIG	Change UK – The Inde	pendent Group W15	W16
EUIntegrationTTBrexit	The Brexit Party/Refor	m UK W16	

COL		
0	0	0 Unite fully with the European Union
1	0	1
2	0	2
3	0	3
4	0	4
5	0	5
6	0	6
7	0	7
8	0	8
9	0	9
10	0	10 Protect our independence from the European Union
99 99	0	Don't know

partyEUTTGrid2		GRID	W15W16W17 W27	
And where would you pla	ce the party leaders on th	nis scale?		
ROWS				
EUIntegrationMay	Theresa May W15W16			
EUIntegrationJohnson	Boris Johnson W17W18	8		
EUIntegrationSunak	Rishi Sunak W27			
EUIntegrationStarmer	Keir Starmer W27			
EUIntegrationCorbyn	Jeremy Corbyn W15W2	16W17		

0	0	0 Unite fully with the European Union
1	0	1
2	0	2
3	0	3
4	0	4
5	0	5
6	0	6
7	0	7
8	0	8
9	0	9
10	0	10 Protect our independence from the European Union
99 99	0	Don't know

lr	Lea	der	grid roworder=randomize width=25	W28
Ar	nd w	here would you place Rishi Sunak	and Keir Starmer on this scale?	
DOM	VC			
	ROWS IrSunak Rishi Sunak V		W28	
l.c	Starn	ner Keir Starmer		
113	starn	ier Keir Starmer	VV28	
COL	UMN	IS		
0	0	0 Unite fully with the European l	Jnion	
1	0	1		
2	0	2		
3	0	3		
4	0	4		
5	0	5		
6	0	6		
7	0	7		
8	0	8		
9	0	9		
10	0	10 Protect our independence fro	m the European Union	

99 0 Don't know

brexitNextPref			SINGLE	W17W18W19	
W	What do you think Britain should do next about Brexit?				
1	0	Cancel Brexit without a referendum			
2	0	Have a referendum on a deal			
3	0	Leave with a deal with no referendum			
4	0	Leave with no deal			
9	0	Other [brexitPrefOth] [open prompt = "pleas	se specify"]		
99 99	0	Don't know			

cantLiveWithEU	MULTIPLE	W17W18W19	
And which of these next steps would be comp	letely **unacceptab	le** to you? *Tick all that apply*	

- ¹ O Cancel Brexit without a referendum
- ² O Have a referendum on a deal
- ³ O Leave with a deal with no referendum
- ⁴ O Leave with no deal
- ⁹ O Other [brexitPrefOth] [open prompt = "please specify"]
- 99 99 O Don't know

and what do you think each of the parties would do next if it were up to them?	
conBrexitPref Conservatives	
labBrexitPref Labour	
ldBrexitPref Liberal Democrats	
snpBrexitPref if country==2 SNP	
pcBrexitPref if country==3 Plaid Cyrmu	
greenBrexitPref Greens	
brexitBrexitPref Brexit Party/Reform UK	

- ¹ O Cancel Brexit without a referendum
- ² O Have a referendum on a deal
- ³ O Leave with a deal with no referendum
- ⁴ O Leave with no deal
- 99 O Don't know

certaintyEUTTGrid

certaintyEUTTGrid	W1W	2W4W6W7W8W
	GRID	14
And how certain are you of the position of the pa	rties on the scale above?	

ROWS		
certaintyEUCon	Conservatives	
certaintyEULab	Labour	
certaintyEULD	Liberal Democrats	
certaintyEUUKIP	UKIP	
certaintyEUGreen	Greens	W2W4W6
certaintyEUSNP Show if country==2	SNP	W7
certaintyEUPC Show if country==3	Plaid Cymru	W7W8
		W7W8

СС

COLU	JMN	IS
1	0	Not at all certain
2	0	Somewhat certain
3	0	Very certain
99 99	0	Don't know

coalitionGrid

		1W2W3W4W6W		
	DYNAMIC GRID	11		
Thinking about coalition government (when more than one party forms the government), ho do you agree or disagree with the following statements?				

roworder	randomize						
ROWS							
difficultBlameCoalitio	on	It is more difficult to know who to blame when parties govern in coalition					
singlePartyEffective		Coalition governments are more effective than single party governments W17W27					
coalitionInTune		Coalition governments are more in tune with the public than governments formed of one party					
coalitionDontDeliver		Parties cannot deliver on their promises when they govern in coalition					

- ¹ O Strongly disagree
- ² O Disagree
- ³ O Neither agree nor disagree
- ⁴ o Agree
- ^₅ O Strongly agree
- 99 99 O Don't know

immigEcon		W1W2W3W4	W8W10W11W13W14W15W16W17W	
	SCALE	W7	20W21W22W23W24W25W26W27	
Do you think im	migration is good or bad for Bri	tain's economy?		
max	7 (Good for economy)			

min 1 (Bad for economy)

dk 9999

immigCultural	SCALE	W8 W1W2W3W4W7 7W	W10W11W13W14W15W16W1 20W24W27

And do you think that immigration undermines or enriches Britain's cultural life?

max	7
min	1
dk	9999

voteNormsGrid

voteNormsGrid	W1W2W3W4W6W12W17W DYNAMIC GRID 18W26
How much do you agree or disagre	ee with the following statements?
roworder randomize	
ROWS	
dutyToVote2	It is every citizen's duty to vote in an election W14W15W17W26W27
socialPressureVote	Most people I know usually vote in general elections
COLUMNS	
¹ O Strongly disagree	
² O Disagree	
³ O Neither agree nor disagree	5

- ⁴ O Agree
- ^₅ O Strongly agree
- 99 99 O Don't know

inequalityChange

geSINGLE CHOICEW2W3W4Do you think the difference in incomes between rich people and poor people in the UK today is large
smaller, or about the same as it was 20 years ago?
¹ O Larger
² o Smaller
³ O About the same
99 99 O Don't know

changeInequality

SINGLE CHOICE

W21

Do you think that the level of economic inequality in Britain (the gap between rich and poor) is getting higher, lower, or staying about the same?

- ¹ O Getting much lower
- ² O Getting lower
- ³ O Staying about the same
- ⁴ O Getting higher
- ^₅ O Getting much higher
- 99 O Don't know

inequalityChangeLarger

 inequalityChangeLarger- Show if inequalityChange==1
 SINGLE CHOICE
 W2W3W4

 Would you say the difference in incomes is much larger or somewhat larger?
 W2W3W4

 1
 0
 Much larger

 2
 0
 Somewhat larger

 99
 0
 Don't know

inequalityChangeSmaller- Show if inequalityChange==2 SINGLE CHOICE W2W3W4 Would you say the difference in incomes is much smaller or somewhat smaller?

- ¹ O Much smaller
- ² O Somewhat smaller
- 99 o Don't know

inequalityGoodBad

ac		single choice	W2W3W4
An	d do	you think this is a good thing, a bad thing, or haven't you thought about it?	
1	0	Good thing	
2	0	Bad thing	
3	0	Haven't thought about it	
99	0	Don't know	
500	cia	Care	
_			

socialCare

SCALE

W13

Should social care for the elderly be paid from general taxation or from the person's own money (if necessary by selling their home)?

max	5 (Own money)
min	1 (Taxation)
dk_text	Don't know
dk	9999

efficacyGrid

DYNAMIC GRID

W1W2W3W4W6W7 W10W11W15W16W W8 17W21W23W25W26

How much do you agree or disagree with the following statements?

roworder

randomize

efficacyUnderstand	I have a pretty good understanding of the important political issues facing our country	W9W15W16W17W25W27
antiIntellectual	I'd rather put my trust in the wisdom of ordinary people than the opinions of experts	W7W8W9W10W11W15W16W17W 20W21W23
efficacyTooMuchEffort	It takes too much time and effort to be active in politics and public affairs	W9W15W16W17W25W27
efficacyNotUnderstand	It is often difficult for me to understand what is going on in government and politics	W9W15W16W17W21W23W25
efficacyPolCare	Politicians don't care what people like me think	W9W15W16W17W21W23W25W27
efficacyVoteEffort- Show if youngPerson!=1	Going to vote is a lot of effort	W2W4W6
efficacyVoteEffort	Going to vote is a lot of effort	W11W25
efficacyEnjoyVote- Show if youngPerson!=1	Voting is an enjoyable experience	W2W4W6
efficacyEnjoyVote	Voting is an enjoyable experience	W25
smallPartyWastedVote	People who vote for small parties are throwing away their vote	W4W6W11W17W25W27
smallVoterPref	People should vote for the party they like the most, even if it's not likely to win	W4W6W17W25W27
efficacyNoMatter	It doesn't matter which political party is in power	W4W6W8W9W10W11W15W16W1 7W21W23W25W27
efficacyEU	I have a pretty good understanding of the important issues at stake in the EU referendum	W8

- ¹ O Strongly disagree
- ² O Disagree
- ³ O Neither agree nor disagree
- ⁴ o Agree
- ^₅ O Strongly agree
- 99 0 Don't know

redist			
redist- Show if getsTT==2 or getsEUTT==1 GRID		W10W11W12W13W14W15 20W21W22W23W24W25W	
Some people feel that governme equal. Other people feel that gov incomes are. Where would you p	ernment should be	much less concerned about l	how equal people's
roworder randomize			
ROWS			
redistSelf		Yourself	
redistCon		Conservatives	
redistLab		Labour	
redistLD		Liberal Democrats	
redistUKIP		UKIP	Not W19W20W21 W22W23W24W2 5
redistSNP- Show if country==2		SNP	
redistPC- Show if country==3		Plaid Cymru	
redistGreen		Greens	W2W3W4W5W6
redistTIG		The Independent Group W15W16	
redistBrexit		Brexit Party/Reform UK	W16W17W18W1 9W20W21W22W 23W24W25W26 W27W29

COLUMNS		IS		
	0	0	0	Government should try to make incomes equal
	1	0	1	
	2	0	2	
	3	0	3	
	4	0	4	
	5	0	5	
	6	0	6	
	7	0	7	
	8	0	8	
	9	0	9	
	10	0	10	Government should be less concerned about equal incomes
	99 99	0	Don't know	

defenceSpendingType if getsBrandenburg==1

DYNAMIC GRID

W25

Britain's military spends money on many different things. Do you think Britain's military should spend more, less, or about the same share of its budget on each of the following?

ROWS	
defenceSpendHire	Hiring more soldiers
defenceSpendUpgrade	Upgrading equipment to match NATO standards
defenceSpendEquipment	Buying new equipment such as tanks, fighter jets and submarines
defenceSpendIntelligence	Making better use of satellite and electronic monitoring
defenceSpendUN	Deploying troops to UN peacekeeping missions
defenceSpendNATO	Joint exercises with NATO allies
defenceSpendParade	Military parades

- ¹ O Spend much less of its budget
- ² O Spend a bit less of its budget
- ³ O Spend about the same as now
- ⁴ O Spend a bit more of its budget
- ⁵ O Spend much more of its budget
- 99 0 Don't know

environSpendingType if getsBrandenburg==1

DYNAMIC GRID

W25

The government spends money on many different things to preserve the environment. Do you think the government should spend more, less or about the same share of its *environment* budget on each of the following?

ROWS

environCountryside	Keeping the countryside clean and tidy
environWindFarms	Investing in more wind farms
environSolar	Investing in solar energy farms
environSpecies	Protecting native British species
environCarbon	Slowing down carbon emissions
environFlood	Investing in flood defences
environForest	Protecting Britain's historic forests and woodlands

- ¹ O Spend much less of its budget
- ² O Spend a bit less of its budget
- ³ O Spend about the same as now
- ⁴ O Spend a bit more of its budget
- ⁵ O Spend much more of its budget
- 99 O Don't know

Module: topcuTavitsRedist if getsTT==1 and getsEUTT==2

selfRedistTTGrid

selfRedistTTGrid

W1W2W4 GRID W6

Some people feel that government should make much greater efforts to make people's incomes more equal. Other people feel that government should be much less concerned about how equal people's incomes are. Where would you place yourself on this scale?

ROWS

RedistTST1_1

- 0 Government should try to make incomes equal
- 1 0 1
- ² 0 2
- ³ 0 3
- ⁴ 0 4
- ⁵ o 5
- ⁶ 0 6
- ⁷ o 7
- ⁸ 0 8
- ° 0 9
- ¹⁰ O 10 Government should be less concerned about equal incomes
- 99 O Don't know

selfPriorities if getsTT==1]

MULTIPLE W17W20W27W28

Which of these issues are most important to you? *Please tick all that apply*

selfPriorities_1	The economy
selfPriorities_2	Brexit
selfPriorities_3	The NHS
selfPriorities_4	Immigration
selfPriorities_5	Crime
selfPriorities_6	The environment
selfPriorities_7	None of these
0 0No	
1 oYes	
99 99 O Don't know	

selfRedistCertainGrid

W1W2W4W6 GRID W7

Now, thinking about the scale above. Some people feel very certain about their own position on this scale, while others may feel somewhat certain or not at all certain. How certain are you about your position on this scale?

ROWS

selfRedistCertain

- ³ O Not at all certain
- ² O Somewhat certain
- ¹ O Very certain
- 99 O Don't know

	redistGridTT	GRID	W1W2W4W6 W7
	And where would you place the	political parties on this scale?	
R	ROWS		
	redistTTCon	Conservatives	
	redistTTLab	Labour	
	redistTTLD	Liberal Democrats	
	redistTTUKIP	UKIP	

W2W4W6

COLUMNS

redistTTGreen

° O Government should try to make incomes equal

Greens

- ¹ 0 1
- ² 0 2
- ³ 0 3
- ⁴ 0 4
- ⁵ o 5
- ⁶ 0 6
- ⁷ 0 7
- ⁸ 0 8
- ° 0 9
- ¹⁰ O 10 Government should be less concerned about equal incomes
- 99 99 O Don't know

certaintyRedistTTGrid

				-	
Ce	erta	intyRedistTTGrid		GRID	W1W2W4W6W7
Ar	nd ho	ow certain are you of th	e position of the parties	on the scale above?	
ROV	VS				
ce	rtair	ntyRedistCon	Conservatives		
ce	rtair	ntyRedistLab	Labour		
ce	certaintyRedistLD		Liberal Democrats		
ce	rtair	ItyRedistUKIP	UKIP		
ce	certaintyRedistGreen		Greens	W2W4W6W7	
COL	UMN	IS			
1					
2	0	Somewhat certain			
3	0	Very certain			
99 99	0	Don't know			

monarch

	narch		DYNGRID	W8W25
Rowor		lo you agree or disagree with the following randomize	statement?	
ROWS				
		Britain should continue to have a m		
COLUN	INS			
1	0	Strongly disagree		
2	0	Disagree		
3	0	Neither agree nor disagree		
4	0	Agree		
5	0	Strongly agree		

9999 o Don't know

euGovtLeaflet

eι	JGo	ovtLeaflet	SINGLE CHOICE	W7W8		
	Have you received and read the UK Government's leaflet "Why the Government believes that voting to remain in the European Union is the best decision for the UK"?					
1	0	Yes, I received and read it				
2	0	Yes, I received it but I haven't read it				
3	0	No, I haven't received it				
99 99	0	Don't know				

handed

ha	and	ed	SINGLE	CHOICE	W8
Ar	e yo	u left or right handed?			
1	0	Left handed			
2	0	Right handed			
3	0	Both/neither			
99 99	0	Don't know			

languageSkills

la	ngı	ıageSkills	SINGLE CHOICE	W8		
Do	ο γοι	a speak any language other than English to	a conversational level? (Scotland an	d England only)		
1	0	Yes				
0	0	No				
99 99	0	Don't know				
languageSkillsWelsh						
la	ngı	ıageSkillsWelsh	SINGLE CHOICE	W8		

Do you speak any language other than English or Welsh to a conversational level? (Wales only)

SINGLE CHOICE

W8

1 0 Yes

- 0 o No
- 99 99 Don't know

euKnow

euKnow	DYNAMIC GRID W8W15			
	For each of the following statements about the EU, could you please tell me whether you think it is true or false. If you don't know, just click don't know and we will skip to the next.			
ROWS				
euKnow1	Each EU Member State elects the same number of representatives to the European Parliament W15W16			
euKnow2	Switzerland is a member of the EU W15W16			
euKnow3	Croatia is a member of the EU W8			
euKnow4	The EU spends more on agriculture than any other policy area W8			
euKnow5	The European Court of Human Rights only has jurisdiction over EU members W15W16			
euKnow6	The European Union is made up of 15 member states W15W16			

1	0	True
2	0	False
		Don't know

dealPriorities1		W15W16W17W		
	GRID	20		
How would you rate the importa	nce of these different aspects of a deal to leave t	he European Union?		
ROWS randomize				
dealPriorityMarketAccess	Keeping access to EU markets for British firms			

dealPriorityNIUKBorder Keeping an open border between Northern Ireland and the rest of the UK

dealPriorityNIEireBorder	Keeping an open border between Northern Ireland and the country
	of Ireland

dealPriorityTradeDeal	Allowing Britain to make its own trade deals with other countries
-----------------------	---

dealPrioritgImmig	Allowing Britain to control immigration from the EU
-------------------	---

- ¹ O Not important at all
- ² O Not very important
- ³ O Somewhat important
- ⁴ O Very important
- ⁵ Extremely important
- 99 O Don't know

deliversResult

SINGLE CHOICE W16

How much do you think that the UK government's deal would honour the result of the EU referendum?

- ⁴ O Completely
- ³ O Mostly
- ² O Somewhat
- ¹ O Not at all
- 99 0 Don't know

customsUnion

SINGLE CHOICE

W16

Do you support or oppose the UK staying in a customs union with other European countries if the UK leaves the EU?

- ⁵ Strongly support
- ^₄ Support
- ³ O Neither support nor oppose
- ² O Oppose
- ¹ O Strongly oppose
- 99 0 Don't know

DYNAMIC GRID

W16

Which of the following statements about a customs union with the EU do you think are true?

ROWS	
cuKnow1	No customs duties are paid on goods moving between members of the customs union
cuKnow2	Being in a customs union requires the free movement of people between members
cuKnow3	Countries in a customs union charge the same tariff for imported goods from outside the EU
cuKnow4	Countries in a customs union are heavily restricted in making trade deals with other countries
COLUMNS	
¹ O True	
² O False	
99 o Don't know	

leaveImpact

		elmpact	DYNAMIC GRID that Britain leaving the EU would have on	W8 W10W15		
				•		
ROWS						
		npactSelf	You personally			
leaveImpactBritain T		npactBritain	The country as a whole			
COLUMNS						
1	0	No impact at all				
2	0	A small impact				
3	0	A moderate impact				
4	0	A large impact				
5	0	A very large impact				
99 99	0	Don't know				

livedAbroad

livedAbroad			SINGLE CHOICE	W8
На	ve y	you ever lived in a country other than the UK?		
1	0	Yes		
0	0	No		
99 99	0	Don't know		
	••••••			

abroadCountry

abroadCount			W8
ry		MULTIPLE CHOICE	
Which of these places l	have you lived	d (excluding the UK)? *Tick all that apply*	
abroadCountry_1		Another EU country	
abroadCountry_2		A country outside the EU	

friendsEU

fri	friendsEU SINGLE CHOICE W8				
Do	γοι	a have any friends who were born in another EU cour	ntry?		
1	0	Yes			
0	0	No			
99 99	0	Don't know			

parentsForeign

pa	arer	ntsForeign	SINGLE CHOICE	W8		
W	Were either of your parents born outside the United Kingdom?					
1	0	Yes				
0	0	No				
99 99	0	Don't know				

euSources

euSources		multiple	W7W8
Have you heard ar Please tick all that		e EU referendum from any of these during the last seven day	s?
roworder ROWS	randomize		
euSources_1		Television	
euSources_2		Newspaper (including online)	
euSources_3		Radio	
euSources_4		Internet (not including online newspapers)	
euSources_5		Talking to other people	
COLUMNS ¹ o Yes			

° 0 No

9999 o Don't know

locusControl

locusControl DYNAMIC GRID	W8
---------------------------	----

To what extent do you agree or disagree with the following statement?

roworder	randomize	
ROWS		
locus1		Many times I feel that I have little influence over the things that happen to me.W9
locus2		When I make plans, I am almost certain that I can make them work.W9
tolUncertain1		I hate not knowing what the future holds
tolUncertain2		I strongly prefer to be certain about the outcome before making a decision
tolUncertain3		I hate uncertainty

1	0	Strongly disagree
2	0	Disagree
3	0	Neither agree nor disagree
4	0	Agree
5	0	Strongly agree
9999	0	Don't know

campaignInfoGrid

campaignl	nfoGrid	DYNAMIC GRID	W8
To what exten	t do you agree or d	isagree with the following statements?	
roworder ROWS	randomize		
campaigninfoL	eave	The leave campaign has provided clear information about why would be better off leaving the European Union.	we
campaigninfoF	Remain	The remain campaign has provided clear information about whe would be better off remaining in the European Union.	y we
COLUMNS			

1	0	Strongly disagree
2	0	Disagree
3	0	Neither agree nor disagree
4	0	Agree
5	0	Strongly agree
9999	0	Don't know

controllmmig

contr	ollmmig	SINGLE CHOICE	W8	W9W10W11W13W14W15W16W 17
How m	uch control do you think Britain	has over immigration	to the	UK? W8
	ritain negotiates leaving terms v imigration to the UK W9	with the EU, how much	i contr	ol do you think Britain will have
	ritain leaves the EU, how much 15W16W17	control do you think Bı	ritain v	vill have over immigration to the

- ⁵ O Complete control
- ⁴ O A lot of control
- ³ O Some control
- ² O A little control
- ¹ O No control at all
- 99 99 O Don't know

euDominance

SINGLE CHOICE W8

If the UK remains in the EU, do you think the EU will have more powers over UK laws, fewer powers, or about the same power as it has now?

- ^₅ O Many more powers
- ⁴ O More powers
- ³ O About the same power as now
- ² O Fewer powers
- ¹ O Many fewer powers
- 99 O Don't know

proConRemain

proConRe	main	SCALE	W8	
Has the remain campaign focused more on the downsides of leaving the EU or more on the upsides of remaining?				
max	7- Upsides of remai	ning		
min	1- Downsides of lea	ving		
dk	9999			
CTENAC				

STEMS

proConRemainW8

proConLeave

proConLeave		SCALE	W8	
Has the leave campaign focused more on the downsides of remaining in the EU or the upsides of leaving?				
max	7- Upsides of leaving			
min	1- Downsides of rem	aining		
dk	9999			
STEMS				
proConLeave				

immigContributeTake

SCALE

W7W8

Do you think people who come to live in Britain from other EU countries **get more in benefits and services** than they **pay in taxes**?

max7- Pay more than they getmin1- Get more than they paydk9999STEMSimmigContributeTake

Module: valuesWave1

nationalIdentities

nationalIdentitie s	ALE W7	W8W9W10W11W12W13W14W15W16W 17W20W21W22W23W25W26W27W29
where would you place you		
max 7 (Ve	ry strongly)	
min 1 (No	t at all)	
dk 9999		
STEMS		
britishness		
scottishness- Show if country==2		
welshness- Show if country==3		
englishness		
europeanness		W7W8W9W10W11W12W13W14W15W16W20 W21W22W23W25W26

subnatAttach

DYNGRID

W19

Please tell us whether the following statements about \$countrytext are true or false.		
roworder randomize		
ROWS		
subnatAttach1	When someone criticizes \$countrytext, I don't take it as a personal insult.	
subnatAttach2	I'm not very interested in what others think about \$countrytext.	
subnatAttach3	When I talk about \$countrytext, I usually say "they" rather than "we."	
subnatAttach4	\$countrytext 's successes are my successes.	
subnatAttach5	When someone praises \$countrytext, it feels like a personal compliment.	
subnatAttach6	I act like a \$countrydesc person to a great extent.	
COLUMNS		
¹ o True		
² O False		

99 99 O Don't know

ukAttach

DYNGRID

W19

Please tell us whether the following statements about Britain are true or false.

roword	er	randomize	
ROWS			
ukAtt	tach1		When someone criticizes Britain, I don't take it as a personal insult.
ukAtt	tach2		I'm not very interested in what others think about Britain.
ukAttach3			When I talk about Britain, I usually say "they" rather than "we."
ukAttach4			Britain's successes are my successes.
ukAttach5			When someone praises Britain, it feels like a personal compliment.
ukAttach6			I act like a British person to a great extent.
COLUMNS			
¹ O	True		
² O	False		
99 99 O	Don't know		

morenoScot

morenoScot if country==2

Which of the following statements best describes how you see yourself?

COLUMNS

- ¹ O Only Scottish
- ² O More Scottish than British
- ³ O Equally Scottish and British
- ⁴ O More British than Scottish
- ^₅ O Only British
- 99 O Don't know

morenoWelsh

morenoWelsh if country==3

Which of the following statements best describes how you see yourself?

COLUMNS

- ¹ O Only Welsh
- ² O More Welsh than British
- ³ O Equally Welsh and British
- ⁴ O More British than Welsh
- ^₅ O Only British
- 99 O Don't know

W19

W19

morenoEnglish if country==1

Which of the following statements best describes how you see yourself?

COLUMNS

- ¹ O Only English
- ² O More English than British
- ³ O Equally English and British
- ⁴ O More British than English
- ^₅ O Only British
- 99 O Don't know

patriotGrid	GRID	W21
How patriotic are each of these parties?		
conPatriotic Conservatives		
labPatriotic Labour		
¹ D Not patriotic at all		
²		
³		
⁴ D Very patriotic		
99 □ Don't know		

W19

values1

values1	W1 ¹ DYNAMIC GRID	W6W7W10W11W12W13W14W15W16W17W 20W21W22W23W24W25W26W27W29	W8topup
How much do	you agree or disagree with the	ne following statements?	
roworder	randomize		
ROWS			
lr1	Government should red well off	listribute income from the better off to those wh	io are less

lr2	Big business takes advantage of ordinary people
lr3	Ordinary working people do not get their fair share of the nation's wealth
lr4	There is one law for the rich and one for the poor
lr5	Management will always try to get the better of employees if it gets the chance

1	0	Strongly disagree
2	0	Disagree
3	0	Neither agree nor disagree
4	0	Agree
5	0	Strongly agree
99 99	0	Don't know

values2

values	DYNAMIC GRID W1W7 20W21W22W23W24W25W26W27W29
How mu	ch do you agree or disagree with the following statements?
roworder	randomize
ROWS al1	Young people today don't have enough respect for traditional British values
al2	For some crimes, the death penalty is the most appropriate sentence
al3	Schools should teach children to obey authority
al4	Censorship of films and magazines is necessary to uphold moral standards
al5	People who break the law should be given stiffer sentences

1	0	Strongly disagree
2	0	Disagree
3	0	Neither agree nor disagree
4	0	Agree
5	0	Strongly agree
99 99	0	Don't know

culturewars

dyngrid

roworder=randomize

W25W26W27

How much do you agree or disagree with the following statements?

roworder	randomize
ROWS	
cwLanguage	Too many people are easily offended these days over the language that others use
cwStatues	Statues of prominent historical figures <i>should not</i> be taken down, even if they profited from the slave trade
cwTraining	Workplaces should end mandatory diversity training
cwAuthors	School and university curriculums should include fewer white male authors and more female and non-white authors
cwTrans	Transgender women (someone who was biologically male at birth, but now identifies as a woman) <i>should be allowed</i> to compete in female-sex sport
cwParents	BBC children's TV shows <i>should</i> portray more families with same-sex parents

- ¹ O Strongly disagree
- ² O Disagree
- ³ O Neither agree nor disagree
- ⁴ o Agree
- ⁵ Strongly agree
- 99 99 O Don't know

bhpsIdeology	DYNAMIC GRID	W20
Which answer com	es closest to how you feel about each of the following statements?	
roworder	randomize	
ROWS		
privateEnterprise	Private enterprise is the best way to solve Britain's economic problems	
stateOwnership	Major public services and industries ought to be in state ownership	
jobForAll	It is the government's responsibility to provide a job for everyone who wants one	

- ¹ O Strongly disagree
- ² O Disagree
- ³ O Neither agree nor disagree
- ⁴ O Agree
- ^₅ o Strongly agree
- 99 99 O Don't know

abortionGrid	DYNAMIC GRID	W16
Do you personally think it	is wrong or not wrong for	
abortionBirthDefect	a woman to have an abortion if there is a strong chance of serious defect in the baby?	
abortionLowIncome	a woman to have an abortion if the family has a very low income and cannot afford any more children?	

- ¹ O Not wrong at all
- ² O Wrong only sometimes
- ³ O Almost always wrong
- ⁴ o Always wrong
- 99 0 Don't know

goneTooFarGrid

goneTooFarGrid

W10W11W12W13W14W15W DYNAMIC GRID W1W6 16W17W23W27

Please say whether you think these things have gone too far or have not gone far enough in Britain.

roworder randomize

ROWS

blackEquality	Attempts to give equal opportunities to ethnic minorities
femaleEquality	Attempts to give equal opportunities to women
gayEquality	Attempts to give equal opportunities to gays and lesbians

COLUMNS

- ¹ O Not gone nearly far enough
- ² O Not gone far enough
- ³ O About right
- ⁴ O Gone too far
- ⁵ O Gone much too far

99 O Don't know

perceptionsOfPoor

perceptionsOfPoor	DYNAMIC GRID	W1W2W3W4 W7	W8W10W11TopupW 20
How much do you agree or c	isagree with the following stateme	ents?	
roworder randor	nize		
ROWS			
reasonForUnemployment	When someone is unemployed, i	t's usually throug	sh no fault of their own
immigrantsWelfareState	Immigrants are a burden on the	welfare state W8	W20
govtHandouts	Too many people these days like	to rely on govern	nment handouts
polForTheRich	Politicians only care about peopl	e with money	
businessBonus	In business, bonuses are a fair wa	ay to reward hard	d work W1W2W3W4
benefitsNotDeserved	Many people who get benefits d	on't really deserv	e help W20

COLUMNS

O Strongly disagree
 O Disagree
 O Neither agree nor disagree
 O Agree
 O Strongly agree
 O Don't know

leftRight

	leftRight SCA	W1W2W3W4W LE 5W7	W8W9W10W11W12W13W14W15W16W17W18W 19W20W21W22W23W25W26W27W28W29
	In politics people s scale?	ometimes talk of left a	and right. Where would you place yourself on the following
n	nax	10 (right)	

max	10 (right)
min	0 (left)
dk	9999

lr

Image: constraint of the scale?GRIDW2W3W4W5W7W8W9W10W11W12W15W16W17W18W
20W21W22W23W25W26W27W28In politics people sometimes talk of left and right. Where would you place the following parties on this scale?

roworder	randomize	
ROWS		
lrCon- required		Conservatives
IrLab- required		Labour
IrLD- required		Liberal Democrats
IrUKIP- required		UKIP
IrSNP- Show if countr	y==2	SNP
IrPC- Show if country	==3	Plaid Cymru
Irgreens- required		Greens
lrTIG		Change UK - The Independent Group W15W16
lrBrexit		Brexit Party/Reform UK W16W17W18W20W21W22W23W25W26W27W28

1 0 1 2 0 2 3 0 3 4 0 4 5 0 5 6 0 6 7 0 7	
3 0 3 4 0 4 5 0 5 6 0 6	
$4 \circ 4$ $5 \circ 5$ $6 \circ 6$	
⁵ 0 5 ⁶ 0 6	
⁶ 0 6	
⁷ o 7	
⁸ 0 8	
° o 9	
¹⁰ o 10 - Right	
9999 o Don't know	

participation

participation		MULTIPLE	W5W6	W8W18W28W 29
During the last 7 days,	have you done any of the fo	llowing? (Choose all th	at apply)	
During the recent elect W19	ion campaign, have you don	e any of the following	? *Choose all	that apply*
ROWS				
participation_1	Done any work on behalf	of a political party or a	ction group	
participation_2	Given any money to a pol	itical party, organizatic	on or cause	
participation_3	Displayed an election pos	ter		
participation_4	Listened to or watched a	party election broadca	st	
participation_5	Read a campaign leaflet/l	etter, text message or	email from a	political party
participation_6	Tried to persuade somebo	ody which party they sl	hould vote for	~

COLUMNS

.....

¹ O Yes

- ° o No
- 99 0 Don't know

S1

S1

MULTIPLE

W18

Have you watched more than 15 minutes of television programmes about news, politics or current affairs on the following channels during the last 3 days? *Tick all that apply*

ROWS

- ¹ O BBC 1
- ² O BBC 2
- ³ O ITV
- ⁴ O Channel 4
- ^₅ O Channel 5
- ⁶ O Sky News
- ⁷ O BBC News 24
- ⁸ O None of these
- 99 99 O Don't know

satDem

St	atDo	em GRID	W1W2W3W4W6 W7	W8W9W10W11 19W20W21W23	W13W15W16W17W W27W29
0	n the	whole, how satisfied or dis	satisfied are you wi	th the way that de	mocracy works in:
RO∖	VS				
Sa	tDer	nUK	The UK as a who	le	
Sã	atDer	nScot- Show if country==2	Scotland (not W	20W27)	
satDemWales- Show if country==3		nWales- Show if country==3	Wales (not W20	Wales (not W20W27)	
satDemEng- Show if country==1		nEng- Show if country==1	England (not W2	27)	
Sã	atDer	nEU	The European U	nion	W1W2W3W4W6W7W8W9W10W11W13
COL	.UMN	١S			
1	0	Very dissatisfied			
2	0	A little dissatisfied			
3	0	Fairly satisfied			
4	0	Very satisfied			

99 99 O Don't know

approveEU

ap	opro	oveEU		SINGLE CHOICE	W	2W7	W10	
Do	ο γοι	approve or di	sapprove of the poli	tical decisions mad	le by the EU over	the past 12 month	ns?	
1	0	Approve						
2	0	Disapprove						
99 99	0	Don't know						
eu	euFinancialHelp							
eı	euFinancialHe							
lp						SINGLE CHOICE	W2W7	

Do you agree or disagree that in times of crisis, the United Kingdom should give financial help to another EU Member State facing severe economic and financial difficulties?

- ^₅ O Strongly agree
- ⁴ o Agree
- ³ O Neither nor disagree
- ² O Disagree
- ¹ O Strongly disagree
- 99 O Don't know

302

page referendumIntro (W3)

Now we would like to ask you a few questions about the recent referendum in Scotland, where Scotland voted to remain in the United Kingdom.

scotReferendumTurnout

scotReferendumTurnout- Show if country==2

SINGLE CHOICE

W3W15W

16

Many people don't vote in elections these days. Did you vote in the referendum on Scottish independence that was held on 18th September 2014?

- ¹ O Yes, I voted
- ² O No, I did not vote
- ³ O No, I was not eligible to vote
- 99 O Don't know

scotReferendumVote

scotReferendumVote- Show if	
scotReferendumTurnout==1	

SINGLE CHOICE W3W15

And how did you vote in the independence referendum?

- ¹ O I voted "Yes" (Scotland should be an independent country)
- • I voted "No" (Scotland should not be an independent country)

999 O Don't know

Note: Topup information on Scottish referendum recall turnout and vote is tracked in the variables: scotRefTurnout and scotRefVote

happyScotIndepResultNo

happyScotIndepResultNo

SINGLE CHOICE W3

How happy or how disappointed are you that Scotland voted to remain part of the United Kingdom?

max	10 (Extremely happy)
min	0 (Extremely disappointed)
dk	9999

certaintyScotUnion

certaintyScotUnion

SINGLE CHOICE

W3

Now that Scotland has voted to remain in the Union, how sure are you about what will happen to Scotland?

- ¹ O I am very unsure what will happen
- ² O I am quite unsure what will happen
- ³ O I am quite sure what will happen
- ⁴ O I am very sure what will happen
- 99 0 Don't know

scotShareBurden

scotShareBurden- Show if country==2

W1W2 SINGLE CHOICE W3

Should the cost of paying the government old age pension to people in Scotland come from the taxes collected across the UK as a whole, or from those collected in Scotland only?

- ¹ O Taxes collected across the UK as a whole
- ² O Taxes collected in Scotland only
- ³ O It depends
- 99 O Don't know

Module: devoRelevant

approvalRating

approvalrating	W1W2W3W4 W1W2W2W2W26W2 GRID W7 7
Do you approve or d	isapprove of the job that each of the following are doing?
ROWS	
approveUKGovt	The UK government W1W2W3W4W7W9W10W11W14W15W16W17W21W26W27
approveScotGovt	The Scottish government ==show if country 2 W1W2W3W4W7W9W10W11W14W15W16W17W21W26W27
approveWelshGovt	The Welsh government ==show if country 3 W1W2W3W4W7W9W10W11W14W15W16W17W21W26W27
approveLA	Your local council W7W21
approveEU	The European Union W9

- ¹ O Strongly disapprove
- ² O Disapprove
- ³ O Neither approve nor disapprove
- ^₄ o Approve
- ^₅ O Strongly approve

scotReferendumOutside

scotReferendumOutside- Show if country in [1,3]

SINGLE CHOICE W1W2W3

As you may know, a referendum on independence will be held in Scotland on 18th September 2014. Do you think that Scotland should become an independent country or remain part of the UK?

- ¹ O Scotland should become an independent country
- ^o O Scotland should remain part of the UK
- 99 0 Don't know

scotReferendumIntention

scotReferendumIntention- Show if country==2

SINGLE CHOICE

W1W2

As you may know, a referendum on independence will be held in Scotland on 18th September 2014. Voters will be asked, "Should Scotland be an independent country?" Do you think you will vote "Yes" or "No"?

- ¹ O Will vote "Yes"
- • Will vote "No"
- ² O Will not vote
- 99 O Don't know

scotReferendumTurnout

scotReferendumTurnout- Show if country==2

SINGLE CHOICE

W1W2W3

Many people don't vote in elections these days. How likely is it that you will vote in the referendum on Scottish independence that will be held on 18th September 2014?

⁵ • Very likely that I will vote

- ⁴ O Fairly likely
- ³ O Neither likely nor unlikely
- ² O Fairly unlikely
- ¹ O Very unlikely that I will vote
- 99 O Don't know

scotIndPref if country in [1,3]

SINGLE CHOICE

W19

Regardless of whether you would be eligible to vote in a referendum on Scottish independence, would you say you are strongly in favour, somewhat in favour, somewhat against or strongly against Scotland becoming an independent country?

- ⁴ Strongly in favour
- ³ O Somewhat in favour
- ² O Somewhat against
- ¹ O Strongly against
- 99 O Don't know

scotIndPref if country==2

SINGLE CHOICE

W19

Would you say you are strongly in favour, somewhat in favour, somewhat against or strongly against Scotland becoming an independent country?

- 4 0 Strongly in favour
- 3 Somewhat in favour 0
- 2 • Somewhat against
- 1 o Strongly against
- 99 99 Don't know

happyScotIndepResult

happyScotInd	lepResult- Show if country==2	SCALE	W1W2W3W1 1W21
How happy or ho	w disappointed would you be if the "yes" side won the	e referend	um?
How happy or ho	w disappointed would you be if Scotland left the Unite	ed Kingdor	m? W21
max	10 Extremely happy		
min	0 Extremely disappointed		
dk	9999		
happyScotIr	ndepResult		
happyScotInc	depResult	SCALE	W17

10 Extremely happy max 0 Extremely sad min 9999

happyNIIndepResult

happyNII	ndepResult	SCALE	W17
How happy of	or sad would you be if Northern Ireland left the Ur	nited Kingdom?	
max	10 Extremely happy		
min	0 Extremely sad		
dk	9999		

happyWalesIndepResult

happyWal	esIndepResult	SCALE	W17			
How happy or	r sad would you be if Wales left the United Kingd	lom?				
max	10 Extremely happy					
min	0 Extremely sad					
dk	9999					
happySco	nappyScotIndepResultNo					

happyScotIndepResultNo- Show if country==2

SCALE W2

And how happy or how disappointed would you be if the "No" side won the referendum?

Max	10 (Extremely happy)
min	0 (Extremely disappointed)
dk	9999

scotRefExpectation

scotRefExpectation-Show if country in [2,3] RULE W1W2 How likely is it that Scotland will choose to become an independent country? W1W2 Left 0 – Scotland will definitely choose to stay in UK VI right 100 – Scotland will definitely choose independence VI dk 9999 VI scotRefExpectationTurnout VI VI scotRefExpectationTurnout Show if country=2 VI What proportion of people do you think will vote in the Scottish independence referendum? VI

Left 0% of people will vote

right 100% of people will vote

dk 9999

scotDevoMax

scotDevoMax- Show if country==2

W1W2W3W4W6W7W2 SINGLE CHOICE

1

If Scotland votes to remain part of the United Kingdom, *should* the Scottish Parliament have more powers than it does at present, fewer powers, or should the Parliament's powers stay about the same as they are now. (W1W2)

Should the Scottish Parliament have more powers than it does at present, fewer powers, or should the Parliament's powers stay about the same as they are now. (W3W4W6)

If Scotland remains part of the United Kingdom, *should* the Scottish Parliament have more powers than it does at present, fewer powers, or should the Parliament's powers stay about the same as they are now? W21

- 5 It should have many more powers
- It should have some more powers
- 3 It should have about the same powers as it does now
- 2 • It should have fewer powers than it does now
- 1 • It should have many fewer powers than it does now
- 99 o Don't know 99

expectationDevoScot

expectationDevoScot- Show if country==2

SINGLE CHOICE W1W2W3W4W6

And if Scotland votes to remain part of the United Kingdom, do you think that the powers devolved to the Scottish parliament *will* change? (W1W2)

And do you think that the powers devolved to the Scottish parliament *will* change? (W3W4W6)

- ⁵ O It will get many more powers
- ⁴ O It will get some more powers
- ³ O It will neither gain nor lose any powers
- ² O It will lose some powers
- ¹ O It will lose many powers
- 99 O Don't know

csplScotRef

expectGoodConductScotRef – Show if country==2

SCALE

W2

How fairly do you expect the Scottish referendum to be conducted?

Max	5
min	1
dk	9999

expectationDevoWales

expectationDevoWales- Show if country==3

SINGLE W1W2W3W4W6W7W10W CHOICE 11

How do you think that the powers devolved to the National Assembly for Wales will change over the next few years?

- ⁵ O It will get many more powers
- ⁴ O It will get some more powers
- ³ O It will neither gain nor lose any powers
- ² O It will lose some powers
- ¹ O It will lose many powers
- 99 O Don't know

fairShareGrid

fairShareGridGRIDW1W2W3W4W6W21Would you say that each of these nations gets more or less its fair share of UK government spending?Would you say that each of these gets more or less its fair share of UK government spending? W21

 ROWS
 engFairShare
 England

 scotFairShare
 Scotland

 walesFairShare
 Wales

 localFairShare
 My local community W21

 regionFairShare if country in [1,4]
 ®ionText W21

 londonFairShare if profile_GOR
 London W21

COLUMNS

Much less than its fair share
A little less than its fair share
More or less its fair share
A little more than its fair share
A little more than its fair share
Much more than its fair share
Don't know

Module: england if country==1

scotIndepGoodEng

scotIndepGoodEng

SINGLE CHOICE

W1W2

In general, how good or bad do you think it would be for England if Scotland became an independent country?

- ^₅ o Very good
- ⁴ o Good
- ³ O Neither good nor bad
- ² O Bad
- ¹ O Very bad
- 99 O Don't know

scotIndepGoodEng (post-referendum)

sc	otl	single choice w3			
	In general, how good or bad do you think it would be for England if Scotland became an independent country?				
5	0	Very good			
4	0	Good			
3	0	Neither good nor bad			
2	0	Bad			
1	0	Very bad			
99 99	0	Don't know			

englandGovern

englandGovernSINGLE CHOICEW1W2W3W4W6W7Some UK laws only affect England because some policies are decided in Scotland and Wales. How do
you think laws that only affect England should be made?1oBy the UK Parliament, with all MPs having a vote2oBy the UK Parliament, but with only English MPs having a vote

- ³ O By a new, separate parliament for England, but with England remaining part of the UK
- ⁴ O By a new, separate parliament for England, and with England becoming independent from the rest of the UK

99 0 Don't know

scotParties

if country==2	GRID	W6W15W18
lo you think that each of th	ne following parties are?	
randomize		
Scotti	sh Conservatives	
Scotti	sh Labour	
Scotti	sh Liberal Democrats W15W18	
Scotti	sh National Party (SNP)	
Scotti	sh Greens	
Brexit	Party/Reform UK W18	
	randomize Scotti Scotti Scotti Scotti Scotti	do you think that each of the following parties are?

1	0	1 – Not at all Scottish
2	0	2
3	0	3
4	0	4
5	0	5
6	0	6
7	0	7 – Very strongly Scottish
99 99	0	Don't know

Module: scotland if country==2

devoResponsibleScot

devoResponsibleScot	W1W2W3W4W6W10W11W GRID 17		
Which institution do you think should make r	most of the important decisions for Scotland about		
roworder randomize			
ROWS			
devoResponsibleScotWelfare	Welfare benefits		
devoResponsibleScotNHS	The NHS		
devoResponsibleScotSchools	Schools		
devoResponsibleScotDefence	Defence and foreign affairs		
devoResponsibleScotTax	The level of taxes		
devoResponsibleScotPolice	The police		

1	0	The Scottish Parliament
2	0	The UK Parliament
3	0	Other
99 99	0	Don't know

knowDevoResp if country==2

GRID

W17

And in which of the following areas do you think the Scottish Parliament is currently responsible for making most of the important decisions? *Tick all that apply*

roworder	randomize	
ROWS		
devoResponsibleScot	Welfare	Welfare benefits
devoResponsibleScot	:NHS	The NHS
devoResponsibleScot	Schools	Schools
devoResponsibleScot	Defence	Defence and foreign affairs
devoResponsibleScot	Тах	The level of taxes
devoResponsibleScot	Police	The police

COLUMNS

¹ O

² O

99 99 O Don't know

effectsIndScot

effectsIndScot

DYNAMIC GRID

W1W2W3W10W11W15W23 W25

If Scotland becomes independent, how likely is it that...

ROWS	
scotIndepEconomy	The general economic situation in Scotland would be worse
scotIndepInequality	The gap between rich and poor would become smaller W1W2W3
scotIndepVoice	Scotland would have a weaker voice in the world W1W2
cooperateRUKGBP	Scotland would keep using the pound W1W2
scotIndepJoinEU	Scotland would be able to retain membership of the EU on the same terms as the UK W1W2W3W10W11W15
scotIndepRejoinEU	Scotland would be able to rejoin the EU W23WW25
scotIndepMeBetterOff	I personally would be better off

- ¹ O Very unlikely
 ² O Fairly unlikely
 ³ O Neither likely nor unlikely
- ⁴ O Fairly likely
- ^₅ O Very likely
- 99 99 O Don't know

effectsUnionScot2

	effectsUnionScot2	DYNAMIC GRID	W3	
Now that Scotland has voted to stay in the UK, how likely is it that				
ROWS				
	scotUnionEconomy	The general economic situation in Scotland will	be worse	
	scotUnionInequality	The gap between rich and poor will become small	aller	
	scotUnionMeBetterOff	I personally will be better off		

COLUMNS

¹ O Very unlikely
 ² Fairly unlikely
 ³ Neither likely nor unlikely
 ⁴ Fairly likely
 ⁵ Very likely
 ⁹⁹ O Don't know

	certaintyScotIndepUnion		GRID	W1W2
	How sure are you about what would happen United Kingdom?	to Scotland if it became ind	ependent	or if it stayed in the
r	oworder randomize			
R	OWS			
	certaintyScotIndependence	If Scotland became indepe	ndent	
	certaintyScotUnion	If Scotland stayed in the UI	<	
C				

- ¹ O I am very unsure what would happen
- ² O I am quite unsure what would happen
- ³ O I am quite sure what would happen
- ⁴ O I am very sure what would happen
- 99 O Don't know

scotElectionVoteConst

scotElectionVoteConst

W1W2W3W4W6W7W8W15W SINGLE CHOICE 19W21W29

If there was a Scottish Parliament election tomorrow, which party would you vote for to represent your local constituency?

In the Scottish Parliament election, you had two votes and two separate ballot papers. One was for an individual member to represent your constituency. The other was to vote for a party list for your region. <
br/>>>
>>Thinking first about your vote for your **constituency MSP**, which party's candidate did you vote for? W21

If there were a Scottish Parliament election tomorrow, which party would you vote for to represent your local constituency? W29

- ¹ O Scottish Labour
- ² O Scottish Conservative
- ³ O Scottish Liberal Democrat
- ⁴ O Scottish National Party (SNP)
- ⁶ O Scottish Green Party
- ⁷ O United Kingdom Independence Party (UKIP) W1W2W3W4W6W7W8W15W19
- Other (open [scotElectionVoteConstOth])
- ¹² O Brexit Party/Reform UK W19
- • I would not vote
- ° o I did not use my constituency vote
- 99 O Don't know

scotElectionVoteList

scotElectionVoteList

W3W7W8W SINGLE CHOICE 19W21W29

And if there was a Scottish Parliament election tomorrow, which party would you vote for with your regional list vote?

And which party did you vote for with your **regional list** vote? W21

And if there were a Scottish Parliament election tomorrow, which party would you vote for with your regional list vote? W29

- ¹ O Scottish Labour
- ² O Scottish Conservative
- ³ O Scottish Liberal Democrat
- ⁴ O Scottish National Party (SNP)
- ⁶ O Scottish Green Party
- ⁷ O United Kingdom Independence Party (UKIP) W3W7W8W19
- ⁸ O Other (open [scotElectionVoteListOth])
- ¹² O Brexit Party/Reform UK (W21)
- ¹³ O Alba Party W21
- ¹⁴ O All for Unity W21
- • I would not vote W3W7W8W19
- ^o O I did not use my regional list vote W21
- 99 O Don't know

sovereigntyScot if country==2

DYNGRID W19W29

How much do you agree or disagree with the following statements?

sovereignty1	People in Scotland should have the ultimate right to decide for themselves how they should be governed.
sovereignty2	Because a majority of people in the UK voted to leave the EU in the 2016 referendum, people in Scotland should accept that decision.

- ¹ O Strongly disagree
- ² O Disagree
- ³ O Neither agree nor disagree
- ⁴ o Agree
- ⁵ O Strongly Agree
- 99 99 O Don't know

referendumContact

referendumContact- Show if country==2

MULTIPLE CHOICE W2W3

Have any of the following contacted you about the Scottish Independence Referendum in the previous four weeks? *Please tick all that apply.*

- referendumContact_3

 Scottish National Party
- referendumContact_5

 Scottish Liberal Democrats

- referendumContact_none

 None of these

referendumSettled

re	fer	endumSettled	SINGLE CHOICE		/ W9W10W11W13W14W15W16W 7 17W19W21W27W29	
Do	you	u think that there should	be another inde	pendence	e referendum within the next 10 years?	
	Do you think that there should be another Scottish independence referendum within the next 10 years? W15W16W17W19W27W29					
	Do you think that there should be another referendum on Scottish independence within the next 10 years? W21					
1	0	Yes				
0	0	No				
99 99	0	Don't know				

scotReferendumIntention

sco n	otR	ReferendumIntentio E CHOI W4W6 W9W10W11W12W13W15W16W17W18W CE W7 19W20W21W22W23W25W26W27W29					
lftł	If there was another referendum on Scottish independence, how do you think you would vote?						
		e were another referendum on Scottish independence, how do you think you would vote? /18W19W20W21W22W23W25W26W27W29					
1	0	I would vote "Yes" (leave the UK)					
0	0	I would vote "No" (stay in the UK)					
2		Would not vote					
99 99	0	Don't know					
		VordingBasic if SINGL E CHOI CE W21					
SCO Ima	otV	WordRand ==1 E CHOI					
Ima inde	otV	WordRand ==1 E CHOI CE We there was a referendum on the following question: 					
Ima inde	otV agin epe	E CHOI CE W21 we there was a referendum on the following question: endent country?" br/> How would you vote in such a referendum?					
Ima inde	otV epe o	WordRand ==1 E CHOI CE W21 we there was a referendum on the following question: endent country?" br/> How would you vote in such a referendum? Should Scotland be an Yes Yes					

		VordingAgree if SINGL VordRand ==2 E CHOI CE CE W21
	-	he there was a referendum on the following question: "Do you agree that Scotland I be an independent country?" How would you vote in such a referendum?
1	0	Yes
0	0	No
2		Wouldn't vote
99 99	0	Don't know
		VordingRemain if SINGL E CHOI CE W21
	-	he there was a referendum on the following question: "Should Scotland remain in the Kingdom or leave the United Kingdom?" How would you vote in such a referendum?
0	0	Remain
1	0	Leave
2		Wouldn't vote
99 99	0	Don't know

sco [2,9 sco [2,9	otV 99 otV 99	eeze1 if NordingBasic in 199] or SINGL NordingAgree in E CHOI CE W21
-		ave said you \$scotWord1. If you had to \$scotSq1 either 'No' or 'Yes' which would you go for? Yes
0	0	No
2	0	Wouldn't vote
99 ,	0	Don't know
SCO	otV	eeze2 if SINGL WordingRemain in E CHOI CE W21
You for?		ave said you \$scotWord1. If you had to \$scotSq1 either 'Remain' or 'Leave' which would you go
0 (0	Remain
¹ (0	Leave

99 0 Don't know

scotCertain1 if
scotWordingBasic in
[1,0] or sSqueeze1 in
[1,0] or sSqueeze2 in
[1,0]

W21

You have said you \$scotWord1. If you had to \$scotSq1 either 'Remain' or 'Leave' which would you go for?

- ^o O Not certain at all
- ⁷ O Completely certain
- 99 O Don't know

welshReferendumIntention

welshReferendumIntenti						
on			IGLE DICE	W21W22W23W25W26W27		
If th	nere	re were a referendum on Welsh indepe	ndence, hov	v do you think you would vote?		
1	0	I would vote "Yes" (leave the UK)				
0	0	I would vote "No" (stay in the UK)				
2		Would not vote				
99 99	0	Don't know				

campaignVision

campaignVision if country==2

SINGLE CHOICE

W3

Leaving aside how you voted, how successful would you say that each side was in putting forward a clear vision of the Scotland it wants?

ROWS

campaignVisionYes

Yes Scotland

campaignV isionNo

Better Together

COLS

- ¹ O Very successful
- ² O Fairly successful
- ³ O Neither successful or unsuccessful
- ⁴ O Fairly unsuccessful
- ⁵ O Very unsuccessful
- 99 O Don't know

campaignAssessPost

campaignAssessPost if country	==2 SINGLE CHOICE	W3
To what extent do you agree or disagree	e with the following statements?	
ROWS		
refFairnessW2	Both sides of the referendum deba chance to present their point of vi	
otherSideW2	Although I was on one side of the that the other side had some stror	
COLS		
¹ O Strongly agree		

- ² O Agree
- ³ O Neither agree nor disagree
- ⁴ O Disagree
- ⁵ Strongly disagree

blameScotUnion

blameScotUnion- Show if scotReferendumVote==1

MULTIPLE CHOICE W3

Which of the following people and parties do you think is to blame for Scotland *not* becoming an independent country? *Tick all that apply*

blameScotUnion_Cameron	David Cameron	
blameScotUnion_con	The Conservative Par	ty
blameScotUnion_Miliband	Ed Miliband	
blameScotUnion_lab	Labour Party	

blameScotUnion_clegg	Nick Clegg	
blameScotUnion_libDem	The Liberal Democrats	
blameScotUnion_darling	Alistair Darling	
blameScotUnion_salmond	Alex Salmond	
blameScotUnion_snp	Scottish National Party	
blameScotUnion_none	None of these	Exclude other punches
blameScotUnion_dk	Don't know	Exclude other punches

csplScotRef

goodConductScotRef	SCALE	W3	
How fairly do you think the Scottish referendum was conducted?)		

Max	5 (Independence referendum was conducted unfairly)
min	1 (Independence referendum was conducted fairly)
dk	9999

refChoiceSure



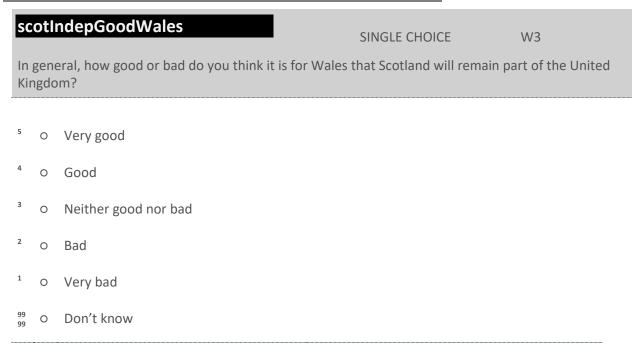
Max	7
min	1
dk	1

Module: wales if country==3

scotIndepGoodWales



scotIndepGoodWales (post-referendum)



devoPrefWales

de	evo	PrefWales if country==3 W1W2W3W4W6W7W11W1 SINGLE CHOICE 7
N	hich	of these statements comes closest to your view?
L	0	There should be no devolved government in Wales
	0	The National Assembly for Wales should have fewer powers
	0	We should leave things as they are now
	0	The National Assembly for Wales should have more powers
	0	Wales should become independent, separate from the UK
9 9	0	Don't know
le	evo	PrefWales if country==3 SINGLE CHOICE W21
N	hich	of these statements comes closest to your view?
	0	There should be no devolved government in Wales
	0	The Senedd should have fewer powers

- ⁴ O The Senedd should have more powers
- $^{\scriptscriptstyle 5}$ $\,$ $\,$ $\,$ $\,$ 0 $\,$ Wales should become independent, separate from the UK $\,$
- 99 99 O Don't know

de	evo	PrefWales if country==3	SINGLE CHOICE	W27
W	hich	n of these statements comes closest to your view?		
1	0	There should be no devolved government in Wale	25	
2	0	The Welsh Parliament should have fewer powers		
3	0	We should leave things as they are now		
4	0	The Welsh Parliament should have more powers		
5	0	Wales should become independent, separate from	n the UK	
99 99	0	Don't know		

devoResponsibleWales

devoResponsibleWales	l	GRID	W1W2W3W4W6
Which institution do you think should make	most of the important	decisions for Wale	es about
roworder randomize			
ROWS			
devoResponsibleWalesWelfare	Welfare benefits		
devoResponsibleWalesNHS	The NHS		
devoResponsibleWalesSchools	Schools		
devoResponsibleWalesDefence	Defence and foreign a	ffairs	
devoResponsibleWalesTax	Income tax		
devoResponsibleWalesPolice	The police		
devoResponsibleWalesJustice	Law and justice		

COLUMNS

- ¹ O The Welsh Assembly
- ² O The UK Parliament
- ³ O Other
- 99 0 Don't know

welshElectionVoteConst

welshElectionVoteConst

W1W2W3W4W6W7W8W15W SINGLE CHOICE 19W21

In elections to the National Assembly for Wales you have two votes. One is for an individual member of the Assembly – or AM – for your constituency. The second is for a party list for your region. If there were a National Assembly for Wales election tomorrow, which party would you vote for in your constituency?

In elections to the Senedd (Welsh Parliament) you have two votes. One is for an individual member of the Senedd – or MS – for your constituency. The second is for a party list for your region. Which party's candidate did you vote for in your **constituency**? W21

- ¹ O Labour
- ² O Conservative
- ³ O Liberal Democrat
- ⁴ O Plaid Cymru
- ⁶ O Green Party
- ⁷ O United Kingdom Independence Party (UKIP)
- ⁹ O Other party (open [welshElectionVoteConstOth])
- ¹² O Brexit Party/Reform UK (W21)
- ¹⁴ O Abolish the Welsh Assembly W21
- ° O I would not vote
- 99 O Don't know

welshElectionVoteNew if country==3

SINGLE CHOICE

W29

If there were a Senedd/Welsh Parliament election tomorrow, which party would you vote for in your constituency?

- ¹ O Labour
- ² O Conservative
- ³ O Liberal Democrat
- ⁴ O Plaid Cymru
- ⁶ O Green Party
- ¹⁴ O Abolish the Assembly Party
- ⁹ O Other party (open [welshElectionVoteNewOth])
- ¹² O Brexit Party/Reform UK (W21)
- ¹⁴ O Abolish the Welsh Assembly W21
- ^o O I would not vote
- 99 O Don't know

welshElectionVoteList

welshElectionVoteList

W1W2W3W7W8W15W SINGLE CHOICE

19W21

Now thinking about the regional or party vote for the National Assembly for Wales, which party list would you vote for?

Now thinking about the regional or party vote for the Senedd (Welsh Parliament), which **party list** did you vote for? W21

- 1 o Labour
- 2 o Conservative
- 3 Liberal Democrat
- 4 o Plaid Cymru
- 6 • Green Party
- 7 • United Kingdom Independence Party (UKIP)
- 9 • Other party (open [welshElectionVoteListOth])
- 12 • Brexit Party/Reform UK (W21)
- 14 • Abolish the Welsh Assembly (W21)
- 0 I would not vote
- 9999 Don't know

welshParties

welshParties	if country==	3	GRID	W15W18
How Welsh do yo	ou think that each	n of the following parties are?		
roworder	randomize			
ROWS				
welshCon		Welsh Conservatives		
welshLab		Welsh Labour		
welshLD		Welsh Liberal Democrats		
welshPC		Plaid Cymru		
welshGrn		Welsh Greens		
welshBrexit		Brexit Party/Reform UK W18		

COLUMNS

COLU	JIVII	12
1	0	1 – Not at all Welsh
2	0	2
3	0	3
4	0	4
5	0	5
6	0	6
7	0	7 – Very strongly Welsh
99 99	0	Don't know

FN	MorP	PM if	CO	untry in [2,3]	SINGLE	W19				
W	Which is more important to you?									
COLI	JMNS									
1	0	Havin	g th	e First Minister of \$countrytext come fro	om the political party	l prefer				
2	0	Havin	g th	e Prime Minister of the United Kingdom	come from the polition	cal party I prefer				
999 9	0	Don't	kno	W						
no	onele	ecPa	rtic	ipation	MULTIPLE CHOICE	W6W26				
	-			Thinking now about how active you are in politics and community affairs, during the last 12 months, have you done any of the following?						
none 1	elecParticip	pation_		-						
none				Contacted a politician, government or	local government offic	cial?				
2	elecParticip	oation_		Contacted a politician, government or Signed a petition on the Internet?	local government offic	cial?				
	elecParticip elecParticip	_			local government offic	cial?				
none 3		pation_		Signed a petition on the Internet?						

nonelecParticipation_		Taken part in a public demonstration?	
-----------------------	--	---------------------------------------	--

7

.....

nonelecParticipation_ Bought – or refused to buy – any products for political or ethical reasons?

nonelecParticipation_ Gone on strike or taken industrial action?

0	None of these	Exclude other punches
nonelecParticipation_ 99	Don't know	Exclude other punches

zeroHourContract

zeroHourContract

SINGLE CHOICE W6 W27

Do you think it should be legal for employers to hire workers on contracts that do not give a guarantee a minimum number of paid hours per week (also known as zero-hours contracts)?

- ¹ O Should definitely be illegal
- ² O Should probably be illegal
- ³ Should probably be legal
- ⁴ Should definitely be legal
- 99 99 O Don't know

ashcroft

ashcroft

SINGLE CHOICE W4W5W12

Thinking specifically about your own PARLIAMENTARY constituency at the next General Election and the candidates who are likely to stand FOR ELECTION TO WESTMINSTER there, which party's candidate do you think you will vote for in your own constituency?

- • I would not vote
- ¹ O Conservative
- ² O Labour
- ³ O Liberal Democrat
- ⁴ O Scottish National Party (SNP) Show if country==2
- ⁵ O Plaid Cymru Show if country==3
- ⁶ O United Kingdom Independence Party (UKIP)
- ⁷ O Green Party
- ⁸ O British National Party (BNP)
- ° O Other (open [generalElectionVoteOth1])
- 99 O Don't know

346

reaskVote if secondVI ==2

SINGLE CHOICE W12

Thinking about the next General Election, which party's candidate do you think you will vote for?

- • I would not vote
- ¹ O Conservative
- ² O Labour
- ³ O Liberal Democrat
- 4
 0
 Scottish National Party (SNP)
 Show if country==2
- ⁵ O Plaid Cymru Show if country==3
- ⁶ O United Kingdom Independence Party (UKIP)
- ⁷ O Green Party
- 9 O Other[generalElectionVoteOth1]{open prompt = "please specify"}
- 99 O Don't know

PLAYGROUND ITEMS

Module: embes if minority==1

embesgrid

		-			
е	mb	esgrid		GRID	W4
Pl	ease	tell me how far yo	ou agree or disagree with each of	the following statement	S:
row	orde	r ra	ndomize		
ROV	VS				
er	nbes	ExpectationsGap	There is often a big gap betweer out of life and what we actually		thnic group expect
embesDiscrimination			Non-White people don't have th White people, as they are held b		
COL	UMN	١S			
5	0	Strongly agree			
4	0	Agree			
3	0	Neither agree no	or disagree		
2	0	Disagree			
1	0	Strongly disagree	2		

99 99 O Don't know

mpLikelyToHelp

m	pLi	kelyToHelp GRID W4
lfγ	/ou v	were to write to your MP with a problem, how likely do you think they would be to help:
1	0	Very unlikely
2	0	Fairly unlikely
3	0	Neither likely nor unlikely
4	0	Fairly likely
5	0	Very likely
99 99	0	Don't know

embeshelp

er	nbe	eshelp	SINGLE CHOICE	W4				
	Do you think it would make them more likely to help if they were of the same ethnic minority background as yourself?							
1	0	Yes, this would make them more likely to help						
2	0	No, this would not make them more likely to help						
99 99	0	Don't know						

Module: expectationsDevoMax if country==2

Page: expPartyInd if condition in [2,3,4,5]

Referendum polling has consistently suggested a "no" vote and so attention has turned to what might happen afterwards. According to political expert \$endorsementExpParty from Oxford University, \$expParty look likely to win the most seats in 2015. The key question is how \$expParty will respond to a no vote. Experienced journalist \$endorsementWillWont reports that \$expParty would then \$willwont transfer substantially more powers to Scotland – the so-called "devo-max" option.

expectationManipCheck

e>	(pe	ctationManipCheck SINGLE CHOICE W1				
lf t	If there is a "no" vote in 2014, which of the following do you think is the most likely outcome?					
1	0	A major transfer of powers from Westminster to the Scottish Parliament ("devo-max")				
2	0	Some powers will be transferred but well short of "devo-max"				
3	0	No change to the relationship between Westminster and the Scottish Parliament				
99 99	0	Don't know				

expectationDevoDV

expectationDevoDV

SCALE W1

Now, on a scale from 1 (should definitely stay in the union) to 7 (should definitely become independent), which number best reflects your own position on what Scotland should do?

max 7 min 1 dk 9999 STEMS pocketBookAccurateDV2

Module: scotWave2Exp if country==2

Page: dummyScotExp

Page: treatment1 if ScotExp_randID==1

One topic of the referendum debate has been whether an independent Scotland would be a member of the European Union. According to Alistair Darling from the 'Better Together 'campaign, Scotland would have to leave the EU, reapply for membership and "negotiate its way back in". But Alex Salmond rejects this claim, saying that "Scotland is already a member of the EU and that would continue".

n	nani	nipCheck1 SINGLE	E CHOICE	W2	
Which of these best describes your own view on what would happen to Scotland if there was a 'Yes' vote?					
1	0	Definitely remain a member of the EU			
2	0	Probably remain a member of the EU			
3	0	Not at all sure			
4	0	 Probably not remain a member of the EU 			
5	0	Definitely not remain a member of the EU			

99 O Don't know

Page: treatment2 if ScotExp_randID==2

One topic of the referendum debate has been the currency that would be used in an independent Scotland. According to Alistair Darling from the 'Better Together 'campaign, "it is now a simple fact that Scotland cannot keep the pound if we leave the UK". But Alex Salmond describes this as a 'scare tactic', saying that Scotland would continue to use sterling which "is as much Scotland's as the rest of the UK's".

m	nani	pCheck2	SINGLE CHOICE	W2		
	Which of these best describes your own view on what **would** happen to Scotland if there was a 'Yes' vote?					
1	0	Definitely continue using the pound				
2	0	Probably continue using the pound				
3	0	Not at all sure				

- ⁴ Probably not continue using the pound
- ⁵ O Definitely not continue using the pound
- 99 O Don't know

Page: treatment3 if ScotExp_randID==3

One topic of the referendum debate has been whether Scottish households would be better or worse off under independence. According to Alistair Darling from the 'Better Together 'campaign, the security and business opportunities offered by the Union makes Scots more prosperous. But Alex Salmond says that Scotland's finances are "healthier than those of the UK as a whole" and so Scots would be better off under independence.

W	hich	pCheck3 SINGLE CHOICE W2 of these best describes your own view on what would happen to Scottish households if there
Wa	as a	'Yes' vote?
1	0	Definitely be better off
2	0	Probably be better off
3	0	Not at all sure
4	0	Probably be worse off
5	0	Definitely be worse better off
99	0	Don't know

dv1w2Q

dv1w2		SCALE	W2
	scale from 1 (very unsure) to 7 became independent?	(very sure), how sure are you at	pout what would happen ir
Max	7		
min	1		
dk	9999		
dv2w2Q			
dv2w2		SCALE	W2
Now, on a so	ale from 1 (should definitely sta	w in the union) to 7 (should defi	nitely become

Now, on a scale from 1 (should definitely stay in the union) to 7 (should definitely become independent), which number best reflects your own position on what Scotland should do?

Max	7
min	1
dk	9999

econProspGrid

econProspGrid- Show if getsBrandenburg==1

W10W19W 20W21W23 GRID W1W2W6 W25W29

How do you think the general economic situation in this country and the financial situation of your household will change over the next 12 months?

roworder	randomize	
ROWS		
RUWS		
econPersonalProsp		Financial situation of your household
econGenProsp		General economic situation in this country

COLUMNS

- ¹ O Get a lot worse
- ² O Get a little worse
- ³ O Stay the same
- ⁴ O Get a little better
- ⁵ Get a lot better

99 O Don't know

EconSecurityFuture SINGLE

CHOICE

W23W25

Do you think your economic circumstances will be better, worse, or about the same *in the next 10 years*?

- ¹ O A lot better
- ² O A little better
- ³ O About the same
- ⁴ O A little worse
- ⁵ o A lot worse
- 99 99 O Don't know

govtHandlingGrid

govtHandlingGrid- Show if getsOldHandling==1			GRID	W1W2W3W4W7W14 W25W26W27
How well do you thi	t government* has handled:			
roworder	randomize			
ROWS govtHandleCostLive	1	The costs of living		W24W25
govtHandleEcon		The economy		W24W25W26W27
govtHandleImmig		Immigration		
govtHandleNHS		The NHS		W24W25W26
govtHandleEduc		Schools		
govtHandleLevelCri	me	Crime		
govtHandlePollutior	n	Air and water pollution		W25

COLUMNS

- ¹ O Very badly
- ² O Fairly badly
- ³ O Neither well nor badly
- ^₄ O Fairly well
- ⁵ o Very well
- 99 99 O Don't know

labHandlingGrid

labHandlingGrid- Show if getsOldHandling==1

GRID 14W25W26W27

How well do you think *a Labour government* would handle:

ROWS	
labHandleCostLive	The costs of living
labHandleEcon	The economy
labHandleImmig	Immigration
labHandleNHS	The NHS
labHandleEduc	Schools
labHandleLevelCrime	Crime
labHandlePollution	Air and water pollution W25

COLUMNS

¹ • Very badly
² • Fairly badly
³ • Neither well nor badly
⁴ • Fairly well
⁵ • Very well
⁹ • Don't know

classExperiment if getsBrandenburg==1

Suppose you were asked to choose between two local politicians. \$RV1JohnJane Simmons is a \$RV2Class who has lived in your town for 20 years. \$RV1HeShe \$RV3Educ and is a member of the \$RV4Party. Simmons has worked for the local council for the last three years, and has been endorsed by several local political organizations and newspapers. \$RV1HisHer campaign has focused on the problems facing local schools, in particular a shortage of qualified teachers. \$RV5NigelEmma Allen is a \$RV6Class who grew up in your town. \$RV5HeShe \$RV7Educ and is a member of the \$RV8Party. Allen has worked in local government for the last five years, and is widely respected in the community for \$RV5HisHer volunteer work for several prominent local charities. \$RV5HisHer campaign has stressed the importance of improving local waste management services, like sewers and rubbish collection.

classExpGrid	GRID W2	
If you had to say without know	ng more, which of the two do you think	
ROWS		
dv1ClassExp- required	you would be more likely to vote for?	
Dv2ClassExp- required	is more left-wing?	
Dv3ClassExp- required	better understands the problems facing people like you?	
Dv4ClassExp- required	is more qualified for local office?	

COLUMNS

¹ O Allen

² O Simmons

99 O Don't know

Module: finlit if getsNewPlayground==1

Page: implicit_page_finlit1

The next few questions are about financial capability. We are interested in your response so please just select the answer which you think seems most appropriate. If you are unsure, simply select the 'Don't know 'option.

fir	hlit	1	SINGLE CHOICE	W2W4	
Suppose you have £100 in a savings account with an interest rate of 2% per year. If you never withdrew any money from this account, how much do you think there would be after 5 years?					
1	0	More than £102			
2	0	Exactly £102			
3	0	Less than £102			
4	0	Don't know			
5	0	Prefer not to say			

finlit2

finlit2

SINGLE CHOICE

W2W4

Suppose inflation is 2% per year and you have put money into a savings account with an interest rate of 1% per year.

Assuming that you buy the same things today and in one year's time, do you think you would be able to buy more with the money in this account in one year than today, less in one year than today, or do you think you would be able to buy exactly the same things in one year as today?

- ¹ O More than today
- ² O Exactly the same as today
- ³ O Less than today
- ⁴ O Don't know
- ⁵ Prefer not to say

finlit3

finlit3	SINGLE CHOICE	W2W4
Which one of the following do you think is th	e riskier asset to invest in?	

- ¹ O An individual share in a company
- ² O A portfolio of different company shares
- ³ O The risk is the same
- ⁴ O Don't know
- ⁵ O Prefer not to say

Module: nationalSecurity if getsNewPlayground==1

natSecuritySpending

natSecurity	
narsecurity	Nhennino
	JUCITAILIE

W4W7W23 SINGLE CHOICE W25

Do you think the government should spend more on defence, less on defence or about the same?

- ^₅ O A lot more
- ⁴ O Somewhat more
- ³ O About the same
- ² O Somewhat less
- ¹ O A lot less
- 99 O Don't know

nuclearGrid

		earGrid	GRID	W4W7W12W23
ROW ke		ukes Britain should keep its sub	marines with nuclea	⁻ weapons
COLI	JMN	IS		
1	0	Strongly disagree		
2	0	Disagree		
3	0	Neither agree nor disagree		
4	0	Agree		
5	0	Strongly agree		
99 99	0	Don't know		

prioritisationGrid

prioritisationGrid- Show if getsTT==1

GRID-CHECK

W20W W4 28

Which of these issues do you think are most important to each of the following political parties? *Please tick all the issues that are important to each party*.

colorder	randomize	
ROWS		
conPriorities		Conservatives
labPriorities		Labour
ldPriorities		Liberal Democrats
ukipPriorities		UKIP W4
greenPriorities		Greens W20

econ	The economy	
costLive	Cost of living	
nhs	NHS	
immig	Immigration	
crime	Crime	
School	Schools	
natsec	National security	
enviro	The environment W20	
none	None of these	Not randomized, exclude other punches
dk	Don't know	Not randomized, exclude other punches

govtNatSecuritySuccess

govtNatSecuritySuccess

SINGLE CHOICE

W4

How successful do you think the government in Britain is nowadays in dealing with threats to Britain's national security?

- ⁵ Very successful
- ⁴ O Somewhat successful
- ³ O Neither successful or unsuccessful
- ² O Somewhat unsuccessful
- ¹ O Very unsuccessful
- 99 O Don't know

natSecurityGrid

natSecurityGrid	GRID	W4W7	W10
-----------------	------	------	-----

Some people feel that, in order to fight terrorism, we have to accept infringements on privacy and civil liberties, others feel that privacy and civil liberties are to be protected at all cost. Where would you place yourself and the political parties on this scale?

roworder	randomize	
ROWS		
natSecurityCon		Conservatives
natSecurityLab		Labour
natSecurityLD		Liberal Democrats
natSecurityUKIP		UKIP
natSecurityGrn		Greens
natSecuritySelf		Yourself

0	0	0 – Fight terrorism
1	0	1
2	0	2
3	0	3
4	0	4
5	0	5
6	0	6
7	0	7
8	0	8
9	0	9
10	0	10 – Protect civil liberties
9999	0	Don't know

Module: mpattributes

трТуре

трТуре			
трТуре		SCALE	W4
	your local Westminster MP, we ou to place your MP on the scal m on these scales?	0 0	o i i <i>i</i>
SCALE			
mpIndependent	(1) Independent-minded	(7) Party loyalist	
mpLocalNational	(1) Focused on national iss	sues (7) Focused on the c	onstituency
mpRoots	(1) Has roots in the constit	tuency (7) Is an outsider	

mpParty

m	pPa	arty		SINGLE CHOICE	W4
W	hat i	s the party of your MP? If you do not know	w, please tick don'	t know.	
1	0	Conservative			
2	0	Labour			
3	0	Liberal Democrat			
4	0	Scottish National Party (SNP)	Show if country=	==2	
5	0	Plaid Cymru	Show if country=	==3	
6	0	United Kingdom Independence Party (Uk	(IP)		
7	0	Green Party			
8	0	British National Party (BNP)			
9	0	Other (open [othMpParty])			
99 99	0	Don't know			

mpName OPEN TEXTBOX W4 What is the name of your MP? If you do not know, please tick don't know. W4

contactMP

CC	onta	actMP	SINGLE CHOICE	W4
Ha	ave y	you contacted your MP, or not, since the last General Ele	ection?	
1	0	Yes		
0	0	No		
99 99	0	Don't know		
COI	nta	actMPSubject if contactMP==1		
С	ont	actMPSubject	OPEN TEXTBOX	W4

What did you last contact them about?

contactMPSatisfaction

contactMPSatisfaction	SINGLE CHOICE	W4
Were you satisfied, or not, with their response?		

- ^₅ O Very satisfied
- ⁴ O Somewhat satisfied
- ³ O Neither satisfied or dissatisfied
- ² O Somewhat dissatisfied
- ¹ O Very dissatisfied
- 99 99 O Don't know

candidateLive

candidateLive	GRID	W4
Thinking about the candidates of the major p any of them live in the constituency?	olitical parties that are standin	g in your constituency, do

roworder	randomize	
ROWS		
conLiveConstituency		The Conservative candidate
labLiveConstituency		The Labour candidate
ldLiveConstituency		The Liberal Democrat candidate
ukipLiveConstituency	1	The UKIP candidate

0	0	No
1	0	Yes
9999	0	Don't know

localismImportance

localismImportance SINGLE CHOICE W4	
-------------------------------------	--

All other things being equal, how important do you think it is that your MP lives in your constituency?

Module: miiscales if getsHuddy==1 and MII==1

handleMII

handleMII

GRID W4W5W6W7W9W 12

Earlier you said that the single most important issue facing the country was:\$MII_text

How well do you think that each of the parties is able to handle that issue?

roworder ROWS	randomize	
handleMIICon		Conservatives
handleMIILab		Labour
handleMIILD		Liberal Democrats
handleMIIUKIP		UKIP
handleMIIGrn		Greens
handleMIISNP		SNP (Scotland only W9)
handleMIIPC		Plaid Cymru (Wales only W9)

COLU	MNS	
0	0	0 – Very badly
1	0	1
2	0	2
3	0	3
4	0	4
5	0	5
6	0	6
7	0	7
8	0	8
9	0	9
10	0	10 – Very well
9999	0	Don't know
	-	

Module: media

infoSources

infoSourcesW4W5W6W7W8W12W13W15W17W18W19W
20W27W28W29During the last seven days, on average how much time (if any) have you spent per day following news
about politics or current affairs from each of these sources?During the General Election campaign, on average how much time (if any) have you spent per day
following news about politics or current affairs from each of these sources?

roworder	randomize	
ROWS		
infoSourceTV		Television
infoSourcePaper		Newspaper (including online)
infoSourceRadio		Radio
infoSourceInternet		Internet (not including online newspapers)
infoSourcePeople		Talking to other people W4W5W6W7W8W13

- ¹ O None, no time at all
- ² O Less than ½ hour
- ³ 0 ½ hour to 1 hour
- ⁴ 0 1 to 2 hours
- 5 O More than 2 hours
- 9999 o Don't know

tvWatch

tvWa	tch grid-open W4W5W8
	re the most important TV programmes you watch for information about politics and the n? List up to three programmes or click next if there are no programmes you can think of
tv1	 First TV programme
tv2	 Second TV programme
tv3	• Third TV programme

radioListen

radioL	ist	en	grid-open	W4W5W8
		ne most important Radio programmes you listen st up to three programmes or click next if there a		
radio1	0	First radio programme		
radio2	0	Second radio programme		
radio3	0	Third radio programme		

paperRead

paper	Rea	ad	grid-open	W4W5W8
What are the most important newspapers (not including online) you read for information about politics and the election? List up to three newspapers or click next if there are no newspapers you can think of.				
paper1	0	First newspaper		
paper2	0	Second newspaper		
paper3	0	Third newspaper		

internetRead

w4W5W8W2 grid-open 8

What are the most important Internet sources (including online newspapers) you read for information about politics and the election? List up to three websites or click next if there are no websites you can think of.

What were the most important Internet sources (including online newspapers) you read for information about politics and the election during the last 7 days? *List up to three websites or click next if there are no websites you can think of.* W28

internet o First website 1 internet o Second website 2 internet o Third website 3

twitterUse

twitterUse	W4W5W6W12W SINGLE CHOICE 18
Do you use Twitter?	
1 o Yes	
° o No	
99 o Don't know	

twitterInfo

twitterInfo	W4W5W12W MULTIPLE CHOICE 18W28			
In the last 4 weeks, have you read news or found information about the upcoming general election or politics more generally that was tweeted by any of the following people or organisations? Tick all that apply				
In the last 7 days, have you read news or found information about the upcoming general election or politics more generally that was tweeted by any of the following people or organisations? *Tick all that apply* W18W28				
OPTIONS				
twitterInfo_1 o Candidates or parties on Twit	ter			

- twitterInfo_2 o Someone you know personally on Twitter
- twitterInfo_3 O Other people on Twitter e.g. commentators, journalists, activists

CODING

1	0	Yes
0	0	No
99 98		Don't follow politics on Twitter
99 99	0	Don't know

fbUse

fb	Use	2	SINGLE CHOIC	W4W5W6W12W E 18W28	
Do	γοι	ı use Facebook?			
1	0	Yes			
0	0	No			
99 99	0	Don't know			

fbInfo

fbInfo

W4W5W12W MULTIPLE CHOICE 18W28

In the last 4 weeks, have you read news or found information about the upcoming general election or politics more generally that was posted on Facebook by any of the following people or organisations? Tick all that apply

In the last 7 days, have you read news or found information about the upcoming general election or politics more generally that was posted on Facebook by any of the following people or organisations? *Tick all that apply*

OPTIONS

fbInfo_1	0	Candidates or parties on Facebook
fbInfo_2	0	Someone you know personally on Facebook
fbInfo_3	0	Other people on Facebook e.g. commentators, journalists, activists

COD	CODING						
1	0	Yes					
0	0	No					
99 98		Don't follow politics on Facebook					
99 99	0	Don't know					

socMedia

MULTIPLE CHOICE

W28

Do you use any of the following online platforms?

OPTIONS

socMedia_1	0	YouTube
socMedia_2	0	Instagram
socMedia_3	0	TikTok
socMedia_111	0	Noen of these

CODING

- 1 o Yes
- ° 0 No
- 99 99 O Don't know

socMediaInfo if socMedia.has_any ([1,2,3

MULTIPLE CHOICE

W28

In the last 7 days, have you read news or found information about the upcoming general election or politics more generally that was posted on any of these platforms by any of the following people or organisations? *Please tick all that apply*

OPTIONS

socMediaInfo_Youtu o YouTube be if 1 in socMedia

socMediaInfo_Insta o Instagram gram if 2 in socMedia

socMediaInfo_TikTo O Noen of these k if 3 in socMedia]

CODING

1	0	Candidates or parties
2	0	Someone you know personally
6	0	Other people e.g. commentators, journalists, activists
99 99	0	Don't know

SC	ocⅣ	lediaUse	SINGLE CHOICE	W19
Do	ο γοι	u ever use social media?		
1	0	Yes		
0	0	No		
99 99	0	Don't know		
n	also	ocMedia if socMediaUse==1		
P	5150		SINGLE CHOICE	W19
Du	iring	the 2019 General Election campaign, have you po	osted anything political or	your social media?
1	0	Yes		
0	0	No		
99 99	0	Don't know		
a١	/oic	SocMedia if		

Are you ever reluctant to post about politics on social media for fear of a negative response?

socMediaUse==1

SINGLE CHOICE

W19

- ¹ O Yes
- ° 0 No
- 99 0 Don't know

	harassedSocMedia if socMediaUse==1 SINGLE CHOICE W19					
Have you ever been harassed or intimidated						
m	edia	5				
1	0	Yes				
0	0	No				
99 99	0	Don't know				

harassedReason if harassedSocMedia ==1		1440					
	MULTIPLE	W19					
If so, did you feel targeted because of your	If so, did you feel targeted because of your *Tick any that apply*						

1	0	Gender
2	0	Ethnicity
3	0	Sexuality
4	0	Class
5	0	Age
0	0	None of these

visitPartySite

visitPartySite SINGLE CHOICE W4W5							
	her eks	er than on Twitter and Facebook, have you visited the ks?					
1	0	o Yes					
0	0	o No					
99 99	0	Don't know					

partySiteName if visitPartySite==1 or 1 in
fbInfo or 1 in twitterInfo

partySiteN Which candid weeks?		or party websites, Facebook page or Tw	MULTIPLE itter feed did you visit/read	W4W5 in the last 4
partySiteCon	0	Conservative party or candidate		
partySiteLab	0	Labour party or candidate		
partySiteLD	0	Liberal Democrat party or candidate		
partySiteSNP	0	SNP party or candidate	Show if country==2	
partySitePC	0	Plaid Cymru party or candidate	Show if country==3	
partySiteUKIP	0	UKIP party or candidate		
partySiteGrn	0	Green party or candidate		
partySiteOth	0	Another party or candidate		
CODING				
1 o Yes				
° o No				
99 99 O Don't	kno	w		

sharedContentOnline

sharedContentOnline

W4W5W12 MULTIPLE W28

During the last 4 weeks have you personally posted or shared any political content online e.g. through Facebook, Twitter, email or instant messaging? *Tick all that apply*

sharedContentOnline_1	0	Conservative party or candidate	
sharedContentOnline_2	0	Labour party or candidate	
sharedContentOnline_3	0	Liberal Democrat party or candidate	
sharedContentOnline_4	0	SNP party or candidate	Show if country==2
sharedContentOnline_5	0	Plaid Cymru party or candidate	Show if country==3

CODING

1 o Yes

- ° 0 No
- 99 99 O Don't know

sharedContentOnline

sharedContentOnline

W4W5W12W MULTIPLE 28

During the last 4 weeks have you personally posted or shared any political content online e.g. through Facebook, Twitter, email or instant messaging? *Tick all that apply*

During the last 7 days have you personally posted or shared any political content online e.g. through Facebook, Twitter, email or instant messaging? *Tick all that apply* W18

sharedContentOnline_1	0	On Facebook
sharedContentOnline_2	0	On Twitter
sharedContentOnline_3	0	Through email
sharedContentOnline_4	0	Through instant messaging
sharedContentOnline_5	0	Through another website/online platform
sharedContentOnline_6	0	Yes, on Youtube
sharedContentOnline_7	0	Yes, on Instagram
sharedContentOnline_8	0	Yes, on TikTok

CODING

- 1 O Yes
- ° 0 No
- 99 O Don't know

¢	ove	rYourself	SINGLE	W18W28
	las ai bartie	nything happened in the last few days that has changed y s?	our view of any of the ma	iin political
CO	DIN	6		
1	. 0	Yes		
0	0	No		
9 9		Don't know		

WeMissedThis if coverYourself==1	SINGLE	W18W28
And, what was that? (Please write in)		
open rows=6 cols=60		

coverYourselfPost

SINGLE W19W29

Did anything happen during the election campaign that changed your view of any of the main political parties?

CODING

- 1 o Yes
- ° 0 No
- 99 99 O Don't know

WeMissedThisPost if coverYourselfPost==1

W19W29

And, what was that? (Please write in)

open rows=6 c	ols=60
---------------	--------

signedUpParty if visitPartySite==1

signedUpParty	SINGLE CHOICE	W4W5
Have you signed up or officially registered of	online to help a party or candidate in	their campaign?

- 1 O Yes
- ° 0 No
- 99 O Don't know

whichPartySigned if signedUpParty==1

		hPartySigned party is that?		SINGLE CHOICE	W4W5
1	0	Conservative			
2	0	Labour			
3	0	Liberal Democrat			
4	0	Scottish National Party (SNP)	Show if country	/==2	
5	0	Plaid Cymru	Show if country	/==3	
6	0	United Kingdom Independence Party (U	KIP)		
7	0	Green Party			
8	0	British National Party (BNP)			
9	0	Other (open [generalElectionVoteOth1])			
99 99	0	Don't know			

Module: wrightChoiceExp if country == 3 or ScotExp_randID in [4,5] or getsNewPlayground==1

HOW DO YOU WANT THE GOVERNMENT TO SPEND YOUR MONEY? The government spends public monies on many things in various areas, such as health, pensions, environment, and employment. In order to make sure that government spending is reasonable and provides value for money to society, it is important to understand how the general public feel about government spending on different areas. To do so, for the next part of the survey you will be presented with a number of different areas of government spending. We will then ask you to choose an area that you believe that the government should spend the **most** in and another area that the government should spend the **least** in.

wrightGrid1

wrightGrid1		GRID	W2W3
In your opinion, which one of the which area should the governmen	0 0	rnment spend	the *most* in and
ROWS			
spendMost1- required	Should spend the **most** in		

spendLea	st1- required	Should spend the **least** in

- ¹ O Infrastructure: Roads and Public Transport
- ² O Health
- ³ O Social Security
- ⁴ O Research and Development
- ⁵ Environmental Policy
- 99 O Don't know

wrightGrid2

wrightGrid2		GRID	W2W3
In your opinion, which one of the which area should the governme		rnment spend	the *most* in and
ROWS			
spendMost2- required	Should spend the **most** in		
spendLeast2- required	Should spend the **least** in		

- ¹ O Social Security
- ² O Research and Development
- ³ O Pensions
- ⁴ O Defence
- ⁵ o Foreign Aid
- 99 o Don't know

wrightGrid3

wrightGrid3	GRID	W2W3
In your opinion, which one of which area should the government		ment spend the *most* in and

ROWS

spendMost3- required	Should spend the **most** in
spendLeast3- required	Should spend the **least** in

- ¹ O Health
- ² O Pensions
- ³ O Infrastructure: Roads and Public Transport
- ⁴ O Environmental Policy
- ⁵ o Defence
- 99 o Don't know

wrightGrid4

wrightGrid4	GRID	W2W3	
In your opinion, which one of the following areas which area should the government spend the *lea	0	nt spend the *most* in and	
ROWS			

spendMost4- required	Should spend the **most** in
spendLeast4- required	Should spend the **least** in

- ¹ O Pensions
- ² O Environmental Policy
- ³ O Foreign Aid
- ^₄ O Education
- ^₅ O Research and Development
- 99 o Don't know

wrightGrid5

wrightGrid5		GRID	W2W3
In your opinion, which one of which area should the govern	the following areas should the ment spend the *least* in.	government spend t	he *most* in and
ROWS			
spendMost5- required	Should spend the **most	t** in	

spendLeast5- required Should spend the **least** in

1	0	Foreign Aid
2	0	Infrastructure: Roads and Public Transport
3	0	Research and Development
4	0	Health
5	0	Education
99	0	Don't know

wrightGrid6

wrightGrid6	GRID	W2W3
In your opinion, which one of the following which area should the government spend t		end the *most* in and

spendMost6- required	Should spend the **most** in
spendLeast6- required	Should spend the **least** in

- ¹ O Environmental Policy
- ² O Defence
- ³ O Education
- ⁴ O Pensions
- ^₅ O Social Security
- 99 o Don't know

Module: welfareRealityAndPerception if getsHuddy==1

Page welfarelevels if getsHuddy==1

minIncomeWellOff

OPEN INTEGER TEXTBOX

W1W2W3W4W6

What do you think is the minimum monthly income (after taxes) that a family of two parents with two children require in order to be "well off"? Please give an amount per month:

-7: Don't know

minIncomeGetBy

OPEN INTEGER TEXTBOX

W1W2W3W4W6

What do you think is the minimum monthly income (after taxes) that a family of two parents with two children require in order to "get by"? Please give an amount per month:

-7: Don't know

incomeWelfare

OPEN INTEGER TEXTBOX

W1W2W3W4W6

On average, what do you think is the monthly amount that a family of two parents with two children receive from the government, if both parents are out of work? Please give an amount per month:

-7: Don't know

welfarePreference

W	elfa	arePreference	SINGLE CHOICE	W2W3W4W6W7W11W14W 17W27
Do	ο γοι	u think that the amount of mone	y families on welfare re	eceive is too high or too low?
1	0	Much too high		
2	0	Too high		
3	0	About right		
4	0	Too low		
5	0	Much too low		
99	0	Don't know		
		-		

NOTE: waves 2-6 are part of a question ordering experiment. Users should be careful in using this item in those waves.

Module: cspl if getsHuddy==1

csplConductPublicOfficials

csplConductPublicOfficia

SINGLE CHOICE

W2

Overall, how would you rate the standards of conduct of public office holders in the United Kingdom?

¹ O Very low

ls

- ² O Quite low
- ³ O Neither high nor low
- 4 O Quite High
- ^₅ O Very high
- 9999 O Don't know

csplStandards

csplStandards

DYNAMIC GRID W2W21W23

How confident do you feel that...

ROWS

csplImproveStandar ds	authorities in the United Kingdom are committed to improving standards in public life? W2
csplUncoverWrongs	authorities will generally uncover wrongdoing by people in public life? W2W21W23
csplPunishWrongs	when people in public life are caught doing wrong, the authorities will punish them? W2

- ¹ O Not at all confident
- ² O Not very confident
- ³ O Fairly confident
- ⁴ O Very confident
- 99 O Don't know

csplGeneralElec

expectGoodConductGeneral

W2W11W13W17W SCALE 19W27W29

Thinking of the general election for the Westminster Parliament that will take place in May 2015, how fairly do you expect it to be conducted?

Thinking of the General Election for the Westminster Parliament that will take place on December 12th, how fairly do you expect it to be conducted? W17

Thinking of the general election for the Westminster Parliament that took place on December 12th 2019, how fairly do you think it was conducted? W19

Thinking of the General Election for the Westminster Parliament that will take place on July 4th, how fairly do you expect it to be conducted? W28

Thinking of the general election for the Westminster Parliament that took place on July 4th 2024, how fairly do you think it was conducted? W29

Max	5
min	1
dk	9999

Module: pidHuddy

pidGrid1

pidGrid1- Show if (partyld in [1,2,3,4,5,6,7,8,9] or partyldSqueeze in [1,2,3,4,5,6,7,8,9]) and getsHuddy==1

W9W10W11W13W14W15W16W W1W3W4 17W20W21W22W23W25W26W2 W7 7W29

Earlier you said that you tend to identify as \$party. Thinking about this party, how much do you agree with these statements?

ROWS

pidWeThey	When I speak about this party, I usually say "we" instead of "they".
pidInterestedOthers	I am interested in what other people think about this party.
pidCriticiseParty	When people criticize this party, it feels like a personal insult.
pidCommonParty	I have a lot in common with other supporters of this party.

- ¹ O Strongly disagree
- ² O Disagree
- ³ O Agree
- ⁴ O Strongly agree
- 99 O Don't know

pidGrid2

pidRuinDayIf this party does badly in opinion polls, my day is ruined (not after W20)pidConnectedWhen I meet someone who supports this party, I feel connected with this personpidMyPartyWhen I speak about this party, I refer to them as "my party" (not after W20)pidPraiseGoodWhen people praise this party, it makes me feel good	<u> </u>		
ROWS If this party does badly in opinion polls, my day is ruined (not after W20) pidConnected When I meet someone who supports this party, I feel connected with this person pidMyParty When I speak about this party, I refer to them as "my party" (not after W20) pidPraiseGood When people praise this party, it makes me feel good COLUMNS 1 o 2 o Disagree 3 o Agree 4 o Strongly agree	pidGrid2	GRID W1W3W4W7	17W20W21W22W23W25W2
pidRuinDay If this party does badly in opinion polls, my day is ruined (not after W20) pidConnected When I meet someone who supports this party, I feel connected with this person pidMyParty When I speak about this party, I refer to them as "my party" (not after W20) pidPraiseGood When people praise this party, it makes me feel good COLUMNS o Strongly disagree o Agree o Strongly agree 	And thinking about \$partyPlural, h	ow much do you agree with	these statements?
w20) w20) pidConnected When I meet someone who supports this party, I feel connected with this person pidMyParty When I speak about this party, I refer to them as "my party" (not after W20) pidPraiseGood When people praise this party, it makes me feel good COLUMNS o Strongly disagree o Disagree o Strongly agree o Strongly agree 	ROWS		
with this person pidMyParty When I speak about this party, I refer to them as "my party" (not after W20) pidPraiseGood When people praise this party, it makes me feel good COLUMNS 1 o Strongly disagree 3 o Agree 4 o Strongly agree	pidRuinDay		pinion polls, my day is ruined (not after
after W20) pidPraiseGood When people praise this party, it makes me feel good COLUMNS 1 0 Strongly disagree 2 0 Disagree 3 0 Agree 4 0 Strongly agree	pidConnected		supports this party, I feel connected
COLUMNS ¹ O Strongly disagree ² O Disagree ³ O Agree ⁴ O Strongly agree	pidMyParty		rty, I refer to them as "my party" (not
 ¹ o Strongly disagree ² o Disagree ³ o Agree ⁴ o Strongly agree 	pidPraiseGood	When people praise this pa	rty, it makes me feel good
 ² O Disagree ³ O Agree ⁴ O Strongly agree 	COLUMNS		
 ³ O Agree ⁴ O Strongly agree 	¹ O Strongly disagree		
 ⁴ O Strongly agree 	² O Disagree		
o strongly agree	³ O Agree		
9999 o Don't know	⁴ O Strongly agree		
	9999 o Don't know		

pidGrid1b

module pidHuddyb if (((partyld1 in [1,2,3,4,5,12,7,6,9] or partyldSqueeze1 in

[1,2,3,4,5,12,7,6,9])) and getsHuddy==1 and pidtype==2)

	pidGrid1b	GRID	W21W22W23W25W26W27W29
	Earlier you said that you tend to ic with these statements?	lentify as \$party. Thinking abo	out this party, how much do you agree
R	OWS		
	pidWeTheyb	When I speak about this part	y, I usually say "we" instead of "they".
	pidInterestedOthersb	I am interested in what other	people think about this party.
	pidCriticisePartyb	When people criticize this pa	rty, it feels like a personal insult.

pidCommonPartyb	I have a lot in common with other supporters of this party.
-----------------	---

- ¹ O Strongly disagree
- ² O Disagree
- ³ O Agree
- ^₄ Strongly agree
- 9999 o Don't know

pidGrid2b if (partyld1 in [1,2,3,4,5,12,7,6,9] or partyldSqueeze1 in [1,2,3,4,5,12,7,6,9])

pidGrid2b		GRID	W21W22W23W25W26W27W29
And thinking a	bout \$partyPlural	, how much do you agree	with these statements?
ROWS			
pidConnectedb		When I meet someone who supports this party, I feel connected with this person.	
pidPraiseGood	lb	When people praise th	nis party, it makes me feel good.
COLUMNS ¹ O Strong ² O Disagr ³ O Agree ⁴ O Strong			

Module: HudsonResourceGen if getsHuddy==1

page hudsonIntro

The following questions are about people you know yourself. These people might be family members, friends or acquaintances, but not people you may only have heard of, or do not know personally. The questions will ask if you currently know someone with a particular skill or occupation and how you would be able to reach that person.

resourceAccess1

DYNGRI

D W3W20

Do you personally know anyone who knows a lot about the following things and who you could reach on short notice, say within a week? And how would you reach that person, via the internet (such as email, Twitter, Facebook) or in other ways (such as in person or over the phone)? Please answer all these questions, even if you would not need to get someone to do these kinds of things for you. Do you personally know someone who...?

Do you personally know anyone who knows a lot about the following things and who you could reach on short notice, say within a week? <
>>Do you personally know someone who...? *Tick all that apply* W20

ROWS	
accessReliableTradesman	is a reliable tradesman (e.g. plumber, electrician, car-repairman)
accessFluentSpeaker	can speak another language fluently
accessFixComputer	knows how to fix problems with computers
accessGovtRegulator	knows a lot about government regulations
accessMedia	has good contacts with the local newspaper radio or TV
accessHealth	knows a lot about health and fitness
resourceAccess1_111	None of these

- ¹ O No, I do not know any such person
- ² O Yes, I know such a person and could reach them by the internet
- ³ O Yes, I know such a person and could reach them in other ways
- ⁴ O Yes, I know such a person and could reach them by internet and in other ways
- 99 O Don't know

resourceAccess2

DYNGRI

D W3W20

Do you personally know anyone with the following occupations that you could reach on short notice, say within a week? And how would you reach that person, via the internet or in any other way? Do you personally know someone who...?

ROWS

accessCouncilWorker	Works for your local council
accessCouncillor	Is a local councillor
accessEmployer	Is in a position to hire other people
accessProfessional	Has a profession such as a lawyer, teacher or accountant?
resourceAccess2_111	None of these

- ¹ O No, I do not know any such person
- ² O Yes, I know such a person and could reach them by the internet
- ³ O Yes, I know such a person and could reach them in other ways
- ⁴ O Yes, I know such a person and could reach them by internet and in other ways
- 99 0 Don't know

resourceAccess3

DYNGRI

D W3W20

If you need help on short notice in the following areas, would you personally know someone who would be able to help you out within one week? And how would you reach that person, via the internet or in any other way? Please answer all these questions, even if you have never needed to ask for help in these areas.

Do you personally know someone who would ...?

If you needed help on short notice in the following areas, would you personally know someone who would be able to help you out within one week? Do you personally know someone who would...? *Tick all that would help you even if you have never needed to ask for help in these areas.* W20

ROWS	
accessWorkAdvice	give you sound advice on your work (e.g. career, other problems)
accessSmallJobs	help you with small jobs around the house (e.g. DIY, gardening, disposing of bulky items)
accessShoppingHelp	do your shopping if you are ill or look after your home or pets if you go away
accessSmallLoan	lend you money (e.g. to pay a month's rent/mortgage)
accessDiscussPolitics	discuss politics with you
accessLegalAdvice	give you sound advice on legal or money matters
accessJobReference	give you a good reference for a job
accessNewHome	help you to find somewhere to live if you had to move home
resourceAccess3_111	None of these

COLUMNS

- ¹ O No, I do not know any such person
- ² Yes, I know such a person and could reach them by the internet
- ³ O Yes, I know such a person and could reach them in other ways
- ⁴ O Yes, I know such a person and could reach them by internet and in other ways

99 O Don't know

Module: pledges if getsBrandenburg==1

promises

promises- Show if pledgeRand==2

GRID W1

Before the 2010 General Election, the following promises were made by one or both of the parties that afterwards formed the government. For each of these, do you think the promise was fully kept, partially kept, or not kept at all?

ROWS	
promiseHealth	A promise to increase health spending in real terms every year
promiseIDCards	A promise to scrap ID cards and the next generation of biometric passports
promiseMigration	A promise to reduce net migration to less than 100,000 per year.
promiseRetire	A promise to scrap compulsory retirement ages
promiseTaxAllowance	A promise to raise the tax-free personal allowance to $\pm 10,000$ for the start of the financial year 2011-2012
promiseTuition	A promise to scrap University tuition fees

- • Not kept
- ¹ O Partially kept
- ² O Fully kept
- 99 O Don't know

proposals- Show if pledgeRand==1

GRID W1

The following policy proposals were made in 2010. For each of these, do you think the proposal was fully, partially or not adopted at all?

ROWS

A proposal to increase health spending in real terms every year
A proposal to scrap ID cards and the next generation of biometric passports
A proposal to reduce net migration to less than 100,000 per year.
A proposal to scrap compulsory retirement ages
A proposal to raise the tax-free personal allowance to £10,000 for the start of the financial year 2011-2012
A proposal to scrap University tuition fees

0	0	Not adopted
1	0	Partially adopted
2	0	Fully adopted
99 99	0	Don't know

prioritisationGrid- Show if getsTT==1

W1W2W3W4W6 GRID-CHECK W9

Which of these issues do you think are most important to each of the following political parties? *Please tick all the issues that are important to each party*.

colorder	randomize	
ROWS		
conPriorities		Conservatives
labPriorities		Labour
ldPriorities		Liberal Democrats
ukipPriorities		UKIP W1W2W3W4W6W9
brexitPriorities		Brexit Party/Reform UK W17

econ	The economy	
brexit	Brexit W17	
costLive	Cost of living	
nhs	NHS	
immig	Immigration	
crime	Crime	
environme nt	The environment W17	
school	Schools W1W2W3W4W6W9	
none	None of these	Not randomized, exclude other punches
dk	Don't know	Not randomized, exclude other punches

Module: Hicks if getsTT==1

bes1a if bessplit==1

bes1a

SINGLE CHOICE

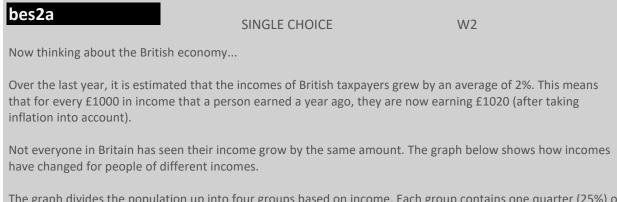
W2

Now thinking about the British economy...

Over the last year, it is estimated that the incomes of British taxpayers grew by an average of 2%. This means that for every £1000 in income that a person earned a year ago, they are now earning £1020 (after taking inflation into account).

- ¹ O Very aware
- ² O Fairly aware
- ³ O Not very aware
- ⁴ O Not aware at all
- ⁵ o Don't know

bes2a if bessplit==2



The graph divides the population up into four groups based on income. Each group contains one quarter (25%) of the population. In the graph, we can see how much incomes have gone up or down for individuals in the poorest quarter, the lower-middle quarter, the upper-middle quarter, and the richest quarter of the population.

- ¹ O Very aware
- ² O Fairly aware
- ³ O Not very aware
- ⁴ O Not aware at all
- ⁵ o Don't know

bes3a if bessplit==3

bes3a

SINGLE CHOICE

W2

Now thinking about the British economy...

Over the last year, it is estimated that the incomes of British taxpayers grew by an average of 2%. This means that for every £1000 in income that a person earned a year ago, they are now earning £1020 (after taking inflation into account).

Not everyone in Britain has seen their income grow by the same amount. The graph below shows how incomes have changed for people of different incomes.

The graph divides the population up into four groups based on income. Each group contains one quarter (25%) of the population. In the graph, we can see how much incomes have gone up or down for individuals in the poorest quarter, the lower-middle quarter, the upper-middle quarter, and the richest quarter of the population. The graph also shows how much money individuals in each group earn.

- ¹ O Very aware
- ² O Fairly aware
- ³ O Not very aware
- ⁴ O Not aware at all
- ⁵ O Don't know

bes4a if bessplit==4

bes4a

SINGLE CHOICE

W2

Now thinking about the British economy...

Over the last year, it is estimated that the incomes of British taxpayers grew by an average of 2%. This means that for every £1000 in income that a person earned a year ago, they are now earning £1020 (after taking inflation into account).

Not everyone in Britain has seen their income grow by the same amount. The graph below shows how incomes have changed for people of different incomes.

The graph divides the population up into four groups based on income. Each group contains one quarter (25%) of the population. In the graph, we can see how much incomes have gone up or down for individuals in the poorest quarter, the lower-middle quarter, the upper-middle quarter, and the richest quarter of the population. The graph also shows how much money individuals in each group earn.

Please tell us which of the groups in this graph you are in. If you are unsure, please just make your best guess.

- ¹ O Poorest quarter (personal income less than £15,200 per year)
- ² O Lower-middle quarter (personal income £15,200 to £22,200 per year)
- ³ O Upper-middle quarter (personal income £22,200 to £34,500 per year)
- ⁴ Richest quarter (personal income more than £34,500 per year)

bes4b if bessplit==4

bes4b

SINGLE CHOICE

W2

- ¹ O Very aware
- ² O Fairly aware
- ³ O Not very aware
- ⁴ O Not aware at all
- ⁵ o Don't know

Module: reintroductions if country in [1,3]

partyContact1new

partyContact1new SINGLE W1W2W3W4W5W6W7W8W11W12W13W14W16W17W18W CHOICE 19W21W23W25W26W27W28W29

Have any of the political parties contacted you during the past four weeks? Did any of the political parties contact you during the European Parliament election campaign? W16 Have any of the political parties contacted you during the past seven days? W18 Have any of the political parties contacted you during the recent General Election campaign? W19 Have any of the political parties contacted you during the past seven days? W28 Have any of the political parties contacted you during the recent General Election campaign? W29

- ¹ O Yes, they have
- • No, they have not
- 99 O Don't know

partyContact2new

partyContact2new-Show if partyContact1new==1

MULTIP

LE W1W2W3W4W5W6W7W8W11W12W13W14W16W17W18W CHOICE 19W21W23W25W26W27W28W29

Please indicate all the political parties that have contacted you during the past four weeks. *Please tick all that apply.*

Please indicate all the political parties that have contacted you during the European Parliament election campaign. *Please tick all that apply.* W16

Please indicate all the political parties that have contacted you during the past seven days. *Please tick all that apply.* W18

Please indicate all the political parties that contacted you during the General Election campaign. *Please tick all that apply.* W19

Please indicate all the political parties that have contacted you during the past seven days. *Please tick all that apply.* W28

Please indicate all the political parties that contacted you during the General Election campaign. *Please tick all that apply.* W29

partyContactCon		Conservative	
partyContactLab		Labour	
partyContactLD		Liberal Democrat	
partyContactSNP		Scottish National Party (SNP)	Show if country==2
partyContactPC		Plaid Cymru	Show if country==3
partyContactUKIP		United Kingdom Independence Party (UKIP)	
partyContactTIG		Change UK – The Independent Group W16	
partyContactBrexit		Brexit Party/Reform UK W16W17W18W19	
partyContactBrexit		Reform UK W21W23W25	
indContact		An independent candidate W17W18W19	
othContact		Someone from another party W17W18W19	
partyContactOtherPar ty		Someone for another party (open [othContact])	
partyContactStrongerl n		Stronger in W7W8	
partyContactVoteLeav e		Vote Leave W7W8	
partyContactOthLeave		Another organisation campaigning to leave the EU	W7W8
partyContactOthRema in	tOthRema D Another organisation campaigning to remain in the EU W7W8		
partyContactNone		Nobody from a political party has contacted me	Exclude other punches
partyContactDK		Don't know	Exclude other punches

partyContact3new if partyContact2new.has_any([1, 2,3,4,5])

W1W2W3W4W5W6W7W8W11W12W13W14 GRID- W16W17W18W19W21W23W25W26W27W28 CHECK W29

Please indicate all the ways you have been contacted. *Please select all that apply.*

colorder

randomize

randomize

roworder

ROWS

partyContactOther- Show if 7 in partyContact2new	Someone for another party
partyContactInd if 13 in partyContact2new	Independent Candidate W17W18W19
partyContactBrexit- Show if 12 in partyContact2new	Reform UK W21W23W25W26W27W28
partyContactBrexit- Show if 12 in partyContact2new	Brexit Party/Reform UK W16W17W18W19
partyContactTIG- Show if 11 in partyContact2new	Change UK W16
partyContactGreen- Show if 9 in partyContact2new	Green
partyContactUKIP- Show if 6 in partyContact2new	UKIP
partyContactPC- Show if 5 in partyContact2new	Plaid Cymru
partyContactSNP- Show if 4 in partyContact2new	SNP
partyContactLD- Show if 3 in partyContact2new	Liberal Democrat
partyContactLab- Show if 2 in partyContact2new	Labour
partyContactCon- Show if 1 in partyContact2new	Conservative

- ² D A leaflet/letter delivered to your home
- ³ \Box A visit to your home
- ⁵ □ Email
- Text message (SMS) (W1-W8)
 Social media (e.g. Facebook, Twitter) (W11-)
- 7
 □
 Other ways
 Not randomized

 99
 □
 Don't know
 Not randomized

со	nC	ontactFreq	GRID	W21
		any times, if any, has the **Conservative Party ng ways?	** contacted you in the last 4 weeks,	in each of the
ROW	'S			
cor	ntac	tConF2F	Face-to-face (e.g. at your ho street)	ome, in the
cor	ntac	tConPhone	By phone or in writing (inclue election leaflets & letters)	ıding
cor	ntac	tConElectronic	By social media, email or tex	ĸt
0		None		
1		1		
2		2		
3		3		
4		4 or more		
99 99		Don't know		

la	bCo	ontactFreq	GRID	W21
	ow m ays?	nany times, if any, has the **Labour Party** con	tacted you in the last 4 weeks, in each of the f	following
ROW	٧S			
CO	contactLabF2F Face-to-face (e.g. at your home, in the street)		ne	
contactLabPhone		tLabPhone	By phone or in writing (including election leaflets & letters)	
со	ntac	tLabElectronic	By social media, email or text	
0		None		
1		1		
2		2		
3		3		
4		4 or more		
99 99		Don't know		

ldContactFreq	GRID	W21
How many times, if any, has the **Lik following ways?	beral Democrats** contacted you in the last 4 weeks, in each of	the
ROWS		
contactLDF2F	Face-to-face (e.g. at your home, in the street)	e
contactLDPhone	By phone or in writing (including election leaflets & letters)	
contactLDElectronic	By social media, email or text	
⁰ □ None		
¹ □ 1		
² □ 2		
³ □ 3		
⁴		
99 □ Don't know		

gr	nCo	ontactFreq	GRID W21
	ow m ays?	nany times, if any, has the **Green Party** conta	acted you in the last 4 weeks, in each of the following
ROV	VS		
CO	ontac	tGrnF2F	Face-to-face (e.g. at your home, in the street)
		tGrnPhone	By phone or in writing (including election leaflets & letters)
со	ontac	tGrnElectronic	By social media, email or text
0		None	
1		1	
2		2	
3		3	
4		4 or more	
99 99		Don't know	

W26W27W28W29

How often did the Conservatives contact you in each of the following ways in the past 4 weeks?

ROWS

partyContactConFreq1 if 1 in partyContactCon Telephone call

partyContactConFreq2 if 2 in partyContactCon A leaflet/letter delivered to your home

partyContactConFreq3 if 3 in partyContactCon A visit to your home

partyContactConFreq4 if 4 in partyContactCon Contact in the street

partyContactConFreq5 if 5 in partyContactCon Email

partyContactConFreq6 if 6 in partyContactCon Social media (e.g. Facebook, Twitter)

partyContactConFreq7 if 7 in partyContactCon Other ways

0	0	Never
1	0	1
2	0	2
3	0	3
4	0	4
5	0	5
6	0	6
7	0	7
3	0	8
9	0	9
10	0	10 or more times
99	0	Don't know

How often did Labour contact you in each of the following ways in the past 4 weeks?

ROWS

partyContactLabFreq1 if 1 in partyContactLab Telephone call

partyContactLabFreq2 if 2 in partyContactLab A leaflet/letter delivered to your home

partyContactLabFreq3 if 3 in partyContactLab A visit to your home

partyContactLabFreq4 if 4 in partyContactLab Contact in the street

partyContactLabFreq5 if 5 in partyContactLab Email

partyContactLabFreq6 if 6 in partyContactLab Social media (e.g. Facebook, Twitter)

partyContactLabFreq7 if 7 in partyContactLab Other ways

0	0	Never
1	0	1
2	0	2
3	0	3
4	0	4
5	0	5
6	0	6
7	0	7
8	0	8
9	0	9
10	0	10 or more times
99	0	Don't know

How often did the SNP contact you in each of the following ways in the past 4 weeks?

ROWS

partyContactSNPFreq1 if 1 in partyContactSNP Telephone call

partyContactSNPFreq2 if 2 in partyContactSNP A leaflet/letter delivered to your home

partyContactSNPFreq3 if 3 in partyContactSNP A visit to your home

partyContactSNPFreq4 if 4 in partyContactSNP Contact in the street

partyContactSNPFreq5 if 5 in partyContactSNP Email

partyContactSNPFreq6 if 6 in partyContactSNP Social media (e.g. Facebook, Twitter)

partyContactSNPFreq7 if 7 in partyContactSNP Other ways

0	~	Never
	0	Never
1	0	1
2	0	2
3	0	3
4	0	4
5	0	5
6	0	6
7	0	7
8	0	8
9	0	9
10	0	10 or more times
99	0	Don't know

How often did the Liberal Democrats contact you in each of the following ways in the past 4 weeks?

ROWS

partyContactLDFreq1 if 1 in partyContactLD	Telephone call
partyContactLDFreq2 if 2 in partyContactLD	A leaflet/letter delivered to your home
partyContactLDFreq3 if 3 in partyContactLD	A visit to your home
partyContactLDFreq4 if 4 in partyContactLD	Contact in the street
partyContactLDFreq5 if 5 in partyContactLD	Email
partyContactLDFreq6 if 6 in partyContactLD	Social media (e.g. Facebook, Twitter)
partyContactLDFreq7 if 7 in partyContactLD	Other ways

0	0	Never
1	0	1
2	0	2
3	0	3
4	0	4
5	0	5
6	0	6
7	0	7
8	0	8
9	0	9
10	0	10 or more times
99	0	Don't know

How often did the Plaid Cymru contact you in each of the following ways in the past 4 weeks?

ROWS

partyContactPCFreq1 if 1 in partyContactPC	Telephone call
partyContactPCFreq2 if 2 in partyContactPC	A leaflet/letter delivered to your home
partyContactPCFreq3 if 3 in partyContactPC	A visit to your home
partyContactPCFreq4 if 4 in partyContactPC	Contact in the street
partyContactPCFreq5 if 5 in partyContactPC	Email
partyContactPCFreq6 if 6 in partyContactPC	Social media (e.g. Facebook, Twitter)
partyContactPCFreq7 if 7 in partyContactPC	Other ways

0	0	Never
1	0	1
2	0	2
3	0	3
4	0	4
5	0	5
6	0	6
7	0	7
8	0	8
9	0	9
10	0	10 or more times
99	0	Don't know

How often did the Green Party contact you in each of the following ways in the past 4 weeks?

ROWS

partyContactGreenFreq1 partyContactGreen	if	1	in Telephone call
partyContactGreenFreq2 partyContactGreen	if	2	in A leaflet/letter delivered to your home
partyContactGreenFreq3 partyContactGreen	if	3	in A visit to your home
partyContactGreenFreq4 partyContactGreen	if	4	in Contact in the street
partyContactGreenFreq5 partyContactGreen	if	5	in Email
partyContactGreenFreq6 partyContactGreen	if	6	in Social media (e.g. Facebook, Twitter)
partyContactGreenFreq7 partyContactGreen	if	7	in Other ways

0	0	Never
1	0	1
2	0	2
3	0	3
4	0	4
5	0	5
6	0	6
7	0	7
8	0	8
9	0	9
10	0	10 or more times
99	0	Don't know

How often did Reform UK contact you in each of the following ways in the past 4 weeks?

ROWS

partyContactBrexitFreq1 partyContactBrexit	if	1	in Telephone call
partyContactBrexitFreq2 partyContactBrexit	if	2	in A leaflet/letter delivered to your home
partyContactBrexitFreq3 partyContactBrexit	if	3	in A visit to your home
partyContactBrexitFreq4 partyContactBrexit	if	4	in Contact in the street
partyContactBrexitFreq5 partyContactBrexit	if	5	in Email
partyContactBrexitFreq6 partyContactBrexit	if	6	in Social media (e.g. Facebook, Twitter)
partyContactBrexitFreq7 partyContactBrexit	if	7	in Other ways

0	0	Never
1	0	1
2	0	2
3	0	3
4	0	4
5	0	5
6	0	6
7	0	7
8	0	8
9	0	9
10	0	10 or more times
99	0	Don't know

How often did an independent candidate contact you in each of the following ways in the past 4 weeks?

ROWS

partyContactIndFreq1 if 1 in partyContactInd	Telephone call
partyContactIndFreq2 if 2 in partyContactInd	A leaflet/letter delivered to your home
partyContactIndFreq3 if 3 in partyContactInd	A visit to your home
partyContactIndFreq4 if 4 in partyContactInd	Contact in the street
partyContactIndFreq5 if 5 in partyContactInd	Email
partyContactIndFreq6 if 6 in partyContactInd	Social media (e.g. Facebook, Twitter)
partyContactIndFreq7 if 7 in partyContactInd	Other ways

0	0	Never
1	0	1
2	0	2
3	0	3
4	0	4
5	0	5
6	0	6
7	0	7
8	0	8
9	0	9
10	0	10 or more times
99	0	Don't know

pContactEday

pContactEday if partyContact2new.has_any([1,2,3,4,5,6,7,9]

MULTIP LE

W13W19

Thinking about those parties that contacted you, did any of them do so on the day of the election? *Please tick all the parties that contacted you on election day.*

ROWS

pContactEday_1 - Show if 1 in partyContact2new	Conservative
pContactEday_2 - Show if 2 in partyContact2new	Labour
pContactEday_3 - Show if 3 in partyContact2new	Liberal Democrat
pContactEday_4 - Show if 4 in partyContact2new	Scottish National Party (SNP)
pContactEday_5 - Show if 5 in partyContact2new	Plaid Cymru
pContactEday_6 - Show if 6 in partyContact2new	United Kingdom Independence Party (UKIP)
pContactEday_9 - Show if 9 in partyContact2new	Green Party
pContactEday_12 - Show if 12 in partyContact2new	Brexit Party/Reform UK W19
pContactEday_13 - Show if 13 in partyContact2new	An independent candidate W19
pContactEday_7 - Show if 7 in partyContact2new	Someone for another party
pContactEday_10 - Show if 0 in partyContact2new	None of these parties contacted me on election day

р	ape	rLastThreeDays	SINGLE		W18W28
H	ave y	ou read any newspaper (including online)	in the last three days?		
ROV	VS				
COL	UMN	15			
0		No			
1		Yes			
99 99		Don't know		Not randomized	

papersLastThree_multiple if paperLastThreeDays==1

MULTIPLE

W18W28

Which newspaper have you read (including online) in the past three days? *Tick all that apply*

- ² Daily Mail/Sunday Mail
- ³ D The Mirror/Daily Record
- ⁴ D If country==2 Daily Record/Sunday Mail
- ⁵ □ The Daily Star
- 6 🗆 The Sun
- ⁷ D If profile_GOR==7 Evening Standard
- ⁹ D The Financial Times
- ¹⁰ Guardian/Observer
- 11 🗆 The i
- ¹² 🗆 Independent
- ¹⁴
 □ The Metro
- ¹⁵ \Box If country==2 The Scotsman
- ¹⁶ □ If country==2 The Herald (Glasgow)
- ¹⁷ D If country==3 The Western Mail/Wales on Sunday

- 20 🗆 None

99 🗆 Don't know

paperDays if papersLastThree_multiple.has_any ([1,2,3,4,5,6,7,8,9,10,11,12,13,14,15,16,17,18,19

MULTIPLE

On which days did you read these newspapers *Please select all that apply.*

paperDays 1 if 1 in papersLastThree multiple The Express paperDays 2 if 2 in papersLastThree multiple Daily Mail/Sunday Mail paperDays 3 if 3 in papersLastThree multiple The Mirror/Daily Record paperDays_4 if 4 in papersLastThree_multiple Daily Record/Sunday Mail paperDays 5 if 5 in papersLastThree multiple The Daily Star paperDays 6 if 6 in papersLastThree multiple The Sun paperDays 7 if 7 in papersLastThree multiple Evening Standard paperDays 8 if 8 in papersLastThree multiple The Daily Telegraph paperDays 9 if 9 in papersLastThree multiple The Financial Times paperDays 10 if 10 in papersLastThree multiple Guardian/Observer paperDays 11 if 11 in papersLastThree multiple The i paperDays 12 if 12 in papersLastThree multiple Independent paperDays 13 if 13 in papersLastThree multiple The Times paperDays 14 if 14 in papersLastThree multiple The Metro paperDays 15 if 15 in papersLastThree multiple The Scotsman paperDays 16 if 16 in papersLastThree multiple The Herald (Glasgow) paperDays 17 if 17 in papersLastThree multiple The Western Mail/Wales on Sunday paperDays_18 if 18 in papersLastThree_multiple Other local daily morning newspaper W 18

451

	paperDays_19 II 19 In papersLast i free_multiple Other Newspaper
1	Today
2	Yesterday
3	Day Before Yesterday
0	None of these
999 9	Don't know

paperDays_19 if 19 in papersLastThree_multiple Other Newspaper

unitedGrid

unitedGrid- Show if country in [1,3] W1W GRID How united or divided are each of th	2W3W4W6W7W8W9W10W11W12W13W14W15W16W17W18 W20W21W22W23W25W26W27W28 ese parties?
ROWS	
conUnited	Conservatives W20W21W22W23W25W26W27W28
labUnited	Labour W20W21W22W23W25W26W27W28
ldUnited	Liberal Democrats
snpUnited – Show if country==2	SNP W20W21W22W23W25W26W27W28
pcUnited- Show if country==3	Plaid Cymru W28
ukipUnited	UKIP
tigUnited	Change UK - The Independent Group W15W16
grnUnited	Greens W4W6W7W8W9W10W11W12W13W14W15W16W 17W18W27
brexitUnited	Brexit Party/Reform UK W16W17W18 W27

COLUMNS

- ¹ O Very divided
- ² O Fairly divided
- ³ O Neither united nor divided
- ^₄ O Fairly united
- ^₅ o Very united

99 99 O Don't know

policySupport		DYNGRID	W17W19
How much would you support or oppose the	ne following policies?		
fourDayWeek	Introducing a four day we	orking week W17	
abolish Private School	Getting rid of private edu	ucation W17	
votesAt16	Lowering the voting age 1 W19	to 16 for all UK electi	ons

- ¹ O Strongly oppose
- ² O Oppose
- ³ O Neither support nor oppose
- ⁴ O Support
- ^₅ O Strongly support
- 99 99 O Don't know

statusTopBottom

SINGLE W21

In our society there are groups which tend to be towards the top and groups which tend to be towards the bottom. Below is a scale that runs from top to bottom. Where would you put yourself on this scale?

10	0	10 Тор
9	0	9
8	0	8
7	0	7
6	0	6
5	0	5
4	0	4
3	0	3
2	0	2
1	0	1 Bottom
99 99	0	Don't know

statı	usGrid		DYNGRID	W21
How r	nuch would you support or oppose th	he following policies?		
rowor	der=randomize			
status	Wealth	Wealth		
status	Education	Education		
status	Earnings	Earnings		
status	JobRespect	Respect towards you	r job	
status	Respect	Respect from other p	people	
¹ O	1 Bottom			
² O	2			
³ O	3			
⁴ O	4			
⁵ O	5			
⁶ O	6			
⁷ O	7			
⁸ O	8			
⁹ O	9			
¹⁰ O	10 Тор			
99 99 O	Don't know			

DEMOGRAPHIC AND BACKGROUND ITEMS

currentUnionMember

currentUnionMemb er Are you a member of a trade u	SINGLE CHOICE anion?	W2W3W4W7W9W10W11W12W15W16W17W19W 20W21W22W23W25W26W29	Topup
¹ o Yes			
° 0 No			
99 o Don't know			

everUnionMember

everUnionMember- Show if			
currentUnionMember in [0,9999]	SINGLE CHOICE	W2W3W4W7W9W10W11W 12	TopupW15W16W17W19W 20W21W22W23W25W26 W29
Have you *ever* been a membe	er of a trade	e union?	

- ¹ O Yes
- ° 0 No
- 99 O Don't know

subjClass

_						
รเ	ıbj(Class	SINGLE CHOICE	W2W9W10W11W12W15W16W17W19W 20W21W22W23W25W26W27W29	Торир	
Do	ο γοι	u ever think of yourself a	is belonging to any	v particular class?		
1	0	Yes, middle class				
2	0	Yes, working class				
3	0	Yes, other (open [othS	SubjClass])			
0	0	No				
99 99	0	Don't know				
if	subjClassSqueeze if subjClass in [3,4,9999]					

SINGLE CHOICE W19W21W22W23W25W26W27W29 Topup

Most people say they belong either to the middle class or to the working class. If you had to make a choice, would you call yourself middle class or working class?

- ¹ O Middle class
- ² O Working class
- 99 O Don't know

Module: politicalKnowledge

knowMP

kr	IOW	/MP	SINGLE CHOICE	W1W2W3
W	hich	of the following people is the MP in you	r UK parliamentary const	tituency?
orde	r	randomize		
1	0	John Robertson		
2	0	Mary Davies		
3	0	Susan Stewart		
4	0	David Johnston		
5	0	[respondent's MP name inserted here]		
6	0	Salaam Fadhil		
7	0	Other (open [knowMPOth])		Not randomized
99 99	0	Don't know		Not randomized

polKnow

	DYNAMIC GRID	W1	W8W9W1 OTopup
lowing people	to their jobs		
randomize			
randomize			
	Ed Miliband		
	Nick Clegg		
	George Osborne		
	Theresa May		
	John Bercow		
	randomize	lowing people to their jobs randomize randomize Ed Miliband Nick Clegg George Osborne Theresa May	lowing people to their jobs randomize randomize Ed Miliband Nick Clegg George Osborne Theresa May

COLI	JMN	IS	
1	0	Chancellor of the Exchequer	
2	0	Deputy Prime Minister	
3	0	Leader of the Labour Party	
4	0	Home secretary	
5 99		Speaker of the House of Commons	
99	0	Don't know	Not randomized

polKnow

polKnow		DYNAMIC GRID W22
Please match the fol	lowing people	e to their jobs
colorder	randomize	
roworder	randomize	
ROWS		
polKnowStarmer		Keir Starmer
polKnowRaab		Dominic Raab
polKnowSunak		Rishi Sunak
polKnowPatel		Priti Patel
polKnowHoyle		Lindsay Hoyle
		· · · · · · · · · · · · · · · · · · ·

1	0	Chancellor	of the	Exchequer
---	---	------------	--------	-----------

- ² O Deputy Prime Minister
- ³ Leader of the Labour Party
- ⁴ O Home secretary
- ⁵ O Speaker of the House of Commons
- ⁹⁹⁹⁹ O Don't know Not randomized

polKnowPage1

AIC GRID W2W9W	/10 Top
N	ot randomized
	Ν

polKnowPage2

polKnowForeign2	DYNAMIC GRID	W2W5W9W10	Торир				
Please match the following people	to their jobs						
colorder randomize							
roworder randomize							
ROWS							
polKnowPutin							
polKnowMerkel							
polKnowAssad							
COLUMNS							
¹ O President of Russia							
² O Chancellor of Germany							

- ³ O Prime Minister of Italy
- ⁴ O President of Syria
- ⁵ President of Turkey
- 99 O Don't know

Not randomized

registered

registered- Show if W8W11W13W17W W2W3W4W6 19W22W23W25W2 postcode_hidden SINGLE CHOICE W7 6W27W28W29 As far as you know, is your name on the electoral register, that is, the official list of people entitled to vote, either at this address or somewhere else? 1 Yes – at \$postcode_hidden 0 2 Yes – another address 0 0 No 0 99 Don't know 99

registeredOther

registeredOther- Show if registered == 2

 W2W3W4

 OPEN TEXTBOX

 8

Where is the other address where your name is on the electoral register? Please enter the postcode.

registeredUpToDate

registeredUpToDate- Show if registered==2 and registeredOther !="__DK___"

SINGLE W2W3W4W6W7W CHOICE 8

Is \$registeredOther the postcode of your current address?

- ¹ O Yes
- ⁰ O No
- 99 99 O Don't know

reasonNotRegistered

reasonNotRegistered- Show if registered==0

MULTIPLE CHOICE W2W3W4W6W7

What are the main reasons you are not on the electoral register? *Please tick all that apply.*

reasonNotRegistered_1	I''m not entitled to vote	
reasonNotRegistered_2	I got left off by mistake	
reasonNotRegistered_3	I didn't know how to register	
reasonNotRegistered_4	I didn't want other people knowing my details	
reasonNotRegistered_5	I'm not interested in elections	
reasonNotRegistered_6	I never received the application form	
reasonNotRegistered_7	I have recently moved	
reasonNotRegistered_8	l just couldn't be bothered	
reasonNotRegistered_none	None of these reasons	Exclude other punches
reasonNotRegistered_dk	Don't know	Exclude other punches

mpBackgrounds if getsBrandenburg==1

DYNAMIC GRID

W6

To what extent do you believe that more or fewer MPs in Parliament should come from the following backgrounds? To what extent do you believe that Parliament should have more or fewer MPs with the following background?

ROWS

preferMPLocal	People who come from the area they represent
preferMPWorkClass	Working-class people
preferMPWomen	Women
preferMPDisabled	People with disabilities
preferMPYoung	Young people
preferMPEthnic	Ethnic minorities
preferMPChrist	Christians
preferMPLGBT	Gay, lesbian, bisexual or, transgender people
preferMPMuslim	Muslims
preferMPDegree	People with university degrees

- 5 O A lot more
- ⁴ O Slightly more
- ³ O Same as currently
- ² O Slightly fewer
- ¹ O A lot fewer
- 99
990Don't knowNot randomized

allSourceIncome

allSourceIncome

MULTIPLE CHOICE W6W11

Do you get income from any of these sources (and your wife / husband / partner) at present? *Tick all that apply*

allSourceIncome_1	Earnings from employment (own or spouse / par	tner's)
allSourceIncome_2	Occupational pension(s) – from previous employ	er(s)
allSourceIncome_3	State retirement or widow's pension(s)	
allSourceIncome_4	Jobseeker's Allowance / Unemployment benefit	
allSourceIncome_5	Income Support or family credit	
allSourceIncome_6	Invalidity, sickness or disabled pension or benefit	t(s)
allSourceIncome_7	Other state benefit	
allSourceIncome_8	Interest from savings or investments	
allSourceIncome_9	Student grant or loan	
allSourceIncome_10	Dependent on parents/other relatives	
allSourceIncome_11	Other source	
allSourceIncome_99	Don't know	Exclude other punches

partyHelp

ра	rty	Help	SINGLE CHOICE	W6
During the election campaign, did you help any of the political parties with their campaigning activities?				
1	0	Yes		
0	0	No		
9999	0	Don't know		
	•			

whichPartiesHelped

whichPartiesHelpe	d if	partyHelp==1	MULTIPLE CHOICE	W6
Which political party(ies)	did	you assist *tick all that apply*		
whichPartiesHelped_1		Conservative Party		
whichPartiesHelped_2		Labour Party		
whichPartiesHelped_3		Liberal Democrats		
whichPartiesHelped_4		Scottish national Party		
whichPartiesHelped_5		Plaid Cymru		
whichPartiesHelped_6		UKIP		
whichPartiesHelped_7		The Green Party		
whichPartiesHelped_8		Other party [whichPartiesHelpOth]		
0		None of these	Exclude other pun	ches
whichPartiesHelped_99		Don't know	Exclude other pun	ches

partyHelpMethod

partyHelpMethod if partyHelp==1

MULTIPLE CHOICE

W6

Which political party(ies) did you assist *tick all that apply*

partyHelpMethod_99	Don't know	Exclude other punches
0	None of these	Exclude other punches
partyHelpMethod_5	 Helping Out at the Campaign Office 	
partyHelpMethod_4	Doorstep Canvassing	
partyHelpMethod_3	Taking Numbers at Polling Stations	
partyHelpMethod_2	Telephoning Electors	
partyHelpMethod_1	Delivering Leaflets	

fbInfof2f

fb	blnfof2f SINGLE CHOICE W6			
Dı	uring	the election campaign, did you get news about politics and the	e election through Fa	cebook?
1	0	Yes		
0	0	No		
99 99	0	Don't know		

twitterInfof2f

	twitterInfof2f SINGLE CHOICE W6			
Dı	iring	the election campaign, did you get news about politics and the	e election through ty	vitter?
1	0	Yes		
0	0	No		
99 99	0	Don't know		

partyMember

partyMember	SINGLE CHOICE	W6	W8W10W11W12W13W14W 15
Are you, or have you ever been, a member of any P	Political party?		

- ¹ O Yes, I am a member of a party
- ² O I am not a member now but I used to be
- ^o O No, I have never been a member
- 99 99 O Don't know

pa	arty	MemberOrSupporter	SINGLE CHOICE		W16W17W27
Ar	e yo	u a member or registered supporter of any p	olitical party?		
1	0	Yes, I am a member of a party			
2	0	Yes, I am a registered supporter of a party			
0	0	No, I am not a member or registered suppo of any party	rter		
999 9	0	Don't know			
		teredSupporterNow if VemberOrSupporter==2			
		party are you a registered supporter of?		SINGLE CHOICE	W16W17W27
1	0	Conservative			
2	0	Labour			
3	0	Liberal Democrat			
4	0	Scottish National Party (SNP)		Show if co	ountry==2
5	0	Plaid Cymru		Show if co	ountry==3
6	0	United Kingdom Independence Party (UKIP)			
7	0	Green Party			
11	0	Change UK - The Independent Group			
12	0	Brexit Party/Reform UK			
9	0	Other (open [registeredSupporterNowOth])			
999 9	0	Don't know			

partyMemberPast

partyMemberPast if partyMember==2

SINGLE CHOICE W6

W8W10W11W12W13W14W 15

Which party were you most recently a member of?

- ¹ O Conservative
- ² O Labour
- ³ O Liberal Democrat
- ⁴ Scottish national Party (SNP)
- ⁵ Plaid Cymru
- ⁶ United Kingdom Independence Party (UKIP)
- ⁷ Green Party
- ⁸ British National Party (BNP)
- ⁹ Other [partyMemberPastOth]
- 99 0 Don't know

partyMemberNow

partyMemberNow if	SINGLE	W6	W8W10W11W12W13W14W15W16W
partyMember==1	CHOICE		17W27
Which party are you a member of?			

- ¹ O Conservative
- ² O Labour
- ³ O Liberal Democrat
- ⁴ O Scottish national Party (SNP)
- ⁵ O Plaid Cymru
- ⁶ O United Kingdom Independence Party (UKIP)
- ⁷ O Green Party
- ⁸ O British National Party (BNP)
- ⁹ O Other [partyMemberNowOth]
- ¹¹ O Change UK The Independent Group W17
- ¹² O Brexit Party/Reform UK W17
- 99 O Don't know

registerChange

registerChange

SINGLE CHOICE W3

The way we register for elections is changing. Electors will be registered individually rather than by household. Some electors have already received a letter about these changes. How about you? Have you received a letter yourself about this?

- ¹ O Yes, I was told I have to re-register
- ² O Yes, I was told I do not have to do anything
- ^o O No, I haven't received any letter
- 99 O Don't know

regSatisfaction

regSatisfaction SINGLE CHOICE W2W4W6 W8 How satisfied or dissatisfied are you with the system of registering to vote in Britain? 1 o Very satisfied 2 Satisfied 3 • Neither satisfied nor dissatisfied 4 Dissatisfied 5 Very dissatisfied 9999 Don't know

howDidYouFillRegForm

howDidYouFillRegForm- Show if registered in [1,2] SINGLE CHOICE

W2W4W6

Did you fill in the form yourself or did someone fill it in on your behalf?

- ¹ O Yes filled it in myself
- ² O No someone else filled it in on my behalf
- ³ O I am not aware of a registration form
- 99 O Don't know

socialDes

	socialDes	tate	MULTIPLE C ments apply to you? *Please tick all that a		W8 W9 topu p
0	rder		randomize		
	socialDes_1		I always smile at people every time I meet them		
	socialDes_2		I always practice what I preach		
	socialDes_3		If I say to people that I will do something, I always keep my promise no matter how inconvenient it might be		
	socialDes_4		I would never lie to people		
	socialDes_none		None of these statements apply to me	Not randomized, exclud	e other punches
	socialDes_dk		Don't know	Not randomized, exclud	e other punches

NOTE: The social desirability scale is based on this article. Initial analyses by the BES team suggest that it has limited power to detect respondents' giving misleading or false responses. We recommend undertaking a proper validation exercise before relying on it for any substantive purpose. https://ejop.psychopen.eu/index.php/ejop/article/view/417/html

riskTaking

riskTaking		aking	SINGLE CHOICE	W1W7	W8Topup
Ge	Generally speaking, how willing are you to take risks?				
4	0	Very willing to take risks			
3	0	Somewhat willing to take risks			
2	0	Somewhat unwilling to take risks			
1	0	Very unwilling to take risks			

countryOfBirth

СС	oun	tryOfBirth	SINGLE CHOICE	W1W15W16W 17W27	Торир
W	here	e were you born?			
1	0	England			
2	0	Scotland			
3	0	Wales			
4	0	Northern Ireland			
5	0	Republic of Ireland			
6	0	Other: Commonwealth member country			
7	0	Other: European Union member country			
8	0	Other: Rest of world			
99	0	Prefer not to answer			

workingStatus

W	workingStatus SINGLE W1W9W10W11W12W14W15W16W17W18W19W CHOICE 20W21W22W23W25W26W27W29 Topup			
W	Which of these best describes what you were doing last week?			
1	0	Working full time (30 or more hours per week)		
2	0	Working part time (8-29 hours a week)		
3	0	Working part time (less than 8 hours a week)		
4	0	Unemployed and looking for work		
5	0	Full time university student		
6	0	Other full time student		
7	0	Retired		
8	0	Not in paid work for any other reason		
9	0	Other		
10	0	Furloughed W20W21		

workingStatusPartner if marital in [1,2,3,4,5]

W20W25W26 SINGLE CHOICE W27

Which of these best describes what your partner was doing last week?

- O Working full time (30 or more hours per week)
- ² O Working part time (8-29 hours a week)
- ³ O Working part time (less than 8 hours a week)
- ⁴ O Unemployed and looking for work
- ⁵ O Full time university student
- ⁶ O Other full time student
- ⁷ O Retired
- ⁸ O Not in paid work for any other reason
- ° O Other
- ¹⁰ O Furloughed

prevJobPartner if workingStatusPartner in [4,7,8,9]

W20 W21 W25 W26 SINGLE CHOICE W27

Have they worked in a paid job in the past?

- ¹ Yes, they have done paid work in the past
- • No, they have never done paid work
- 99 99 O Don't know

 	•••••	

p	artr	nerOccStatus	SINGLE CHOICE	W20 W25 W26 W27
Ar	e th	ey an employee or self-employed/an independent contractor?		
1	0	An employee		
0	0	Self-employed/an independent contractor		

99 99 O Don't know

partnerOccSupervise if partnerOccStatus==1	SINGLE CHOICE	W25 W26 W27
Do they supervise or are they responsible for the work of any othe	er people?	

- ¹ O Yes
- ° 0 No
- 99 99 O Don't know

partnerOccOrgSize if partnerOccStatus==1

W20 W25 W26

SINGLE CHOICE W27

How many people work for their employer at the place where they work?

- ¹ 0 1 to 24 employees
- ² o 25 to 499 employees
- ³ o 500 or more employees
- 99 O Don't know

partnerOccEmployees if partnerOccStatus==0	SINGLE CHOICE	W20 W25 W26 W27
Do they work on their own or do they have employees?		

¹ O They have employees

• • They do not have employees

99 O Don't know

		nerNumEmployees if nerOccEmployees==1	SINGLE CHOICE	W20 W25 W26 W27
Но	ow m	nany people do they employ at the place they work?		
1	0	1 to 24 employees		
2	0	25 to 499 employees		
3	0	500 or more employees		

99 O Don't know

{module lastOccupationPartner if prevJobPartner==1}

partnerOccStatusLast	W20
	W25
	W26
SINGLE CHOICE	W27
Were they an employee or self-employed/an independent contractor?	

- ¹ O An employee
- Self-employed/an independent contractor
- 99 0 Don't know

		nerOccSuperviseLast if nerOccStatusLast==1		W20 W25 W26
			SINGLE CHOICE	W27
Di	d the	ey supervise or were they responsible for the work of any other	people?	
1	0	Yes		
0	0	No		

99 0 Don't know

partnerOccOrgSizeLast if partnerOccStatusLast==1		W20 W25 W26
	SINGLE CHOICE	W27
How many people worked for their employer at the place	ce where they worked most rece	ntly?

¹ o 1 to 24 employees
 ² o 25 to 499 employees
 ³ o 500 or more employees
 ⁹⁹ o Don't know

partnerOccEmployeesLast if W20 partnerOccStatusLast=0 W25 W26 W26 SINGLE CHOICE W27

- • They do not have employees
- 99 0 Don't know

partnerNumEmployeesLast if partnerOccEmployeesLast==1		W20 W25 W26
	SINGLE CHOICE	W27
How many people did they employ at the place they worked?		

- ¹ 0 1 to 24 employees
- ² o 25 to 499 employees
- ³ o 500 or more employees
- 99 O Don't know

ParentOccStatus

W22W23 SINGLE CHOICE W26W29

Was your \$parenttitle an employee or self-employed/an independent contractor?

- ¹ O An employee
- Self-employed/an independent contractor
- 99 0 Don't know

ParentOccSupervise if ParentOccStatus==1

W22W23 SINGLE CHOICE W26W29

Did your \$parenttitle supervise or was \$parentpronoun responsible for the work of any other people?

- ¹ O Yes
- ° 0 No
- 99 O Don't know

ParentOccOrgSize if ParentOccStatus==1

W22W23 SINGLE CHOICE W26W29

About how many people worked for \$parentposessive employer at the place where \$parentpronoun worked?

- ¹ 0 1 to 24 employees
- ² 0 25 to 499 employees
- ³ o 500 or more employees
- 99 O Don't know

ParentOccEmployees if ParentOccStatus==111

W22W23W SINGLE CHOICE 26W29

Did \$parentpronoun work on \$parentposessive own or did \$parentpronoun have employees?

- 1 • They have employees
- 0 • They do not have employees
- 99 99 Don't know

ParentNumEmployees if W22W23W ParentOccEmployees==1 26W29

SINGLE CHOICE

How many people did \$parentpronoun employ at the place \$parentpronoun worked?

- 1 o 1 to 24 employees
- 2 o 25 to 499 employees
- 3 o 500 or more employees
- 99 Don't know 99

prevJob

w [4	ork ,7,8	ob- Show if ingStatus in 3,9]	SINGLE CHOICE	W 1	W8W9W10W11W12W14TopupW15W16W17W18W19W 20W21W22W23W25W26W27W29
На	ve y	ou worked in a paid j	ob in the pa	st?	
1	0	Yes, I have done pai	d work in th	e pa	st
0	0	No, I have never dor	ne paid wor	K	
99 99	0	Don't know			

incomeFilter2

SINGLE CHOICE

W27

A HOUSEHOLD income is the combined income of all earners in a household received from all sources before tax - including wages, salaries, rents, investment earnings and benefits. Which of the following do you know best?

1	0	Your household's weekly income
2	0	Your household's monthly income
3	0	Your household's annual income
9999	0	Don't know

incomeHousehold_Weekly if incomeFilter2 == 1

SINGLE CHOICE

W27

A household income is the combined income of all earners in a household received from all sources before tax - including wages, salaries, rents, investment earnings and benefits. What is your **approximate** total HOUSEHOLD income per week?
br/>All the data you provide continues to be anonymous and will not be shared with anyone in a way that can identify you.

- ¹ O Under £50 per week
- ² 0 £50 £99 per week
- ³ o £100 £199 per week
- ⁴ o £200 £299 per week
- ⁵ 0 £300 £399 per week
- 6 0 £400 £499 per week
- ⁷ 0 £500 £599 per week
- ⁸ o £600 £699 per week
- ° 0 £700 £799 per week
- ¹⁰ o £800 £899 per week
- ¹¹ o £900 £999 per week
- ¹² 0 £1,000 £1,439 per week
- ¹³ o £1,440 £1,899 per week
- ¹⁴ o £1,900 £2,899 per week
- ¹⁵ 0 £2,900 or more per week
- 9999 o Don't know

incomeHousehold_Monthly if incomeFilter2 in [2,99]

SINGLE CHOICE

W27

A household income is the combined income of all earners in a household received from all sources before tax - including wages, salaries, rents, investment earnings and benefits. What is your **approximate** total HOUSEHOLD income per month?
br/>
 All the data you provide continues to be anonymous and will not be shared with anyone in a way that can identify you.

- ¹ O Under £217 per month
- ² 0 £217 £434 per month
- ³ 0 £435 £866 per month
- ⁴ 0 £867 £1,299 per month
- ⁵ 0 £1,300 £1,732 per month
- ⁶ 0 £1,733 £2,166 per month
- ⁷ o £2,167 £2,599 per month
- ⁸ o £2,600 £3,032 per month
- ⁹ 0 £3,033 £3,466 per month
- ¹⁰ o £3,467 £3,899 per month
- ¹¹ o £3,900 £4,332 per month
- ¹² 0 £4,333 £6,249 per month
- ¹³ o £6,250 £8,299 per month
- ¹⁴ o £8,300 £12,499 per month
- ¹⁵ 0 £12,500 per month
- 9999 O Don't know

incomeHousehold_Annual if incomeFilter2 == 3

SINGLE CHOICE

W27

A household income is the combined income of all earners in a household received from all sources before tax - including wages, salaries, rents, investment earnings and benefits. What is your **approximate** total HOUSEHOLD income per year?
 All the data you provide continues to be anonymous and will not be shared with anyone in a way that can identify you.

- ¹ O Under £2,600 per year
- ² o £2,600 £5,199 per year
- ³ o £5,200 £10,399 per year
- ⁴ o £10,400 £15,599 per year
- ⁵ 0 £15,600 £20,799 per year
- ⁶ o £20,800 £25,999 per year
- ⁷ o £26,000 £31,199 per year
- ⁸ o £31,200 £36,399 per year
- ⁹ o £36,400 £41,599 per year
- ¹⁰ o £41,600 £46,799 per year
- ¹¹ o £46,800 £51,999 per year
- ¹² o £52,000 £74,999 per year
- ¹³ o £75,000 £99,999 per year
- ¹⁴ o £100,000 £149,999 per year
- ¹⁵ O £150,000 or more per year
- 9999 O Don't know

Module: currentOccupation if workingStatus in [1,2,3]

SelfOcc

	out your current job. *Please give tion to give a clear picture of what ?	OPEN TEXTBOX	W1W10W 20W21W2 2W23W26 W27W29	topup
cols	50			
dk	1			
rows	1			

selfOrg

selfOrg		W	W1W20W21W26			
		OPEN TEXTBOX	W27W28	topup		
What does th	ne firm or organisation	you work at mainly make or do?				
cols	50					
طاد	1					
dk	1					
rows	1					

selfOccStatus

se	lfO	ccStatus	SINGLE CHOICE	W1W9W10W11W12W15 20W21W22W2	W16W17W18W19 3W25W26W27W		
W	7 Ar	e you an employee or	self-employed/a	an independent contractor?			
1	0	An employee					
0	0	Self-employed/an in contractor	dependent				
99 99	0	Don't know					
	Please tell us about their current job. *Please give enough information to give a clear picture of what they do.*						
pa	artr	erOcc			OPEN TEXTBOX	20	
W	hat i	s their job title?					
cols		50					
dk		1					

partnerOrgPartner			
	OPEN TEXTBOX	W20	
What does the firm or organisation the	ey work at mainly make or do?		

cols	50
dk	1
rows	1

1

rows

Please tell us about a give a clear picture of partnerOccLast	enough information to	OPEN TEXTBOX	20	
What was their job t		TEXTBOX	20	
cols	50			
dk	1			
rows	1			
partnerOrgLast		OPEN TEXTBOX	W20	
What did the firm or	organisation they worked	at mainly make or do?		

cols	50
dk	1
rows	1

selfOccSupervise

selfOccSupervise- Show	
if selfOccStatus==1	

SINGLE W1W9W10W11W12W15W16W17W18W19W CHOICE 20W21W22W23W25W26W27W29 topup

Do you supervise or are you responsible for the work of any other people?

T	0	Yes

- ° 0 No
- 99 O Don't know

selfOccOrgSize

		ccOrgSize- Show if ccSupervise==1	SINGLE CHOICE	W1W9W10W11W12W15W16W17W18W19W 20W21W22W23W25W26W27W29	topu p
How	/ m	any people work for your emp	loyer at the	e place where you work?	
¹ C	C	1 to 24 employees			
2 C	C	25 to 499 employees			
³ C	C	500 or more employees			

99 0 Don't know

selfOccEmployees

selfOccEmployees- Show if selfOccStatus==0		SINGLE CHOICE	W1W9W10W11W12W15W16W17W18W19W 20W21W22W23W25W26W27W29	topu p		
Do you work on your own or do you have employees?						
0	0	• I do not have employees				
1	0	I have employees				
99 99	0	Don't know				

selfNumEmployees

selfNumEmployees- Show if selfOccEmployees==1	SINGLE CHOICE	W 1	W8W9W10W11W12topupW15W16W17W18W19W 20W21W22W23W25W26W27W29
How many people do you employ	at the plac	e yo	u work?

- ¹ 0 1 to 24 employees
- ² o 25 to 499 employees
- ³ 0 500 or more employees
- 99 O Don't know

occCheck if (workingStatus in [1,2,3] or prevJob==1) and not 1 in Occupation_dk

W16W17W18W 20W21W22W23 W25W26W27W 29

SINGLE CHOICE

How well do you think that job you chose in the previous question describes what you do?

- ¹ O Very badly
- ² O Fairly badly
- ³ O Neither well nor badly
- ⁴ O Fairly well
- ^₅ o Very well
- 99 0 Don't know

occCheckPartner if (workingStatusPartner in [1,2,3,10] or prevJobPartner==1) and not 1 in Occupation_dkPartner

	W20
	W25
SINGLE CHOICE	W26

How well do you think that the job you chose in the previous question describes what your partner does, or most recently did?

- ¹ O Very badly
- ² O Fairly badly
- ³ O Neither well nor badly
- ⁴ O Fairly well
- ^₅ o Very well
- 99 O Don't know

occCheckParent if (headHouseholdPast in [1,2]) and not 1 in Occupation_dkParent

W22W23W25W2 6W29

SINGLE CHOICE

How well do you think that the job you chose in the previous question describes what your \$parenttitle did?

- ¹ O Very badly
- ² O Fairly badly
- ³ O Neither well nor badly
- ^₄ O Fairly well
- ^₅ O Very well
- 99 O Don't know

Module: lastOccupation if prevJob==1

Page: lastOccSelf_page

Please tell us about your last job.

Please give enough information to give a clear picture of what you did.

selfOccLast

selfOccLast What was your job t	itle?	OPEN TEXTBOX	W1W17W18W19W 20W21W22W23W2 5W26W27	topup
cols	50			
dk	1			
rows selfOrgLast	1			

	selfOrgLast			W1W17W18W19W20 W21W22W23W25W2	
			OPEN TEXTBOX	6W27	topup
	What did the firm or	organisation you wo	orked at mainly make or do?		
со	ls	50			
dk		1			
ro	WS	1			

selfOccStatusLast

se	lfO	ccStatusLast	SINGLE CHOICE		.5W16W17W18W19W 2W23W25W26W27W9	topup			
W	Were you an employee or self-employed/an independent contractor?								
1	0	An employee							
0	0	Self-employed/an indep contractor	pendent						
99 99	0	Don't know							
sel	selfOccSuperviseLast								
		ccSuperviseLast- Sl ccStatusLast==1	now if		W15W16W17W18W19W 2W23W25W26W27W29	[

CHOICE 20W21W22W23W25W26W27W29

р

Did you supervise or were you responsible for the work of any other people?

- 1 o Yes
- 0 o No
- 99 99 O Don't know

sector

SINGLE CHOICE

W19W20W21W26 W27W29 (top-up)

Which of the types of organisation do you work or did you work for in your current or most recent job?

- 1 O Private sector firm of company *including, for example, limited companies and PLCS*
- Nationalised industry or public corporation *including, for example, the Post Office and the BBC*
- Other public sector employer *Incl eg: Central govt/ Civil Service/ Govt Agency Local authority/ Local Educ Auth/schools- Universities Health Authority / NHS hospitals / NHS Trusts/ GP surgeries Police / Armed forces*
- 4 Charity/voluntary sector* Including, for example, charitable companies, churches, trade unions
- ⁵ O Other [othersector]{open prompt= "please specify"}
- 8 O Self-employed
- 9 O Own your own business / company
- 999 O

9

sectorPartner if (workingStatusPartner in [1,2,3,10] or prevJobPartner==1)

SINGLE CHOICE

W20W25W27

Which of the types of organisation do they work or did they work for in their current or most recent job?

- 1 O Private sector firm of company *including, for example, limited companies and PLCS*
- Nationalised industry or public corporation *including, for example, the Post Office and the BBC*
- O Other public sector employer *Incl eg: Central govt/ Civil Service/ Govt Agency Local authority/ Local Educ Auth/schools- Universities Health Authority / NHS hospitals / NHS Trusts/ GP surgeries Police / Armed forces*
- 4 *Charity/voluntary sector* Including, for example, charitable companies, churches, trade unions
- ⁵ O Other [othersector]{open prompt= "please specify"}
- 8 O Self-employed
- 9 O Own your own business / company
- 999 O

9

sectorParent if headHouseholdPast in [1,2]

SINGLE CHOICE

W22W23W25W26

Which of the types of organisation did your \$parenttitle work for when you were 14?

- 1 O Private sector firm of company *including, for example, limited companies and PLCS*
- Nationalised industry or public corporation *including, for example, the Post Office and the BBC*
- O Other public sector employer *Incl eg: Central govt/ Civil Service/ Govt Agency Local authority/ Local Educ Auth/schools- Universities - Health Authority / NHS hospitals / NHS Trusts/ GP surgeries - Police / Armed forces*
- 4 *Charity/voluntary sector* Including, for example, charitable companies, churches, trade unions
- ⁵ O Other [othersector]{open prompt= "please specify"}
- 8 O Self-employed
- 9 O Own your own business / company
- 999 O 9

selfOccOrgSizeLast

selfOccOrgSizeLast- Show if selfOccSuperviseLast==1

 SINGLE
 W1W10W11W12W15W16W17W18W19W
 topu

 CHOICE
 20W21W25W26
 p

How many people worked for your employer at the place where you worked most recently?

- ¹ 0 1 to 24 employees
- ² 0 25 to 499 employees
- ³ o 500 or more employees
- 99 O Don't know

selfOccEmployeesLast

selfOccEmployeesLast- Show if selfOccStatusLast==0

 SINGLE
 W1W10W11W12W15W16W17W18W19W
 topu

 CHOICE
 20W21W25W26
 p

Did you work on your own or did you have employees?

• • I did not have employees

¹ O I had employees

99 O Don't know

selfNumEmployeesLast

Sh	IOW	lumEmployeesLast- v if DccEmployeesLast==1	SINGLE CHOICE	W1W10W11W12W15W16W17W18W19W 20W21W25W26W27W29	topu p
Но	w m	nany people did you employ at the p	lace you	worked?	
1	0	1 to 24 employees			
2	0	25 to 499 employees			
3	0	500 or more employees			
99 99	0	Don't know			

headHouseholdPast

he	ead	HouseholdPast W8W9W10W11W13topup W15W16W22W23W25W2
		SINGLE CHOICE W1 6
Th	inki	ng back to when you were about 14, who was the main wage earner in your household?
1	0	My father
2	0	My mother
3	0	Someone else
4	0	No one in my house worked
99 99	0	Don't know

parentOcc

parentOcc		OPEN TEXTBOX	W1	topup
What job did your pa	arent have? What was the name	or title of his job?		
cols	50			
dk	1			
rows	1			

parentOrg

parentOrg		OPEN TEXTBOX	W1	topup
What did the firm or	r organisation your parent worked at	when you were 14 mainly	make or do	?
cols	50			
dk	1			
rows	1			

parentOccStatus

pa	arei	ntOccStatus SINGLE (CHOICE	W1		topup
Wa	as yo	our parent an employee or self-employed/an independer	nt contractor?			
1	0	An employee				
0	0	Self-employed/an independent contractor				
99 99	0	Don't know				
		ntOccSupervise				
ра	arer	ntOccSupervise- Show if				
pa pa	arei arei		SINGLE f any other peop		W1	topup
pa pa	aren aren d yo	ntOccSupervise- Show if ntOccStatus==1 ur parent supervise or was he responsible for the work o			W1	topup
pa pa Dic	arei arei	ntOccSupervise- Show if ntOccStatus==1			W1	topup

parentOccOrgSize

parentOccOrgSize- Show if							
p	arei	ntOccSupervise==1	SINGLE CHOICE	W1	topup		
Ak	oout	how many people worked for your parent's employer at the	ne place where he wor	ked?			
1	0	1 to 24 employees					
2	0	25 to 499 employees					
3	0	500 or more employees					
99 99	0	Don't know					

parentOccEmployees

111		ntOccEmployees- Show if ntOccStatus==0			
-		ur parent work on his own or did he have employees?	SINGLE CHOICE	W1	topup
0	0	He did not have employees			
1	0	He had employees			
999 9	0	Don't know			

parentNumEmployees

pa	arei	ntNumEmployees- Show if ntOccEmployees==1 nany people did he employ at the place he wor	SINGLE CHOICE rked?	W1W8 W9	W10W11W13TopupW15 W16W25
1	0	1 to 24 employees			
2	0	25 to 499 employees			
3	0	500 or more employees			
99 99	0	Don't know			

payRise if workingStatus in [1, 2, 3]]

SINGLE CHOICE

W25

Thinking about your main job, have you had a pay rise in the last 12 months? Please don't include changes in pay that were due only to a change in the hours you worked

- ¹ O Yes
- ° o No
- 99 O Don't know

		iseAmount if payRise==1	SINGLE CHOICE	W25
1	0	Less than 2%		
2	0	Between 2% and 5%		
3	0	Between 6 and 10%		
4	0	Over 10%		
99 99	0	Don't know		

Demographics

RprivSchnew

RprivSchnew	N	IULTIPLE CHOICE	W1	W8w9W10W11 Topup
Did you ever go to a private, fee-paying pr *Please tick all that apply*	imary o	or secondary school in	Britain?	
privPrimSchlW1_W4W7W9_W12W14W1 5		Yes – primary or mic	ldle leve	I
privScndSchlW1_W4W7W9_W12W14W1 5		Yes – secondary leve	5	
neverPrivSchlW1_W4W7W9_W12W14W 15		No – I never went to private school	a	Exclude other punches
prvSchDKW1_W4W7W9_W12W14W15		Don't know		Exclude other punches

RprivSchnew

RprivSchnew		MULTIPLE CHOICE	W20W21W22W23W25W 26		
Did you ever go to a private, fee-paying primary or secondary school in Britain? *Please tick all that apply*					
privPrimSchl		Yes – primary or middle level			
privScndSchl		Yes – secondary level			
neverPrivSchl		No – I never went to a private school	e Exclude other punches		
prvSchDK		Don't know	Exclude other punches		

subjectHE

subjectHE- Show if eduChoice==1

SINGLE CHOICE

W8w9TopupW15W 16

W1

What subject area did you study in your most recent degree/diploma (at university etc) or what subject area are you studying now (if you are still studying)?

- 98 O I never attended higher education (university etc)
- ¹ O Engineering, Mathematics or Natural sciences
- ² O Humanities, social sciences, psychology or education
- ³ O Medicine
- ⁴ O Law
- ⁵ O Economics or business
- ⁷ O Other
- 99 O Don't know
- ⁹⁹ Skipped
- 99 Not Asked

subjectHECurrent

subjectHECurrent- Show if eduChoice==2

W8W9TopupW15W SINGLE CHOICE W1 16

You mentioned earlier that you are a full time university student, what subject area are you mainly studying?

- ¹ O Engineering, Mathematics or Natural sciences
- ² O Humanities, social sciences, psychology or education
- ³ O Medicine
- ⁴ O Law
- ⁵ O Economics or business
- ⁷ O Other
- 99 O Don't know

dependents

dependents Do you have day-to-day caring re *Please tick all that apply.*	MULTIPLE CHOICE W1 esponsibilities for any of the follow	W8W9W10W14Topup W19W20W21W22W23 W25W26W29 ing in your family?
preschoolChildrenInHousehold	Pre-school aged children	
schoolChildrenInHousehold	School aged children	
sickOrElderlyInHousehold	 Sick, disabled or elderly adult 	s
no Dependents In Household	None of the above	Exclude other punches

careDuty

Grid-check W1 W28

Do you have significant caring or financial responsibilities for any of the following? *Please tick all that apply.*

careDuty_1		Adult children or step-children, aged 18 and over
careDuty_2		Children or step-children, aged 17 and under
careDuty_3		Parents or grandparents
1 🗆	No – None	
2 🗆	Yes – caring responsibilities	
3 🗆	Yes – financial responsibilities	

marital

W21W25W26W27

What is your current marital or relationship status?

- ¹ O Married
- ² O In a civil partnership
- ³ Separated but still legally married or in a civil partnership
- ⁴ Living with a partner but neither married nor in a civil partnership
- ⁵ In a relationship, but not living together
- ⁶ O Single
- ⁷ O Divorced
 - Widowed

marriageLength if marital in [1,2,3,4,5]

How many years ago did you first start your relationship with your partner?

W21

- ^o O Less than a year ago
- ¹ 0 1-2 years ago
- ² 0 2-3 years ago
- ³ O 3-4 years ago
- ⁴ 0 4-5 years ago
- ⁵ O 5-6 years ago
- 6 0 6-7 years ago
- ⁷ O 7-8 years ago
- ⁸ 0 8-9 years ago
- ° 0 9-10 years ago
- $^{\scriptscriptstyle 10}~\circ~$ More than 10 years ago
- 9 o 9 Don't know 9
- 9

euRefPartner if marital in [1,2,3,4,5]

How did your partner vote in the EU referendum in 2016?

- ¹ O Leave
- ² O Remain
- ³ O They did not vote
- ⁴ They were not eligible to vote
- 9 o 9 Don't know 9
- 9

W21

vote2019Partner if marital in [1,2,3,4,5]

And how about in the 2019 UK General Election, do you know which party your partner voted for or did they not vote?

		·
1	0	Conservative
2	0	Labour
3	0	Liberal Democrat
4	0	if country==2> Scottish National Party (SNP)
5	0	if country==3> Plaid Cymru
12	0	Brexit Party/Reform UK
7	0	Green Party
6	0	United Kingdom Independence Party
9	0	Other
1 3	0	An independent candidate
9 9 9 8	0	They were not eligible to vote
9 9 9 9	0	Don't know

W21

speakWelsh

speakWelsh- Show if country==3	SINGLE CHOICE topup	W1W8W9W10W11W12W15W16W20 W21W22W23W25W26W27
Can you speak Welsh?		
² O Yes, fluently		
¹ O Yes, but not fluently		
° 0 No		
99 0 Don't know		

EU referendum vote intention

Note on the EU referendum questions:

During waves 7 and 8, respondents were asked which way they intended to vote in the EU referendum and then respondents who said don't know were asked a follow-up squeeze question. In wave 8 respondents were also asked about whether they had applied for a postal vote and whether they had voted with it.

euRefVote- Combines the squeezed and unsqueezed responses and postal votes where applicable

euRefVoteUnsqueeze- Just the unsqueezed responses (excluding postal votes)

euSqueeze- Just the squeezed responses

euRefVotePost- just the postal vote responses

euExpRef

euE	xpRef	SINGLE CHOICE	W7		
In this upcoming referendum on Britain's membership of the European Union, voters will be asked "Should the United Kingdom remain a member of the European Union or leave the European Union?" How do you think you will vote?					
1	0	To remain a member of the European Union			
2	0	To leave the European Union			
3	0	I would not vote			
9999	0	Don't know			

happyLeave

ha	happyLeave SINGLE CHOICE W7					
Но	How will you feel if Britain votes to leave the EU?					
1	0	Very unhappy				
2	0	Somewhat unhappy				
3	0	A little unhappy				
4	0	Indifferent				
5	0	A little happy				
6	0	Somewhat happy				
7	0	Very happy				
99 99	0	Don't know				

euRefTurnout

eı	ıRe	fTurnout	SINGLE CHOICE	W7	W9
		people don't vote in elections these days. I's membership of the European Union on		e in the referend	um on
5	0	Very likely that I would vote			
4	0	Fairly likely			
3	0	Neither likely nor unlikely			
2	0	Fairly unlikely			
1	0	Very unlikely that I would vote			
99	0	Don't know			

postalapply

ро	sta	lapply	SINGLE CHOICE	W8			
	It is possible to vote by post in the EU referendum that will be held on June 23 rd . Have you applied for a postal vote?						
θ	0	No					
1	0	Yes					
9 9 9	0	Don't know					

postalTurnout

postalTurnout if postalap And have you already voted (by	SINGLE CHOICE	W8
^θ Ο No		
[±] o Yes		
9 0 Don't know 9 9		

euRefVote

euRefVote	SINGLE CHOICE	W7	W8W9W10W11W12W13W14W15W16W 17W18W19			
If you do vote in the referendu you will vote? W7W8	m on Britain's	s men	nbership of the European Union, how do you think			
Which way did you vote in the EU referendum? W9						
If there was another referendu W10W11W12W13W14W15W1			hip, how do you think you would vote? 21W22W23			

- $^{\theta}$ O Remain in the EU
- [±] O Leave the EU
- 9 0 Don't know

euRefVote

euRe	efVote		W1W2W3W4W			
		SINGLE CHOICE	6			
If there was a referendum on Britain's membership of the European Union\$turnoutText, how do you think you would vote?						
° 0	Stay in the EU					
¹ O	Leave the EU					
² O	l would not vote					
99 99 O	Don't know					

euRefVoteAfter

eı	ıRe	efVote	W20 W21W22W23W24W25W26
		SINGLE CHOICE	W27W29
lf t	:her	e were another referendum on EU membership, how do	you think you would vote?
0	0	Rejoin the EU	
1	0	Stay out of the EU	
2	0	I would not vote	
99 99	0	Don't know	

happyEULeaveResultSc alePost

SINGLE CHOICE

How happy or sad are you that the United Kingdom has left the EU?

• o Extremely sad

- ¹⁰ O Extremely happy
- 99 99 O Don't know

euRefVotePost

	euRefVotePost if postalTurnout==1 Which way did you vote?		SINGLE CHOICE	W8
θ (0	Remain in the EU		
± (0	Leave the EU		
9 (9 9 9	0	Don't know		

euSqueeze

euSqueeze if euRefVote == 9999

SINGLE CHOICE

W8

W7

Are you leaning more towards one side or another in the EU Referendum?

- ° o Will not vote
- ¹ O Yes-Leave
- ² O Yes-Remain
- 99 99 O No-not decided

euRefInterest

eı	ıRe	fInterest	SINGLE	W7W8		
Нс	How interested are you in the EU referendum that will be held on June 23 rd ?					
4	0	Very interested				
3	0	Somewhat interested				
2	0	Not very interested				
1	0	Not at all interested				
99 99	0	Don't know				

euRefFinal

euRefFinal	l		W 8 W
	SINGLE	W7	9
[If the UK votes to leave the EU, do you think the referendum?	the decision will be final or might	there be	a second

- ¹ O The decision will be final
- ² O There might be a second referendum
- 99 99 O Don't know

MIIEU

	MIIEU	W 8
		W
	SINGLE W7	1
	SINGLE VV7	5
1	Nhat matters most to you when deciding how to vote in the EU referendum?	
	f there was another EU referendum, what would matter most to you when deciding ho W15)	w to vote?

- ¹ O Please write in
- 99 99 O Don't know

euMIISmall

Coded variable

W7W8

15 category coding of open-ended MIIEU responses

- 1 Immigration
- 2 O Economy
- 3 Foreign policy
- 4 British/English identity
- 5 Protection of rights
- 6 Sovereignty/EU bureaucracy
- 7 Cosmopolitanism
- 8 Campaign/outcome fairness
- 9 Social identity/partisanship
- 10 ^o EU integration/stability
- 11 ^O Family
- 12 ^O EU spending/regulations/cost
- 13 ^O Other stability or uncertainty
- 97 $^{\circ}$ No content to reason
- 98 ^O Other

EUMIICategory

Coded variable

W7W8

54 category coding of open-ended MIIEU responses

- 2 British identity
- 3 British influence in the world
- 4 bureaucracy
- 5 debt
- 6 democratic deficit
- 7 don't know
- 8 economic stability
- 9 economy general
- 10 economy personal
- 11 emotional
- 12 English identity
- 13 environment
- 14 equality
- 15 EU accountability
- 16 EU identity/cosmopolitan
- 17 EU spending
- 18 EU spending-neg
- 19 EU spending-pos

- 20 EU stability
- 21 family
- 22 fiscal
- 23 fishing
- 24 freedom of movement
- 25 further integration
- 27 general concerns
- 28 human rights
- 29 immigration
- 30 influence over EU
- 31 international cooperation
- 32 judicial
- 33 living standards
- 34 NHS
- 35 other
- 36 partisan-neg
- 37 partisan-pos
- 38 peace
- 39 red tape
- 40 refugees

- 41 scotland
- 42 security
- 43 social cohesion
- 44 social identity
- 45 sovereignty
- 46 trade
- 47 truth
- 48 turkey
- 49 uncertainty
- 50 unemployment
- 51 worker rights
- 54 election/campaign fairness
- 55 respecting result
- 56 EU reform
- 57 british greatness
- 58 stability in general

SecondRef

dealVnodeal			W 1
	SINGLE	W15	6
If there were a referendum where the options we EU without a deal, which would you vote for? W1	0	al or to	leave the

If there was a referendum where the options were the government's withdrawal deal or to leave the EU without a deal, what would you vote for? W16

- ¹ O The government's withdrawal deal
- ² O Leave without a deal
- ³ O I would not vote
- 99 O Don't know

dealVremain

SINGLE

W16W W15 17W18

If there were a referendum where the options were the government's withdrawal deal or remaining in the EU, which would you vote for? W15W17

If there was a referendum where the options were the government's withdrawal deal or remain in the EU, what would you vote for? W16

- ¹ O The government's withdrawal deal
- ² O Remain in the EU
- ³ O I would not vote
- 99 O Don't know

remainVnodeal

SINGLE W15 W16W17

If there were a referendum where the options were to leave the EU without a deal or remaining in the EU, which would you vote for? W15W17

If there was a referendum where the options were to leave the EU without a deal or remain in the EU, what would you vote for? W16

- ¹ O Leave without a deal
- ² O Remain in the EU
- ³ O I would not vote
- 99 O Don't know

partyIdEU

[partyIdEU if (partyId1 in [1,2,3,4,5,6,7,8,9] or partyIdSqueeze1 in [1,2,3,4,5,6,7,8,9])]{ SINGLE W7 W8 Do you think that other people who are close to \$partyPlural mainly want to remain in the EU or leave the EU?

- ¹ O Mainly leave
- ² O Mainly remain
- ³ Fairly evenly split
- 99 O Don't know

[partyIdEUretro if (partyId1 in [1,2,3,4,5,6,7,8,9] or partyldSqueeze1 in [1,2,3,4,5,6,7,8,9])] W9 SINGLE How do you think that other people who are close to \$partyPlural voted in the referendum? 1 Mainly leave 0 2 Mainly remain 0 3 Fairly evenly split 99 99 Don't know euRefExpectation euRefExpectation SCALE W7 W8 How likely do you think it is that the UK will vote to leave the EU? 0 O UK will definitely vote to remain in the EU

- $_{0}^{10}$ O UK will definitely vote to leave the EU
- 99 O Don't know

Ethnocentrism

ethnoGrid

ethnoGrid	DYNAMIC GRID or disagree with the following statements?	W9 W1 W7 0	
	ndomize		
ROWS ethno1	Britain has a lot to learn from other co	untries in running its affairs	
ethno2	l would rather be a citizen of Britain th the world	-	
ethno3	There are some things about Britain today that make me ashamed to be British		
ethno4	People in Britain are too ready to critic	ise their country	
ethno5	The world would be a better place if pe were more like the British	eople from other countries	
ethno6	l am often less proud of Britain than I v	would like to be	

COLUMNS

- ¹ O Strongly disagree
- ² O Disagree
- ³ O Neither agree nor disagree
- ⁴ O Agree
- ^₅ o Strongly agree
- 99 99 O Don't know

Change preferences

prefChangeGrid

pr	efC	hangeGrid	YNAMIC GRID	W7	W10W11W2 W27
Но	wm	uch do you agree or disag	ee with the following statements?		
owc	orde	r randomize			
ROW					
rac	dical		We need to fundamentally change the way society works in Britain		
harkBack			Things in Britain were better in the past	t	
1	JMN 0	IS Strongly disagree			
2	0	Disagree			
3		-			
	0	Neither agree nor disagre	e		
4	0	Agree			
5	0	Strongly agree			
99 99	0	Don't know			

Referendum leader likes

euLeaderLike

euLeaderLike

DYNAMIC GRID

W7W8W9W11W13 W15W19

How much do you like or dislike each of the following political figures?

How much do you like or dislike each of the following political figures? *If you haven't heard of the politician choose don't know*

roworder ROWS	randomize	
likeJohnson		Boris Johnson W7W8W9W13W14W15W17W18W19
LikeGove		Michael Gove (in partyleaderlike grid in W9) W7W8W9W14
LikeOsborne		George Osborne W7W8W9
LikeAlanJohnson		Alan Johnson W7W8
likeMogg		Jacob Rees-Mogg W14W15
likeHunt		Jeremy Hunt W14
likeJavid		Sajid Javid W14
likeUmunna		Chuka Umunna W15
likeBerger		Luciana Berger W15
likeSoubry		Anna Soubry W15
likeStarmer		Kier Starmer W19
likeLongBailey		Rebecca Long-Bailey W19
likeRayner		Angela Rayner W19
likePhillips		Jess Phillips W19
likeDavey		Ed Davey W19
likeMoran		Layla Moran W19

COLUMNS

0	0	0 Strongly dislike
1	0	1
2	0	2
3	0	3
4	0	4
5	0	5
6	0	6
7	0	7
8	0	8
9	0	9
10	0	10 Strongly like
99 99	0	Don't know

Best Prime Minister

bestPm

bestPM			SINGLE	W7W8W10W11W12W17W 18
W	ho w	vould make the best Prime Minister?		
1	0	David Cameron W7W8 / Theresa May W10W11W12 /Boris Johnson W17W18 / Rishi Sunak W27W28		
2	0	Jeremy Corbyn / Keir Starmer W27W28		
3	0	Neither		
99 99	0	Don't know		

Police and Crime Commissioner elections

crimeLocal

crimeLocal

SINGLE

W7

Do you think that the level of crime **in your local area** is getting higher, getting lower or staying about the same?

- ¹ O Getting a lot lower
- ² O Getting a little lower
- ³ O Staying about the same
- ⁴ O Getting a little higher
- ⁵ O Getting a lot higher
- 99 O Don't know

pccTurnout

р	pccTurnout SINGLE CHOICE W8W21						
There were also Police and Crime Commissioner elections in your area. Did you vote in these elections?							
1	0	Yes, voted					
0	0	No, did not vote					

99 O Don't know

pccVote if gor!= 7 & gor!=11

GRID W7 W8W21

Elections for Police and Crime Commissioners are also taking place on May 5th. If you do vote in the *PCC elections*, which candidate for Police and Crime Commissioner will you vote for as your first and second choices?

Which candidate for Police and Crime Commissioner did you vote for as first and second choices? W21

ROWS	
pccVote1	First choice
pccVote2	Second choice

- • Will not vote
- O Did not state a preference W21
- ¹ O The Conservative candidate
- ² O The Labour candidate
- ³ O The Liberal Democrat candidate
- The Plaid Cymru candidate if country==3
- ⁶ O The UKIP candidate
- ⁷ O The Green candidate
- ¹² O The Reform UK candidate W21
- ° O Any other candidate
- ¹⁰ O Will not state a choice
- 99 O Don't know

Local elections

localTurnout

How likely is it that you will vote in the local elections on May 5th?	

- 5 O Very likely that I will vote
- ₄ O Fairly likely
- 3 O Neither likely nor unlikely
- 2 O Fairly unlikely
- 1 0 Very unlikely that I will vote
- 9999 O Don't know

localTurnoutRetro if localElection==1 and country in [1,4]

SINGLE

W21

Many areas of England held local and/or Mayoral elections on May 6th. Did you vote in your local election?

0	0	No, I did not vote
1	0	Yes, I voted
3	0	There wasn't a local election in my area
9999	0	Don't know

localElectionVote if localTurnoutRetro==1	SINGLE	W21
Which party did you vote for in the local election	ns?	

- ¹ O Conservative
- ² O Labour
- ³ O Liberal Democrat
- ⁴ Scottish National Party (SNP) if country==2
- ⁵ O Plaid Cymru if country==3
- ⁶ United Kingdom Independence Party (UKIP)
- ⁷ O Green Party
- ⁹ O Other (please specify)
- ¹² O Reform UK
- 9999 O Don't know

[localVote if localElection==1 and localTurnout!=111]

SINGLE

W7

And if you do vote in the *local elections*, which party will you vote for?

- • I will not vote
- ¹ O Conservative
- ² O Labour
- ³ O Liberal Democrat
- O United Kingdom Independence Party (UKIP)
- ⁷ O Green Party
- ⁹ O Other (please specify)
- 9999 O Don't know

Devolved elections

welshTurnout

welshTurnout if country == 3

How likely is it that you will vote in the Welsh Assembly elections on May 5th?

- 5 O Very likely that I will vote
- 4 O Fairly likely
- 3 O Neither likely nor unlikely
- 2 O Fairly unlikely
- 1 0 Very unlikely that I will vote
- 9999 O Don't know

welshTurnout if country == 3

SINGLE W21

SINGLE

W7W8W21

Many people have told us that they didn't manage to vote in the election for the Senedd (Welsh Parliament). How about you, did you manage to vote in the election?

- 1 O Yes, voted
- • No, did note vote
- 9999 O Don't know

scotTurnout

scotTurnout if country == 2

SINGLE

W7W8

How likely is it that you will vote in the Scottish Parliament elections on May 5th?

- 5 O Very likely that I will vote
- ₄ O Fairly likely
- 3 O Neither likely nor unlikely
- 2 O Fairly unlikely
- 1 0 Very unlikely that I will vote
- 9999 O Don't know

scotTurnout if country == 2

SINGLE W21

Talking to people about the election to the Scottish Parliament on 6th May, we have found that a lot of people *didn't* manage to vote. How about you, did you manage to vote in the Scottish Parliament election?

- 1 O Yes, voted
- • No, did note vote
- 9999 O Don't know

londonTurnout

IondonTurnout SINGLE W7W8				W7W8
How likely is it that you will vote in the London Mayoral and Assembly elections on May 5th?				
5	0	Very likely that I will vote		
4	0	Fairly likely		

- 3 O Neither likely nor unlikely
- 2 O Fairly unlikely
- 1 0 Very unlikely that I will vote
- 9999 O Don't know

londonTurnout

SINGLE W21W26

Talking to people about the London elections on the 6th May, we have found that a lot of people *didn't* manage to vote. Did you vote in the London elections? (W21)

Talking to people about the London elections on the 2nd May, we have found that a lot of people *didn't* manage to vote. Did you vote in the London elections? (W26)

- 1 O Yes, voted
- 2 O No, did not vote
- 3 0 I don't live in London
- 9999 O Don't know

londonMayorVote	RANK	W7W8W21
London Mayoral Election?: (W7) If you do vote, which candidates London Mayoral Election?: (W8)	will you choose for your first and seco will you choose for your first and seco e for your first and second preference	nd preference in the
ROWS	First choice	

londonFirst W7	First choice
londonSecond W7	Second choice
londonFirstPost W8	First choice
londonSecondPost W8	Second choice
londonFirstChoice W21	First choice
londonSecondChoice W21	Second choice

- ¹ O Zac Goldsmith (Conservative) W7W8
- ¹ O Shaun Bailey (Conservative) W21
- ² Sadiq Khan (Labour) W7W8W21
- ³ O Caroline Pidgeon (Liberal Democrat) W7W8
- ³ O Luisa Porritt (Liberal Democrat) W21
- ⁶ Peter Whittle (UKIP) W7W8
- ⁷ O Sian Berry (Green Party) W7W8W21
- ⁸ O George Galloway (Respect) W7W8
- ⁹ Any other candidate W7W8
- ° O Other W21
- ¹¹¹ O Will not vote W7W8
- ²²² O Will not choose a candidate W7W8
- ⁹⁹⁹⁹ O Don't know W7W8

londonAssemblyConstituency

[londonAssemblyConstituency]

SINGLE W7W8W21W26

In the London Assembly Election you will receive two ballots papers: a constituency member ballot and an assembly-wide ballot. If you do vote, which party's candidate will you vote for to be your Assembly *constituency* Member? W7W8

In the London Assembly Election you received two ballots papers: a constituency member ballot and an assembly-wide ballot. Which party's candidate did you vote for to be your Assembly *constituency* Member? W21W26

0 0 I will not vote W7W8 0 Did not state a preference W21 0 1 The Conservative candidate 0 2 0 The Labour candidate 3 The Liberal Democrat candidate 0 6 The UKIP candidate W7W8 0 7 The Green candidate 0 9 0 Any other candidate Don't know 9999 0

londonAssemblyWide

[londonAssemblyWide]

SINGLE W7W8W21W26

And which party or independent candidate will you vote for to be your *Assembly-wide* member? W7W8

And which party's candidate did you vote for to be your Assembly-wide member? W21W26

- **0** I will not vote W7W8
- **0** Did not state a preference W21
- **1** o Conservative
- 2 O Labour
- **3** O Liberal Democrat
- 6 o UKIP W7W8
- 7 o Green
- 12 O Reform UK
- 9 Any other party or candidate
- 9999 O Don't know

Immigration

immigGrid

immigGrid

W8W9W10W11W12W13W14W15W16W 17W20W21W22W23W25W26W27W28W GRID W7

Some people think that the UK should allow *many more* immigrants to come to the UK to live and others think that the UK should allow *many fewer* immigrants. Where would you place yourself and the parties on this scale?

ROWS	
immigself	Yourself
immigCon	Conservative
immigLab	Labour
immigLD	Liberal Democrats
immigSNP	SNP (if country==2)
immigPC	Plaid (if country==3)
immigUKIP	UKIP (not W20 onwards)
immigGreen	Greens
immigTIG	The Independent Group W15W16
immigBrexit	The Brexit Party/Reform UK W15W16W17W20W21W22W 23W25W27

0	0	0 Many fewer
1	0	1
2	0	2
3	0	3
4	0	4
5	0	5
6	0	6
7	0	7
8	0	8
9	0	9
10	0	10 Many more
99 99	0	Don't know

Types of immigrants

immigTypes

immigTypes

GRID

W8W13W20W W7 25W26

Do you think that Britain should allow more or fewer of the following kinds of people to come and live in Britain?

ROWS

AsylumMore	Asylum Seekers
euMore	Workers from other EU countries
noneuMore	Workers from outside the EU
studentsMore	Foreign students
familiesMore	Families of people who already live here

0	0	0 Many fewer
1	0	1
2	0	2
3	0	3
4	0	4
5	0	5
6	0	6
7	0	7
8	0	8
9	0	9
10	0	10 Many more
99 99	0	Don't know

EU attitudes

betterDealEU

betterDealEU

SINGLE

W7 W8

[betterDealEU]{single} If Britain chooses to remain in the EU, do you think Britain will have a better or worse deal as a result of recent government negotiations over Britain's relationship with the EU?

- • I don't know what was negotiated
- ¹ O Much worse
- ² O Worse
- ³ O Slightly worse
- ⁴ O About the same
- ⁵ O Slightly better
- 6 O Better
- ⁷ O Much better
- ⁹⁹₉₉ O No-no decided

childBenefitsRepatriate

childBenefitsRepatriate

SINGLE

W7 W8

[childBenefitsRepatriate] Should EU citizens who work in Britain be allowed to claim child-benefits for their children who live elsewhere?

- ¹ O Yes, the same amount as UK citizens
- Yes, but pegged to the cost of living where their children live
- ³ O No, not at any level
- 99 O Don't know

benefitsToMigrants

benefitsToMigrants	SINGLE	W7	W8
[benefitsToMigrants] Thinking of people coming should obtain the same rights to social benefits	~	,	ney

- ¹ O Immediately on arrival
- ² O After living in Great Britain for a year, whether or not they have worked
- ³ O After they have worked and paid taxes for at least four years
- ⁴ O Only after they become a British citizen
- ⁵ O They should never get the same rights
- 99 O Don't know

ukCooperatePref

ukCooperatePre f Is this good or bad for Britain:	DYNAMIC GRID	W8W10W1 W7 5
roworder random	ize	
ROWS		
ukCoopTrade	Free trade with Europe	
ukCoopWorkers	Europe-wide rules for worker protection W7	'W8W15
ukCoopCAP	A Common European Agricultural Policy (far W7W8W10	ming subsidies)
ukCoopMovement	Allowing the free movement of workers with	nin Europe W7W8W15
ukCoopEuro	Joining a single European currency I am ofte than I would like to be W7W8	n less proud of Britain

C

OLL	JMN	S
1	0	Good for Britain
2	0	Neither good nor bad for Britain
3	0	Bad for Britain
99 99	0	Don't know

effectsEU1

effectsEU1

DYNAMIC GRID

W7W8W10W11W13W14W15W 16

Do you think the following would be higher, lower or about the same if the UK leaves the European Union?

Do you think the following will be higher, lower or about the same after the UK leaves the European Union? W15W16W17

roworder randomize

ROWS

effectsEUUnemployment	Unemployment
effectsEUTrade	International trade
effectsEUImmigration	Immigration to the UK
effectsEUTerror	The risk of terrorism
euLeaveVoice	Britain's influence in the world

- ¹ O Much lower
- ² O Lower
- ³ O About the same
- ^₄ O Higher
- ^₅ O Much higher
- 99 O Don't know

effectsEU2

effectsEU2 W8W10W11W13W14W15W16W **DYNAMIC GRID** W7 17 Do you think the following would be better, worse or about the same if the UK leaves the European Union? Do you think the following will be better, worse or about the same after the UK leaves the European Union? W15W16W17 roworder randomize ROWS effectsEUWorkers Working conditions for British workers effectsEUEcon The general economic situation in the UK

My personal financial situation

W11W13W15W16W17

W11W13W15W16W17

The general economic situation in Scotland

The NHS

effectsEUEconWales if country==3 The general economic situation in Wales

COLUMNS

¹ O Much worse

effectsEUFinance

effectsEUEconScot if country==2

effectsEUNHS

- ² O Worse
- ³ O About the same
- ^₄ o Better
- ^₅ O Much better
- 99 o Don't know

effectsEU3

effectsEU3	NAMIC GRID	W7	W8W10W11W13W14W15W16W 17
If the UK *leaves* the Euro	ppean Union, how much	n more likely is it t	hat
As a result of the UK *leavi	ng* the European Unio	n, how much mor	e likely is it that W15W16W17
roworder rand	omize		
ROWS			
euLeaveBigBusiness	Big companies	would leave the U	JK
euLeaveScotIndep	Scotland would	leave the UK	
UKsovereigntyPost	The UK parliam	nent will have mor	re power

- ¹ O Much less likely
- ² O Less likely
- ³ O About as likely
- 4 O More likely
- ⁵ O Much more likely
- 99 O Don't know

	enectisede	DYNAMIC	GRID	W21W22W23
	Do you think the follo European Union*?	owing would	be better, worse or about the same	e *if Britain had remained in the
r	oworder	randomize		
R	OWS			
	effectsRemainTrade		International trade (W21)	
	effectsRemainEcon		The general economic situation ir	n the UK (W21W22W23)
	effectsRemainFinance	е	My personal financial situation (W	V21W22W23)

effectsRemainVaccine Vaccine distribution in the UK (W21)

COLUMNS

¹ O Much worse

effectsEU2

- ² O Worse
- ³ O About the same
- ⁴ o Better
- ^₅ O Much better
- 99 99 O Don't know

D	ο γοι	tsEU3 u think the follo ean Union*?	DYNAMI		lower or abou	W21 t the same *if Bi	ritain had rema	ined in the
row	vorde	r	randomize	2				
RO\ e ⁻		sRemainCovid	Deaths	COVID-19 d	eaths in the U	К		
COL	UM	NS						
1	0	Much lower						
2	0	Lower						
3	0	About the sa	me					

- ⁴ o Higher
- ⁵ o Much higher
- 99 99 O Don't know

dealGoodBad

W15W16W17

W15W16

Do you think the deal the British government negotiated with the EU is good or bad for Britain?

COLUMNS

99 99	0	Don't know
5	0	Very good
4	0	Good
3	0	Neither good nor bad
2	0	Bad
1	0	Very bad

leaveHandle

How well do you think the process of leaving the EU is going?

- ¹ O Very badly
- ² O Badly
- ³ O Neither well nor badly
- ⁴ o Well
- ⁵ o Very well
- 99 O Don't know

leaveResponsibl

W15W16

Who do you think is responsible for the process of leaving the EU going \$leavingratingtext? *Tick all that apply*

COLUMNS

е

99 99	0		Don't know
11 1	0	leaveResponsible_111	None of these
8	0	leaveResponsible_8	Other
7	0	leaveResponsible_7	Parliament as a whole
6	0	leaveResponsible_6	The European Union (EU)
5	0	leaveResponsible_5	The Democratic Unionist Party (DUP)
4	0	leaveResponsible_4	Labour party MPs
3	0	leaveResponsible_3	Jeremy Corbyn
2	0	leaveResponsible_2	Conservative party MPs
1	0	leaveResponsible_1	Theresa May

noDealProspects	GRID	W15W16W 19
Would leaving the EU **without agreein	g a deal** be good or bad for Britain?	
shortTermNoDeal	Over the next six months	
longTermNoDeal	Over the next 10 years	

С

COLL	JMN	S
0	0	0- Extremely bad
1	0	1
2	0	2
3	0	3
4	0	4
5	0	5
6	0	6
7	0	7
8	0	8
9	0	9
10	0	10 – Extremely good
99 99	0	Don't know

m	рΒι	exitView	SINGLE	W11W12W15	W16W17W18
Th	inkir	ng about your local MP, do you th	ink they support or oppose Brex	it?	
COLI	JMN	IS			
1	0	Strongly oppose			
2	0	Oppose			
3	0	Neither support nor oppose			
4	0	Support			
5	0	Strongly support			
99 99	0	Don't know			

delayOrNoDeal

SINGLE

W15

As you may be aware, the government has had difficulty getting its Brexit deal through parliament. What do you think the government should do if these are the available options?

- ¹ O Leave with no deal
- ² O Delay Brexit until parliament can agree a deal
- 99 99 O Don't know

certaintyEUEffect

certaintyEUEffe t				
	D	YNAMIC GRID	W7	W8
How sure are you at	out what wo	uld happen to the UK if it left the E	U or if it remained i	n the EU?
roworder	randomize			
ROWS				
certaintyUKLeave		If the UK **leaves** the EU		
certaintyUKRemain		If the UK **remains** in the EU		
COLUMNS				

- ¹ O Very unsure
- ² O Quite unsure
- ³ O Quite sure
- ⁴ O Very sure
- 99 99 O Don't know

groupsSupportEU

groupsSupportE			
U	DYNAMIC GRID	W7	W8
Which side in the referendum	do you think these groups support?		

roworder	randomize	
ROWS		
businessSupport		Business and industry
tuSupport		Trade unions
labSupport		Labour MPs
conSupport		Conservative MPs
ldSupport		Liberal Democrat MPs
snpSupport		Show if country==2 SNP MPs
plaidSupport		Show if country==3 Plaid Cymru MPs
parliamentSupport		Parliament as a whole
cabinetSupport		The Cabinet

- ¹ O Mainly remain
- ² O Fairly evenly divided
- ³ O Mainly leave
- 99 0 Don't know

fairShare

fairShare		NAMIC GRID	W7 W8
Would you say that e	each of these o	countries gets more or less than its	fair share of EU spending?
roworder	randomize		
ROWS			
franceFairShare		France	
britainFairShare		Britain	
germanyFairShare		Germany	

- ¹ O Much *less* than its fair share
- ² O A little *less* than its fair share
- ³ O About its fair share
- ⁴ O A little *more* than its fair share
- ⁵ O Much *more* than its fair share
- 99 99 O Don't know

euRetro

euRetro How much do you ag	_	YNAMIC GRID ee that the EU has	W7 W8
roworder ROWS	randomize		
euPreventWar		Helped to prevent war in Europe	
euUKRich		Made Britain more prosperous	
euCloser		Brought people from different EU countries clos	ser together
UKsovereignty		Undermined the powers of the UK Parliament	

0,	
euRedTape	Created more red tape for business
euMemberJoin	Allowed too many countries to join.

ULUIVINS					
1	0	Strongly disagree			
2	0	Disagree			
3	0	Neither agree nor disagree			
4	0	Agree			
5	0	Strongly agree			
99 99	0	Don't know			

turkey

tu	turkey SCALE W7 W8						
W	Would the EU be better or worse if it allowed Turkey to join as a member state?						
5	0	Much better					
4	0	Better					
3	0	About the same					
2	0	Worse					
1	0	Much worse					
99 99	0	Don't know					

euAgreeDisagree

³ O Neither agree nor disagree

₄ o Agree

Strongly agree

99 99 O Don't know

5

euAgreeDisagre						
е	DYNAMIC GRID	W7 W8				
How much do you agr	ree or disagree with the following statements?					
roworder	randomize					
ROWS						
euParlOverRide	The British Parliament should be a	able to override all EU laws				
euLawsLevel	Some laws are better made at the	Some laws are better made at the European level				
echr	European courts should be able to rights cases in Britain W15	o make decisions about human				
cancelBrexit	Parliament should cancel Brexit w W15W16W17	vithout a second referendum				
COLUMNS						
¹ O Strongly disag	şree					
² O Disagree						

likelyBrexit

SINGLE

W19

How likely do you think it is it that Brexit will happen within the next 12 months?

COLUMNS

Very unlikely
 Fairly unlikely
 Neither likely nor unlikely
 Fairly likely
 Fairly likely
 Overy likely
 Don't know

socialIdentityGlobal

	social Identity Global		GRID	W7	W8W9W10W 15W19
	How much do you have in commo Europe)?	on with the following grou	ps (apart fron	n wha	at they think about
R	OWS				
	socialidentityGlobalLeave	People who want to leave	ve the EU		
	socialidentityGlobalRemain	People who want to rem	ain in the EU		

0	0	0 Nothing in common
1	0	1
2	0	2
3	0	3
4	0	4
5	0	5
6	0	6
7	0	7
8	0	8
9	0	9
10	0	10 A great deal in common
99 99	0	Don't know

unicornGrid if getsNewPlayground==1 or country==2

DYNGRID

W15

Do you think it is possible that the EU would agree to a withdrawal deal that...

ROWS	
possibleTradeNI	Allows Britain to make its own trade deals with other countries AND keeps an open border between Northern Ireland and the rest of the UK
possibleImmigNI	Allows Britain to control immigration from EU countries AND keeps an open border between Northern Ireland and the rest of the UK
possibleMarketsImmig	Maintains Britain's free access to EU markets AND allows Britain to control immigration from EU countries
possible Markets Trade	Maintains Britain's level of access to EU markets AND allows Britain to make its own trade deals with other countries
possibleImmigTrade	Allows Britain to control immigration from EU countries AND allows Britain to make its own trade deals with other countries
possibleMarketsNI	Maintains Britain's free access to EU markets AND keeps an open border between Northern Ireland and the rest of the UK
COLUMNS	
o Not Possible	

- ¹ O Possible
- 99 O Don't know

nol	DealResults if getsNewPlayground==1 or		W
COL	ntry==2		1
		MULTIPLE	5
If B	ritain leaves the EU **without** a deal, which	of these do you think would happen?	*Tick all that

ROWS

apply*

noDealResults_1	British firms would keep their access to EU markets
noDealResults_2	The border between Northern Ireland and the rest of the UK would remain open
noDealResults_3	The border between Northern Ireland and Ireland would remain open
noDealResults_4	Britain would be able to make its own trade deals with other countries
noDealResults_5	Britain would still have to follow rules and regulations set by the EU
noDealResults_6	Britain would be able to control EU immigration
noDealResults_111	None of these
COLUMNS	
¹ o Yes	
² o No	

99 99 O Don't know

module freespeech order=randomize if getsNewPlayground==1 and country in [1,3]}

DYNGRID

Consider a person who believe that whites are racially superior to all other races. Do you think such a person should be allowed to . .

ROWS

freeSpeechRacistSpeech	Make a speech in your community
freeSpeechRacistElection	stand as a candidate in elections
freeSpeechRacistTV	give interviews on television to put their case
freeSpeechRacistTeach	teach 15 year olds in schools

- ¹ O Definitely Not
- ² O Probably Not
- ³ O Probably
- ^₄ O Definitely
- 99 O Don't know

nonDemocraticFreeSpeech		W	
		1	
	DYNGRID	5	
Consider a person who advocates doing away with elections and letting the military run the country. Do you think such a person people should be allowed to			
ROWS			

freeSpeechMi	lita

freeSpeechMilitarySpeech	Make a speech in your community
freeSpeechMilitaryElection	stand as a candidate in elections
freeSpeechMilitaryTV	give interviews on television to put their case
freeSpeechMilitaryTeach	teach 15 year olds in schools

COL		
1	0	Definitely Not
2	0	Probably Not
3	0	Probably
4	0	Definitely
99 99	0	Don't know

islamistFreeSpeech

DYNGRID W15

Consider a Muslim clergyman who preaches hatred of the West. Do you think such a person should be allowed to . .

ROWS

freeSpeechIslamistSpeech	Make a speech in your community
freeSpeechIslamistElection	stand as a candidate in elections
freeSpeechIslamistTV	give interviews on television to put their case
freeSpeechIslamistTeach	teach 15 year olds in schools

- ¹ O Definitely Not
- ² O Probably Not
- ³ O Probably
- ⁴ O Definitely
- 99 99 O Don't know

euScepticism

euScepticism	SINGLE	W7		
What do you think Britain's long-term policy towards EU membership should be?				
¹ O To leave the European Union				

- ² O To stay in the EU and try to reduce the EU's powers
- ³ O To leave things as they are
- To stay in the EU and try to increase the EU's powers
- To work for the formation of a single European government
- 99 O Don't know

euAgreeDisagree2

euAgreeDisagree 2 How much do you ag	C	OYNAMIC GRID ee with the following statements?	W7	W8W15W16 W25
roworder ROWS	randomize			
normEU		Most people I know will vote to remain in the E	urope	an Union W15
willOfPeople		Britain should leave the EU because that is what W15W16	t peop	ole voted for
euUndermineIdentity	,	Being a member of the European Union underm distinctive identity	nines	Britain's
britishPride		I feel proud to be British W15W16W17W25W27	7	

COL	COLUMNS					
1	0	Strongly disagree				
2	0	Disagree				
3	0	Neither agree nor disagree				
4	0	Agree				
5	0	Strongly agree				
99 99	0	Don't know				

EU referendum campaign

EUContactRemain

[EUContactRemain if partyContact2new.has_any([1,2,3,4,5,6,7,9])]{multip le}

MULTIPLE CHOICE

W7

And which (if any) of those parties contacted you to convince you to *remain* in the European Union? *Please tick all that apply.*

EUContactRemainCon	Conservative	
EUContactRemainLab	Labour	
EUContactRemainLD	Liberal Democrat	
EUContactRemainSNP	Scottish National Party (SNP)	2
EUContactRemainPC	Plaid Cymru	
EUContactRemainUKI P EUContactRemainGre en	United Kingdom Independence Party (UKIP) Green party	
EUContactRemainOth	Someone for another party (open [othContact])	
EUContactRemainNon e	None of these parties contacted me about remaining in the EU	
EUContactRemainDK	Don't know	

EUContactLeave

EUContactLeave if partyContact2new.has_any([1,2,3,4,5,6,7,9])]{multip le} }

MULTIPLE CHOICE

W7W8

And which (if any) of those parties contacted you to try to convince you to *leave* the European Union? *Please tick all that apply.*

EUContactLeaveCon	Conservative	
EUContactLeaveLab	Labour	
EUContactLeaveLD	Liberal Democrat	
EUContactLeaveSNP	Scottish National Party (SNP)	2
EUContactLeavePC	Plaid Cymru	
EUContactLeaveUKIP	United Kingdom Independence Party (UKIP)	
EUContactLeaveGRN	Green party	
EUContactLeaveOtherPar ty	Someone for another party (open [othContact])	
EUContactLeaveNone	None of these parties contacted me about remaining in the EU	
EUContactLeaveDK	Don't know	

leaveTone

le	ave	Tone	GRID	W7 W8		
Do	ο γοι	I think that the **leave** campaign has focused more on fear	or hope?			
COLU	COLUMNS					
1	0	1 Fear				
2	0	2				
3	0	3				
4	0	4				
5	0	5 Норе				
99 99	0	Don't know				

remainTone

		inTone	GRID r or hope?	W7 W8
COL	UMN	IS		
1	0	1 Fear		
2	0	2		
3	0	3		
4	0	4		
5	0	5 Норе		
99 99	0	Don't know		

happyEULeave

happyEULeave	SCALE	W9	W10W11W13W14W 17
How happy or how disappointed are you that the UK vote	d to leave the	EU?	
How happy or sad would you be if the United Kingdom lef	t the EU? W17		

Max	10 - Extremely happy
Min	0 – Extremely disappointed / sad (W17)
dk	9999

csplEURef

expectGoodConductEURef	SCALE	W7W10W11W 15
How fairly do you expect the EU referendum to be	e conducted?	
If there was another EU referendum, how fairly de	o you expect it would	d be conducted? W15

Max	5 - Conducted unfairly
Min	1 – Conducted fairly
dk	9999

csplEURef

Нс	ow fa	airly do you th	ink the EU referendum was conducted?		
Max			5 - Conducted unfairly		
Min dk			1 – Conducted fairly 9999		
		elEU		GLE CHOICE	W9
			SING o another European country during the previ		W9
	ive y				W9
На	ive y	ou travelled t			W9

partyLeaderLike

partyLeaderLike	2		GRID	
How much do you lil	ke or dislike each of t	he following party le	aders?	
roworder	randomize			
ROWS				
likeJarvis		Dan Jarvis	W9	
likeWatson		Tom Watson	W9	
likeMcDonnell		John McDonnell		W9
likeDavis		David Davis		W13
likeRudd		Amber Rudd		W13W14

0	0	0- Strongly dislike
1	0	1
2	0	2
3	0	3
4	0	4
5	0	5
6	0	6
7	0	7
8	0	8
9	0	9
10	0	10 – Strongly like
99 99	0	Don't know
	•	

partyLeaderLike

leaderLikeScot country==2 And how much do y		GR ch of the following party I	
roworder	randomize		
ROWS			
likeDavidson		Ruth Davidson	W14
likeLeonard		Richard Leonard	W14
likeHarvie		Patrick Harvie	W14 W23 W25W26W27W28W29
likeSlater		Lorna Slater	W23 W25W26W27W28W29
likeRennie		Willie Rennie	W14

0	0	0- Strongly dislike			
1	0	1			
2	0	2			
3	0	3			
4	0	4			
5	0	5			
6	0	6			
7	0	7			
8	0	8			
9	0	9			
10	0	10 – Strongly like			
99 99	0	Don't know			
ne	negotiationSpecifics				

	negotiationSpecifics	MULTIPLE	W10W11W13W3 W9	14W 15
	When Britain negotiates leaving terms wit unrestricted access to EU markets for Brit		e UK government to get	
0	ptions			
	negotiationSpecifics_1	It will require us to continue pay	ying money to the EU	
	negotiationSpecifics_2	It will require accepting free mo EU countries	ovement of labour with	
	negotiationSpecifics_3	It will require accepting EU regulations about		
	negotiationSpecifics_3	single market		
	negotiationSpecifics_none	It won't require any of these		

Responses

99 99	0	Don't know
1	0	Yes
0	0	No

passports

passports	MULTIPLE	W9			
Do you hold a current passport? Options	please tick all that apply				
passportUK	Yes, a UK passport	Yes, a UK passport			
passportOther	Yes, a passport from another county	Yes, a passport from another county			
passportExpired	No, I do not have a current passport but I have had one in the past				
passportNever	No, I have never had a passport				
Responses					
0 0 No					
1 o Yes					
99 o Don't know					

blameLeave

blameLeave Show if euRefVote==0

MULTIPLE CHOICE W9

Which of the following people and parties (if any) do you think are to blame for Britain voting to leave the EU? *Tick all that apply*

blameLeave_2	The Conservatives	
blameLeave_3	Jeremy Corbyn	
blameLeave_4	Labour	
blameLeave_5	Nigel Farage	
blameLeave_6	UKIP	
blameLeave_7	The SNP	
blameLeave_8	Boris Johnson	
blameLeave_12	None of these	Exclude other punches
	Don't know	Exclude other punches

creditLeave

creditLeave Show if euRefVote==1

MULTIPLE CHOICE

W9

Which of the following people and parties (if any) do you think deserve credit for Britain voting to leave the EU? *Tick all that apply*

creditLeave_1	David Cameron
creditLeave_2	The Conservatives
creditLeave_3	Jeremy Corbyn
creditLeave_4	Labour
creditLeave_5	Nigel Farage
creditLeave_6	UKIP
creditLeave_7	The SNP

creditLeave_8	Boris Johnson	
creditLeave_12	 None of these 	Exclude other punches
	 Don't know 	Exclude other punches

Corbyn predictors

corbynPredictors

corbynPredict s		YNAMIC GRID	W7	W8W10W11W 13
How much do you	agree or disagr	ee with the following statements?		
roworder	randomize			
ROWS				
prefTradeoff		The party I support shouldn't compromise on more votes	its va	lues just to get
la a l' a fT un al a a ff			4 la a a	atal, an also to

beliefTradeoff	Parties are more likely to win elections when they stick to their
	principles

- ¹ O Strongly disagree
- ² O Disagree
- ³ O Neither agree nor disagree
- ⁴ o Agree
- ^₅ O Strongly agree
- 99 99 O Don't know

Active open mindedness

activeOpenMinded

activeOpenMinded	GRID	W7	
Do you agree or disagree with the following statements?			

ROWS	
aom1	Allowing oneself to be convinced by an opposing argument is a sign of good character
aom2	People should take into consideration evidence that goes against their beliefs
aom3	People should revise their beliefs in response to new information or evidence
aom4	Changing your mind is a sign of weakness
aom5	Intuition is the best guide in making decisions
aom6	It is important to persevere in your beliefs even when evidence is brought to bear against them
	One should disregard evidence that conflicts with one's established beliefs
aom7	

COLUMNS

- ¹ O Strongly disagree
- ² O Disagree
- ³ O Neither agree nor disagree
- ⁴ o Agree
- ^₅ O Strongly agree
- 99 99 O Don't know

genElecTurnoutRetro

genElecTurnoutRetro

SINGLE CHOICE W6W13W19W29

[genElecTurnoutRetro]{single} Thinking back to the last UK General Election on May 7th 2015, a lot of people didn't manage to vote. How about you – did you manage to vote in the General Election in 2015?

Talking to people about the General Election on December 12th, we have found that a lot of people didn't manage to vote. How about you? Did you manage to vote in the General Election? W19

Talking to people about the General Election on July 4th, we have found that a lot of people didn't manage to vote. How about you? Did you manage to vote in the General Election? W29

- ¹ O Yes, voted
- ² O No, did not vote
- 99 O Don't know

genElectionVoteRetro

ge	generalElectionVoteRetro if genElecTurnoutRetro==1 SINGLE CHOICE Which party did you vote for?				
1	0	Conservative			
2	0	Labour			
3	0	Liberal Democrat			
4	0	Scottish National Party (SNP)	Show if country==2		
5	0	Plaid Cymru	Show if country==3		
6	0	United Kingdom Independence Party	y (UKIP)		
7	0	Green Party			
11	0	The Independent Group W15			
8	0	Other (please specify)			
12	0	Brexit Party/Reform UK W19			
13	0	An independent candidate W19			

9999 o Don't know

generalElectionVoteNonVoter if genElecTurnoutRetro in [2,99]

SINGLE CHOICE

W19W29

Which party would you have voted for if you had voted?

1	0	Conservative	
2	0	Labour	
3	0	Liberal Democrat	
4	0	Scottish National Party (SNP)	Show if country==2
5	0	Plaid Cymru	Show if country==3
7	0	Green Party	
8	0	Other (please specify)	
12	0	Brexit Party/Reform UK	
13	0	An independent candidate	
9999	0	Don't know	

2017 vote recall

genElecTurnoutRetro2017

genElecTurnoutRetro if getsHuddy==1	SINGLE CHOICE	W18
Thinking back to the 2017 General Election on Ju about you? Did you manage to vote in the Gene		vote. How
¹ o Yes, voted		

- ² O No, did not vote
- 99 99 O Don't know

genElectionVoteRetro

	generalElectionVoteRetro2017 if genElecTurnoutRetro2017==1 SINGLE CHOICE W18				
Whi	ich pa	arty did you vote for in the 2017 Gene	ral Election?		
1	0	Conservative			
2	0	Labour			
3	0	Liberal Democrat			
4	0	Scottish National Party (SNP)	Show if country==2		
5	0	Plaid Cymru	Show if country==3		
6	0	United Kingdom Independence Party	y (UKIP)		
7	0	Green Party			
8	0	Other (please specify)			
9999	0	Don't know			

University

anyUni	SINGLE CHOICE	W7	W9W10W11W12W13W14W15W16W19W 20W21W22W23W25W26W27W29
Have you ever attended a University	or other higher	educa	tion institution?

- No, I have never attended higher education
- ¹ Yes, I am currently enrolled in higher education
- ² Yes, but I didn't complete higher education
- ³ Yes, I graduated from higher education
- 99 O Don't know

CSPL

cspl1

cspl1

SCALE W7

How often do you think politicians do special favours for people and organisations who give very large contributions to their party?

4	0	Very often
3	0	Sometimes
2	0	Rarely
1	0	Never
9999	0	Don't know

cspl2

CS	pl2		SINGLE CHOICE	W7
W	hen	politicians do special favours for c	contributors, do you think that this is:	
4	0	Completely acceptable		
3	0	Usually acceptable		
2	0	Rarely acceptable		
1	0	Never acceptable		
99 99	0	Don't know		

cspl3

_				
	pl3		SINGLE CHOICE	W7
W	hat l	legal limit, if any, should be placed	on donations to a political party?	
0	0	No limit at all		
1	0	£7,500		
2	0	£20,000		
3	0	£50,000		
4	0	£100,000		
5	0	£500,000		
99 99	0	Don't know		

cspl4

CS	pl4	SINGLE CHOICE W7			
	How often do you think Members of Parliament decide what to do based on what their financial donors want, rather than on what they really believe:				
4	0	Very often			
3	0	Sometimes			
2	0	Rarely			
1	0	Never			
99 99	0	Don't know			

csplRank

CS	plR	ank	RANK	W7
		-	s for people to make very large donations (sa nmon (first) to least common (last)	y in excess of £100,000)
rowo	orde	randomize		
ROW	VS			
Th	ley b	elieve in what that party s	ands for	
Th	iey h	ope to have more access t	and influence over that party	
Th	iey h	ope to be given some favo	urs or special treatment	
COLI	UMN	S		
1	0	Ranked first		
2	0	Ranked second		

³ O Ranked third

cspl5

csp	ol5		SINGLE CHOICE	W7
Hov	v imp	ortant is the issue of how political parties ar	e funded in the UK?	
4	0	Of great importance		
3	0	Of some importance		
2	0	Of little importance		
1	0	Of no importance at all		
9999	0	Don't know		

cspl6

CS	pl6	SINGLE CHOICE W7
An	id w	nat legal limit, if any, should be placed on donations to groups campaigning in referendums?
0	0	No limit at all
1	0	£7,500
2	0	£20,000
3	0	£50,000
4	0	£100,000
5	0	£500,000
99 99	0	Don't know

Authoritarianism

auth1

Please tell me which one you think is more important for a child to have:	auth	1		14/7	W10W11W14V
° Independence			SINGLE CHOICE	VV /	19
° Independence	Please	e tell me which one you think is	nore important for a child to have:		
	riedse	e ten me which one you think is			
o independence					
o independence					
	0	Independence			
• Respect for elders					
	0	Respect for elders			
¹⁹ O Don't know	9	Dop't know			

auth2

auth2	SINGLE CHOICE	W7 W10W11W19
Please tell me which one you think is more important for a child to have:		

- ¹ O Obedience
- ² O Self-reliance
- 99 99 O Don't know

auth3

auth3	SINGLE CHOICE	W7 W10W11
Please tell me which one you think is mor	e important for a child to have:	

- ¹ O To be considerate
- ² O To be well-behaved
- 99 99 O Don't know

auth4

auth4	SINGLE CHOICE	W7 W10W11W19
Please tell me which one you think is more	important for a child to have:	

- ¹ O Curiosity
- ² O Good manners
- 99 O Don't know

auth5

SINGLE CHOICE

W19

Please tell me which one you think is more important for a child to have:

- ¹ O Orderly
- ² O Imaginative
- 99 O Don't know

Competitiveness

competitiveness1

SINGLE CHOICE

W19

Which trait is more important for a child to be?

- ¹ O Kind
- ² O Tough
- 99 0 Don't know

competitiveness2	SINGLE CHOICE	W19
Which trait is more important for a child to be?		

- ¹ O Compromising
- ² O Aggressive
- 99 99 O Don't know

competitiveness3

SINGLE CHOICE

W19

Which trait is more important for a child to be?

- ¹ O Strong-willed
- ² O Good-natured
- 99 O Don't know

competitiveness4

SINGLE CHOICE

W19

Which trait is more important for a child to be?

- ¹ O Forceful
- ² O Empathetic
- 99 99 O Don't know

nfcGrid if getsTT==1

GRID

W21

How much do you agree or disagree with the following statements?

ROWS

nfc1	I would prefer complex to simple problems		
nfc2	I like to have the responsibility of handling a situation that requires a lot of thinking		
nfc3	Thinking is not my idea of fun		
nfc4	I would rather do something that requires little thought than something that is sure to challenge my thinking abilities		
nfc5	I really enjoy a task that involves coming up with new solutions to problems		
nfc6	I would prefer a task that is intellectual, difficult, and important to one that is somewhat important but does not require much thought		
1	Strongly disagree		
2	Disagree		
3	Neither agree nor disagree		
4	□ Agree		
5	Strongly agree		
99 99 🗆	Don't know		

Populism

populism

Populism	W7W10W11W15W17W20W21W26		
	DYNAMIC GRID	W27	topup
Do you agree or disagre	e with the following statements?		

roworder ROWS	randomize	
populism1		The politicians in the UK Parliament need to follow the will of the people
populism2		The people, and not politicians, should make our most important policy decisions.
populism4		I would rather be represented by a citizen than by a specialized politician
populism5		Elected officials talk too much and take too little action
populism6		What people call "compromise" in politics is really just selling out on one's principles
populism7		The differences between the politicians and the people are larger than the differences among the people

COLUMNS

- ¹ O Strongly disagree
- ² O Disagree
- ³ O Neither agree nor disagree
- ⁴ o Agree
- ^₅ o Strongly agree
- 99 99 O Don't know

socLib if authversion==1: Unprompted	GRID	W15
Sometimes people talk about bei yourself and the parties on this s	o ,	ially conservative'. Where would you place

roworder ROWS	randomize	
socLibSelf		Yourself
socLibCon		Conservatives
socLibLab		Labour
socLibLD		Liberal Democrats
socLibUKIP		UKIP
socLibSNP if country=	:=2	Scottish National Party (SNP)
socLibPC if country==	3	Plaid Cymru
socLibGreen		Greens
socLibTIG		The Independent Group

С

COLU		
0	0	0 – Socially Liberal
1	0	1
2	0	2
3	0	3
4	0	4
5	0	5
6	0	6
7	0	7
8	0	8
9	0	9
10	0	10 – Socially Conservative
9999	0	Don't know

page soclibtext1 if authversion==1}

What sorts of issues do you think of when we say 'socially liberal' and 'socially conservative'.

W15

roworder	randomize		
ROWS			
socLib_text		When you say 'socially liberal' I	think of things like
socCon_text		When you say 'socially conserva	tive' I think of things like
socl ib2 if		GRID	W/15

)
change society to
o ,
ng socially
uld you place
r

roworder ROWS	randomize	
socLib2Self		Yourself
socLib2Con		Conservatives
socLib2Lab		Labour
socLib2LD		Liberal Democrats
socLib2UKIP		UKIP
socLib2SNP if country	/==2	Scottish National Party (SNP)
socLib2PC if country=	=3	Plaid Cymru
socLib2Green		Greens
socLib2TIG		The Independent Group

С

		~
COLU ₀		0 – Socially Liberal
	0	
1	0	1
2	0	2
3	0	3
4	0	4
5	0	5
6	0	6
7	0	7
8	0	8
9	0	9
10	0	10 – Socially Conservative
9999	0	Don't know
	•	

page soclibtext2 if authversion==2}

W15

What sorts of issues do you think of when we say 'socially liberal' and 'socially conservative'.

roworder	randomize	
ROWS		
socLib2_text		When you say 'socially liberal' I think of things like
socCon2_text		When you say 'socially conservative' I think of things like

traditionalism if authversion==3

GRID

Some people think that everyone should be allowed to live however they want, even if that means some traditional values have to be abandoned. Other people think that we should preserve traditional values, even if that means some people cannot live how they want to. Where would you place yourself and the parties on this scale?

roworder ROWS	randomize	
tradSelf		Yourself
tradCon		Conservatives
tradLab		Labour
tradLD		Liberal Democrats
tradUKIP		UKIP
tradSNP if country==2	2	Scottish National Party (SNP)
tradPC if country==3		Plaid Cymru
tradGreen		Greens
tradTIG		The Independent Group

COLUMNS

0	0	0 – People should live how they want
1	0	1
2	0	2
3	0	3
4	0	4
5	0	5
6	0	6
7	0	7
8	0	8
9	0	9
10	0	10 – Traditional values should be preserved
9999	0	Don't know

tradtext if authversion==3

W15

What sorts of issues do you think of when we say 'people should live how they want' and 'traditional values should be preserved'.

roworder	randomize	
ROWS		
tradLib2_text		When you say 'people should live how they want' I think of things like
tradCon2_text		When you say 'traditional values' I think of things like

respectAuth ifGRIDW15authversion==4

Some people think that society would be a better place if people had more respect for authority. Other people think society would be a better place if people questioned authority more often. Where would you place yourself and the parties on this scale?

roworder ROWS	randomize	
respectAuthSelf		Yourself
respectAuthCon		Conservatives
respectAuthLab		Labour
respectAuthLD		Liberal Democrats
respectAuthUKIP		UKIP
respectAuthSNP if co	untry==2	Scottish National Party (SNP)
respectAuthPC if cou	ntry==3	Plaid Cymru
respectAuthGreen		Greens
respectAuthTIG		The Independent Group

С

COLU	MNS	
0		0 – Respect authority
1	0	1
2	0	2
3	0	3
4	0	4
5	0	5
6	0	6
7	0	7
8	0	8
9	0	9
10	0	10 – Question authority
9999	0	Don't know

respectText if authversion==4

W15

What sorts of issues do you think of when we say 'respect authority' and 'question authority'.

roworder	randomize	
ROWS		
respectAuth_text		When you say 'respect authority' I think of things like
questionAuth _text		When you say 'question authority' I think of things like

pcGoneMad - polCorrect if getsNewPlayground==1 and country in [1,3]]	SCALE	W15
Some people think that the way people	e talk needs to be	more sensitive to people from different

backgrounds. Others think that many people are just too easily offended. Where would you place yourself on this scale?

°

ambivalentSexism

ambivalentSexis m1

DYNAMIC GRID

W19W27

How much do you agree or disagree with the following statements?

roworder	randomize	
ROWS		
hostileSexism1		Most women fail to appreciate fully all that men do for them
hostileSexism2		Women seek to gain power by getting control over men
hostileSexism3		Most women interpret innocent remarks or acts as being sexist
benevolentSexism1		Women should be cherished and protected by men
benevolentSexism2		Many women have a quality of purity that few men possess
benevolentSexism3		A good woman should be set on a pedestal by her man

COLUMNS

- ¹ O Strongly disagree
- ² O Disagree
- ³ O Neither agree nor disagree
- ⁴ o Agree
- ^₅ O Strongly agree
- 99 99 O Don't know

m	Z		DYNAMIC GRID	W19W
Но	ow n	nuch do you agree or dis	agree with the following statements?	
rowo		r randomi	ze	
		eSexismM1	Most men fail to appreciate fully all that women d	o for them
hc	stile	eSexismM2	Men seek to gain power by getting control over m	en
1	0	Strongly disagree		
2	0	Disagree		
3	0	Neither agree nor disag	gree	
4	0	Agree		
5	0	Strongly agree		
		Don't know		

Climate change

climateChange

cli	ma	teChange	SINGLE CHOICE	W7W10W11W16W17W26
On	the	subject of climate change do you think		
1	0	The world's climate is changing due to human activity		
2	0	The world's climate is changing but not due to human activity		
3	0	The world's climate is not changing		
99 99	0	Don't know		

handleGazaGov

SINGLE CHOICE

W26

How well do you think the ******UK Government****** has handled Britain's response to the conflict in Gaza?

- ¹ O Very badly
- ² O Fairly badly
- ³ O Neither well nor badly
- ⁴ Fairly well
- ^₅ O Very well
- 99 99 O Don't Know

handleGazaLab

SINGLE CHOICE

And how well do you think the **Labour Party** has responded to the conflict in Gaza?

- ¹ O Very badly
- ² O Fairly badly
- ³ O Neither well nor badly
- ⁴ Fairly well
- ^₅ o Very well
- 99 O Don't Know

israelPalestine

SINGLE CHOICE

W26W27W28

Which side in the Israeli-Palestinian conflict, if any, do you sympathise with more?

- ¹ O Much more with the Israeli side
- ² O A little more with the Israeli side
- ³ O Neither side or both sides equally
- ⁴ O A little more with the Palestinian side
- ⁵ O Much more with the Palestinian side
- 99 O Don't know

debtMoral if getsHuddy==1

Imagine a situation where the UK government has to borrow money as its income for the year does not cover its spending. \$debtMoralText

debtMoralExp

SINGLE CHOICE W17

How appropriate do you think it is for the UK Government to spend more than its income in any given year?

- ¹ O Never appropriate
- ² O Rarely appropriate
- ³ O Sometimes appropriate
- ⁴ O Often appropriate
- ⁵ O Always appropriate
- 99 O Don't know

Social distance

socialDistParty

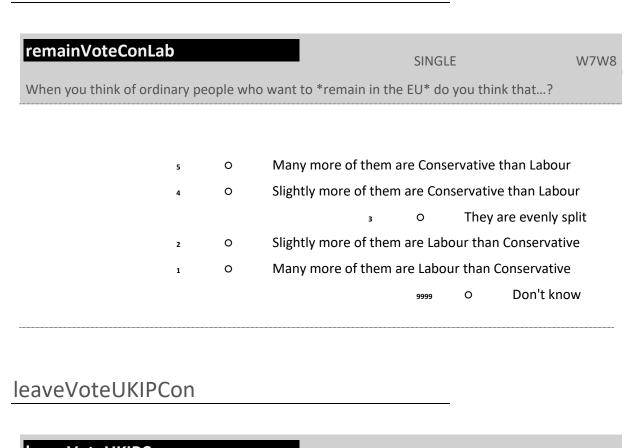
[socialDistParty	D	YNAMIC GRID	W7W15W19	topup
How would you feel	if you had a s	on or daughter who married so	meone who votes for	
roworder	randomize			
ROWS				
socialDistCon		the Conservatives W15W19		
socialDistLab		Labour W15W19		
socialDistLD		the Liberal Democrats not W1	9	
socialDistUKIP		UKIP W15		
socialDistSNP		Show if country==2 the Scottis	sh National Party (SNP) W15W2	19
socialDistPlaid		Show if country==3 Plaid Cym	ru W15	
socialDistGreen		the Green Party		
socialDistBrexit		Brexit Party/Reform UK W19		
socialDistLeave		Leave W15W19		
socialDistRemain		Remain W15W19		

COLUMNS

- ¹ O Very unhappy
- ² O Somewhat unhappy
- ³ O Neither happy nor unhappy
- ⁴ O Somewhat happy
- ^₅ o Very happy
- 99 99 O Don't know

EU Referendum social identity

remainVoteConLab



When you think of ordinary people who want to *remain in the EU* do you think that? s o Many more of them are Conservative than UKIP a o Slightly more of them are Conservative than UKIP a o s o They are evenly split a o Slightly more of them are UKIP than Conservative	leaveVoteUKIPCon					SINGLE			W7W8
 So Many more of them are Conservative than UKIP Slightly more of them are Conservative than UKIP They are evenly split 	When you think of ordinary nee	nle who	want to	*romain	in tho F			kthat 2	
 O Slightly more of them are Conservative than UKIP O They are evenly split 	when you think of ordinary peo	ipie wilo	want to	Temain	in the c	0° 00 y		K llidl !	
 O Slightly more of them are Conservative than UKIP O They are evenly split 									
 O Slightly more of them are Conservative than UKIP O They are evenly split 							_		
3 O They are evenly split		5	0	Many m	ore of t	them ar	e Consei	rvative thar	า UKIP
	4	0	Slightly	/ more of	them a	re Cons	ervative	than UKIP	
² O Slightly more of them are UKIP than Conservative				:	3	0	They a	re evenly sp	olit
	2	0	Slightly	/ more of	them a	re UKIP	than Co	nservative	
 Many more of them are UKIP than Conservative 		1	0	Many m	ore of t	them ar	e UKIP t	han Conser	vative
9999 O Don't know						9999	0	Don't kno	w

euID

eulD

W7W8W9W10W11W12W13W14W15W16W17W19 SINGLE W20W21W22W23W24W25W27

In the EU referendum debate, do you think of yourself as closer to either the 'Leave' or 'Remain' side? If yes, which one?

Thinking about the EU referendum, do you think of yourself as closer to either the "Leave" or "Remain" side? If yes, which one? W15W16W17W19W20W21W22W23W24W25W27

- 1 O The remain side
- 2 O The leave side
 - ₃ o Neither
- 9999 O Don't know

.....

eulDGrid

[eulDGrid if eulD in [1,2]]	DYNAMIC GRID	W8 W7	W9W10W11W12W13W14W15W16W17W1 9W20W21W22W23W24W25W27		
You said that y with these sta		campText side	. Thinking about this side, how much do you agree		
roworder	randomize				
ROWS					
eulD1	When I speak about	the \$campTex	t side, I usually say "we" instead of "they".		
eulD2	I am interested in w	hat other peop	le think about the \$campText side.		
eulD3	When people criticize the \$campText side, it feels like a personal insult.				
eulD4	I have a lot in comm	on with other s	supporters of the \$campText side		
eulD5	If the \$campText side does badly in opinion polls, my day is ruined W7W8W9				
eulD6	When I meet someo person.	ne who suppoi	rts the \$campText side, I feel connected with this		
euID7	When people praise	the \$campTex	t side, it makes me feel good.		

COLUMNS

- ¹ O Strongly disagree
- ² O Disagree
- ³ O Agree
- ^₄ o Strongly agree
- 99 0 Don't know

euIDStrength	SINGLE		W15W16
Would you call yourself very strong, fairly strong, c	or not very strong \$car	npText	?
	1	0	Very strong
	2	0	Fairly strong
	3	0	Not very strong
	9999	0	Don't know

Country thermometer

countryThermometer

countryThermometer if getsHuddy==1 PLACEMENT W7 Please rate your feelings towards people from various countries, with one hundred meaning a very warm, favourable feeling, zero meaning a very cold, unfavourable feeling, and fifty meaning not particularly warm or cold. ROWS

warmDenmark	Denmark
warmFrance	France
warmPoland	Poland
warmRomania	Romania
warmGreece	Greece
warmSpain	Spain
warmUK	Great Britain

COLUMNS

- • Very cold
- ¹⁰ O Very warm
- 99 O Don't know

Social Capital

resourceAccess1

resourceAccess1

MULTIPLE CHOICE W7

Do you personally know anyone who knows a lot about the following things and who you could reach on short notice, say within a week? <
>>Do you personally know someone who...? *Tick all that apply*

0	Is a reliable tradesman (e.g. plumber, electrician, car-repairman)
0	Can speak another language fluently
0	Knows how to fix problems with computers
0	Knows a lot about government regulations
0	Has good contacts with the local newspaper, radio or TV
0	Knows a lot about health and fitness
0	None of these
0	Don't know
	0 0 0 0

resourceAccess2

resourceAccess2 MULTIPLE CHOICE W7				
Do you personally know anyone who knows a lot about the following things and who you could reach on short notice, say within a week? < >>Do you personally know someone who? <i>Tick all that</i> <i>apply</i>				
resourceAccess2_ 1	0	Works for your local council		
resourceAccess2_ 2	0	Is a local councillor		
resourceAccess2_ 3	0	Is in a position to hire other people		
resourceAccess2_ 4	0	Has a profession such as a lawyer, teacher or accountant?		
resourceAccess2_ 111	0	None of these		
resourceAccess2_ 99	0	Don't know		

resourceAccess3

resourceAccess3

MULTIPLE CHOICE

W7

Do you personally know anyone who knows a lot about the following things and who you could reach on short notice, say within a week? <
>>Do you personally know someone who...? *Tick all that apply*

res 1	sourceAccess3_	0	Give you sound advice on your work (e.g. career, other problems)
res 2	sourceAccess3_	0	Help you with small jobs around the house (e.g. DIY, gardening, disposing of bulky items)
res 3	sourceAccess3_	0	Do your shopping if you are ill or look after your home or pets if you go away
res 4	sourceAccess3_	0	Lend you money (e.g. to pay a month's rent/mortgage)
res 5	sourceAccess3_	0	Discuss politics with you
res 6	sourceAccess3_	0	Give you sound advice on legal or money matters
res 7	sourceAccess3_	0	Give you a good reference for a job
res 8	sourceAccess3_	0	Help you to find somewhere to live if you had to move home
res 11	sourceAccess1_ 1	0	None of these
res 99	sourceAccess1_	0	Don't know

genTrust

genTrust

SINGLE CHOICE

W15W17W19W W7 20W21W23W27

Generally speaking, would you say that most people can be trusted, or that you can't be too careful in dealing with people?

- ¹ O Most people can be trusted
- ² O Can't be too careful
- 99 O Don't know

howLongLivedHere	SINGLE CHOICE	W19
How many years have you lived in your local community?		

- ¹ O Less than one year
- ² O One to five years
- ³ O Six to ten years
- ⁴ O Eleven to twenty years
- ⁵ O More than twenty years
- ⁶ O All my life
- 99 99 O Don't know

localAreaGrid if getsNewPlayground == 1

grid roworder=randomize

W25

Thinking about your local area, how much do you disagree or agree with the following statements? If you have more than one home, please refer to your main residence.

statusAreaEdu	The local schools provide a high quality education
statusAreaSpaces	Buildings and public spaces are well-maintained
statusAreaShops	There are interesting restaurants, bars, and shops
statusAreaCrime	There is a high level of crime
statusAreaSpirit	There is a lack of community spirit

- ¹ O Strongly disagree
- ² O Disagree
- ³ O Neither agree nor disagree
- ⁴ o Agree
- ⁵ O Strongly Agree
- 99 O Don't know

statusHasGarden if getsNewPlayground == 1

Do you have access to a private or communal garden?

- ¹ O Yes
- 0 0 No
- 99 O Prefer not to say

statusGardenSize if statusHasGarden==1 and getsNewPlayground == 1

How would you describe the size of your garden? If you have more than one home with a garden, please refer to your main residence.

1	0	A balcony garden only
2	0	Less than half a tennis court (less than 125 sqm)
3	0	Half to 1 tennis court (125 sqm - 250 sqm)
4	0	1-2 tennis courts (250 sqm - 500 sqm)
5	0	2-4 tennis courts (500 sqm - 1,000 sqm)
6	0	Larger than 4 tennis courts (Over 1,000 sqm)
9998	0	Prefer not to say
9999	0	Don't know

single

single

W25

W25

	NewPlayground == 1	ave in total?	W25
1	o One bedroom		
2	o Two bedrooms		
3	o Three bedrooms		
4	• Four bedrooms		
5	• Five bedrooms		
6	• Six or more bedrooms		
9998	O Six or more bedroomsO Prefer not to say		

statusSupermarket if getsNewPlayground == 1

single order=randomize

W25

In which one of the following supermarkets do you do MOST of your food/grocery shopping? If it is more than one store, please choose the one at which you feel you have spent the most money in the last 6 months, based on your best estimate. If you are not responsible for your household's grocery shopping, please indicate the supermarket used by the person who is.

1 o Aldi 2 o Asda 3 о Со-ор 4 Iceland 5 o Lidl 6 o Morrisons 7 O Sainsburys 8 o Tesco 9 o Waitrose 10 O Marks & Spencer 11 • Some other supermarket 9998 • Prefer not to say

statusActivities1 if getsNewPlayground == 1

multiple order=randomize

W25

Which of the following activities, if any, have you participated in over the past 12 months? Please tick all that apply.

statusActivities1_1	Visiting stately homes
statusActivities1_2	Going to classical music concerts
statusActivities1_3	Horse riding
statusActivities1_4	Going for country walks
statusActivities1_5	Going to watch modern dance
statusActivities1_6	Fine dining
statusActivities1_7	Sailing
statusActivities1_8	Playing rugby
statusActivities1_9	Eating at gastropubs
statusActivities1_10	Playing football
statusActivities1_11	Going to the bookies
statusActivities1_12	Going on Facebook
statusActivities1_13	Going to the pub
statusActivities1_14	Online betting
statusActivities1_15	Going to gigs
statusActivities1_16	Going to bingo
statusActivities1_17	Watching greyhound racing
statusActivities1_18	Reading horoscopes
statusActivities1_19	Eating at McDonalds
statusActivities1_111	None of these

•		No
1	0	Yes
		Don't know

statusActivities2 if getsNewPlayground == 1

multiple order=randomize

W25

Likewise, which of the following additional activities, if any, have you participated in over the past 12 months? Please tick all that apply.

statusActivities2_1 Watching	BBC news
statusActivities2_2 Going to	the gym
statusActivities2_3 Reading b	pooks
statusActivities2_4 Reading a	about celebrities
statusActivities2_5 Visiting h	eritage sites
statusActivities2_6 Playing te	ennis
statusActivities2_7 Skiing	
statusActivities2_8 Watching	reality TV
statusActivities2_9 Playing da	arts
statusActivities2_10 Going to	watch ballet
statusActivities2_11 Going to	the theatre
statusActivities2_12 Going to	the opera
statusActivities2_13 Gardenin	g
statusActivities2_14 Going to	art galleries
statusActivities2_15 Playing vi	deo games
statusActivities2_16 Going to	rugby union matches
statusActivities2_17 DIY	
statusActivities2_18 Going to	football matches
statusActivities2_19 Going to	museums
statusActivities2_111 None of t	hese

0	0	No
1	0	Yes
9999	0	Don't know

voterID

MULTIPLE W21W22

Which, if any, of the following forms of photo ID do you currently hold? *tick all that apply*

- ¹ O UK Passport
- ² O Photographic driving licence
- ³ O Proof of Age Standards scheme (PASS) card
- ⁴ O Military identification card
- ⁵ O Police identification card
- ⁶ O Firearms licence
- ⁷ O Travelcard (e.g. Freedom Pass, Oyster Photocard)
- • None of these
- 99 99 O Don't know

VC	oterIDpage1	W25W26W MULTIPLE 27
	hich, if any, of the foll that apply*	owing forms of photographic identification do you currently hold? *Please tick
	voterIDpage1_1	Passport issued by the UK, any of the Channel Islands, the Isle of Man, a British Overseas Territory, an EEA state or a Commonwealth country
	voterIDpage1_2	Photographic driving licence issued by the UK, any of the Channel Islands, the Isle of Man, or an EEA state (this includes a provisional driving licence)
	voterIDpage1_3	A Blue Badge
	voterIDpage1_111	None of these
1	o Yes	
0	o No	
99 99	o Don't know	

voterIDpage2 if voterIDpage1.has_any([1 11, 99])

0

W25W26W MULTIPLE 27

Which, if any, of the following forms of photographic identification do you currently hold? *Please tick all that apply*

	voterIDpage2_1		Older Person's Bus Pass funded by the Government of the United Kingdom***
	voterIDpage2_3		Disabled Person's Bus Pass funded by the Government of the United Kingdom
	vot	erIDpage2_4	Oyster 60+ Card funded by the Government of the United Kingdom
	voterIDpage2_5		Freedom Pass
	voterIDpage2_6		Scottish National Entitlement Card
	vot	erIDpage2_111	None of these
1	0	Yes	
0	0	No	
99 99	0	Don't know	

***this question was presented to respondents twice. The responses to both items have been combined.

voterIDpage3 if voterIDpage2.has_any([1 11, 99])

W25W26W MULTIPLE 27

Which, if any, of the following forms of photographic identification do you currently hold? *Please tick all that apply*

	voterIDpage3_1		60 and Over Welsh Concessionary Travel Card		
	voterIDpage3_2		Disabled Person's Welsh Concessionary Travel Card		
	VO	terIDpage3_3	Senior SmartPass issued in Northern Ireland		
	voterIDpage3_4		Registered Blind SmartPass or Blind Person's SmartPass issued in Northern Ireland		
	VO	terIDpage3_5	War Disablement SmartPass issued in Northern Ireland		
	voterIDpage3_6		60+ SmartPass issued in Northern Ireland		
	voterIDpage3_7		Half Fare SmartPass issued in Northern Ireland		
	voterIDpage3_111		None of these		
1	0	Yes			
0	0	No			
99 99	0	Don't know			

voterIDpage4 if voterIDpage3.has_any([1 11, 99]

1

0

99 99

W25W26W MULTIPLE 27

Which, if any, of the following forms of photographic identification do you currently hold? *Please tick all that apply*

voterIDpage4_1	Identity card bearing the Proof of Age Standards Scheme hologram (a PASS card)		
voterIDpage4_2	Biometric immigration document		
voterIDpage4_3	Ministry of Defence Form 90 (Defence Identity Card)		
voterIDpage4_4	National identity card issued by an EEA state		
voterIDpage4_5	Electoral Identity Card issued in Northern Ireland		
voterIDpage4_6	Voter Authority Certificate or Anonymous Elector's Document		
voterIDpage4_111	None of these		
o Yes			
o No			
 Don't know 			

levelGovtValue

SINGLE CHOICE

W19

Do you feel you get better value for money from...

- ¹ O Your local council
- ² O If country==2 The Scottish Government
- ³ O If country==3 The Welsh Government
- ⁴ O The UK Government (Westminster)
- 99 99 O Don't know

recallVote15

recallVote15

SINGLE CHOICE W8W12W13

Which party did you vote for?

- ¹ O Conservative
- ² O Labour
- ³ O Liberal Democrat
- ⁴ O Scottish National Party (SNP)
- ⁵ O Plaid Cymru
- ⁶ O United Kingdom Independence Party (UKIP)
- ⁷ O Green Party
- ⁸ O British National Party (BNP)
- ° O Other (open [generalElectionVoteOth1])
- 99 O Don't know

Show if country==2

Show if country==3

euRefTurnoutRetro

SINGLE

W9W15W16

Talking to people about the EU referendum on June 23rd 2016, we have found that a lot of people didn't manage to vote. How about you - did you manage to vote in the EU referendum?

- ¹ O Yes, voted
- ² O No, did not vote
- 99 O Don't know

eι	uRe	fpastVote if fTurnoutRetro==1 way did you vote in the EU referendum?	SINGLE	W15W16
1	0	Leave the EU		
2	0	Remain in the EU		
99 99	0	Don't know		

referendumrecall if profile_GOR==11 and not pdl.p_scotref

SINGLE

W15W16

Thinking about the referendum on Scottish independence in September 2014, did you vote YES or NO to Scottish independence, or did you not vote at all?

- ¹ O Voted Yes
- ² O Voted No
- ³ O Did not vote
- ⁴ O Can't remember
- 99 O Don't know

al_scale

Al_scale

W1W6W9W10W13W14W16 W17W20W21W22W23W24W27W29 Derived variable

0-10 scale derived from adding and scaling variables al1, al2, al3, al4, and al5. 0 is libertarian, 10 is authoritarian

lr_scale

lr_scale	W1W6W9W10W13W14W16
	W17W20W21W22W23W24W27W2
	9
	Derived variable
0-10 scale derived from adding and scaling variables Ir1, Ir2,	Ir3, Ir4, and Ir5. 0 is left and 10 is right.

authLong1

aut	thLon	g1 DYNGRID	W10
How	v much	do you agree or disagree with the following statement?	
Rowo	rder	randomize	
ROWS auth	i Long1	It is more important for a child to have independence than respect for elders.	
COLUI	MNS		
1	0	Strongly disagree	
2	0	Disagree	
3	0	Neither agree nor disagree	
4	0	Agree	
5	0	Strongly agree	
9999	0	Don't know	

authLong2

aut	thLon	g2 DYNGRID	W10	
Hov	v much	n do you agree or disagree with the following statement?		
Rowo	rder	randomize		
	ROWS authLong2 It is more important for a child to have obedience than self-reliance.			
COLUI	MNS			
1	0	Strongly disagree		
2	0	Disagree		
3	0	Neither agree nor disagree		
4	0	Agree		
5	0	Strongly agree		
9999	0	Don't know		
	-			

authLong3

How much do you agree or disagree with the following statement? Roworder randomize
Roworder randomize
ROWS authLong3 It is more important for a child to be considerate than well-behaved.
COLUMNS
¹ O Strongly disagree
² o Disagree
³ O Neither agree nor disagree
⁴ O Agree
^₅ O Strongly agree
9999 o Don't know

authLong4

aut	thLor	g4 DYNGRID	W10
Hov	v mucł	n do you agree or disagree with the following statement?	
Rowo	rder	randomize	
ROWS	5 hLong4	It is more important for a child to have curiosity than good manners.	
COLUI	MNS		
1	0	Strongly disagree	
2	0	Disagree	
3	0	Neither agree nor disagree	
4	0	Agree	
5	0	Strongly agree	
9999	0	Don't know	

competent

competent How much competence do you thi	GRID ink each of the following party lead	W10W13W15W 19W22W23W25 W26W27W28 ers demonstrates?
roworder randomize		
ROWS		
competentMay	Theresa May	W10W13W15
competentCorbyn	Jeremy Corbyn	W10W13W15W19
competentFarron	Tim Farron	W10W13
competentJohnson	Boris Johnson	W19W22W23
competentSunak	Rishi Sunak	W25W26W27W28
competentStarmer	Keir Starmer	W22W23W25W26W27 W28
competentSturgeon Show if country==2	Nicola Sturgeon	W10W13
competentWood Show if country==3	Leanne Wood	W10W13
competentFarage	Nigel Farage	W10W13
competentLucas	Caroline Lucas	W10W13

COLUMNS

0	0	0- No competence at all
1	0	1
2	0	2
3	0	3
4	0	4
5	0	5
6	0	6
7	0	7
8	0	8
9	0	9
10	0	10 – A great deal of competence
99 99	0	Don't know

integrity

integrity How much personal integrity do yo	GRID	W10W13W15W19 W22W23W25W26 W27W28
now much personal meeginty do yo	a think cach of the following party	
roworder randomize		
ROWS		
integrityMay	Theresa May	W10W13W15
integrityCorbyn	Jeremy Corbyn	W10W13W15W19
integrityFarron	Tim Farron	W10
integrityJohnson	Boris Johnson	W19W22W23
integritySunak	Rishi Sunak	W25W26W27W28
integrityStarmer	Keir Starmer	W22W23W25W26W27W 28
integritySturgeon Show if country==2	Nicola Sturgeon	W10
integrityWood Show if country==3	Leanne Wood	W10
integrityFarage	Nigel Farage	W10
integrityLucas	Caroline Lucas	W10

COLUMNS

0	0	0- No integrity at all
1	0	1
2	0	2
3	0	3
4	0	4
5	0	5
6	0	6
7	0	7
8	0	8
9	0	9
10	0	10 – A great deal of integrity
99 99	0	Don't know

	starmerLikeOpen if getsHuddy==1 SINGLE CHOICE W26				
ls t	there	e anything in particular that you like about Keir Starmer? What is that?			
1	0	(open [starmerLikeOpen_text1])			
2	0	No			
99	0	Don't Know			
		kLikeOpen if luddy==1 SINGLE CHOICE W2	26		
ls t	there	e anything in particular that you like about Rishi Sunak? What is that?			
1	0	(open [sunakLikeOpen_text1])			
2	0	No			
99	0	Don't Know			

	starmerDislikeOpen if getsHuddy==1 SINGLE CHOICE W26				
ls ⁻	there	e anything in particular that you don't like about Keir Starmer? What is that?			
1	0	(open [starmerDislikeOpen_text1])			
2	0	Νο			
99	0	Don't Know			
ge	etsH	kDislikeOpen if luddy==1 SINGLE CHOICE e anything in particular that you don't like about Rishi Sunak? What is that?	W26		
1	0	(open [sunakDislikeOpen_text1])			
2	0	No			
99	0	Don't Know			

Taxation

taxIncomePref		DYNGRID	W15
		e the level of taxes in Britain today? (We mean all taxes toge me tax, VAT and all the rest).	ther,
roworder	randomize		
ROWS			
taxHighIncome		First, for those with high incomes, are taxes	
taxMiddleIncome		Next, for those with middle incomes, are taxes	
taxLowIncome		Lastly, for those with low incomes, are taxes"	
COLUMNS ¹ O 1 Much too	low		

- ² O 2 Too low
- ³ O 3 About right
- ^₄ 0 4 Too high
- 5 0 5 Much too high
- 99 0 Don't know

spendPrefs		DYNGRID	W15
	nent spending	government spending. Please show whether you would like t g in each area. Remember that if you say "much more", it mi	
roworder	randomize		
ROWS			
spendHealth		Government should spend money: Health	
spendPensions		Government should spend money: Old age pensions	
spendUnemp		Government should spend money: Unemployment benefits."	
COLUMNS ¹ O 1 Spend much less			

- ² o 2 Spend less
- ³ O 3 Spend the same as now
- ⁴ o 4 Spend more
- ^₅ 0 5 Spend much more
- 99 99 O Don't know

conLookAfter

conLookAfter

W10W12W19W20W21 W22W23W24W25W26 GRID W27W28W29

Some people say that all political parties look after certain groups and are not so concerned about others. How closely do you think the **Conservative Party** looks after the interests of...

conLookAfterBA	Black and Asian people (not W26W28)
conLookAfterWhite	White British people W22W23W25
conLookAfterMC	Middle class people (not W26)
conLookAfterWC	Working class people (not W26)
conLookAfterUnemp	People who are unemployed or on benefits (not W24W25W26)
conLookAfterLocal	People in your local area W20W21W22W23

1	0	Not at all closely

2 O Not very closely	osely
----------------------	-------

- 3 O Fairly closely
- ₄ o Very closely
- 9999 O Don't know

conLookAfter2

conLookAfter2

GRID W22W23W25W28W29

Some people say that all political parties look after certain groups and are not so concerned about others. How closely do you think the **Conservative Party** looks after the interests of...

O Not at all closely
 O Not very closely
 O Fairly closely
 O Very closely
 9999 O Don't know

672

labLookAfter

labLookAfter

W10W12W19W20W21 W22W23W24W25W26 GRID W27W28W29

Some people say that all political parties look after certain groups and are not so concerned about others. How closely do you think the **Labour Party** looks after the interests of...

labLookAfterBA	Black and Asian people (not W26W28)
labLookAfterWhite	White British people W22W23W25
labLookAfterMC	Middle class people (not W26)
labLookAfterWC	Working class people (not W26)
labLookAfterUnemp	People who are unemployed or on benefits (not W24W25W26)
labLookAfterLocal	People in your local area W20W21W22W23

1	0	Not at all closely
2	0	Not very closely
3	0	Fairly closely

- 4 O Very closely
- 9999 O Don't know

673

labLookAfter2

labLookAfter2

GRID W22W23W25W28W29

Some people say that all political parties look after certain groups and are not so concerned about others. How closely do you think the **Labour Party** looks after the interests of...

labLookAfterLondon	People in London W22W23	
labLookAfterPrivate	People working in the private sector W25	
labLookAfterPublic	People working in the public sector W25	
labLookAfterYoung	Young people	
labLookAfterRetired	Retired people	
labLookAfterEducated	People who went to university or college (not W28)	
labLookAfterNoEducated	People who didn't go to university or college (not W28)	
labLookAfterWomen if getsNewPlayground==1	Women W23	
labLookAfterMen if getsNewPlayground==1	Men W23	

O Not at all closely
 O Not very closely
 O Fairly closely
 O Very closely
 O Don't know

brexitLookAfter

GRID W19W29

How closely do you think the **Brexit Party/Reform UK** looks after the interests of...

brexitLookAfterBA	Black and Asian people
brexitLookAfterMC	Middle class people
brexitLookAfterMC	Working class people
brexitLookAfterYoung	Young people W29
brexitLookAfterRetired	Retired people W29
brexitLookAfterUnemp	People who are unemployed or on benefits W19

1	0	Not at all closely
2	0	Not very closely
3	0	Fairly closely
4	0	Very closely
9999	0	Don't know

brxLookAfter2

GRID W23

Some people say that all political parties look after certain groups and are not so concerned about others. How closely do you think **Reform UK** looks after the interests of...

brxLookAfterLocal	People in your local area
brxLookAfterLondon	People in London
brxLookAfterYoung	Young people
brxLookAfterRetired	Retired people
brxLookAfterEducated	People who went to university or college
brxLookAfterNoEducated	People who didn't go to university or college

1	0	Not at all closely
2	0	Not very closely
3	0	Fairly closely
4	0	Very closely
9999	0	Don't know

snpLookAfter if country==2

W10W12W19W20W21 GRID W23W25W26W29

How closely do you think the ****SNP**** looks after the interests of...

snpLookAfterBA	Black and Asian people	
snpLookAfterWhite	White British people W25	
snpLookAfterMC	Middle class people	
snpLookAfterMC	Working class people	
snpLookAfterYoung	Young people	
snpLookAfterRetired	Retired people	
snpLookAfterUnemp	People who are unemployed or on benefits (notW23W25)	
snpLookAfterLocal	People in your local area W21W23	

- 1 O Not at all closely
- 2 O Not very closely
- 3 O Fairly closely
- 4 O Very closely
- 9999 O Don't know

snpLookAfter2 if country==2

GRID W23W25

Some people say that all political parties look after certain groups and are not so concerned about others. How closely do you think the **SNP** looks after the interests of...

snpLookAfterYoung	Young people
snpLookAfterPrivate	People working in the private sector W25
snpLookAfterPublic	People working in the public sector W25
snpLookAfterRetired	Retired people
snpLookAfterEducated	People who went to university or college
snpLookAfterNoEducated	People who didn't go to university or college

1	0	Not at all closely
2	0	Not very closely
3	0	Fairly closely
4	0	Very closely
9999	0	Don't know

pcLookAfter if country==3

GRID W10W19W26W29

How closely do you think the ******Plaid Cymru****** looks after the interests of...

pcLookAfterBA	Black and Asian people	
pcLookAfterMC	Middle class people	
pcLookAfterYoung	Young people	
pcLookAfterRetired	Retired people	
pcLookAfterMC	Working class people	
pcLookAfterUnemp	People who are unemployed or on benefits	

1ONot at all closely2ONot very closely3OFairly closely4OVery closely9999ODon't know

ldLookAfter

GRID W10W19W29

How closely do you think the **Liberal Democrats** looks after the interests of...

ldLookAfterBA	Black and Asian people	
ldLookAfterMC	Middle class people	
ldLookAfterYoung	Young people	
ldLookAfterRetired	Retired people	
ldLookAfterMC	Working class people	
ldLookAfterUnemp	People who are unemployed or on benefits	

1	0	Not at all closely
2	0	Not very closely
3	0	Fairly closely
4	0	Very closely
9999	0	Don't know

ldLookAfter2

GRID W23

Some people say that all political parties look after certain groups and are not so concerned about others. How closely do you think the **Liberal Democrats** look after the interests of...

People in your local area
People in London
Young people
Retired people
People who went to university or college
People who didn't go to university or college

1	0	Not at all closely
2	0	Not very closely
3	0	Fairly closely
4	0	Very closely
9999	0	Don't know

grnLookAfter

GRID W10W19W29

How closely do you think the ******Green Party****** looks after the interests of...

grnLookAfterBA	Black and Asian people
grnLookAfterMC	Middle class people
grnLookAfterYoung	Young people
grnLookAfterRetired	Retired people
grnLookAfterWC	Working class people
grnLookAfterUnemp	People who are unemployed or on benefits

1ONot at all closely2ONot very closely3OFairly closely4OVery closely9999ODon't know

grnLookAfter2

GRID W23

Some people say that all political parties look after certain groups and are not so concerned about others. How closely do you think the **Green Party** looks after the interests of...

grnLookAfterLocal	People in your local area
grnLookAfterLondon	People in London
grnLookAfterYoung	Young people
grnLookAfterRetired	Retired people
grnLookAfterEducated	People who went to university or college
grnLookAfterNoEducated	People who didn't go to university or college

1	0	Not at all closely
2	0	Not very closely
3	0	Fairly closely
4	0	Very closely
9999	0	Don't know

conLookAfter GRID W15W26 Some people say that all political parties look after certain groups and are not so concerned about others. How closely do you think the **Conservative Party** looks after the interests of... randomize roworder ROWS conLookAfterMuslims Muslims conLookAfterJews Jews conLookAfterChrist Christians conLookAfterAtheist Atheist

COLUMNS

1	0	Not at all closely
2	0	Not very closely
3	ο	Fairly closely
4	0	Very closely
9999	0	Don't know

labLookAfter		GRID	W15W26
How closely do you think the **La	abour Party** looks a	iter the interests of.	
roworder randomize			
ROWS			
labLookAfterMuslims	Muslims		
labLookAfterJews	Jews		
labLookAfterChrist	Christians		
labLookAfterAtheist	Atheist		

1	0	Not at all closely
2	0	Not very closely
3	0	Fairly closely
4	0	Very closely
9999	0	Don't know

tigLooksAfter			GRID	W15
How closely do you think the **	The Independent (Group** looks af	ter the interests	of
roworder randomize	e			
ROWS				
tigLookAfterMuslims	Muslims			
tigLookAfterJews	Jews			
tigLookAfterChrist	Christians			
tigLookAfterAtheist	Atheist			

1	0	Not at all closely
2	0	Not very closely
3	0	Fairly closely
4	0	Very closely
9999	0	Don't know

Module hetherington if getsNewPlayground==1

Community

СС	omr	nunity1 SING	GLE	W19
W	hich	description comes closest to describing your ideal comm	unity?	
1	0	Having neighbours who have a lot in common with each	other	
2	0	Having neighbours who are different in interesting ways	5	
99 99	0	Don't know		
СС	omr	nunity2 SING	âle	W19
W	hich	statement comes closer to your own views - even if neitl	her is exactly right?	
1	0	It is **important** to me that people in my community	speak English well.	
2	0	It is **not important** to me that people in my commu	nity speak English well.	
99 99	0	Don't know		
СС	omr	nunity3 SING	GLE	W19
W	hich	statement comes closer to your own views – even if neitl	her is exactly right?	

- ¹ O I'm **bothered** when I see people in my community wearing clothing customary in other countries
- ² O I'm **not bothered** when I see people in my community wearing clothing customary in other countries
- 99 O Don't know

CO	mr	nunity4	SINGLE	W19
Wł	nich	statement comes close	r to your own views – even if neither is exactly right?	?
1	0	Strong communities t possible.	nat emphasize strong marriages and families make re	eal freedom
2	0	Real freedom is when trying to restrain then	people can make their own choices without family o າ.	or community
99 99	0	Don't know		
		_		
nc	re	mentalism		
in	cre	mental1	SINGLE	W19
Wł	nich	statement comes close	r to your own views – even if neither is exactly right	?
1		To use do not on all the surge		
			rld, people must free their minds from established to	
2	0	Established traditions	provide the wisdom necessary to understand the wo	orld.
99 99	0	Don't know		
1				
In	cre	mental2	SINGLE	W19
Wł	nich	statement comes close	r to your own views – even if neither is exactly right	?
1	0	If ideas have been arc	und for a long time, they probably need to be updat	ed.
2	0	If ideas have been arc	und for a long time, they probably have wisdom in tl	hem
99 99	0	Don't know		
In	cre	mental3		W/10
			SINGLE	W19

Which statement comes closer to your own views - even if neither is exactly right?

- ¹ O The world is always changing, so we **should adjust** our view of moral behavior to those changes
- ² O Even though the world is always changing, we **should not adjust** our view of moral behavior to those changes.

99 O Don't know

In	cre	mental4	SINGLE	W19
W	hich	statement comes closer to your own	views – even if neither is exactly righ	nt?
1	0	It is better to ** stick with established	d ideas** that have proven their val	ue
2	0	It is better to **search for new ways	** of doing things that might be bet	ter.
99 99	0	Don't know		

discrim

discrim How much discrimina	ation is there f	GRID or or against the following groups?	W10W 14W25 W27
roworder	randomize		
ROWS			
discrimBME		Black and Asian people	
discrimWhite		White British people	
discrimWomen		Women	
discrimMen		Men	
discrimMuslims		Muslims W10W14	
discrimChristians		Christians W10W14	
discrimGay		Gay and lesbian people	
discrimTrans		Transgender people	

0	0	0- A lot of discrimination in favour
1	0	1
2	0	2
3	0	3
4	0	4
5	0	5
6	0	6
7	0	7
8	0	8
9	0	9
10	0	10 – A lot of discrimination against
99 99	0	Don't know

euPriorityBalance

euPriorityBalance

SINGLE CHOICE

W10W11W12W13W14W15W16W17W 20

Brexit priority: access to single market versus controlling immigration?

When Britain negotiates to leave the EU is it more important for the UK government to protect Britain's access to the single market or to gain full control of immigration? W15W16W17

As Britain negotiates its future relationship with the EU, is it more important for the UK government to protect Britain's access to the single market or to gain full control of immigration? W20

euRefDoOver

e	ıRe	fDoOver	SINGLE CHOICE	W10	W11W13W14W15W16W17W18W 19W29	
W	Would you be in favour of having another referendum on UK membership of the UK?					
0	0	No				
1	0	Yes				
99 99	0	Don't know				

expectAccess

expectAccess	W10W	11W13W14W				
	SINGLE CHOICE	15				
Do you think that British businesses will ke	Do you think that British businesses will keep the same level of access to European markets?					
And do you think that British businesses wi leaves the EU? (W15)	ll keep the same level of access t	o EU markets after Britain				
°						
¹ o Yes						
99 o Don't know						

gayMarriage

gay	/Mar	riage DYNGRID W1
Hov	v mucl	h do you agree or disagree with the following statement?
Rowo	rder	randomize
ROWS gay	S Marria	Gay or lesbian couples should have the right to marry one another if they want
COLU	MNS	
1	0	Strongly disagree
2	0	Disagree
3	0	Neither agree nor disagree
4	0	Agree
5	0	Strongly agree
9999	0	Don't know

genderRoles

ger	nderl	Roles DYNGRID W10		
Ном	v muc	h do you agree or disagree with the following statement?		
Rowo		randomize		
ROWS genderRoles A man's job is to earn money,		les A man's job is to earn money, a woman's job is to look after the home and family		
OLUI	MNS			
1	0	Strongly disagree		
2	0	Disagree		
3	0	Neither agree nor disagree		
4	0	Agree		
5	0	Strongly agree		
9999	0	Don't know		

generalElectionCertainty

generalElectionCertainty

W1W2W3W4W5W6 SINGLE W7W8W9W10

Certainty of vote in general election

1	0	1 – Not at all certain
2	0	2
3	0	3
4	0	4
5	0	5
6	0	6
7	0	7 – Completely certain
99 99	0	Don't know

grammar

gr	grammar SINGLE W10W11				
W	Would you support or oppose re-introducing grammar schools?				
1	0	Strongly oppose			
2	0	Oppose			
3	0	Neither support nor oppose			
4	0	Support			
5	0	Strongly support			
99 99	0	Don't know			

grnUnited

gr	grnUnited			W4W6W7W8W9W10W11W12W13W15W 16	
ls ⁻	Is the Green Party united or divided?				
1	0	Very divided			
2	0	Fairly divided			
3	0	Neither united or divided			
4	0	Fairly united			
5	0	Very united			
99 99	0	Don't know			

handleEUNegotiate

ha	and	leEUNEgotiate	SINGLE	W10W11W12W13W14W15W 18	J16W17W	
Нс	How well do you think the UK government is handling the process of Britain's exit from the EU?					
1	0	Very badly				
2						
2	0	Fairly badly				
3	0	Neither well nor badly				
4	0	Fairly well				
5	0	Very well				
99 99	0	Don't know				

handleEUNegotiateLab

handleEUNEgotiateLab

How well do you think a Labour Government would handle the process of Britain's exit from the European Union?

SINGLE

W14W15W16W17

- ¹ O Very badly
- ² O Fairly badly
- ³ O Neither well nor badly
- ^₄ O Fairly well
- ^₅ O Very well
- 99 99 O Don't know

happyTrump

0

happyTrump	SINGLE CHOICE	W10
Do you feel disappointed or happy that Do	nald Trump was elected US president?	

groupThermometer1

W11

Please rate your feelings towards people from different groups **born in Britain**, with one hundred meaning a very warm, favourable feeling, zero meaning a very cold, unfavourable feeling, and fifty meaning not particularly warm or cold.

roworder	randomize
ROWS	
warmWhite	White people
warmAsian	Asian people
warmBlack	Black people

COLUMNS

0	0	Very cold (min 0)
100	0	Very warm (max 100)
9999	0	Don't know

groupThermometer2

And please rate your feelings towards people from different groups **of immigrants coming to Britain**

W11

roworder	randomize	
ROWS		
warmEastern		Eastern European immigrants
warmSyrians		Syrian immigrants
warmIndian		Indian immigrants

0	ο	Very cold (min 0)
100	0	Very warm (max 100)
9999	0	Don't know

groupThermometer3

And please rate your feelings towards people from different groups in Britain.

Rich people

W11

roworder	randomize	
ROWS		
warmWC		Working class people
warmMC		Middle class people
warmBenefits		People on benefits

warmPoor Poor people

warmRich

COLUMNS

0	0	Very cold (min 0)
100	0	Very warm (max 100)
9999	0	Don't know

groupThermometer4

W11W15W26

Finally, please rate your feelings towards people from different religious groups in Britain.

roworder	randomize	
ROWS warmMuslim		Muslims
warmJewish		Jews
warmChristian		Christians
warmAtheist		Non-religious people

0	0	Very cold (min 0)
100	0	Very warm (max 100)
9999	0	Don't know

whatIsBritish

dyngrid W11

Some people say that the following things are important for being truly British. Others say they are not important. How important do you think each of the following is?

roworder

randomize

ROWS

eak English
ns and traditions
born in Britain
h citizenship
in Britain for most of one's life
tish institutions and laws
ian

- ¹ O Not at all important
- 2 O Not very important
- 3 O Somewhat important
- 4 O Very important
- 9999 O Don't know

strongestConnection

SINGLE CHOICE W11

Do you feel a strong connection with any of the following? If more than one please tick the one you feel the strongest connection to.

- ^o O None of the above
- ¹ O A sports team
- ² O A musician or band
- ³ O A town or city
- ⁴ O A film star or famous celebrity
- ⁵ O A social club or community group
- ⁶ O A charity
- ⁷ O A local church or religious group
- ⁸ O A School, college or university
- ° O A film/TV series
- 99 O Don't know

sdoGrid if getsBrandenburg==1 and country in [1,3]

DYNGRID

W15

Show how much you favor or oppose each idea below by selecting a number from 1 to 7 on the scale below. You can work quickly; your first feeling is generally best.

roworder

ROWS	
sdodominance1	An ideal society requires some groups to be on top and others to be on the bottom.
sdodominance2	Some groups of people are simply inferior to other groups.
sdodominance3	No one group should dominate in society.
sdodominance4	Groups at the bottom are just as deserving as groups at the top.
sdoantiegal1	Group equality should not be our primary goal.
sdoantiegal2	It is unjust to try to make groups equal.
sdoantiegal3	We should do what we can to equalize conditions for different groups.
sdoantiegal4	We should work to give all groups an equal chance to succeed.

1	0	Strongly oppose
2	0	Somewhat oppose
3	0	Slightly oppose
4	0	Neutral
5	0	Slightly favour
6	0	Somewhat favour
7	0	Strongly favour
9999	0	Don't know

econSituationGroups if getsBrandenburg==1 and country in [1,3

DYNGRID

W15W21W23

Giving your best guess, how do you think the financial situation of each of the following compares with what it was 12 months ago?

roworder randomize

ROWS	
regionEcon	People in \$regionText W11W15W21W23
londonEcon if profile_GOR !=7	People living in London W11W15W21W23
emEcon	Ethnic minority immigrants W11W15W21W23
wbEcon	White British people W11W15W21W23
mcEcon	Middle class people W11W15W21W23
wcEcon	Working class people W11W15W21W23
localEcon	People in my local community W11W15W21W23
richEcon	Rich people W15
poorEcon	Poor people W15
selfEcon	Yourself W11W15W21W23

COLUMNS

- 2 O 2 Got a little worse
- 3 O 3 Stayed the same
- 4 0 4 Got a little better
- s o 5 Got a lot better
- 9999 O Don't know

localEconNow if getsNewPlayground==1

GRID

W16

Thinking about the local area where you live at the moment, how is the economic situation *now* and how was it *15 or 20 years ago*?

localEconNowa

Now

localEcon1520Yr

15 or 20 years ago

5	0	5 – Very good
4	0	4 – Quite good
3	0	3 – Neither good nor bad
2	0	2 – Quite bad
1	0	1 – Very bad
9999	0	Don't know

belongGroup

MULTIPLE W

W11W26

Do you feel a sense of belonging to any of the following? *Please tick all that apply.*

belongGroup_1	\$regionText	
belongGroup_2	Your local community	
belongGroup_3	The middle class	Not W26
belongGroup_4	The working class	Not W26
belongGroup_5	Your ethnic group.	Not W26
belongGroup_6	England	Not W11
belongGroup_111	None of the above	

 0
 O
 No

 1
 O
 Yes

 9999
 O
 Don't know

partyBrexitGrid if getsNewPlayground==1

W8W9W10W11W12W13W14W W7 15W16

Some people want to leave the European Union immediately without a deal. Other people would like to cancel Brexit and remain in the EU. Where would you place yourself and the political parties on this scale?

GRID

ROWS

brexitself	Yourself
brexitCon	Conservative
brexitLab	Labour
brexitLD	Liberal Democrats
brexitSNP	SNP (if country==2)
brexitPC	Plaid (if country==3)
brexitUKIP	UKIP
brexitGreen	Greens
brexitTIG	Change UK - The Independent Group W15W16
brexitBrexit	The Brexit Party/Reform UK W15W16

0	0	0 Leave the EU without a deal
1	0	1
2	0	2
3	0	3
4	0	4
5	0	5
6	0	6
7	0	7
8	0	8
9	0	9
10	0	10 Remain in the EU
99 99	0	Don't know

preschoolKidsInHouse

preschoolKidsInHouse	SINGLE CHOICE	W1W6W10W11W 12W26	
Do you have preschool children in the house?			
° 0 No			
¹ O Yes			
schoolKidsInHouse			
schoolKidsInHouse	SINGLE CHOI	W10W11W1 CE 2W26	
Do you have school aged children in the house?			
° o No			
¹ o Yes			
sickElderlyInHouse			
sickElderlyInHouse		W10W11W1	
SigkEnderrymmouse	SINGLE CHOI		
Do you have sick, disabled or elderly adults in the ho	ouse?		

- ° 0 No
- ¹ O Yes

neverPrivSchool

ever	PHVSCHOOL		
never	PrivSchool	SINGLE CHOICE	W10 W12W15
ls it tru	e that you never went to private school?		
0	No		
¹ 0	Yes		
99 99 O	Don't know		
rivpr	rimSchool		
	rimSchool		
privP		SINGLE CHOICE	
privP i	rimSchool		
privPi Is it tru	rimSchool e that you went to a private primary/middle scho		
privP Is it tru ⁰ 0 ¹ 0	rimSchool e that you went to a private primary/middle scho		
privP Is it tru ⁰ O ¹ O ⁹⁹ O	rimSchool e that you went to a private primary/middle scho No Yes Don't know		
privP Is it tru ⁰ 0 ¹ 0 ⁹⁹ 0	rimSchool e that you went to a private primary/middle scho No Yes		W10W11W15W17W20W2 W22W23

Is it true that you went to a private secondary school?

- ° 0 No
- ¹ O Yes
- 99 99 O Don't know

refAreGood

ref	Are	Good DYNGRID W10W15W16W1
Hov	v muc	ch do you agree or disagree with the following statement?
Rowo	rder	randomize
ROWS refA	S AreGo	od Referendums are a good way to make important political decisions
COLUI	MNS	
1	0	Strongly disagree
2	0	Disagree
3	0	Neither agree nor disagree
4	0	Agree
5	0	Strongly agree
9999	0	Don't know

renationaliseRail

		naliseRail h do you agree or disagree with the following statemen	DYNGRID	W10W11W12W14W26
lowoi		randomize		
OWS rena		liseRail Britain should renationalise the railways		
OLUI	MNS			
1	0	Strongly disagree		
2	0	Disagree		
3	0	Neither agree nor disagree		
4	0	Agree		
5	0	Strongly agree		
9999	0	Don't know		

renationaliseRail if

getsBrandenburg==1

DYNGRID

single

To what extent do you agree or disagree with the following statement...
br/>Britain should renationalise the railways

1	0	Strongly disagree
2	0	Disagree
3	0	Neither agree nor disagree
4	0	Agree
5	0	Strongly agree
9999	0	Don't know

nationalizeServicesgrid

grid roworder=randomize

W25W26

Which of the following services do you think should be provided by the public sector, the private sector, or equally by both? *Choose all that apply*

ROWS

nationalizeTrains	Train services
nationalizeHospitals	Hospitals
nationalizeUtilities	Domestic utilities (gas, electricity, water)
nationalizeSchools	Schools

1	0	Entirely	by the	public	sector
		/	- /		

- ² 0 Mostly by the public sector
- ³ O Equally by the public and private sector
- ⁴ O Mostly by the private sector
- ⁵ O Entirely by the private sector
- 9999 o Don't know

pubPrivEfficient

single W25W26

When talking about public versus private ownership of **domestic utilities** such as water, electricity and gas, some people argue that **the private sector offers better value because it is more efficient**. Others argue that **the public sector offers better value because private companies make too much profit**. Overall, do you think the private sector or public sector offers better value to consumers?

² O	
³ O	
⁴ O	
⁵ O	
⁶ O	
⁷ O	
⁸ O	
⁹ O	
¹⁰ O	The public sector offers better value
⁹⁹⁹⁹ O	Don't know

р	riva	tePubGrid	YNAMIC GRID	W26
Н	How much do you agree or d		isagree with the following statements?	
rc	owor	der	randomize	
R	ows			
privateHospAfford		HospAfford	Private healthcare is unfair because only rich people can afford it	
privateHospChoice		eHospChoice	People should have the choice to access healthcare more quickly if they pay privately	
privateHospTax		eHospTax	Private healthcare benefits everyone because it reduces the burden on taxpayers	
private Hosp Efficient		eHospEfficient	Private companies provide healthcare more efficiently than the NHS	
COL	.UMN	IS		
1	0	Strongly disagree		
2	0	Disagree		
3	0	Neither agree nor dis	agree	
4	0	Agree		
5	0	Strongly agree		

99 0 Don't know

overseasAid

ov	ersea	NSAid W10W11W12W14W17 DYNGRID W27		
Но	w muc	h do you agree or disagree with the following statement?		
Rowo	order	randomize		
ROW	'S erseas <i>l</i>	Aid Britain should stop all government spending on overseas aid		
COLU	JMNS			
1	0	Strongly disagree		
2	0	Disagree		
3	0	Neither agree nor disagree		
4	0	Agree		
5	0	Strongly agree		
9999	0	Don't know		

scotRefID

scotRefID

SINGLE CHOICE W10V

W17W21W2 W10W15 2W23W27

Thinking about the Scottish independence debate, do you think of yourself as closer to the Yes side or the No side?

Thinking about the Scottish independence debate, do you think of yourself as closer to either the "Yes" (pro-independence) or "No" (anti-independence) side? If yes, which one? W15W17W21W27

- ¹ O The Yes side
- ² O The No side
- ³ O Neither
- 99 O Don't know

scotRefID

scotRefID	W10W11W15W17W	/21
	DYNGRID W22W23W	/27
How much do you agree or disagree with the fol	lowing statements?	
You said that you feel closer to the Ireferendum	side) Thinking about this side, how much do you	

You said that you feel closer to the [referendum side]. Thinking about this side, how much do you agree with these statements? W15W17W21W23W27

scotR	lefID1		When I talk about the [referendum side] side, I usually say "we" instead of "they"
scotR	lefID2		I am interested in what other people think about the [referendum side] side
scotR	efID3		When people criticise the [referendum side] side, it feels like a personal insult
scotR	efID4		I have a lot in common with other supporters of the [referendum side] side
scotR	scotRefID6		When I meet someone who supports the [referendum side] side, I feel connected
scotR	efID7		When people praise the [referendum side] side, it makes me feel good
1	0	Strongly disagree	
2	0	Disagree	
3	0	Agree	
4	0	Strongly agree	
9999	0	Don't know	

snpUnited

sr	npU	nited	SINGLE	W7W8W9W10W11W12W13W15W 16
ls	the S	Scottish Nationalist Party united or divided?		
1	0	Very divided		
2	0	Fairly divided		
3	0	Neither united or divided		
4	0	Fairly united		
5	0	Very united		

99 99 O Don't know

strongLeader

str	ongL	ader W10W11W14W15W16W17 DYNGRID 20W2			
Hov	v mucl	do you agree or disagree with the following statement?			
ROWS	5				
	ongLea	The best way to run the country would be to have a strong leader who does not have to bother with parliament or elections			
COLU	MNS				
1	0	Strongly disagree			
2	0	Disagree			
3	0	Neither agree nor disagree			
4	0	Agree			
5	0	Strongly agree			
9999	0	Don't know			

ukipLookAfterBA

ukip	ukipLookAfterBA			W10 W12
How closely do UKIP look after blacks/Asians?				
1	0	Not at all closely		
2	0	Not very closely		
3	0	Fairly closely		
4	0	Very closely		
9999	0	Don't know		

ukipLookAfterMC

ukipLookAfterMC	SINGLE	W10 W12
How closely do UKIP look after the middle class?		

- 1 O Not at all closely
- 2 O Not very closely
- 3 O Fairly closely
- 4 O Very closely
- 9999 O Don't know

ukipLookAfterWC

uk	ipLook <i>l</i>	AfterWC	SINGLE	W10 W12	
Нον	w closely	do UKIP look after the working class?			
1	0	Not at all closely			

- 2 O Not very closely
- 3 O Fairly closely
- 4 O Very closely
- 9999 O Don't know

ukipLookAfterUnemp

uki	pLook <i>i</i>	AfterUnemp	SINGLE	W10 W12	
How	closely	do UKIP look after the unemployed?			
1	0	Not at all closely			

- 2 O Not very closely
- 3 O Fairly closely
- 4 O Very closely
- 9999 O Don't know

UKsovereigntyPost

UKsovereigntyPost

DYNGRID W10W11W13W14W15

How much do you agree or disagree with the following statement?

Roworder randomize

ROWS

UKsovereigntyPost	The EU has undermined the powers of the UK parliament	
-------------------	---	--

COLUMNS

1 Strongly disagree 0 2 0 Disagree 3 0 Neither agree nor disagree 4 0 Agree 5 0 Strongly agree 9999 0 Don't know

womenJobs

wo	men	Jobs DYNGRID W10		
Hov	v mucl	h do you agree or disagree with the following statement?		
Rowo	rder	randomize		
ROWS womenJobs Nowadays, women are given unfair advantages over men when applying for jobs				
COLU	MNS			
1	0	Strongly disagree		
2	0	Disagree		
3	0	Neither agree nor disagree		
4	0	Agree		
5	0	Strongly agree		
9999	0	Don't know		
	•			

motherVote

W3W14_W17W20W22 SINGLE W23W25W26

Thinking back to when you were growing up. Do you know what party your mother usually voted for if she voted?

- ¹ Labour
- ² Conservatives
- ³ Liberal Democrats/Liberals/SDP/Alliance
- ⁴ Scottish National Party (SNP)
- ⁵ Plaid Cymru
- ⁶ United Kingdom Independence Party (UKIP)
- ¹² Reform UK/Brexit Party
- ⁹ Other
- ¹⁰ Had no usual party
- ^o Did not vote
- ⁹⁷ Mother could not vote in UK elections
- ⁹⁸ Didn't know mother growing up
- ⁹⁹⁹⁹ Don't know

fatherVote

And what about your father? What party did your father vote for if he voted?

- ¹ Labour
- ² Conservatives
- ³ Liberal Democrats/Liberals/SDP/Alliance
- ⁴ Scottish National Party (SNP)
- ⁵ Plaid Cymru
- ⁶ United Kingdom Independence Party (UKIP)
- ¹² Reform UK/Brexit Party
- ⁹ Other
- ¹⁰ Had no usual party
- ^o Did not vote
- ⁹⁷ Father could not vote in UK elections
- ⁹⁸ Didn't know mother growing up
- ⁹⁹⁹⁹ Don't know

churchAttendance

W15W16W17W 20W21W22W23 W27

SINGLE CHOICE

Apart from such special occasions such as weddings, funerals and baptisms, how often do you attend services or meetings connected with your religion?

- ¹ O Never or practically never
- ¹ O Less often than once a year
- ² O Less often but at least once a year
- ³ O Less often but at least twice a year
- ⁴ O Less often but at least once a month
- ⁵ O Less often but at least once in two weeks
- ⁶ O Once a week or more
- $_{_{97}}^{_{99}}$ O Varies too much to say
- ⁹⁹₉₈ O I am not religious
- 99 O Don't know

in	npR	eligion	SINGLE CHOICE	W15		
Но	How important is your religion to you?					
1	0	Not important at all				
2	0	Not very important				
3	0	Somewhat important				
4	0	Very important				
5	0	Extremely important				
99 99	0	Don't know				

religImportant

SINGLE CHOICE W23

How much difference would you say spiritual beliefs make to your life?

- ¹ O No difference
- ² O A little difference
- ³ O Some difference
- ⁴ O A great difference
- 99 O Don't know



- ¹ O MP should vote according to their own opinion
- ² O MP should vote according to the opinion of voters in their constituency
- ⁹⁹ O Don't know

cornLaws if getsHuddy==1 and country in [1,3]]{

SINGLE CHOICE

W15

Do you think that free trade with other countries mostly helps British consumers or mostly hurts British consumers or does it have no effect on consumers?

- ¹ O Helps a great deal
- ² O Helps a little
- ³ O No effect either way
- ^₄ O Hurts a little
- ⁵ O Hurts a great deal
- 99 99 O Don't know

noDealEmotions if getsHuddy==1 and country in [1,3]]

MULTIPL E

W15

How does the prospect of leaving the EU **without a deal** make you feel? *Tick all that apply*

ROWS

noDealEmotions_1	Angry
------------------	-------

- noDealEmotions_2 Happy
- noDealEmotions_3 Disgusted
- noDealEmotions_4 Hopeful
- noDealEmotions_5 Uneasy
- noDealEmotions_6 Confident
- noDealEmotions_7 Afraid
- noDealEmotions_8 Proud
- noDealEmotions_9 Relieved
- noDealEmotions_10 No feelings
 - Don't know

ns sec

ns_sec

Multiwave: W1W2W3W4W5 & W6W7W8W9 W19 W20 W21 W22 W23W26 (See introduction for details about the multiwave top up variable wave suffix coding)

National Statistics Socio-economic classification operational categories based on Standard Occupational Classifications 2010 (SOC2010)

- ¹⁰ O Employers in large establishments
- ²⁰ O Higher managerial and administrative occupations
- ³¹ O L3.1 Traditional employees
- ³² O L3.2 New employees
- ³³ O L3.3 Traditional self-employed
- ³⁴ O L3.4 New self-employed
- ⁴¹ ^O L4.1 Traditional employees
- ⁴² O L4.2 New employees
- ⁴³ ^O L4.3 Traditional self-employed
- ⁴⁴ O L4.4 New self-employed
- ⁵⁰ O Lower managerial and administrative occupations
- ⁶⁰ O Higher supervisory occupations
- ⁷¹ O L7.1 Intermediate clerical and administrative occupations
- ⁷² O L7.2 Intermediate sales and service occupations
- ⁷³ O L7.3 Intermediate technical and auxiliary occupations
- ⁷⁴ O L7.4 Intermediate engineering occupations
- ⁸⁰ O Employers in small organisations
- ⁸¹ O L8.1 Employers in small establishments in industry, commerce, services etc.
- ⁸² O L8.2 Employers in small establishments in agriculture
- 90 Own account workers
- ⁹¹ O L9.1 Own account workers (non-professional)
- ⁹² O L9.2 Own account workers (agriculture)

- ¹⁰⁰ O Lower supervisory occupations
- ¹¹¹ O L11.1 Lower technical craft occupations
- ¹¹² O L11.2 Lower technical process operative occupations
- ¹²¹ O L12.1 Semi-routine sales occupations
- ¹²² O L12.2 Semi-routine service occupations
- ¹²³ O L12.3 Semi-routine technical occupations
- ¹²⁴ O L12.4 Semi-routine operative occupations
- ¹²⁵ O L12.5 Semi-routine agricultural occupations
- ¹²⁶ O L12.6 Semi-routine clerical occupations
- ¹²⁷ O L12.7 Semi routine childcare occupations
- ¹³¹ O L13.1 Routine sales and service occupations
- ¹³² O L13.2 Routine production occupations
- ¹³³ O L13.3 Routine technical occupations
- ¹³⁴ O L13.4 Routine operative occupations
- ¹³⁵ O L13.5 Routine agricultural occupations

ns_sec_analytic

ns_sec_ analytic

Multiwave: W1W2W3W4W5 & W6W7W8W9 W19 W20 W21 W22 W23W26 (See introduction for details about the multiwave top up variable wave suffix coding)

National Statistics Socio-economic classification analytic classes based on Standard Occupational Classifications 2010 (SOC2010)

- ¹¹ Employers in large organisations and higher managerial
- ¹² O Higher professional occupations

- ²⁰ O Lower professional and managerial and higher supervisory
- ³⁰ O Intermediate occupations
- ⁴⁰ O Employers in small organisations and own account workers
- ⁵⁰ O Lower supervisory and technical occupations
- ⁶⁰ O Semi-routine occupations
- ⁷⁰ O Routine occupations

ns_sec_parent

ns_sec_parent

W22W26

National Statistics Socio-economic classification operational categories based on Standard Occupational Classifications 2010 (SOC2010)

- ¹⁰ Employers in large establishments
- ²⁰ O Higher managerial and administrative occupations
- ³¹ O L3.1 Traditional employees
- ³² O L3.2 New employees
- ³³ O L3.3 Traditional self-employed
- ³⁴ O L3.4 New self-employed
- ⁴¹ O L4.1 Traditional employees
- ⁴² O L4.2 New employees
- ⁴³ O L4.3 Traditional self-employed
- ⁴⁴ ^O L4.4 New self-employed
- ⁵⁰ O Lower managerial and administrative occupations
- ⁶⁰ O Higher supervisory occupations
- ⁷¹ O L7.1 Intermediate clerical and administrative occupations
- ⁷² O L7.2 Intermediate sales and service occupations
- ⁷³ O L7.3 Intermediate technical and auxiliary occupations
- ⁷⁴ O L7.4 Intermediate engineering occupations
- ⁸⁰ O Employers in small organisations
- ⁸¹ O L8.1 Employers in small establishments in industry, commerce, services etc.
- ⁸² O L8.2 Employers in small establishments in agriculture
- 90 Own account workers
- ⁹¹ O L9.1 Own account workers (non-professional)
- ⁹² O L9.2 Own account workers (agriculture)
- ¹⁰⁰ O Lower supervisory occupations

- ¹¹¹ O L11.1 Lower technical craft occupations
- ¹¹² O L11.2 Lower technical process operative occupations
- ¹²¹ O L12.1 Semi-routine sales occupations
- ¹²² O L12.2 Semi-routine service occupations
- ¹²³ O L12.3 Semi-routine technical occupations
- ¹²⁴ O L12.4 Semi-routine operative occupations
- ¹²⁵ O L12.5 Semi-routine agricultural occupations
- ¹²⁶ O L12.6 Semi-routine clerical occupations
- ¹²⁷ O L12.7 Semi routine childcare occupations
- ¹³¹ O L13.1 Routine sales and service occupations
- ¹³² O L13.2 Routine production occupations
- ¹³³ O L13.3 Routine technical occupations
- ¹³⁴ O L13.4 Routine operative occupations
- ¹³⁵ O L13.5 Routine agricultural occupations

ns_sec_analytic_parent

ns_sec_analytic_parent W22W26 National Statistics Socio-economic classification analytic classes based on Standard Occupational Classifications 2010 (SOC2010) 11 • Employers in large organisations and higher managerial 12 • Higher professional occupations 20 • Lower professional and managerial and higher supervisory 30 • 40 • Employers in small organisations and own account workers

- ⁵⁰ O Lower supervisory and technical occupations
- ⁶⁰ O Semi-routine occupations
- ⁷⁰ O Routine occupations

ns_sec_partner

W20W26

National Statistics Socio-economic classification analytic classes based on Standard Occupational Classifications 2010 (SOC2010)

- ¹⁰ O Employers in large establishments
- ²⁰ O Higher managerial and administrative occupations
- ³¹ O L3.1 Traditional employees
- ³² O L3.2 New employees
- ³³ O L3.3 Traditional self-employed
- ³⁴ O L3.4 New self-employed
- ⁴¹ O L4.1 Traditional employees
- ⁴² O L4.2 New employees

- ⁴³ O L4.3 Traditional self-employed
- ⁴⁴ O L4.4 New self-employed
- ⁵⁰ O Lower managerial and administrative occupations
- ⁶⁰ O Higher supervisory occupations
- ⁷¹ O L7.1 Intermediate clerical and administrative occupations
- ⁷² O L7.2 Intermediate sales and service occupations
- ⁷³ O L7.3 Intermediate technical and auxiliary occupations
- ⁷⁴ O L7.4 Intermediate engineering occupations
- ⁸⁰ O Employers in small organisations
- ⁸¹ O L8.1 Employers in small establishments in industry, commerce, services etc.
- ⁸² O L8.2 Employers in small establishments in agriculture
- 90 Own account workers
- ⁹¹ O L9.1 Own account workers (non-professional)
- ⁹² O L9.2 Own account workers (agriculture)
- ¹⁰⁰ O Lower supervisory occupations
- ¹¹¹ O L11.1 Lower technical craft occupations
- ¹¹² O L11.2 Lower technical process operative occupations
- ¹²¹ O L12.1 Semi-routine sales occupations
- ¹²² O L12.2 Semi-routine service occupations
- ¹²³ O L12.3 Semi-routine technical occupations
- ¹²⁴ O L12.4 Semi-routine operative occupations
- ¹²⁵ O L12.5 Semi-routine agricultural occupations
- ¹²⁶ O L12.6 Semi-routine clerical occupations
- ¹²⁷ O L12.7 Semi routine childcare occupations
- ¹³¹ O L13.1 Routine sales and service occupations
- ¹³² O L13.2 Routine production occupations
- ¹³³ O L13.3 Routine technical occupations
- ¹³⁴ O L13.4 Routine operative occupations
- ¹³⁵ O L13.5 Routine agricultural occupations

onscode

onscode

Office for National Statistics parliamentary constituency identifier

respdate

respdate

Response date (for rolling waves)

W15W16

W5W8W12W19

CampaignDay

CampaignDay

Numeric campaign response day (for rolling waves)

riskScale

riskScale

W5W8W12W19

W8W20

We will now ask you to imagine four different situations. Each time we will ask you to choose between a guaranteed payment and an even (50-50) chance of getting £300 or getting nothing.

Please imagine the following situation. You can choose between a guaranteed payment of...., or having an even (50-50) chance of getting £300 or getting nothing.

(The first round is a choice between a 50/50 chance of £300 or a guaranteed payment of £160. Subsequent rounds are determined by choices made in the previous rounds. The routing of the rounds and the final score as coded in the riskScale variable is shown below, higher scores mean more risk taking)

Round A	Round B	Round C	Round D	riskScale
			300	16
			300	15
		300		
		280		
			300	14
			260	13
	300			
	240			
			300	12
			220	11

300	10
180	9

300 2

20 1

changeView

changeView

W12W13

W12: Has anything happened in the last few days that has changed your view of any of the main political parties?

W13: Did anything happen during the election campaign that changed your view of any of the main political parties?

- ° o No
- ¹ O Yes
- 99 O Don't know

changeViewDetail

changeViewDetail

And, what was that? (Please write in)

W12W13

taxSpend

taxSpend	GRID	W14	W15W18W20W2
			2W23W26W27W

28

Using the 0 to 10 scale below, where the end marked 0 means that government should *cut taxes a lot and spend much less on health and social services*, and the end marked 10 means that government should *raise taxes a lot and spend much more on health and social services*, where would you place yourself and the other parties on this scale?

Using the 0 to 10 scale below, where the end marked 0 means that government should <i>cut taxes a lot and spend much less on health and social services</i>, and the end marked 10 means that government should <i>raise taxes a lot and spend much more on health and social services</i>, where would you place <i>yourself</i> on this scale? W15W18W20W21

taxSpendSelf	Yourself W15W18W20W22W23W25W26W27W28
taxSpendCon	Conservatives W15W18W20W21W23W25W26W27W28
taxSpendLab	Labour W15W18W20W21W23W25W26W27W28
taxSpendLD	Liberal Democrats
taxSpendUKIP	UKIP
taxSpendSNP if country==2	SNP
taxSpendPC if country==3	Plaid Cymru
taxSpendGreen	Greens

COLUMNS

0	0	0 – Government should cut taxes a lot and spend much less on health and social services
1	0	1
2	0	2
3	0	3
4	0	4
5	0	5
6	0	6
7	0	7
8	0	8
9	0	9
10	0	10 – Government should increase taxes a lot and spend much more on health and social services
9999	0	Don't know

overseasAid

nhsEU	DYNGRID	W14
The government will spend £350 million more even	ery week on the NHS as a result of Brexit	

Roworder randomize

nhsEU	Britain should stop all government spending on overseas aid			
1		 Strongly disagree 		
2		o Disagree		
3	 Neither agree nor disagree 		disagree	
		⁴ O	А	
	5	 Strongly agree 		
9999		○ Don't know		

homeOwn

homeOwn

homeOwn

Which of these applies to your home?

1	0	Owned outright
2	0	Own with a mortgage
3	0	Rented from local authority
4	0	Rented from private landlord
5	0	It belongs to a housing Association
9999	0	Don't know

homeOwn2

W23W25W2 SINGLE CHOICE 6W27

SINGLE CHOICE

W14

Which of these applies to your home?

- 6 0 I live rent free in a family member or friend's home
- 1 0 I own it outright
- 2 0 I own it with a mortgage
- 3 0 I rent it from a local authority
- 4 0 I rent it from a private landlord
- 5 0 I rent it from a Housing Association
- 9999 o Don't know

homeamtb

homeAmtb if homeOwn==1 or homeOwn==2

SINGLE CHOICE

W14W23W25W 26W27

Please pick the approximate value of your home:

- 1 o £0-£49,999
- 2 o £50,000-£99,999
- 3 o £100,000-£149,999
- 4 o £150,000-£199,999
- 5 o £200,000-£249,999
- 6 o £250,000-£299,999
- 7 o £300,000-£399,999
- 8 o £400,000-£499,999
- 9 o £500,000-£599,999
- 10 o £600,000-£699,999
- 11 o £700,000-£799,999
- 12 o £800,000-£899,999
- 13 o £900,000-£999,999
- 14 o £1 million or above
- 9999 o Don't know / Prefer not to say

	-	seYear if (homeOwn2==1 or vn2==2) and getsNewPlayground==1	{open-intrange 1900 2022 rows=1 cols=20 left="" dk = 1}	W23
I	n what yea	ar did you first own a home?		
I	homeFin	ance	SINGLE CHOICE	W23W25W26
		ed it, how much money could someone in your fauch as a house?	amily either lend or give	you for a major
1	0	No one in my family could lend me money		
2	0	Less than £5,000		
3	0	£5,000-£9,999		
4	0	£10,000-24,999		
5	0	£25,000-£49,999		
6	0	£50,000-£74,999		

8 o £100,000-£149,999

0

7

- 9 o £150,000-£199,999
- 10 o £200,000 or above
- 9999 o Don't know / Prefer not to say

£75,000-£99,999

inheritMoney

Are you likely to inherit any money or property in the future?

SINGLE CHOICE W23W25W26

- 0 o No
- 9999 o Don't know

inheritChangeCircs if inheritMoney==1

SINGLE CHOICE W23W25W26

W14

OPEN TEXTBOX

Will the inheritance be a major change to your financial circumstances?

1	0	Yes
0	0	No
9999	0	Don't know

mortgagePayment

mortgagePayment if homeOwn==2

Please estimate the proportion (%) of household income, after tax, spent on your mortgage per month:

secondHome

secondHome if homeOwn==1 or				
hor	homeOwn==2 SINGLE CHOICE W14			
Do you and/or your partner (if applicable) own any other property?				
1	0	No, I/we do not own another property		
2	0	Yes: I/we own another property with a mortgage		
3	0	Yes: I/we own another property outright (without a	a mortgage)	
9999	0	Don't know		

secondHomeAmtb

secondHomeAmtb if secondHome==2 or secondHome==3

SINGLE CHOICE W14

Please pick the approximate value of your second home:

1	0	£0-£49,999
2	0	£50,000-£99,999
3	0	£100,000-£149,999
4	0	£150,000-£199,999
5	0	£200,000-£249,999
6	0	£250,000-£299,999
7	0	£300,000-£399,999
8	0	£400,000-£499,999
9	0	£500,000-£599,999
10	0	£600,000-£699,999
11	0	£700,000-£799,999
12	0	£800,000-£899,999
13	0	£900,000-£999,999
14	0	£1 million or above
9999	0	Don't know / Prefer not to say

rentPayment

rentPayment if homeOwn==3 or homeOwn==4 or homeOwn==5

OPEN TEXTBOX

W14

Please estimate the proportion (%) of your household income, after tax, spent on your rent per month:

buyHomeFuture

buyHomeFuture if homeOwn==3 or homeOwn==4 or homeOwn==5

SINGLE CHOICE

W14W23W25 W26

Do you expect to be able to purchase a home in the next 5 to 10 years?

1	0	I do not want to purchase a home
2	0	No, I will not be able to purchase a home
3	0	Yes, I will be able to buy with a mortgage
4	0	Yes, I will be able to buy a home outright
5	0	Other
9999	0	Don't know / Prefer not to say

savings

	r ings vou and,	/or your partner (if applicable) have any savings?	SINGLE CHOICE	W14W23W25W 26W27
1	0	Yes		
0	0	No		
9999	0	Don't know / Prefer not to say		
savingsAmtb				
secondHomeAmtb if savings==1 W14 SINGLE CHOICE			W14W23W25W 26W27	

Please pick the approximate value of your household savings:

1	0	£0-£99
2	0	£100-£499
3	0	£500-£999
4	0	£1,000-£1,999
5	0	£2,000-£2,999
6	0	£3,000-£4,999
7	0	£5,000-£9,999
8	0	£10,000-£14,999
9	0	£15,000-£19,999
10	0	£20,000-£29,999
11	0	£30,000-£39,999
12	0	£40,000-£49,999

13	0	£50,000-£74,999
14	0	£75,000-£999,999
15	0	£100,000-£149,999
16	0	£150-000-£199,999
17	0	£200,000 or above
9999	0	Don't know / Prefer not to say

debt

det	debt SINGLE CHOICE W14				
Do y	Do you and/or your partner (as applicable) have any debts, not including a mortgage or student loans?				
1	0	Yes			
0	0	No			
9999	0	Don't know / Prefer not to say			
debtAmtb					
debtAmtb if debt==1 SINGLE CHOICE W14					
Please pick the approximate value of your household savings:					

0	£0-£99
0	£100-£499
0	£500-£999
0	£1,000-£1,999
0	£2,000-£2,999
0	£3,000-£4,999
0	£5,000-£9,999
0	£10,000-£14,999
0	£15,000-£19,999
0	£20,000-£29,999
0	£30,000-£39,999
0	£40,000-£49,999
0	£50,000-£74,999
0	£75,000-£999,999
0	£100,000-£149,999

16 o £150-000-£199,999

17 o £200,000 or above

9999 o Don't know / Prefer not to say

studentloan

	dentlo ou curre	an ently have a student loan?	SINGLE CHOICE	W14		
1	0	Yes				
0	0	No				
9999	0	Don't know / Prefer not to say				
borr	rowEs	ssentials				
bor	rowEs	sentials		W14W23W25W		
			SINGLE CHOICE	26W27		
	Have you needed to borrow money in the last year to pay for household bills, groceries, or other essential day-to-day items?					
1	0	Yes				
0	0	No				
9999	0	Don't know / Prefer not to say				

smallEmergency

sr	mallEm	ergency	W14 MULTIPLE CHOICE	1W2 7
		nat you have an emergency expense that costs £300. now would you pay for this expense? *Please select a	•	nancial
1	0	Use savings / current account		
2	0	Take out a loan		
3	0	Sell something		

- 4 0 Borrow from friends or family
- 5 0 I could not come up with £300 right now
- 9999 o Don't know

smallEmergency2

smallEmergency2

MULTIPLE CHOICE W23W25W26

Suppose that you have an emergency expense that costs £300. Based on your current financial situation, how would you pay for this expense? *Please select all that apply*

1	0	Use savings / current account
6	0	Put it on a credit card and pay it off over time
2	0	Take out a loan
3	0	Sell something
4	0	Borrow from friends or family
5	0	I could not come up with £300 right now
9999	0	Don't know

numChildren

IIIIII	namennaren					
nur	numChildren SINGLE CHOICE W14					
Ном	How many children do you have (including adult children)?					
now	, many					
0	0	0				
1	0	1				
2	0	2				
3	0	3				
4	0	4				
5	0	5				
5	0	More than 5				
9999	0	Prefer not to say				
youngestChild						
youngestChild if numChildren =						
1,2,3,4,5,6 OPEN TEXTBOX W14						
Wha	What is the age of your youngest child?					

oldestChild

oldestChild if numChildren = 2,3,4,5,6

OPEN TEXTBOX

W14

What is the age of your oldest child?

worryEconSecurity

worryEconSecurity

W14W23W24 SINGLE CHOICE W25W26W27

How worried are you about your and your family's economic security?

0	0	0 – Not worried at all
1	0	1
2	0	2
3	0	3
4	0	4
5	0	5
6	0	6
7	0	7
8	0	8
9	0	9
10	0	10 – Very worried
9999	0	Don't know

moreParl

moreParl

MULTIPLE

W14

From which of the following groups, if any, would you most like to see more MPs in Parliament be drawn? *Please select up to two*.

ROWS

moreParl_1	People who come from the area they represent
moreParl_2	Working-class people
moreParl_3	Women
moreParl_4	People with disabilities
moreParl_5	Young people under 30
moreParl_6	Ethnic minorities
moreParl_7	Christians
moreParl_8	Gay, lesbian, bisexual or, transgender people (LGBT)
moreParl_9	Muslims
moreParl_10	People with university degrees
moreParl_111	None of these

COLUMNS

¹ O Yes

- ° 0 No
- 99 99 O Don't know

propMP1

propMD1		
propMP1	PLACEMENT	W14
Roughly what proportion of MF	Ps in the Westminster Parliament do you think are t	he following?
ROWS		
propMPLocal	From the area they represent	
propMPWC	Working-class	
propMPFemale	Female	
propMPDisab	Disabled	
propMPYoung	Under 30	
COLUMNS		
⁰ 0 0- None of them		

- $_{0}^{10}$ 0 100- All of them
- 99 99 O Don't know

propMP2

propMP2	PLACEMENT	W14
And roughly what proportion of Westman	inster MPs do you think are the following?	
ROWS		
propMPRace	Ethnic minority	
propMPChrist	Christian	
propMPLGBT	LGBT	
propMPMuslim	Muslim	
propMPDegree	University educated	
COLUMNS ° O 0- None of them		
¹⁰ 0 100- All of them		

99 99 O Don't know

impSelfGrid

impSelfGrid	DYNAMIC GRID	W14
How important are the	following to your sense of who you are?	
ROWS		
impOcc	Your occupation	
impRace	Your ethnic or racial background	
impRelig	Your religion	
impLocal	Your local area	
impGender	Your gender	
impAge	Your age and life stage	
impEd	Your level of education	
impGay	Your sexual orientation	

COLUMNS

Not at all important
 Not very important
 O Important
 O Very important
 O Vory important

groupempathy

groupempathy

DYNAMIC GRID

W14

We are interested in how you feel about people from other groups in our society. How well do the following phrases describe you?

ROWS

groupempathy1	I sometimes try to better understand people of other racial or ethnic groups by imagining how things look from their perspective.
groupempathy2	Before criticizing somebody from another racial or ethnic group, I try to imagine how I would feel if I were in their place.
groupempathy3	I often have tender, concerned feelings for people from another racial or ethnic group who are less fortunate than me.
groupempathy4	When I see someone being taken advantage of due to their race or ethnicity, I feel protective towards them.

COLUMNS

- ¹ O Does not describe me well at all
- ² O Describes me slightly well
- ³ O Describes me moderately well
- ⁴ O Describes me very well
- 5 O Describes me extremely well

basicEmpathy

DYNAMIC GRID

How much do you agree or disagree with the following statement?

ROWS	
empathy1	I can usually figure out when my friends are scared
empathy2	I can usually realize quickly when a friend is angry
empathy3	I can usually figure out when people are cheerful
empathy4	I am not usually aware of my friends' feelings
empathy5	When someone is feeling 'down' I can usually understand how they feel
empathy6	After being with a friend who is sad about something, I usually feel sad
empathy7	My friends' unhappiness doesn't make me feel anything
empathy8	Other people's feelings don't bother me at all
empathy9	I don't become sad when I see other people crying
empathy10	My friends' emotions don't affect me much

COLUMNS

- ¹ O Strongly disagree
- ² O Disagree
- ³ O Agree
- ⁴ O Strongly agree
- 99 99 O Don't know

childvalues

childvalues

MULTIPLE

W14

Here is a list of qualities that children can be encouraged to learn at home. Which, if any, do you consider to be especially important? *Please choose up to five*

ROWS

childvalues_1	Independence
childvalues_2	Hard work
childvalues_3	Feeling of responsibility
childvalues_4	Imagination
childvalues_5	Tolerance and respect for other people
childvalues_6	Thrift, saving money and things
childvalues_7	Determination, perseverance
childvalues_8	Relgious faith
childvalues_9	Unselfishness
childvalues_10	Obedience

COLUMNS

¹ O Yes

° 0 No

99 99 O Don't know

zeroSum

zeroSum	DYNAMIC GRID W14
How much do you agre	e or disagree with the following statement?
ROWS	
zeroSum7	The only way to make someone better off is to make someone else worse off
zeroSum11	Everyone can be a winner at the same time
zeroSum 5	Life isn't about winners and losers, everyone can do well
zeroSum9	There are ways to make everyone better off without anyone losing out
zeroSum1	One person's loss is another person's gain
zeroSum4	There's only so much to go around. Life is about how big a slice of the pie you can get.

COLUMNS

- ¹ O Strongly disagree
- ² O Disagree
- ³ O Neither agree nor disagree
- ⁴ o Agree
- ^₅ O Strongly agree
- 99 99 O Don't know

forcedSubjClass

forcedSubjClass	SINGLE CHOICE	W14
If you had to choose, would you say your are		
¹ O Middle class		

² O Working class

KnowGridF2F

knowf2fGrid	DYNAMIC GRID	W11 W12W14W15W17W27
Please tell me if you think that the and skip to the next one.	e following statements are true or fals	e. If you don't know, just say so
ROWS		
knowf2f1	Polling stations close at 10.00pm on	election day.
knowf2f2	No-one may stand for parliament un	less they pay a deposit.
knowf2f3	Only taxpayers are allowed to vote in	n a general election.
knowf2f4	The Liberal Democrats favour a syster representation for Westminster election	
knowf2f5	MPs from different parties are on pa	rliamentary committees.
knowf2f6	The number of members of parliame	ent is about 100

COLUMNS

- ⁰ o False
- ¹ O True
- 99 0 Don't know

handleCorona

SINGLE

W20W21W22W23

How well do you think the UK Government has handled the coronavirus outbreak in Britain?

- ¹ O Very badly
- ² O Fairly badly
- ³ O Neither well nor badly
- ⁴ Fairly well
- ⁵ Very well
- 99 O Don't Know

handleCoronaLab

SINGLE

W20W21W22W23

How well do you think a Labour Government would have handled the coronavirus outbreak in Britain?

- ¹ O Very badly
- ² O Fairly badly
- ³ O Neither well nor badly
- ⁴ Fairly well
- ^₅ O Very well
- 99 O Don't Know

coronaMeasures

MULTIPLE

W20W21

Which of these measures, if any, do you think Britain should currently be taking to tackle coronavirus? *Please tick all that apply*

ORDER = RANDOMIZE

coronaMeasures_1	Encouraging people to wash their hands more often
coronaMeasures_2	Recommending people keep more than two metres away from other people
coronaMeasures_3	Only allowing essential shops (e.g. supermarkets, pharmacies, post offices etc) to stay open
coronaMeasures_4	Banning people from leaving their homes except for essential work, grocery shopping and accessing medical care
coronaMeasures_5	Banning gatherings of more than two people
coronaMeasures_none	None of these
coronaMeasures_none O	None of these Yes

coronaMeasures2

MULTIPLE

W20W21W22

And which of these measures, if any, do you think Britain should currently be taking to tackle coronavirus? *Please tick all that apply*

ORDER = RANDOMIZE

coronaMeasures	52_1	Imprisoning people who do not follow the coronavirus rules
coronaMeasures	52_2	Fining people who do not follow the coronavirus rules
coronaMeasures	52_3	Closing schools
coronaMeasures	52_4	Requiring people to wear masks in public
coronaMeasures	52_5	Asking people to download an app to track who they have been in contact with
coronaMeasures	2_none	None of these
° 0		Yes
¹ O		No
99 99 O		Don't Know

coronaMeasures3

MULTIPLE

W22

And which of these measures, if any, do you think Britain should currently be taking to tackle coronavirus? *Please tick all that apply*

ORDER = RANDOMIZE

coronaMeasures3_1	Requiring proof of vaccination ('vaccine passports') to attend pubs, restaurants and entertainment venues
coronaMeasures3_2	Requiring frontline NHS staff to get vaccinated
coronaMeasures3_3	Requiring children to wear masks in schools
coronaMeasures3_4	Encouraging people to work from home where possible
coronaMeasures3_5	Banning non-essential international travel
coronaMeasures3_none	None of these
° 0	Yes
¹ O	No
99 99 O	Don't Know

govtHandlingGrid

DYNAMIC GRID Roworder = randomize

W20W21W22

How well do you think the UK government has handled:

ROWS		
govtHandlelockdown W20W21W22	The coronavirus lockdown	
govtHandlePPE W20W21W22	The provision of Personal Protective Equipment (PPE) for health workers	
govtHandleTesting W20W21W22	The testing of the population for coronavirus	
govtHandleTrace W21W22	Tracing the contacts of people testing positive for coronavirus	
govtHandleVaccine W21W22	The roll out of the coronavirus vaccines	
¹ O Very badly		
² O Fairly badly		
³ O Neither well nor badly		

- ⁴ O Fairly well
- ^₅ O Very well
- 99 O Don't Know

ul	٢CO	VIDPerform SINGLE W21
Нс	ow w	vell has the UK performed overall in dealing with the coronavirus crisis?
1	0	Very badly
2	0	Quite badly
3	0	Neither well nor badly
4	0	Quite well
5	0	Very well
99 99	0	Don't Know

gr	eer	BMarkDV	GRID Roworder = randomize	W21			
То	wha	at extent are the following t	he result of decisions taken by the UK	government?			
ROW	ROWS						
de	deathTollGovFaultDV		The coronavirus lockdown				
va	vaccineGovFaultDV		The provision of Personal Protective Equipment (PPE) for health workers				
covidalIDV		IIDV	The testing of the population for coronavirus				
0	0	Not at all due to government decisions					
10	0	• Entirely due to government decisions					
3	0	• Neither well nor badly					
99 99							

brexitExpVaccine if brexitExp ==1

SINGLE Roworder = randomize W2

W21

It is now more than a year since the UK left the European Union. Some people have argued that being outside of the EU has allowed Britain to move quickly in rolling out COVID-19 vaccinations. By the end of April, 51% of the UK population had received at least one dose of a COVID-19 vaccination, compared to only 24% of the EU population.

Regardless of how you voted in the 2016 referendum, do you think Brexit has been good or bad for Britain?

- ¹ O Mainly bad
- ² O Slightly more bad than good
- ³ O Equally good and bad
- ⁴ O Slightly more good than bad
- ^₅ o Mainly good
- 99 O Don't Know

brexitExpTrade if brexitExp ==2

SINGLE Roworder = randomize W

W21

It is now more than a year since the UK left the European Union. Some people have argued that being outside of the EU has harmed the British economy. In January 2021, exports of goods to the EU fell by £5.6 billion (40.7%).

 Regardless of how you voted in the 2016 referendum, do you think Brexit has been good or bad for Britain?

- ¹ O Mainly bad
- ² O Slightly more bad than good
- ³ O Equally good and bad
- ⁴ O Slightly more good than bad
- ^₅ O Mainly good
- 99 O Don't Know

handleCoronavirusRetro

SINGLE

W21

Thinking back to *this time last year*, how well do you think the UK Government had handled the coronavirus outbreak in Britain?

- 5 o Very well
- ⁴ O Fairly well
- ³ O Neither well nor badly
- ² O Fairly badly
- ¹ O Very badly
- 99 o Don't Know

st	raiı	Handle SINGLE W21			
va	Some scientists think that alternative strains of the coronavirus may be partially resistant to the vaccine, and additional measures may be required to control the virus. How well do you think the UK government would handle new strains of coronavirus?				
5	0	Very well			
4	0	Fairly well			
3	0	Neither well nor badly			
2	0	Fairly badly			
1	0	Very badly			
00					

99 O Don't Know

handleCoronavirusRetro

SINGLE

W21

Thinking back to *this time last year*, how well do you think the UK Government had handled the coronavirus outbreak in Britain?

- 0 O Not at all due to government decisions
- ¹⁰ O Entirely due to government decisions
- ³ O Neither well nor badly
- 99 O Don't Know

scotGovtHandle if country==2

DYNAMIC GRID Roworder = randomize

W20W21W22

How well do you think the ******Scottish government****** has handled:

ROWS

scotgovtHandlelockdown W20W21W22	The coronavirus lockdown
scotgovtHandlePPE W20W21W22	The provision of Personal Protective Equipment (PPE) for health workers
scotgovtHandleTesting W20W21W22	The testing of the population for coronavirus
scotgovtHandleTrace W21W22	Tracing the contacts of people testing positive for coronavirus
scotgovtHandleVaccine W21W22	The roll out of the coronavirus vaccines

- ¹ O Very badly
- ² O Fairly badly
- ³ O Neither well nor badly
- ^₄ O Fairly well
- ⁵ o Very well
- 99 O Don't Know

welshGovtHandle if country==3

DYNAMIC GRID Roworder = randomize

W20W21

How well do you think the ******Welsh government****** has handled:

ROWS welshgovtHandlelockdown W20W21	The coronavirus lockdown		
welshgovtHandlePPE W20W21	The provision of Personal Protective Equipment (PPE) for health workers		
welshgovtHandleTesting W20W21	The testing of the population for coronavirus		
welshgovtHandleTrace W21	Tracing the contacts of people testing positive for coronavirus		
welshgovtHandleVaccine W21	The roll out of the coronavirus vaccines		
¹ O Very badly			
² O Fairly badly			
³ O Neither well nor badly			
⁴ o Fairly well			
⁵ o Very well			

99 99 O Don't Know

worriedCoronaGridGRIDW20How worried are you about....

ROWS

worryCoronaHealth	You, or someone you are close to, catching coronavirus
worryCoronaEcon	The impact of coronavirus on the economy
worryCoronaPub	The impact of coronavirus on your way of life

0	0	0: Not at all worried
1	0	1
2	0	2
3	0	3
4	0	4
5	0	5
6	0	6
7	0	7
8	0	8
9	0	9
10	0	10: Extremely worried
99 99	0	Don't Know

CV	F	C		n
		-	-	

GRID

W20W21W22W23

Some people think that the government should do everything it can to **reduce the number of coronavirus infections**, even if it greatly damages the economy. Others think that the government should try to **save the economy**, even if it increases the number of coronavirus infections. Where would you place yourself and the parties on this scale?

ROWS	
cvEconSelf	Yourself
cvEconCon	Conservatives
cvEconLab	Labour
cvEconLD	Liberal Democrats (not W23)
cvEconSNP if country==2	SNP
cvEconPC if country==3	Plaid Cymru (not W23)
cvEconGreen	Greens (not W23)
cvEconBrexit	Reform UK W21W22

 $^{\rm o}$ $\,$ $\,$ $\,$ $\,$ $\,$ 0: Reduce infections even if it damages the economy

- ¹ 0 1
- ² 0 2
- ³ 0 3
- ⁴ 0 4
- ⁵ o 5
- ⁶ 0 6
- ⁷ 0 7
- ⁸ 0 8
- ° 0 9
- ¹⁰ O 10: Save the economy even if it increases infections
- 99 99 O Don't Know

cvFreedom	GRID	W20
Some people think that the government should de coronavirus infections, even if it means placing ** that **personal freedom should be protected**, infections. Where would you place yourself on the	restrictions on person even if it increases the	al freedom**. Others think

ROWS

cvFreedomyourself		domyourself Yourself
0	0	0: Restrict personal freedom to reduce infections
1	0	1
2	0	2
3	0	3
4	0	4
5	0	5
6	0	6
7	0	7
8	0	8
9	0	9
10	0	10: Protect personal freedom even if it increases infections
99 99	0	Don't Know

ru	Inni	ingTheCountry	DYNGRID	W20		
lt i	s ev	ery citizen's duty to follow	the coronavirus rules			
	ROW ORDER = RANDOMIZE dutyCorona It is every citizen's duty to follow the coronavirus rules					
1	0	Strongly disagree				
2	0	Disagree				
3	0	Neither agree nor disagre	e			
4	0	Agree				
5	0	Strongly agree				
99 99	0	Don't Know				

more	moreChildcare MULTIPLE W21				
Have you provided additional childcare because of school or nursery closures due to the coronavirus pandemic?					
1	Yes, a lot more				
2	Yes, a bit more				
3	No more than usual				
9999	Don't know				

dependentsCoronavirus if not [None of the above] in				
dependents			SINGLE	W20
Are you spending more time caring for th		ending more time caring for then	n since the coronaviru	s outbreak started?
0	0	No		
1	0	Yes		

9999 o Don't know

workHomeCoronaSelf if workingStatus in [1,2,3,9]				
			SINGLE	W20
Have y	ou st	arted working from home as a result o	of the coronavirus out	break?
0	0	No		
1	0	Yes		
3	0	I already regularly worked at home		

9999 o Don't know

workHomeCoronaPartner if workingStatusPartner in [1,2,3,9]

SINGLE

W20

Have they started working from home as a result of the coronavirus outbreak?

0	0	No
1	0	Yes
3	0	They already regularly worked at home
9999	0	Don't know

hhin	com	SINGLE W20
Has yo	our h	ousehold monthly income changed since the coronavirus outbreak?
1	0	It is less than half of what it was
2	0	It has decreased by between a quarter and a half
3	0	It has decreased by less than a quarter
4	0	It hasn't changed
5	0	It has increase
9999	0	Don't know

covidLifeQual SINGLE W21 Overall, would you say that your quality of life during the coronavirus crisis in 2020 was higher or lower than normal? 1 Higher than normal times 0 2 About the same 0 3 Lower than normal times 0 9999 Don't know/prefer not to say 0

stoppedWork		MULTIPLE	W20	
Has your household	d monthly income chan	ged since the coronaviru	is outbreak?	
stoppedWork_1	You personally			

stoppedWork_2		Someone in your household
stoppedWork_1 11		Neither of these
0	0	Yes
1	0	No
9999	0	Don't know

stoppedWorkPaySelf if 1 in stoppedWork

MULTIPLE

W20

W20

Did you continue receiving some pay for that job while you stopped working?

1	0	Received full pay
2	0	Received some pay
3	0	Did not receive any pay
9999	0	Don't know
	••••••	

stoppedWorkPayHH if 2 in stoppedWork MULTIPLE

You said that other members of your household were told to stop working. Did they continue receiving some pay for their job while they stopped working? *Tick all that apply*

stoppedWorkPayHH _1	Received full pay
stoppedWorkPayHH _2	Received some pay
stoppedWorkPayHH _3	Did not receive any pay

incomeGuaranteePersonal

GRID-check

W20

Have you personally or has someone else in your household received any of the following forms of government financial support *as a result of the coronavirus outbreak*?

ROWS

incomeGuaranteePersonal_1	Coronavirus Job Retention Scheme (for furloughed employees)
incomeGuaranteePersonal_2	Coronavirus Self Employment Income Support Scheme
incomeGuaranteePersonal_3	Universal credit
incomeGuaranteePersonal_4	Other state benefits
incomeGuaranteePersonal_111	No, none of these
° 0 No	
¹ O Yes	

99 O Don't Know

incomeGuaranteeHH	GRID-check W20
	one else in your household received any of the following forms of a result of the coronavirus outbreak*?
ROWS	
incomeGuaranteeHH_1	Coronavirus Job Retention Scheme (for furloughed employees)
incomeGuaranteeHH _2	Coronavirus Self Employment Income Support Scheme

incomeGuaranteeHH _3 Universal credit

incomeGuaranteeHH _4 Other state benefits

incomeGuaranteeHH _111 No, none of these

° 0 No

- ¹ O Yes
- 99 O Don't Know

CVsu	spect	MULTIPLE	W20W21W22W23
	dless of whether they have pronavirus? *Tick all that ap	been tested, do you think that any of t	he following have probably
ROWS			
CVsus	pect_1	You	
CVsuspect _2		Close family members (parent, grandparent, brother, sister, child, or partner)	
CVsus	pect_3	Anyone else you are very close to	
CVsuspect _none		None of these	
0 O	No		
¹ O	Yes		
99 99 O	Don't Know		

cvSeveritySelf if 1 in CVsuspect

SINGLE

W20W21W22W23

How badly were you affected?

- ¹ O Could still do all daily activities
- ² o Had to stop some daily activities
- ³ O Most daily activities were not possible
- ⁴ O Required hospitalisatio
- ⁵ O Required ventilation
- 99 O Don't Know

cvSeverityFamily if CVsuspect.has_any([2])

SINGLE

W20W21

You said that a close family member probably had coronavirus. How badly were they affected? *If more than one person falls into the categories, pick the option that applies to the most seriously affected person*

- ¹ O Could still do all daily activities
- ² O Had to stop some daily activities
- ³ O Most daily activities were not possible
- ⁴ O Required hospitalisatio
- ⁵ O Required ventilation
- ⁶ O They passed away
- 99 O Don't Know

cvSeverityClose if CVsuspect.has_any([3])

SINGLE

W20W21

You said that someone else close to you probably had coronavirus. How badly were they affected? *If more than one person falls into the categories, pick the option that applies to the most seriously affected person*

ROWS

- ¹ O Could still do all daily activities
- ² O Had to stop some daily activities
- ³ O Most daily activities were not possible
- ⁴ O Required hospitalisatio
- ⁵ O Required ventilation
- ⁶ O They passed away
- 99 O Don't Know

coronaDied if cvSeverityFamily!=6 and cvSeverityClose!=6	SINGLE	W20W21	
Has someone you personally know die	d as a result of coronavirus?		

10005				
0	No			
0	Yes			
0	Don't Know			
	0 0			

coronaDied2

			SINGLE	W22W23
На	IS SO	meone you personally know died as a resu	ult of coronavirus?	
ROW	/S			
0	0	No		
1	0	Yes		
99 99	0	Don't Know		
Va	icci	nated	SINGLE	W21
Have you received at least one dose of a coronavirus vaccine or booked a vaccination appointment?				

0	C	C	No		
1	C	C	Yes, received a dose		
2	C	C	Yes, booked an appointment		
9 9	9 9 C	C	Don't Know		

vaccinated2	SINGLE	W22	
Have you received any coronavirus vaccine?			

ROWS

1	0	Yes, one dose
2	0	Yes, two doses
3	0	Yes, three doses (a booster)
4	0	I haven't received any coronavirus vaccine dose
99 99	0	Don't Know

vaccinated3	SINGLE	W23
Have you received any coronavirus vaccine?		

1000	5	
1	0	Yes, one dose
2	0	Yes, two doses
3	0	Yes, three or more doses (a booster/additional dose)
4	0	I haven't received any coronavirus vaccine dose
99 99	0	Don't Know

Vá	accin	eHesitant if ated==3 ou take a coronavirus vacci	SINGLE ne if it is offered to you?	W21		
ROV	٧S					
0	0	No				
1	0	Yes				
99 99	0	Don't Know				
hesitantReason if vaccineHesitant==2 MULTIPLE W21W22				W21W22		

Which, if any, of the following reasons explain why you wouldn't take a vaccine for COVID-19 if it was offered to you? *tick all that apply*

1	0	Official advice (from the government or my doctor) says it may not be safe for me to take it
2	0	I do not think it is safe
3	0	I do not think it will work
4	0	I am against vaccines in general
5	0	I don't think I need it
6	0	Other
0	0	None of these
99 99	0	Don't Know

highRiskMedical

MULTIPLE

W20W21

As far as you know, do any of the following conditions apply to you, close family members (parent, grandparent, brother, sister, child, or partner) or someone else you are very close to? <
>><
br/>>> Moderate to severe asthma<
>> Chronic lung disease<
br/>>> Serious heart condition<
>> Any condition which weakens your immune system<
br/>>> Receiving treatment which weakens your immune system<
br/>>> Diabetes<
br/>>> Renal failure<
br/>>> Liver disease<
br/>>> Any other serious condition which is not well controlled<
br/>>>

ROWS	
highRiskMedical _1	You
highRiskMedical _2	Close family member(s)
highRiskMedical_3	Someone else you are very close to
highRiskMedical _111	None of these
° o No	
¹ o Yes	

99 O Don't Know/Prefer not to say

highRiskLetter

MULTIPLE

W20

And have you, close family members (parent, grandparent, brother, sister, child, or partner) or anyone else you are very close to received a letter from the NHS telling them they were **at high risk from coronavirus**?

ROWS	
highRiskLetter _1	You
highRiskLetter _2	Close family member(s)
highRiskLetter _3	Someone else you are very close to
highRiskLetter _111	None of these
° 0 No	
¹ o Yes	

99 O Don't Know/Prefer not to say

govtCorpSupport

W20

Some people feel the government should provide all the financial support large companies need to survive the coronavirus crisis. Other people feel the government should let large companies deal with the crisis on their own. Where would you place yourself on this scale?

- Government should leave large companies to deal with the crisis on their own
- ² O
- ² O
- ³ O
- ⁴ O
- 5 O
- ⁶ O
- ⁷ 0
- ⁸ 0
- ⁹ O
- ¹⁰ O Government should provide all the financial support large companies need to survive the crisis
- 99 O Don't Know

lockdownApproval

W20

In March, the government ordered a "lockdown" requiring people to stay at home most of the time to help reduce the spread of the coronavirus. A lockdown like this substantially reduces economic activity. How strongly do you support or oppose a lockdown being in place at this time?

0	0	Strongly oppos	e lockdown
---	---	----------------	------------

- ² O
- ² O
- ³ O
- ⁴ O
- ⁵ O
- ⁶ O
- ⁷ O
- ⁸ O
- ⁹ O
- ¹⁰ O Strongly support lockdown

99 O Don't Know

benchmarkCorona if getsBrandenburg==1

PLACEMENT

W20W21W22

How do you rate each of these countries' responses to the coronavirus outbreak?

order=randomize dk=1 benchCoronaUK UK benchCoronaSweden Sweden benchCoronaKorea South Korea benchCoronaGermany Germany benchCoronaChina China benchCoronaltaly Italy benchCoronaUSA USA 0 Very bad 100 Very good 9999 0 Don't know

benchm	benchmarkCoronaExp if benchmarkExp==1 PLACEMENT W21			
0		n organisation data, COVID-19 has caused 127,500 deaths in the UK. How has handled the coronavirus outbreak?		
benchCord	onaExpUK1	UK		
0	0	Very poorly		
100	0	Very well		
9999	0	Don't know		

	narkCoronaExp narkExp==2	PLACEMENT W21
	deaths in the USA. H	rganisation data, COVID-19 has caused 127,500 deaths in the UK, and How well do you think the UK and USA have handled the coronavirus
benchCor	ronaExpUK2	UK
benchCo	ronaExpUSA2	USA
0	0	Very poorly
100	0	Very well
9999	0	Don't know

benchmarkCoronaExp3 if benchmarkExp==3 PLACEMENT W21 According to World Health Organisation data, COVID-19 has caused 1,900 deaths per million people in the UK. How well do you think the UK has handled the coronavirus outbreak? benchCoronaExpUK3 UK 0 o 100 o Very well

9999	0	Don't know

	narkCoronaExp narkExp==4	4 if	PLACEMENT	W21	
the UK an		million people in		used 1,900 deaths ell do you think the	per million people in UK and USA have
benchCor	onaExpUK4	UK			
benchCor	onaExpUSA4	USA			
0	0	Very poorly			
100	0	Very well			
9999	0	Don't know			

benchmarkVaccineExp1 if benchmarkExp==5 PLACEMENT W21 According to official data, 51% of the UK population have received at least one dose of a COVID-19 vaccine. How well do you think the UK has handled the rollout of coronavirus vaccines? benchVaccineExpUK1 UK 0 Very poorly 0 100 0 Very well 9999 0 Don't know

	narkVaccineExp narkExp==6	2 if PLACEMENT W21
vaccine, v	whilst 44% of the US	of the UK population have received at least one dose of a COVID-19 population have received at least one dose of a COVID-19 vaccine. How JSA have handled the rollout of coronavirus vaccines?
benchVac	ccineExpUK2	UK
benchVac	ccineExpUSA2	USA
0	0	Very poorly
100	0	Very well
9999	0	Don't know

benchmarkVaccineExp3 if benchmarkExp==7 PLACEMENT W21 According to official data, 23% of the UK population have been fully vaccinated against COVID-19. How well do you think the UK has handled the rollout of coronavirus vaccines? benchVaccineExpUK3 UK 0 Very poorly 0 100 0 Very well 9999 0 Don't know

	narkVaccineExp narkExp==8	PLACEMENT W21		
whilst 32	According to official data, 23% of the UK population have been fully vaccinated against COVID-19, whilst 32% of the US population have been fully vaccinated against COVID-19. How well do you think the UK and USA have handled the rollout of coronavirus vaccines?			
benchVa	ccineExpUK4	UK		
benchVa	ccineExpUSA4	USA		
0	0	Very poorly		
100	0	Very well		
9999	0	Don't know		

shortages			MULTIPLE		
In the nast two weeks	which of these things	ifany	have you not been	able to buy beca	

In the past two weeks, which of these things, if any, have you not been able to buy because they were not available? *Please tick all that apply*

W22W23W25

ORDER = RANDOMIZE

shortages_1	Essential food items that you need on a regular basis
shortages_2	Other food items
shortages_3	Medicine
shortages_4	Fuel
shortages_5	Other
shortages_none	Everything I need has been available
° 0	Yes
¹ O	No
99 O	Don't Know

handleUkraine		•
nanuleukraine	hand	raina
		(L'AILIE

SINGLE

W23W25W26

How well do you think the ******UK Government****** has handled Britain's response to the Russian invasion of Ukraine?

- ¹ O Very badly
- ² O Fairly badly
- ³ O Neither well nor badly
- ^₄ O Fairly well
- ^₅ O Very well
- 99 O Don't Know

handleUkraineLab

SINGLE

W23W25

How well do you think a **Labour Government** would have handled Britain's response to the Russian invasion of Ukraine?

- ¹ O Very badly
- ² O Fairly badly
- ³ O Neither well nor badly
- ^₄ O Fairly well
- ^₅ o Very well
- 99 O Don't Know

globalGoodOverall

SINGLE

W20W21

Do you think globalisation is a good or a bad thing?

- ¹ O Mainly bad
- ² O Slightly more bad than good
- ³ O Equally good and bad
- ⁴ O Slightly more good than bad
- ^₅ o Mainly good
- 99 O Don't Know

globalGrid if getsNewPlayground==1

DYNGRID

W20W21

On balance, do you think the growth in the following things over the last few decades has been mainly good or bad?

Roworder	randomize
ROWS	
globalTrade	International trade
globalBanks	International banking and finance
globalMigration	International migration
globalTourism	Global tourism
globalPlanes	International air travel
globalFilms	Access to films, TV, music and sport from other countries
globalBrands	Multinational brands on high streets across the world (e.g. McDonalds, IKEA)
globalTalk	Fast and cheap communication with people overseas
globalOrgs	The influence of international organisations (e.g. the United Nations)

COLUMNS

1	0	Mainly bad
2	0	Slightly more bad than good
3	0	Equally good and bad
4	0	Slightly more good than bad
5	0	Mainly good

9999 o Don't Know

policySupport

DYNAMIC GRID

How much would you support or oppose the following policies?

*Note: W28 questions were ran with reverse coding, and then recoded to the below coding for consistency.

abolishPrivSchool	Getting rid of private education	W17W27
fourDayWeek	Introducing a four day working week	W17
votesAt16	Lowering the voting age to 16 for all UK elections	W19W28
banSmoke	Banning smoking for people born after 2009	W27
rwandaFlights	Sending some asylum seekers to Rwanda	W27
govtEnergy	Creating a government-owned renewable energy company	W27
newTown	Building new towns to provide more houses	W27
militaryService	Require all 18 year olds to serve in the military or in their local community for a period of one year	W28
breakfastClub	Introduce free breakfast clubs for all primary school children in England	W28
inheritanceTax	Abolish inheritance tax	W28

COLUMNS

- ¹ O Strongly oppose
- ² O Oppose
- ³ O Neither support nor oppose
- ⁴ o Support
- ^₅ O Strongly support
- 99 O Don't know

effe	ctsEURetro	YNAMIC GRID	W27	
Do you think the following are higher, lower or about the same because the UK left the European Union?				
rowo	order	randomize		
ROWS				
effectsEUUnemploymentRe tro		Unemployment		
effec	tsEUTradeRetro	International trade		
effectsEUImmigrationRetro		Immigration to the UK		
euLeaveVoiceRetro		Britain's influence in the world		
COLUN	INS			
¹ O	Much lower			
² 0	Lower			
³ O	About the same			
⁴ O	Higher	Higher		
5 O	Much higher			
⁹⁹ O	Don't know			

effectsEU2Retro

DYNAMIC GRID

Do you think the following have got better, worse or stayed about the same because the UK left the European Union?

W27

roworder	randomize	
ROWS		
effectsEUWorkersRetro	Working conditions for British workers	
effectsEUEconRetro	The general economic situation in the UK	
effectsEUFinanceRetro	My personal financial situation	
effectsNHSRetro	The NHS	
effectsEUEconScotRetro if country == 2	The general economic situation in Scotland	
effectsEUEconWalesRetro if country == 3	The general economic situation in Wales	
COLUMNS		
¹ O Much worse		
² o Worse		
³ O About the same	> About the same	
⁴ o Better		
^₅ O Much better		
99 0 Don't know		

effectsEU2Retro GRID

roworder

Do you think the following have got better, worse or stayed about the same because the UK left the European Union?

W27

	RO	WS		
	effectsEUWorkersRetro			Working conditions for British workers
	effectsEUEconRetro			The general economic situation in the UK
	eff	ects	EUFinanceRetro	My personal financial situation
	effectsNHSRetro		NHSRetro	The NHS
	effectsEUEconScotRetro if country == 2			The general economic situation in Scotland
	effectsEUEconWalesRetro if country == 3			The general economic situation in Wales
С	οιι	JMN	IS	
-	1	0	Much worse	
	2	0	Worse	
	3	0	About the same	

randomize

- ^₄ o Better
- ^₅ O Much better
- ⁹⁹ O Don't know

achieveReduceNHS

SINGLE CHOICE

W27W28W29

Would any of the following political parties be successful - if they were in government - in reducing NHS waiting lists?

achieveReduceNHSCon	Conservative
achieveReduceNHSLab	Labour
achieveReduceNHSLD	Liberal Democrat
achieveReduceNHSSNP	Scottish National Party (SNP) if country==2
achieveReduceNHSPC	Plaid Cymru if country==3
achieveReduceNHSGrn	Green Party
achieveReduceNHSBrexit	Reform UK
achieveReduceNHSNone	None of these

- ° 0 No
- ¹ O Yes
- 99 O Don't know

achieveReduceInflation

SINGLE CHOICE

W27W28W29

Would any of the following political parties be successful - if they were in government - in reducing inflation?

achieveReduceInflationCon	Conservative
achieveReduceInflationLab	Labour
achieveReduceInflationLD	Liberal Democrat
achieveReduceInflationSNP	Scottish National Party (SNP) if country==2
achieveReduceInflationPC	Plaid Cymru if country==3
achieveReduceInflationGrn	Green Party
achieveReduceInflationBrexit	Reform UK
achieveReduceInflationNone	None of these

0	0	No
1	0	Yes
99	0	Don't know

achieveReduceCarbon

SINGLE CHOICE

W27W28W29

Would any of the following political parties be successful - if they were in government - in reducing carbon emissions?

- achieveReduceCarbonCon Conservative
- achieveReduceCarbonLab Labour achieveReduceCarbonLD Liberal Democrat
- achieveReduceCarbonSNP Scottish National Party (SNP) if country==2
- achieveReduceCarbonPC Plaid Cymru if country==3
- achieveReduceCarbonGrn Green Party
- achieveReduceCarbonBrexit Reform UK
- achieveReduceCarbonNone None of these

- ° 0 No
- ¹ O Yes
- 99 O Don't know

achieveReducePoverty

SINGLE

CHOICE W27W28W29

Would any of the following political parties be successful - if they were in government - in reducing poverty?

achieveReducePovertyCon	Conservative
achieveReducePovertyLab	Labour
achieveReducePovertyLD	Liberal Democrat
achieveReducePovertySNP	Scottish National Party (SNP) if country==2
achieveReducePovertyPC	Plaid Cymru if country==3
achieveReducePovertyGrn	Green Party
achieveReducePovertyBrexit	Reform UK
achieveReducePovertyNone	None of these

- ° o No
- ¹ O Yes
- 99 O Don't know

achieveIncreaseGrowth

SINGLE CHOICE

W27W28W29

Would any of the following political parties be successful - if they were in government - in increasing Britain's economic growth?

achieveIncreaseGrowthCon	Conservative
achieveIncreaseGrowthLab	Labour
achieveIncreaseGrowthLD	Liberal Democrat
achieveIncreaseGrowthSNP	Scottish National Party (SNP) if country==2
achieveIncreaseGrowthPC	Plaid Cymru if country==3
achieveIncreaseGrowthGrn	Green Party
achieveIncreaseGrowthBrexit	Reform UK
achieveIncreaseGrowthNone	None of these

- ° 0 No
- ¹ O Yes
- 99 O Don't know

referendumLikely

SINGLE CHOICE

How likely or unlikely is it that there will be another Scottish independence referendum within the next 10 years?

W27W28

- ¹ O Very unlikely
- ² O Fairly unlikely
- ³ O Neither likely nor unlikely
- ⁴ O Fairly likely
- ⁵ O Very likely
- 99 O Don't know

more	lssues	DYNAMIC GRID	W28
How m	uch do you agree or	disagree with the following statements?	
roword	der	randomize	
ROWS			
tripleLc	ock	Pensions should increase even if average wages and prices aren't going up	
privVA	Т	Private school fees should remain tax free	
OLUMN	IS		
¹ O	Strongly disagree		
² 0	Disagree		
³ O	Neither agree nor disagree		
⁴ O	Agree		
5 O	Strongly agree		
⁹⁹ O	Don't know		

outOfIdeas if getsTT==1

GRID W29

Regardless of whether you agree or disagree with them, how much would you say that each of these parties are full of ideas or out of ideas?

con_ideas	Conservative
lab_ideas	Labour
ld_ideas	Liberal Democrat
snp_ideas	Scottish National Party (SNP) if country==2
pc_ideas	Plaid Cymru if country==3
grn_ideas	Green Party
brexit_ideas	Reform UK

0	0	0 – Out of Ideas
1	0	1
2	0	2
3	0	3
4	0	4
5	0	5
6	0	6
7	0	7
8	0	8
9	0	9
10	0	10 – Full of ideas
99	0	Don't know

disapprovalVote getsTT==1

SINGLE CHOICE

if

W29

Imagine that you had a vote against – instead of for – a party at the General Election on July 4th. Which of the following parties would you have voted against in your constituency?

- ¹ O Conservative
- ² O Labour
- ³ O Liberal Democrat
- ⁴ O Scottish National Party (SNP) if country==2
- ⁵ O Plaid Cymru if country==3
- ¹² O Reform UK
- ⁷ O Green Party
- ° O Other
- 99 99 O Don't Know

trustParty if getsTT==1

W29

GRID

Do you think politicians from these parties are trustworthy or not?

conTrust	Conservative
labTrust	Labour
ldTrust	Liberal Democrat
snpTrust	Scottish National Party (SNP) if country==2
pcTrust	Plaid Cymru if country==3
grnTrust	Green Party
brexitTrust	Reform UK

RESPONSES

0	0	0 – Almost none are trustworthy
1	0	1
2	0	2
3	0	3
4	0	4
5	0	5
6	0	6
7	0	7
8	0	8
9	0	9
10	0	10 – Almost all are trustworthy
99	0	Don't know

competentParty if getsTT==1

GRID W29

Do you think politicians from these parties are competent or not?

conCompetent	Conservative
labCompetent	Labour
ldCompetent	Liberal Democrat
snpCompetent	Scottish National Party (SNP) if country==2
pcCompetent	Plaid Cymru if country==3
grnCompetent	Green Party
brexitCompetent	Reform UK

RESPONSES

0	0	0 – Almost none are competent
1	0	1
2	0	2
3	0	3
4	0	4
5	0	5
6	0	6
7	0	7
8	0	8
9	0	9
10	0	10 – Almost all are competent
99	0	Don't know

disabilityCensus

W26 W29

Do you have any physical or mental health conditions or illnesses lasting or expected to last 12 months or more?

SINGLE CHOICE

RESPONSES

- ¹ O Yes
- ² O NO
- ⁹⁸ O Prefer not to say

dependents in [1, 2]

	disabilityCensusImpact if disabilityCensus == 1 SINGLE CHOICE W26 W29				
Do	Do any of your conditions or illnesses reduce your ability to carry out day-to-day activities?				
RESP	PONS	SES			
1	0	Yes, a lot			
2	0	Yes, a little			
3	0	Not at all			
98	0	Prefer not to say			
di	sah	ilityChild if			

Do any of your children have any physical or mental health conditions or illnesses lasting or expected to last 12 months or more?

W26 W29

SINGLE

CHOICE

RESPONSES

- ¹ O Yes
- ² 0 No
- ⁹⁸ O Prefer not to say

careAdult if dependents in [1, 2]

MULTIPLE CHOICE W26 W29

Which of these categories apply to the adults for whom you have day-to-day caring responsibilities?

RESPONSES

- ¹ O Sick
- ² O Elderly
- ³ O Disabled
- ⁹⁸ O Prefer not to say

watchDebates

DYNAMIC GRID

Did you see or hear all or part of any of the following nationally televised debates?

ROWS

debateOneWatch		Between Rishi Sunak and Keir Starmer, 4th June on ITV
debateTwoWatch		Between Penny Mordaunt, Angela Rayner, Daisy Cooper, Stephen Flynn, Rhun ap Iorwerth, Nigel Farage and Carla Denyer, 7th June on the BBC
debateThreeWatch country==2	if	Between Douglas Ross, Anas Sawar, Alex Cole-Hamilton, John Swinney and Lorna Slater, 11th June on the BBC
debateFourWatch		Between Rishi Sunak and Keir Starmer, 12th June on Sky
debateFiveWatch		Between Penny Mordaunt, Angela Rayner, Daisy Cooper, Stephen Flynn, Rhun ap Iorwerth, Nigel Farage and Carla Denyer, 13th June on ITV
debateSixWatch		The Question Time Leaders Special debate between Rishi Sunak, Keir Starmer, Ed Davey and John Swinney, 20th June on the BBC
debateSevenWatch country==3	if	Between Andrew Davies, Vaughan Gething and Rhun ap Iorwerth, 21st June on the BBC
debateEightWatch		Between Rishi Sunak and Keir Starmer, 26th June on the BBC

COLUMNS

0	0	Νο
1	0	Yes
99 99	0	Don't know

lifeSat		SCALE	W20W21W23
Overall, how	satisfied are you with your life nowadays?		
max	10: Completely satisfied		
min	0: Not at all satisfied		
dk	9999		
lifeWorth	while		
		SCALE	W20W21W23
Overall, to wh	hat extent do you feel that the things you do in your	life are worthwhile?	
max	10: Completely worthwhile		
min	0: Not at all worthwhile		
dk	9999		
lifeHappy			
		SCALE	\\/20\\/21\\/22
			W20W21W23
Overall, how	happy did you feel yesterday?		W20W21W25

max	10: Completely happy
min	0: Not at all happy
dk	9999

lifeAnxiety

Overall, how anxious did you feel yesterday?

max10: Completely anxiousmin0: Not at all anxiousdk9999

١

SCALE

W20W21W23

eq5d1

SINGLE

W21

Please choose the option that best describes your health **today** in terms of **mobility**

- ¹ 0 I have no problems in walking about
- ² O I have slight problems in walking about
- ³ O I have moderate problems in walking about
- ⁴ I have severe problems in walking about
- ⁵ O I am unable to walk about
- ⁹⁹⁹⁹ O Don't know/prefer not to say

eq5d2	SINGLE	W21
Please choose the option that best describes your health *	*today** in terms of **self-care**	

- ¹ 0 I have no problems washing or dressing myself
- ² O I have slight problems washing or dressing myself
- ³ I have moderate problems washing or dressing myself
- ⁴ I have severe problems washing or dressing myself
- ⁵ O I am unable to wash or dress myself
- ⁹⁹⁹⁹ O Don't know/prefer not to say

eq5d3

SINGLE

W21

Please choose the option that best describes your health **today** in terms of **usual activities** (e.g. work, study, housework, family or leisure activities).

1 I have no problems doing my usual activities 0 2 I have slight problems doing my usual activities 0 3 I have moderate problems doing my usual activities 0 4 I have severe problems doing my usual activities 0 5 I am unable to do my usual activities 0 9999 0 Don't know/prefer not to say

eq5d4	SINGLE	W21
Please choose the option that best describes your	health **today** in terms of **pain/discomf	ort**

- ¹ O I have no pain or discomfort
- ² 0 I have slight pain or discomfort
- ³ O I have moderate pain or discomfort
- ⁴ O I have severe pain or discomfort
- ⁵ O I have extreme pain or discomfort
- ⁹⁹⁹⁹ O Don't know/prefer not to say

eq5	d5		SINGLE	W21
		ose the option that best describes your depression**	health **today** in terms of	
1	0	I am not anxious or depressed		

- ² 0 I am slightly anxious or depressed
- ³ O I am moderately anxious or depressed
- ⁴ I am severely anxious or depressed
- ⁵ O I am extremely anxious or depressed
- ⁹⁹⁹⁹ O Don't know/prefer not to say

pa	arty	gateGrid		DYNGRID	W23	
Но	w m	nuch do you ag	ree or disagree with the fo	ollowing statement	:s?	
OW	/ OR	DER = RANDO	VIZE			
pai	rtyg	ateAnger	The parties held at Dov	wning Street during	g lockdown make me very	angry
pa	rtyg	ateCare	Despite all the press co lockdown really aren't		s held at Downing Street o	during
1	0	Strongly disa	gree			
2	0	Disagree				
3	0	Neither agree	e nor disagree			
4	0	Agree				
5	0	Strongly agre	e			
99 99	0	Don't Know				

homenorm

W23

How much do you agree or disagree with the following statements?

homenorm To be considered a success in life, a person needs to own their own home by the age of 40

- ¹ O Strongly disagree
- ² O Disagree
- ³ O Neither agree nor disagree
- ^₄ o Agree
- ^₅ O Strongly agree

99 O Don't Know

Profile data

p_disability

Profile ALL WAVES

Are your day-to-day activities limited because of a health problem or disability which has lasted, or is expected to last, at least 12 months?

- ¹ O Yes, limited a lot
- ² O Yes, limited a little
- ³ O No

p_education_age

Profile ALL WAVES

At what age did you finish full-time education?

- ¹ O 15 or under
- ² 0 16
- ³ 0 17-18
- ⁴ 0 19
- ⁵ 0 20+
- ⁶ Still at school/Full time student
- ⁷ O Can't remember
- ⁹⁷ O Not Applicable

p_education

Profile ALL WAVES

What is the highest educational or work-related qualification you have?

- ¹ O No formal qualifications
- ² Youth training certificate/skillseekers
- ³ Recognised trade apprenticeship completed
- ⁴ O Clerical and commercial
- ⁵ O City & Guilds certificate
- ⁶ O City & Guilds certificate advanced
- ⁷ O ONC
- ⁸ O CSE grades 2-5
- ⁹ O CSE grade 1, GCE O level, GCSE, School Certificate
- ¹⁰ O Scottish Ordinary/ Lower Certificate
- ¹¹ O GCE A level or Higher Certificate
- ¹² O Scottish Higher Certificate
- ¹³ O Nursing qualification (e.g. SEN, SRN, SCM, RGN)
- ¹⁴ Teaching qualification (not degree)
- ¹⁵ O University diploma
- ¹⁶ O University or CNAA first degree (e.g. BA, B.Sc, B.Ed)
- ¹⁷ O University or CNAA higher degree (e.g. M.Sc, Ph.D)

- ¹⁸ O Other technical, professional or higher qualification
- ¹⁹ O Don't know
- ²⁰ O Prefer not to say

p_edlevel

Profile ALL WAVES

Recoded from p_education

1	No formal qualifications	1: No qualifications
2	Youth training certificate/skillseekers	2: Below GCSE
3	Recognised trade apprenticeship completed	3: GCSE
4	Clerical and commercial	2: Below GCSE
5	City & Guilds certificate	3. GCSE
6	City & Guilds certificate - advanced	4. A-Level
7	ONC	4. A-Level
8	CSE grades 2-5	2. Below GCSE
9	CSE grade 1, GCE O level, GCSE, School Certificate	3. GCSE
10	Scottish Ordinary/ Lower Certificate	3. GCSE
11	GCE A level or Higher Certificate	4. A-Level
12	Scottish Higher Certificate	4. A-Level
13	Nursing qualification (e.g. SEN, SRN, SCM, RGN)	5. Undergraduate
14	Teaching qualification (not degree)	5. Undergraduate
15	University diploma	5. Undergraduate
16	University or CNAA first degree (e.g. BA, B.Sc, B.Ed)	5. Undergraduate
17	University or CNAA higher degree (e.g. M.Sc, Ph.D)	6. Postgrad
18	Other technical, professional or higher qualification	. Missing
19	Don't know	. Missing
20	Prefer not to say	. Missing

p_edlevelUni

Profile W7 onwards

Recoded from p_education, using information from anyUni to disaggregate the "Other technical, professional or higher qualification" category

- ¹ O No qualifications
- ² O Below GCSE
- ³ O GCSE
- ⁴ O A-Level
- ⁵ O Undergraduate
- ⁶ O Postgraduate

partnereducation if marital in [1,2,3,4,5]

What is your partner's highest level of education?

- ¹ O No formal qualifications
- ² Youth training certificate/skillseekers
- ³ O Recognised trade apprenticeship completed
- ⁴ O Clerical and commercial
- ⁵ O City & Guilds certificate
- ⁶ O City & Guilds certificate advanced
- ⁷ O ONC
- ⁸ O CSE grades 2-5
- ⁹ O CSE grade 1, GCE O level, GCSE, School Certificate
- ¹⁰ O Scottish Ordinary/ Lower Certificate
- ¹¹ O GCE A level or Higher Certificate
- ¹² O Scottish Higher Certificate
- ¹³ O Nursing qualification (e.g. SEN, SRN, SCM, RGN)
- ¹⁴ Teaching qualification (not degree)
- ¹⁵ O University diploma
- ¹⁶ O University or CNAA first degree (e.g. BA, B.Sc, B.Ed)

W20

- ¹⁷ O University or CNAA higher degree (e.g. M.Sc, Ph.D)
- ¹⁸ O Other technical, professional or higher qualification
- ¹⁹ O Don't know
- ²⁰ O Prefer not to say

ParentEducation

W22 W23W25W26

What was the highest level of education that your \$parenttitle got?

- ¹ O No formal qualifications
- ² Youth training certificate/skillseekers
- ³ O Recognised trade apprenticeship completed
- ⁴ O Clerical and commercial
- ⁵ O City & Guilds certificate
- ⁶ O City & Guilds certificate advanced
- ⁷ O ONC
- ⁸ O CSE grades 2-5
- ⁹ CSE grade 1, GCE O level, GCSE, School Certificate
- ¹⁰ O Scottish Ordinary/ Lower Certificate
- ¹¹ O GCE A level or Higher Certificate
- ¹² O Scottish Higher Certificate
- ¹³ O Nursing qualification (e.g. SEN, SRN, SCM, RGN)
- ¹⁴ Teaching qualification (not degree)
- ¹⁵ O University diploma
- ¹⁶ O University or CNAA first degree (e.g. BA, B.Sc, B.Ed)

- ¹⁷ O University or CNAA higher degree (e.g. M.Sc, Ph.D)
- ¹⁸ O Other technical, professional or higher qualification
- ¹⁹ O Don't know
- ²⁰ O Prefer not to say

p_ethnicity

Profile ALL WAVES

To which of these groups do you consider you belong?

- ¹ O White British
- ² O Any other white background
- ³ O White and Black Caribbean
- ⁴ O White and Black African
- ⁵ O White and Asian
- ⁶ Any other mixed background
- ⁷ O Indian
- ⁸ O Pakistani
- ⁹ O Bangladeshi
- ¹⁰ O Any other Asian background
- ¹¹ O Black Caribbean
- ¹² O Black African
- ¹³ O Any other black background
- ¹⁴ O Chinese
- ¹⁵ O Other ethnic group
- ¹⁶ O Prefer not to say

p_gross_household

Profile ALL WAVES

Gross HOUSEHOLD income is the combined income of all those earners in a household from all sources, including wages, salaries, or rents and before tax deductions. What is your gross household income?

- ¹ o under £5,000 per year
- ² £5,000 to £9,999 per year
- ³ £10,000 to £14,999 per year
- ⁴ £15,000 to £19,999 per year
- ⁵ £20,000 to £24,999 per year
- ⁶ £25,000 to £29,999 per year
- ⁷ o £30,000 to £34,999 per year
- ⁸ £35,000 to £39,999 per year
- ⁹ £40,000 to £44,999 per year
- ¹⁰ o £45,000 to £49,999 per year
- ¹¹ O £50,000 to £59,999 per year
- ¹² O £60,000 to £69,999 per year
- ¹³ £70,000 to £99,999 per year
- ¹⁴ O £100,000 to £149,999 per year
- $^{\scriptscriptstyle 15}$ $\,$ o $\,$ £150,000 and over
- ¹⁶ O Don't know
- ¹⁷ O Prefer not to answer

p_gross_personal

Gross PERSONAL income is an individual's total income received from all sources, including wages, salaries, or rents and before tax deductions...What is your gross personal income?

- ¹ o under £5,000 per year
- ² £5,000 to £9,999 per year
- ³ £10,000 to £14,999 per year
- ⁴ £15,000 to £19,999 per year
- ² £20,000 to £24,999 per year
- ⁶ £25,000 to £29,999 per year
- ⁷ £30,000 to £34,999 per year
- ⁸ £35,000 to £39,999 per year
- ⁹ £40,000 to £44,999 per year
- ¹⁰ o £45,000 to £49,999 per year
- ¹¹ O £50,000 to £59,999 per year
- ¹² O £60,000 to £69,999 per year
- ¹³ O £70,000 to £99,999 per year
- ¹⁴ O £100,000 and over
- ¹⁵ O Don't know
- ¹⁶ O Prefer not to say

p_hh_size

Profile ALL WAVES

How many people, including yourself, are there in your household? Please include both adults and children.

¹ 0 1 2 0 2 3 o 3 4 o 4 5 o 5 6 06 7 07 8 • 8 or more 9 Don't know ¹⁰ O Prefer not to say

p_hh_children

Profile ALL WAVES

How many of the people in your household are under 18?

¹ 0 0 2 o 1 3 o 2 4 03 5 o 4 6 5 or more 7 • 6 or more 8 Don't know ⁹ O Prefer not to say

857

p_housing

Do you own or rent the home in which you live?

- ¹ Own outright
- ² Own with a mortgage
- ³ Own (part-own) through shared ownership scheme (i.e. pay part mortgage, part rent)
- ⁴ Rent from a private landlord
- ⁵ Rent from my local authority
- ⁶ Rent from a housing association
- ⁷ Neither I live with my parents, family or friends but pay some rent to them
- ⁸ Neither I live rent-free with my parents, family or friends
- ⁹ O Other

p_marital

What is your current marital or relationship status?

- ¹ O Married
- ² O In a civil partnership
- ³ Separated but still legally married or in a civil partnership
- ⁴ Living with a partner but neither married nor in a civil partnership
- ⁵ In a relationship, but not living together
- ⁶ O Single
- ⁷ O Divorced
- ⁸ O Widowed

p_paper_read

Profile ALL WAVES

Which daily newspaper do you read most often?

- ¹ O The Express
- ² O The Daily Mail / The Scottish Daily Mail
- ³ The Mirror / Daily Record
- ⁴ O The Daily Star / The Daily Star of Scotland
- ⁵ The Sun
- ⁶ O The Daily Telegraph
- ⁷ O The Financial Times
- ⁸ O The Guardian
- ⁹ O The Independent
- ¹⁰ O The Times
- ¹¹ O The Scotsman
- ¹² O The Herald (Glasgow)
- ¹³ O The Western Mail
- ¹⁴ O Other local daily morning newspaper
- ¹⁵ O Other Newspaper
- ¹⁶ O None

p_religion

Profile ALL WAVES

Do you regard yourself as belonging to any particular religion, and if so, to which of these do you belong?

- ¹ O No, I do not regard myself as belonging to any particular religion.
- ² Yes Church of England/Anglican/Episcopal
- ³ Yes Roman Catholic
- ⁴ Yes Presbyterian/Church of Scotland
- ⁵ O Yes Methodist
- ⁶ O Yes Baptist
- ⁷ O Yes United Reformed Church
- ⁸ Yes Free Presbyterian
- ⁹ O Yes Brethren
- ¹⁰ O Yes Judaism
- ¹¹ O Yes Hinduism
- ¹² O Yes Islam
- ¹³ O Yes Sikhism
- ¹⁴ O Yes Buddhism
- ¹⁵ O Yes Other
- ¹⁶ O Prefer not to say
- ¹⁷ O Yes Orthodox Christian
- ¹⁸ Yes Pentecostal (e.g. Assemblies of God, Elim Pentecostal Church, New Testament Church of God, Redeemed Christian Church of God)
- ¹⁹ Yes Evangelical independent/non-denominational (e.g. FIEC, Pioneer, Vineyard, Newfrontiers)

p_sexuality

Profile ALL WAVES

Which of the following best describes your sexuality?

- ¹ O Heterosexual
- ² O Gay or lesbian
- ³ O Bisexual
- ⁴ O Other
- ⁵ O Prefer not to say

p_socgrade	Profile ALL WAVES		
Social Grade			
¹ 0 A			
² o D			

- ² O B
- ³ 0 C1
- ⁴ O C2
- 5 O D
- ⁶ O E
- ⁷ O Refused
- ⁸ O Unknown

p_work_stat

Profile ALL WAVES

Which of these applies to you?

- ¹ O Working full time (30 or more hours per week)
- ² Working part time (8-29 hours a week)
- ³ Working part time (Less than 8 hours a week)
- ⁴ O Full time student
- ^₅ Retired
- ⁶ O Unemployed
- ⁷ O Not working
- ⁸ O Other

p_parent

Are you a parent or guardian?

Profile W8W9W10W11W12W13W14W15 W16W17W18W19W20W21W22W23

¹ O Yes

- ² O No
- ³ Prefer not to say/ Don't know

Thinking back to the General Election in May 2005, do you remember which party you voted for then - or perhaps you didn't vote?

- 1 O Conservative Party
- ² O Labour Party
- ³ O Liberal Democrats
- ⁴ O Scottish National Party
- ⁵ O Plaid Cymru
- ⁶ O United Kingdom Independence Party (UKIP)
- ⁷ O Green Party
- ⁸ O British National Party (BNP)
- ⁹ O Other
- 99 O Don't know

Thinking back to the General Election in May 2010, do you remember which party you voted for then - or perhaps you didn't vote?

- ¹ O Conservative Party
- ² O Labour Party
- ³ O Liberal Democrats
- ⁴ O Scottish National Party
- 5 O Plaid Cymru
- ⁶ O United Kingdom Independence Party (UKIP)
- ⁷ O Green Party
- ⁸ O British National Party (BNP)
- ⁹ Other
- 99 O Don't know

Which party did you vote for?

- ¹ O Conservative
- ² O Labour
- ³ O Liberal Democrat
- ⁴ O Scottish National Party (SNP)
- ⁵ O Plaid Cymru
- ⁶ O United Kingdom Independence Party (UKIP)
- ⁷ O Green Party
- ⁸ O British National Party (BNP)
- ⁹ O Other
- 99 O Don't know

Which party did you vote for in 2017?

- ¹ O Conservative
- ² O Labour
- ³ O Liberal Democrat
- ⁴ O Scottish National Party (SNP)
- ⁵ O Plaid Cymru
- ⁶ O UK Independence Party (UKIP)
- ⁷ O Green Party
- ⁸ O British National Party (BNP)
- ⁹ O Other
- 99 O Don't know

Which party did you vote for at the General Election in December 2019?

- ¹ O Conservative
- ² O Labour
- ³ O Liberal Democrat
- ⁴ O Scottish National Party (SNP)
- ⁵ Plaid Cymru
- ⁷ O Green
- ⁹ O Other
- ¹² O Brexit Party/Reform UK
- 99 O Don't know

p_turnout_2005

Talking to people about the General Election, on May 5th 2005, we have found that a lot of people didn't manage to vote. How about you – did you manage to vote in the General Election?

- ° No, did not vote
- ¹ Yes, voted
- 99 O Don't know

p_turnout_2010

Profile

Talking to people about the General Election, on May 6th 2010, we have found that a lot of people didn't manage to vote. How about you – did you manage to vote in the General Election?

- ° No, did not vote
- ¹ O Yes, voted
- 99 O Don't know

p_turnout_2015

Profile

Talking to people about the General Election, on May 7th 2015, we have found that a lot of people didn't manage to vote. How about you – did you manage to vote in the General Election?

- ° No, did not vote
- ¹ O Yes, voted
- 99 O Don't know

p_turnout_2017

Talking to people about the General Election in June 2017, we have found that a lot of people didn't manage to vote. How about you – did you manage to vote in the General Election?

- ^o O No, did not vote
- ¹ Yes, voted
- 99 O Don't know

p_turnout_2019

Profile

Talking to people about the General Election in December 2019, we have found that a lot of people didn't manage to vote. How about you – did you manage to vote in the General Election?

- ° No, did not vote
- ¹ Yes, voted
- 99 O Don't know

p_scot_const_vote_2011

Profile

Thinking about the constituency vote to the Scottish Parliament in 2011, how did you vote?

- ° o I would/did not vote
- ¹ O Conservative
- ² O Labour
- ³ O Liberal Democrat
- ⁴ O Scottish National Party
- ° Other

p_scot_list_vote_2011

And thinking about the regional vote to the Scottish Parliament, how did you vote?

- ° O I would/did not vote
- ¹ O Conservative
- ² O Labour
- ³ O Liberal Democrat
- ⁴ O Scottish National Party
- ⁷ O Green Party
- ⁹ O Other

p_scot_const_vote_2016

Scottish constituency vote in 2016

- ° I would/did not vote
- ¹ O Conservative
- ² O Labour
- ³ O Liberal Democrat
- ⁴ O Scottish National Party
- ⁹ Other

p_scot_list_vote_2016

Scottish list vote in 2016

- ° I would/did not vote
- ¹ O Conservative
- ² O Labour
- ³ O Liberal Democrat
- ⁴ O Scottish National Party
- ⁶ O United Kingdom Independence Party (UKIP)
- ⁷ O Green Party
- ⁹ O Other

p_welsh_const_vote_20 16

Welsh constituency vote in 2016

- ° I would/did not vote
- ¹ O Conservative
- ² O Labour
- ³ O Liberal Democrat
- ⁵ O Plaid Cymru
- ⁶ O United Kingdom Independence Party (UKIP)
- ⁹ O Other

Profile

p_welsh_list_vote_2016

Welsh list vote in 2016

- ° I would/did not vote
- ¹ O Conservative
- ² O Labour
- ³ O Liberal Democrat
- ⁵ Plaid Cymru
- ⁶ O United Kingdom Independence Party (UKIP)
- ⁷ O Green Party
- ⁹ Other

p_eurefvote

Profile

In the Referendum in 2016 on whether Britain should remain in or leave the European Union, which way did you vote, or did you not vote?

- ^o o I voted to Remain
- ¹ O I voted to Leave
- 99 O Don't know

p_vote_scot_ref

Scottish independence referendum vote 2014

1 0 1	Voted Yes
-------	-----------

2 O Voted No

9999 O Don't know

ge	end	er	Profi	le
Ar	e yo	u?		
1	0	Male		
2	0	Female		

oslaua

16

O Havering

Profile ALL WAVES

Local authority / District / Unitary Authority routed from postcode.

1 • City of London 2 • Barking and Dagenham o Barnet 3 4 o Bexley 5 o Brent 6 o Bromley 7 o Camden 8 o Croydon 9 o Ealing 10 O Enfield 11 ^O Greenwich ^O Hackney 12 ^O Hammersmith and Fulham 13 O Haringey 14 15 O Harrow

17	0	Hillingdon
18	0	Hounslow
19	0	Islington
20	0	Kensington and Chelsea
21	0	Kingston upon Thames
22	0	Lambeth
23	0	Lewisham
24	0	Merton
25	0	Newham
26	0	Redbridge
27	0	Richmond upon Thames
28	0	Southwark
29	0	Sutton
30	0	Tower Hamlets
31	0	Waltham Forest
32	0	Wandsworth
33	0	Westminster
34	0	Bolton
35	0	Bury
36	0	Manchester

37	0	Oldham
38	0	Rochdale
39	0	Salford
40	0	Stockport
41	0	Tameside
42	0	Trafford
43	0	Wigan
44	0	Knowsley
45	0	Liverpool
46	0	St. Helens
47	0	Sefton
48	0	Wirral
49	0	Barnsley
50	0	Doncaster
51	0	Rotherham
52	0	Sheffield
53	0	Gateshead
54	0	Newcastle upon Tyne
55	0	North Tyneside
56	0	South Tyneside

57	0	Sunderland
58	0	Birmingham
59	0	Coventry
60	0	Dudley
61	0	Sandwell
62	0	Solihull
63	0	Walsall
64	0	Wolverhampton
65	0	Bradford
66	0	Calderdale
67	0	Kirklees
68	0	Leeds
69	0	Wakefield
70	0	Hartlepool
71	0	Middlesbrough
72	0	Redcar and Cleveland
73	0	Stockton-on-Tees
74	0	Darlington
75	0	County Durham
76	0	Northumberland

77	0	Cheshire East
78	0	Halton
79	0	Warrington
80	0	Cheshire West and Chester
81	0	Blackburn with Darwen
82	0	Blackpool
83	0	Kingston upon Hull, City of
84	0	East Riding of Yorkshire
85	0	North East Lincolnshire
86	0	North Lincolnshire
87	0	York
88	0	Derby
88 89	0 0	Derby Leicester
89	0	Leicester
89 90	0 0	Leicester Rutland
89 90 91	0 0	Leicester Rutland Nottingham
89 90 91 92	0 0 0	Leicester Rutland Nottingham Herefordshire, County of
89 90 91 92 93	0 0 0 0	Leicester Rutland Nottingham Herefordshire, County of Telford and Wrekin

97	0	Bristol, City of
98	0	North Somerset
99	0	South Gloucestershire
100	0	Cornwall
101	0	Isles of Scilly
102	0	Plymouth
103	0	Torbay
104	0	Bournemouth
105	0	Poole
106	0	Swindon
107	0	Wiltshire
108	0	Peterborough
109	0	Luton
110	0	Bedford
111	0	Central Bedfordshire

112	0	Southend-on-Sea
113	0	Thurrock
114	0	Medway
115	0	Bracknell Forest
116	0	West Berkshire
117	0	Reading
118	0	Slough
119	0	Windsor and Maidenhead
120	0	Wokingham
121	0	Milton Keynes
122	0	Brighton and Hove
123	0	Portsmouth
124	0	Southampton
125	0	Isle of Wight

126	0	Isle of Anglesey
127	0	Gwynedd
128	0	Conwy
129	0	Denbighshire
130	0	Flintshire
131	0	Wrexham
132	0	Powys
133	0	Ceredigion
134	0	Pembrokeshire
135	0	Carmarthenshire
136	0	Swansea
137	0	Neath Port Talbot
138	0	Bridgend
139	0	The Vale of Glamorgan

140	0	Rhondda, Cynon, Taff
141	0	Merthyr Tydfil
142	0	Caerphilly
143	0	Blaenau Gwent
144	0	Torfaen
145	0	Monmouthshire
146	0	Newport
147	0	Cardiff
148	0	Aberdeen City
149	0	Aberdeenshire
150	0	Angus
151	0	Argyll & Bute
152	0	Scottish Borders
153	0	Clackmannanshire

154	0	West Dunbartonshire
155	0	Dumfries & Galloway
156	0	Dundee City
157	0	East Ayrshire
158	0	East Dunbartonshire
159	0	East Lothian
160	0	East Renfrewshire
161	0	Edinburgh, City of
162	0	Falkirk
163	0	Fife
164	0	Glasgow City
165	0	Highland
166	0	Inverclyde
167	0	Midlothian

168	0	Moray
169	0	North Ayrshire
170	0	North Lanarkshire
171	0	Orkney Islands
172	0	Perth & Kinross
173	0	Renfrewshire
174	0	Shetland Islands
175	0	South Ayrshire
176	0	South Lanarkshire
177	0	Stirling
178	0	West Lothian
179	0	Eilean Siar
180	0	Aylesbury Vale
181	0	Chiltern

182	0	South Bucks
183	0	Wycombe
184	0	Cambridge
185	0	East Cambridgeshire
186	0	Fenland
187	0	Huntingdonshire
188	0	South Cambridgeshire
189	0	Allerdale
190	0	Barrow-in-Furness
191	0	Carlisle
192	0	Copeland
193	0	Eden
194	0	South Lakeland
195	0	Amber Valley

196	0	Bolsover
197	0	Chesterfield
198	0	Derbyshire Dales
199	0	Erewash
200	0	High Peak
201	0	North East Derbyshire
202	0	South Derbyshire
203	0	East Devon
204	0	Exeter
205	0	Mid Devon
206	0	North Devon
207	0	South Hams
208	0	Teignbridge
209	0	Torridge

210	0	West Devon
211	0	Christchurch
212	0	East Dorset
213	0	North Dorset
214	0	Purbeck
215	0	West Dorset
216	0	Weymouth and Portland
217	0	Eastbourne
218	0	Hastings
219	0	Lewes
220	0	Rother
221	0	Wealden
222	0	Basildon
223	0	Braintree

224	0	Brentwood
225	0	Castle Point
226	0	Chelmsford
227	0	Colchester
228	0	Epping Forest
229	0	Harlow
230	0	Maldon
231	0	Rochford
232	0	Tendring
233	0	Uttlesford
234	0	Cheltenham
235	0	Cotswold
236	0	Forest of Dean
237	0	Gloucester

238	0	Stroud
239	0	Tewkesbury
240	0	Basingstoke and Deane
241	0	East Hampshire
242	0	Eastleigh
243	0	Fareham
244	0	Gosport
245	0	Hart
246	0	Havant
247	0	New Forest
248	0	Rushmoor
249	0	Test Valley
250	0	Winchester
251	0	Broxbourne

252	0	Dacorum
253	0	East Hertfordshire
254	0	Hertsmere
255	0	North Hertfordshire
256	0	St Albans
257	0	Stevenage
258	0	Three Rivers
259	0	Watford
260	0	Welwyn Hatfield
261	0	Ashford
262	0	Canterbury
263	0	Dartford
264	0	Dover
265	0	Gravesham

266	0	Maidstone
267	0	Sevenoaks
268	0	Shepway
269	0	Swale
270	0	Thanet
271	0	Tonbridge and Malling
272	0	Tunbridge Wells
273	0	Burnley
274	0	Chorley
275	0	Fylde
276	0	Hyndburn
277	0	Lancaster
278	0	Pendle
279	0	Preston

280	0	Ribble Valley
281	0	Rossendale
282	0	South Ribble
283	0	West Lancashire
284	0	Wyre
285	0	Blaby
286	0	Charnwood
287	0	Harborough
288	0	Hinckley and Bosworth
289	0	Melton
290	0	North West Leicestershire
291	0	Oadby and Wigston
292	0	Boston
293	0	East Lindsey

294	0	Lincoln
295	0	North Kesteven
296	0	South Holland
297	0	South Kesteven
298	0	West Lindsey
299	0	Breckland
300	0	Broadland
301	0	Great Yarmouth
302	0	King's Lynn and West Norfolk
303	0	North Norfolk
304	0	Norwich
305	0	South Norfolk
306	0	Corby
307	0	Daventry

308	0	East Northamptonshire
309	0	Kettering
310	0	Northampton
311	0	South Northamptonshire
312	0	Wellingborough
313	0	Craven
314	0	Hambleton
315	0	Harrogate
316	0	Richmondshire
317	0	Ryedale
318	0	Scarborough
319	0	Selby
320	0	Ashfield
321	0	Bassetlaw

322	0	Broxtowe
323	0	Gedling
324	0	Mansfield
325	0	Newark and Sherwood
326	0	Rushcliffe
327	0	Cherwell
328	0	Oxford
329	0	South Oxfordshire
330	0	Vale of White Horse
331	0	West Oxfordshire
332	0	Mendip
333	0	Sedgemoor
334	0	South Somerset
335	0	Taunton Deane

336	0	West Somerset
337	0	Cannock Chase
338	0	East Staffordshire
339	0	Lichfield
340	0	Newcastle-under-Lyme
341	0	South Staffordshire
342	0	Stafford
343	0	Staffordshire Moorlands
344	0	Tamworth
345	0	Babergh
346	0	Forest Heath
347	0	lpswich
348	0	Mid Suffolk
349	0	St Edmundsbury

350	0	Suffolk Coastal
351	0	Waveney
352	0	Elmbridge
353	0	Epsom and Ewell
354	0	Guildford
355	0	Mole Valley
356	0	Reigate and Banstead
357	0	Runnymede
358	0	Spelthorne
359	0	Surrey Heath
360	0	Tandridge
361	0	Waverley
362	0	Woking
363	0	North Warwickshire

364	0	Nuneaton and Bedworth
365	0	Rugby
366	0	Stratford-on-Avon
367	0	Warwick
368	0	Adur
369	0	Arun
370	0	Chichester
371	0	Crawley
372	0	Horsham
373	0	Mid Sussex
374	0	Worthing
375	0	Bromsgrove
376	0	Malvern Hills
377	0	Redditch

378	0	Worcester
379	0	Wychavon
380	0	Wyre Forest
381	0	Derry City
382	0	Limavady
383	0	Coleraine
384	0	Ballymoney
385	0	Moyle
	0	
386		Larne
386 387	0	Larne Ballymena
	0	
387		Ballymena
387 388	0	Ballymena Magherafelt

392	0	Fermanagh
393	0	Dungannon
394	0	Craigavon
395	0	Armagh
396	0	Newry and Mourne
397	0	Banbridge
398	0	Down
399	0	Lisburn
400	0	Antrim
401	0	Newtownabbey
402	0	Carrickfergus
403	0	North Down
404	0	Ards
405	0	Castlereagh

406	0	Belfast
407 if 0	0	not used
408 if 0	ο	not used
409 if 0	0	not used
410 if 0	0	not used
411	0	Antrim and Newtownabbey
412	0	Armagh, Banbridge and Craigavon
413	0	Belfast
414	0	Causeway Coast and Glens
415	0	Derry and Strabane
416	0	Fermanagh and Omagh

418	0	Mid and East Antrim
419	0	Mid Ulster
420	0	Newry, Mourne and Down
421	0	North Down and Ards
422 if 0	0	not used
423 if 0	0	not used
424 if 0	ο	not used
425 if 0	0	not used
426 if 0	0	not used
427 if 0	0	not used

428 if 0	0	not used
429 if 0	ο	not used
430 if 0	0	not used
431 if 0	ο	not used
432 if 0	0	not used
433 if 0	0	not used
434 if 0	ο	not used
0 if 0	0	None
440	0	Fife
441	0	Perth and Kinross

442	0	Glasgow City
443	0	North Lanarkshire
444	0	Bournemouth, Christchurch and Poole
445	0	Dorset
446	0	East Suffolk
447	0	West Suffolk
448	0	Somerset West and Taunton

рсо	n		Profile
Parli	iamen	tary Constituency (Westminster) 2010 boundaries routed from postcode.	
0	0	NOT in a 2010 Parliamentary Constituency	
1	0	Aldershot	
2	0	Aldridge-Brownhills	
3	0	Altrincham and Sale West	
4	0	Amber Valley	
5	0	Arundel and South Downs	
6	0	Ashfield	
7	0	Ashford	
8	0	Ashton-under-Lyne	
9	0	Aylesbury	
10	0	Banbury	
11	0	Barking	
12	0	Barnsley Central	
13	0	Barnsley East	
14	0	Barrow and Furness	

15	0	Basildon and Billericay
16	0	Basingstoke
17	0	Bassetlaw
18	0	Bath
19	0	Batley and Spen
20	0	Battersea
21	0	Beaconsfield
22	0	Beckenham
23	0	Bedford
24		Bermondsey and Old Southwark
25		Berwick-upon-Tweed
26		Bethnal Green and Bow
27	0	Beverley and Holderness
28	0	Bexhill and Battle
29	0	Bexleyheath and Crayford
30	0	Birkenhead
31	0	Birmingham, Edgbaston
32	0	Birmingham, Erdington
33	0	Birmingham, Hall Green

35	0	Birmingham, Ladywood
36	0	Birmingham, Northfield
37	0	Birmingham, Perry Barr
38	0	Birmingham, Selly Oak
39	0	Birmingham, Yardley
40	0	Bishop Auckland
41	0	Blackburn
42	0	Blackley and Broughton
43	0	Blackpool North and Cleveleys
44	0	Blackpool South
45	0	Blaydon
46	0	Blyth Valley
47	0	Bognor Regis and Littlehampton
48	0	Bolsover
49	0	Bolton North East
50	0	Bolton South East
51	0	Bolton West
52	0	Bootle
53	0	Boston and Skegness

54 O Bosworth

Bournemouth East **Bournemouth West** Bracknell Bradford East Bradford South Bradford West Braintree Brent Central Brent North Brentford and Isleworth Brentwood and Ongar Bridgwater and West Somerset Brigg and Goole Brighton, Kemptown Brighton, Pavilion Bristol East Bristol North West **Bristol South Bristol West** Broadland

75	0	Bromley and Chislehurst
76	0	Bromsgrove
77	0	Broxbourne
78	0	Broxtowe
79	0	Buckingham
80	0	Burnley
81	0	Burton
82	0	Bury North
83	0	Bury South
84	0	Bury St Edmunds
85	0	Calder Valley
86	0	Camberwell and Peckham
87	0	Camborne and Redruth
88	0	Cambridge
89	0	Cannock Chase
90	0	Canterbury
91	0	Carlisle
92	0	Carshalton and Wallington
93	0	Castle Point
94	0	Central Devon

94 ^O Central Devon

95	0	Central Suffolk and North Ipswich
96	0	Charnwood
97	0	Chatham and Aylesford
98	0	Cheadle
99	0	Chelmsford
100	0	Chelsea and Fulham
101	0	Cheltenham
102	0	Chesham and Amersham
103	0	Chesterfield
104	0	Chichester
105	0	Chingford and Woodford Green
106	0	Chippenham
107	0	Chipping Barnet
108	0	Chorley
109	0	Christchurch
110	0	Cities of London and Westminster

111	0	City of Chester
112	0	City of Durham
113	0	Clacton
114	0	Cleethorpes
115	0	Colchester
116	0	Colne Valley
117	0	Congleton
118	0	Copeland
119	0	Corby
120	0	Coventry North East
121	0	Coventry North West
122	0	Coventry South
123	0	Crawley
124	0	Crewe and Nantwich

125	0	Croydon Central
126	0	Croydon North
127	0	Croydon South
128	0	Dagenham and Rainham
129	0	Darlington
130	0	Dartford
131	0	Daventry
132	0	Denton and Reddish
133	0	Derby North
134	0	Derby South
135	0	Derbyshire Dales
136	0	Devizes
137	0	Dewsbury
138	0	Don Valley

139	0	Doncaster Central
140	0	Doncaster North
141	0	Dover
142	0	Dudley North
143	0	Dudley South
144	0	Dulwich and West Norwood
145	0	Ealing Central and Acton
146	0	Ealing North
147	0	Ealing, Southall
148	0	Easington
149	0	East Devon
150	0	East Ham
151	0	East Hampshire
152	0	East Surrey

153	0	East Worthing and Shoreham
154	0	East Yorkshire
155	0	Eastbourne
156	0	Eastleigh
157	0	Eddisbury
158	0	Edmonton
159	0	Ellesmere Port and Neston
160	0	Elmet and Rothwell
161	0	Eltham
162	0	Enfield North
163	0	Enfield, Southgate
164	0	Epping Forest
165	0	Epsom and Ewell
166	0	Erewash

167	0	Erith and Thamesmead
168	0	Esher and Walton
169	0	Exeter
170	0	Fareham
171	0	Faversham and Mid Kent
172	0	Feltham and Heston
173	0	Filton and Bradley Stoke
174	0	Finchley and Golders Green
175	0	Folkestone and Hythe
176	0	Forest of Dean
177	0	Fylde
178	0	Gainsborough
179	0	Garston and Halewood
180	0	Gateshead

181	0	Gedling
182	0	Gillingham and Rainham
183	0	Gloucester
184	0	Gosport
185	0	Grantham and Stamford
186	0	Gravesham
187	0	Great Grimsby
188	0	Great Yarmouth
189	0	Greenwich and Woolwich
190	0	Guildford
191	0	Hackney North and Stoke Newington
192	0	Hackney South and Shoreditch
193	0	Halesowen and Rowley Regis
194	0	Halifax

195	0	Haltemprice and Howden
196	0	Halton
197	0	Hammersmith
198	0	Hampstead and Kilburn
199	0	Harborough
200	0	Harlow
201	0	Harrogate and Knaresborough
202	0	Harrow East
203	0	Harrow West
204	0	Hartlepool
205	0	Harwich and North Essex
206	0	Hastings and Rye
207	0	Havant
208	0	Hayes and Harlington

209	0	Hazel Grove
210	0	Hemel Hempstead
211	0	Hemsworth
212	0	Hendon
213	0	Henley
214	0	Hereford and South Herefordshire
215	0	Hertford and Stortford
216	0	Hertsmere
217	0	Hexham
218	0	Heywood and Middleton
219	0	High Peak
220	0	Hitchin and Harpenden
221	0	Holborn and St Pancras
222	0	Hornchurch and Upminster

223	0	Hornsey and Wood Green
224	0	Horsham
225	0	Houghton and Sunderland South
226	0	Hove
227	0	Huddersfield
228	0	Huntingdon
229	0	Hyndburn
230	0	llford North
231	0	Ilford South
232	0	Ipswich
233	0	Isle of Wight
234	0	Islington North
235	0	Islington South and Finsbury
236	0	Jarrow

237	0	Keighley
238	0	Kenilworth and Southam
239	0	Kensington
240	0	Kettering
241	0	Kingston and Surbiton
242	0	Kingston upon Hull East
243	0	Kingston upon Hull North
244	0	Kingston upon Hull West and Hessle
245	0	Kingswood
246	0	Knowsley
247	0	Lancaster and Fleetwood
248	0	Leeds Central
249	0	Leeds East

251	0	Leeds North West
252	0	Leeds West
253	0	Leicester East
254	0	Leicester South
255	0	Leicester West
256	0	Leigh
257	0	Lewes
258	0	Lewisham East
259	0	Lewisham West and Penge
260	0	Lewisham, Deptford
261	0	Leyton and Wanstead
262	0	Lichfield
263	0	Lincoln
264	0	Liverpool, Riverside

265	0	Liverpool, Walton
266	0	Liverpool, Wavertree
267	0	Liverpool, West Derby
268	0	Loughborough
269	0	Louth and Horncastle
270	0	Ludlow
271	0	Luton North
272	0	Luton South
273	0	Macclesfield
274	0	Maidenhead
275	0	Maidstone and The Weald
276	0	Makerfield
277	0	Maldon
278	0	Manchester Central

279	0	Manchester, Gorton
280	0	Manchester, Withington
281	0	Mansfield
282	0	Meon Valley
283	0	Meriden
284	0	Mid Bedfordshire
285	0	Mid Derbyshire
286	0	Mid Dorset and North Poole
287	0	Mid Norfolk
288	0	Mid Sussex
289	0	Mid Worcestershire
290	0	Middlesbrough
291	0	Middlesbrough South and East Cleveland
292	0	Milton Keynes North

293	0	Milton Keynes South
294	0	Mitcham and Morden
295	0	Mole Valley
296	0	Morecambe and Lunesdale
297	0	Morley and Outwood
298	0	New Forest East
299	0	New Forest West
300	0	Newark
300 301	0	Newark Newbury
301	0	Newbury
301 302	0	Newbury Newcastle upon Tyne Central
301 302 303	0 0	Newbury Newcastle upon Tyne Central Newcastle upon Tyne East

307	0	Normanton, Pontefract and Castleford
308	0	North Cornwall
309	0	North Devon
310	0	North Dorset
311	0	North Durham
312	0	North East Bedfordshire
313	0	North East Cambridgeshire
314	0	North East Derbyshire
315	0	North East Hampshire
316	0	North East Hertfordshire
317	0	North East Somerset
318	0	North Herefordshire
319	0	North Norfolk
320	0	North Shropshire

321	0	North Somerset
322	0	North Swindon
323	0	North Thanet
324	0	North Tyneside
325	0	North Warwickshire
326	0	North West Cambridgeshire
327	0	North West Durham
328	0	North West Hampshire
329	0	North West Leicestershire
330	0	North West Norfolk
331	0	North Wiltshire
332	0	Northampton North
333	0	Northampton South
334	0	Norwich North

335	0	Norwich South
336	0	Nottingham East
337	0	Nottingham North
338	0	Nottingham South
339	0	Nuneaton
340	0	Old Bexley and Sidcup
341	0	Oldham East and Saddleworth
342	0	Oldham West and Royton
343	0	Orpington
344	0	Oxford East
345	0	Oxford West and Abingdon
346	0	Pendle
347	0	Penistone and Stocksbridge

349	0	Peterborough
350	0	Plymouth, Moor View
351	0	Plymouth, Sutton and Devonport
352	0	Poole
353	0	Poplar and Limehouse
354		Portsmouth North
355		Portsmouth South
356		Preston
356 357	0	Preston Pudsey
	0	
357		Pudsey
357 358	0	Pudsey Putney
357 358 359	0	Pudsey Putney Rayleigh and Wickford

363	0	Redditch
364	0	Reigate
365	0	Ribble Valley
366	0	Richmond (Yorks)
367	0	Richmond Park
368	0	Rochdale
369	0	Rochester and Strood
370	0	Rochford and Southend East
371	0	Romford
372	0	Romsey and Southampton North
373	0	Rossendale and Darwen
374	0	Rother Valley
375	0	Rotherham
376	0	Rugby

377	0	Ruislip, Northwood and Pinner
378	0	Runnymede and Weybridge
379	0	Rushcliffe
380	0	Rutland and Melton
381	0	Saffron Walden
382	0	Salford and Eccles
383	0	Salisbury
384	0	Scarborough and Whitby
385	0	Scunthorpe
386	0	Sedgefield
387	0	Sefton Central
388	0	Selby and Ainsty
389	0	Sevenoaks

391	0	Sheffield South East
392	0	Sheffield, Brightside and Hillsborough
393	0	Sheffield, Hallam
394	0	Sheffield, Heeley
395	0	Sherwood
396	0	Shipley
397	0	Shrewsbury and Atcham
398	0	Sittingbourne and Sheppey
399	0	Skipton and Ripon
400	0	Sleaford and North Hykeham
401	0	Slough
402	0	Solihull
403	0	Somerton and Frome
404	0	South Basildon and East Thurrock

405	0	South Cambridgeshire
406	0	South Derbyshire
407	0	South Dorset
408	0	South East Cambridgeshire
409	0	South East Cornwall
410	0	South Holland and The Deepings
411	0	South Leicestershire
412	0	South Norfolk
413	0	South Northamptonshire
414	0	South Ribble
415	0	South Shields
416	0	South Staffordshire
417	0	South Suffolk
418	0	South Swindon

419	0	South Thanet
420	0	South West Bedfordshire
421	0	South West Devon
422	0	South West Hertfordshire
423	0	South West Norfolk
424	0	South West Surrey
425	0	South West Wiltshire
426	0	Southampton, Itchen
427	0	Southampton, Test
428	0	Southend West
429	0	Southport
430	0	Spelthorne
431	0	St Albans
432	0	St Austell and Newquay

433	0	St Helens North
434	0	St Helens South and Whiston
435	0	St Ives
436	0	Stafford
437	0	Staffordshire Moorlands
438	0	Stalybridge and Hyde
439	0	Stevenage
440	0	Stockport
441	0	Stockton North
442	0	Stockton South
443	0	Stoke-on-Trent Central
444	0	Stoke-on-Trent North
445	0	Stoke-on-Trent South
446	0	Stone

447	0	Stourbridge
448	0	Stratford-on-Avon
449	0	Streatham
450	0	Stretford and Urmston
451	0	Stroud
452	0	Suffolk Coastal
453	0	Sunderland Central
454	0	Surrey Heath
455	0	Sutton and Cheam
456	0	Sutton Coldfield
457	0	Tamworth
458	0	Tatton
459	0	Taunton Deane
460	0	Telford

461	0	Tewkesbury
462	0	The Cotswolds
463	0	The Wrekin
464	0	Thirsk and Malton
465	0	Thornbury and Yate
466	0	Thurrock
467	0	Tiverton and Honiton
468	0	Tonbridge and Malling
469	0	Tooting
470	0	Torbay
471	0	Torridge and West Devon
472	0	Totnes
473	0	Tottenham

475	0	Tunbridge Wells
476	0	Twickenham
477	0	Tynemouth
478	0	Uxbridge and South Ruislip
479	0	Vauxhall
480	0	Wakefield
481	0	Wallasey
482	0	Walsall North
483	0	Walsall South
484	0	Walthamstow
485	0	Wansbeck
486	0	Wantage
487	0	Warley
	0	

489	0	Warrington South
490	0	Warwick and Leamington
491	0	Washington and Sunderland West
492	0	Watford
493	0	Waveney
494	0	Wealden
495	0	Weaver Vale
496	0	Wellingborough
497	0	Wells
498	0	Welwyn Hatfield
499	0	Wentworth and Dearne
500	0	West Bromwich East
501	0	West Bromwich West
502	0	West Dorset

503	0	West Ham
504	0	West Lancashire
505	0	West Suffolk
506	0	West Worcestershire
507	0	Westminster North
508	0	Westmorland and Lonsdale
509	0	Weston-Super-Mare
510	0	Wigan
511	0	Wimbledon
511 512	0	Wimbledon Winchester
512	0	Winchester
512 513	0	Winchester Windsor

517	0	Witney
518	0	Woking
519	0	Wokingham
520	0	Wolverhampton North East
521	0	Wolverhampton South East
522	0	Wolverhampton South West
523	0	Worcester
524	0	Workington
525	0	Worsley and Eccles South
526	0	Worthing West
527	0	Wycombe
528	0	Wyre and Preston North
529	0	Wyre Forest
530	0	Wythenshawe and Sale East

531	0	Yeovil
532	0	York Central
533	0	York Outer
534	0	Ynys Mon
535	0	Delyn
536	0	Alyn and Deeside
537	0	Wrexham
538	0	Llanelli
539	0	Gower
540	0	Swansea West
541	0	Swansea East
542	0	Aberavon
543	0	Cardiff Central
544	0	Cardiff North

545	0	Rhondda
546	0	Torfaen
547	0	Monmouth
548	0	Newport East
549	0	Newport West
550	0	Arfon
551	0	Aberconwy
552	0	Clwyd West
553	0	Vale of Clwyd
554	0	Dwyfor Meirionnydd
555	0	Clwyd South
556	0	Montgomeryshire
557	0	Ceredigion
558	0	Preseli Pembrokeshire

559	0	Carmarthen West and South Pembrokeshire
560	0	Carmarthen East and Dinefwr
561	0	Brecon and Radnorshire
562	0	Neath
563	0	Cynon Valley
564	0	Merthyr Tydfil and Rhymney
565	0	Blaenau Gwent
566	0	Bridgend
567	0	Ogmore
568	0	Pontypridd
569	0	Caerphilly
570	0	Islwyn
571	0	Vale of Glamorgan
572	0	Cardiff West

573	0	Cardiff South and Penarth
574	0	Aberdeen North
575	0	Aberdeen South
576	0	Airdrie and Shotts
577	0	Angus
578	0	Argyll and Bute
579	0	Ayr, Carrick and Cumnock
580	0	Banff and Buchan
580 581	0	Banff and Buchan Berwickshire, Roxburgh and Selkirk
581	0	Berwickshire, Roxburgh and Selkirk Caithness, Sutherland and Easter
581 582	0	Berwickshire, Roxburgh and Selkirk Caithness, Sutherland and Easter Ross
581 582 583	0 0	Berwickshire, Roxburgh and Selkirk Caithness, Sutherland and Easter Ross Central Ayrshire

587	0	Dumfriesshire, Clydesdale and Tweeddale
588	0	Dundee East
589	0	Dundee West
590	0	Dunfermline and West Fife
591	0	East Dunbartonshire
592	0	East Kilbride, Strathaven and Lesmahagow
593	0	East Lothian
594	0	East Renfrewshire
595	0	Edinburgh East
596	0	Edinburgh North and Leith
597	0	Edinburgh South
598	0	Edinburgh South West
599	0	Edinburgh West
600	0	Falkirk

601	0	Glasgow Central
602	0	Glasgow East
603	0	Glasgow North
604	0	Glasgow North East
605	0	Glasgow North West
606	0	Glasgow South
607	0	Glasgow South West
608	0	Glenrothes
609	0	Gordon
610	0	Inverclyde
611	0	Inverness, Nairn, Badenoch and Strathspey
612	0	Kilmarnock and Loudoun
613	0	Kirkcaldy and Cowdenbeath

615	0	Linlithgow and East Falkirk
616	0	Livingston
617	0	Midlothian
618	0	Moray
619	0	Motherwell and Wishaw
620	0	Na h-Eileanan an Iar
621	0	North Ayrshire and Arran
622	0	North East Fife
623	0	Ochil and South Perthshire
624	0	Orkney and Shetland
625	0	Paisley and Renfrewshire North
626	0	Paisley and Renfrewshire South
627	0	Perth and North Perthshire
628	0	Ross, Skye and Lochaber

629	0	Rutherglen and Hamilton West
630	0	Stirling
631	0	West Aberdeenshire and Kincardine
632	0	West Dunbartonshire
701	0	Belfast East
702	0	Belfast North
703	0	Belfast South
704	0	Belfast West
705	0	East Antrim
706	0	East Londonderry
707	0	Fermanagh & South Tyrone
708	0	Foyle
709	0	Lagan Valley
710	0	Mid Ulster

711	0	Newry & Armagh
712	0	North Antrim
713	0	North Down
714	0	South Antrim
715	0	South Down
716	0	Strangford
717	0	Upper Bann
718	0	West Tyrone

new_pcon

Profile

Parliamentary Constituency (Westminster) 2024 boundaries routed from postcode.

- 1 Aberafan Maesteg
- 2 Aberdeen North
- 3 Aberdeen South
- 4 Aberdeenshire North and Moray East
- 5 Airdrie and Shotts
- 6 Aldershot
- 7 Aldridge-Brownhills
- 8 Alloa and Grangemouth
- 9 Altrincham and Sale West
- 10 Alyn and Deeside
- 11 Amber Valley
- 12 Angus and Perthshire Glens
- 13 Arbroath and Broughty Ferry
- 14 Argyll, Bute and South Lochaber
- 15 Arundel and South Downs
- 16 Ashfield
- 17 Ashford
- 18 Ashton-under-Lyne
- 19 Aylesbury
- 20 Ayr, Carrick and Cumnock
- 21 Banbury
- 22 Bangor Aberconwy
- 23 Barking
- 24 Barnsley North
- 25 Barnsley South
- 26 Barrow and Furness
- 27 Basildon and Billericay
- 28 Basingstoke
- 29 Bassetlaw
- 30 Bath
- 31 Bathgate and Linlithgow
- 32 Battersea
- 33 Beaconsfield
- 34 Beckenham and Penge
- 35 Bedford
- 36 Bermondsey and Old Southwark
- 37 Berwickshire, Roxburgh and Selkirk
- 38 Bethnal Green and Stepney

- 39 Beverley and Holderness
- 40 Bexhill and Battle
- 41 Bexleyheath and Crayford
- 42 Bicester and Woodstock
- 43 Birkenhead
- 44 Birmingham Edgbaston
- 45 Birmingham Erdington
- 46 Birmingham Hall Green and Moseley
- 47 Birmingham Hodge Hill and Solihull North
- 48 Birmingham Ladywood
- 49 Birmingham Northfield
- 50 Birmingham Perry Barr
- 51 Birmingham Selly Oak
- 52 Birmingham Yardley
- 53 Bishop Auckland
- 54 Blackburn
- 55 Blackley and Middleton South
- 56 Blackpool North and Fleetwood
- 57 Blackpool South
- 58 Blaenau Gwent and Rhymney
- 59 Blaydon and Consett
- 60 Blyth and Ashington
- 61 Bognor Regis and Littlehampton
- 62 Bolsover
- 63 Bolton North East
- 64 Bolton South and Walkden
- 65 Bolton West
- 66 Bootle
- 67 Boston and Skegness
- 68 Bournemouth East
- 69 Bournemouth West
- 70 Bracknell
- 71 Bradford East
- 72 Bradford South
- 73 Bradford West
- 74 Braintree
- 75 Brecon, Radnor and Cwm Tawe
- 76 Brent East
- 77 Brent West
- 78 Brentford and Isleworth
- 79 Brentwood and Ongar
- 80 Bridgend
- 81 Bridgwater
- 82 Bridlington and The Wolds

- 83 Brigg and Immingham
- 84 Brighton Kemptown and Peacehaven
- 85 Brighton Pavilion
- 86 Bristol Central
- 87 Bristol East
- 88 Bristol North East
- 89 Bristol North West
- 90 Bristol South
- 91 Broadland and Fakenham
- 92 Bromley and Biggin Hill
- 93 Bromsgrove
- 94 Broxbourne
- 95 Broxtowe
- 96 Buckingham and Bletchley
- 97 Burnley
- 98 Burton and Uttoxeter
- 99 Bury North
- 100 Bury South
- 101 Bury St Edmunds and Stowmarket
- 102 Caerfyrddin
- 103 Caerphilly
- 104 Caithness, Sutherland and Easter Ross
- 105 Calder Valley
- 106 Camborne and Redruth
- 107 Cambridge
- 108 Cannock Chase
- 109 Canterbury
- 110 Cardiff East
- 111 Cardiff North
- 112 Cardiff South and Penarth
- 113 Cardiff West
- 114 Carlisle
- 115 Carshalton and Wallington
- 116 Castle Point
- 117 Central Ayrshire
- 118 Central Devon
- 119 Central Suffolk and North Ipswich
- 120 Ceredigion Preseli
- 121 Chatham and Aylesford
- 122 Cheadle
- 123 Chelmsford
- 124 Chelsea and Fulham
- 125 Cheltenham
- 126 Chesham and Amersham

- 127 Chester North and Neston
- 128 Chester South and Eddisbury
- 129 Chesterfield
- 130 Chichester
- 131 Chingford and Woodford Green
- 132 Chippenham
- 133 Chipping Barnet
- 134 Chorley
- 135 Christchurch
- 136 Cities of London and Westminster
- 137 City of Durham
- 138 Clacton
- 139 Clapham and Brixton Hill
- 140 Clwyd East
- 141 Clwyd North
- 142 Coatbridge and Bellshill
- 143 Colchester
- 144 Colne Valley
- 145 Congleton
- 146 Corby and East Northamptonshire
- 147 Coventry East
- 148 Coventry North West
- 149 Coventry South
- 150 Cowdenbeath and Kirkcaldy
- 151 Cramlington and Killingworth
- 152 Crawley
- 153 Crewe and Nantwich
- 154 Croydon East
- 155 Croydon South
- 156 Croydon West
- 157 Cumbernauld and Kirkintilloch
- 158 Dagenham and Rainham
- 159 Darlington
- 160 Dartford
- 161 Daventry
- 162 Derby North
- 163 Derby South
- 164 Derbyshire Dales
- 165 Dewsbury and Batley
- 166 Didcot and Wantage
- 167 Doncaster Central
- 168 Doncaster East and the Isle of Axholme
- 169 Doncaster North
- 170 Dorking and Horley

- 171 Dover and Deal
- 172 Droitwich and Evesham
- 173 Dudley
- 174 Dulwich and West Norwood
- 175 Dumfries and Galloway
- 176 Dumfriesshire, Clydesdale and Tweeddale
- 177 Dundee Central
- 178 Dunfermline and Dollar
- 179 Dunstable and Leighton Buzzard
- 180 Dwyfor Meirionnydd
- 181 Ealing Central and Acton
- 182 Ealing North
- 183 Ealing Southall
- 184 Earley and Woodley
- 185 Easington
- 186 East Grinstead and Uckfield
- 187 East Ham
- 188 East Hampshire
- 189 East Kilbride and Strathaven
- 190 East Renfrewshire
- 191 East Surrey
- 192 East Thanet
- 193 East Wiltshire
- 194 East Worthing and Shoreham
- 195 Eastbourne
- 196 Eastleigh
- 197 Edinburgh East and Musselburgh
- 198 Edinburgh North and Leith
- 199 Edinburgh South
- 200 Edinburgh South West
- 201 Edinburgh West
- 202 Edmonton and Winchmore Hill
- 203 Ellesmere Port and Bromborough
- 204 Eltham and Chislehurst
- 205 Ely and East Cambridgeshire
- 206 Enfield North
- 207 Epping Forest
- 208 Epsom and Ewell
- 209 Erewash
- 210 Erith and Thamesmead
- 211 Esher and Walton
- 212 Exeter
- 213 Exmouth and Exeter East
- 214 Falkirk

- 215 Fareham and Waterlooville
- 216 Farnham and Bordon
- 217 Faversham and Mid Kent
- 218 Feltham and Heston
- 219 Filton and Bradley Stoke
- 220 Finchley and Golders Green
- 221 Folkestone and Hythe
- 222 Forest of Dean
- 223 Frome and East Somerset
- 224 Fylde
- 225 Gainsborough
- 226 Gateshead Central and Whickham
- 227 Gedling
- 228 Gillingham and Rainham
- 229 Glasgow East
- 230 Glasgow North
- 231 Glasgow North East
- 232 Glasgow South
- 233 Glasgow South West
- 234 Glasgow West
- 235 Glastonbury and Somerton
- 236 Glenrothes and Mid Fife
- 237 Gloucester
- 238 Godalming and Ash
- 239 Goole and Pocklington
- 240 Gordon and Buchan
- 241 Gorton and Denton
- 242 Gosport
- 243 Gower
- 244 Grantham and Bourne
- 245 Gravesham
- 246 Great Grimsby and Cleethorpes
- 247 Great Yarmouth
- 248 Greenwich and Woolwich
- 249 Guildford
- 250 Hackney North and Stoke Newington
- 251 Hackney South and Shoreditch
- 252 Halesowen
- 253 Halifax
- 254 Hamble Valley
- 255 Hamilton and Clyde Valley
- 256 Hammersmith and Chiswick
- 257 Hampstead and Highgate
- 258 Harborough, Oadby and Wigston

- 259 Harlow
- 260 Harpenden and Berkhamsted
- 261 Harrogate and Knaresborough
- 262 Harrow East
- 263 Harrow West
- 264 Hartlepool
- 265 Harwich and North Essex
- 266 Hastings and Rye
- 267 Havant
- 268 Hayes and Harlington
- 269 Hazel Grove
- 270 Hemel Hempstead
- 271 Hendon
- 272 Henley and Thame
- 273 Hereford and South Herefordshire
- 274 Herne Bay and Sandwich
- 275 Hertford and Stortford
- 276 Hertsmere
- 277 Hexham
- 278 Heywood and Middleton North
- 279 High Peak
- 280 Hinckley and Bosworth
- 281 Hitchin
- 282 Holborn and St Pancras
- 283 Honiton and Sidmouth
- 284 Hornchurch and Upminster
- 285 Hornsey and Friern Barnet
- 286 Horsham
- 287 Houghton and Sunderland South
- 288 Hove and Portslade
- 289 Huddersfield
- 290 Huntingdon
- 291 Hyndburn
- 292 Ilford North
- 293 Ilford South
- 294 Inverclyde and Renfrewshire West
- 295 Inverness, Skye and West Ross-shire
- 296 Ipswich
- 297 Isle of Wight East
- 298 Isle of Wight West
- 299 Islington North
- 300 Islington South and Finsbury
- 301 Jarrow and Gateshead East
- 302 Keighley and Ilkley

- 303 Kenilworth and Southam
- 304 Kensington and Bayswater
- 305 Kettering
- 306 Kilmarnock and Loudoun
- 307 Kingston and Surbiton
- 308 Kingston upon Hull East
- 309 Kingston upon Hull North and Cottingham
- 310 Kingston upon Hull West and Haltemprice
- 311 Kingswinford and South Staffordshire
- 312 Knowsley
- 313 Lancaster and Wyre
- 314 Leeds Central and Headingley
- 315 Leeds East
- 316 Leeds North East
- 317 Leeds North West
- 318 Leeds South
- 319 Leeds South West and Morley
- 320 Leeds West and Pudsey
- 321 Leicester East
- 322 Leicester South
- 323 Leicester West
- 324 Leigh and Atherton
- 325 Lewes
- 326 Lewisham East
- 327 Lewisham North
- 328 Lewisham West and East Dulwich
- 329 Leyton and Wanstead
- 330 Lichfield
- 331 Lincoln
- 332 Liverpool Garston
- 333 Liverpool Riverside
- 334 Liverpool Walton
- 335 Liverpool Wavertree
- 336 Liverpool West Derby
- 337 Livingston
- 338 Llanelli
- 339 Lothian East
- 340 Loughborough
- 341 Louth and Horncastle
- 342 Lowestoft
- 343 Luton North
- 344 Luton South and South Bedfordshire
- 345 Macclesfield
- 346 Maidenhead

- 347 Maidstone and Malling
- 348 Makerfield
- 349 Maldon
- 350 Manchester Central
- 351 Manchester Rusholme
- 352 Manchester Withington
- 353 Mansfield
- 354 Melksham and Devizes
- 355 Melton and Syston
- 356 Meriden and Solihull East
- 357 Merthyr Tydfil and Aberdare
- 358 Mid and South Pembrokeshire
- 359 Mid Bedfordshire
- 360 Mid Buckinghamshire
- 361 Mid Cheshire
- 362 Mid Derbyshire
- 363 Mid Dorset and North Poole
- 364 Mid Dunbartonshire
- 365 Mid Leicestershire
- 366 Mid Norfolk
- 367 Mid Sussex
- 368 Middlesbrough and Thornaby East
- 369 Middlesbrough South and East Cleveland
- 370 Midlothian
- 371 Milton Keynes Central
- 372 Milton Keynes North
- 373 Mitcham and Morden
- 374 Monmouthshire
- 375 Montgomeryshire and Glyndwr
- 376 Moray West, Nairn and Strathspey
- 377 Morecambe and Lunesdale
- 378 Motherwell, Wishaw and Carluke
- 379 Na h-Eileanan an Iar
- 380 Neath and Swansea East
- 381 New Forest East
- 382 New Forest West
- 383 Newark
- 384 Newbury
- 385 Newcastle upon Tyne Central and West
- 386 Newcastle upon Tyne East and Wallsend
- 387 Newcastle upon Tyne North
- 388 Newcastle-under-Lyme
- 389 Newport East
- 390 Newport West and Islwyn

- 391 Newton Abbot
- 392 Newton Aycliffe and Spennymoor
- 393 Normanton and Hemsworth
- 394 North Ayrshire and Arran
- 395 North Bedfordshire
- 396 North Cornwall
- 397 North Cotswolds
- 398 North Devon
- 399 North Dorset
- 400 North Durham
- 401 North East Cambridgeshire
- 402 North East Derbyshire
- 403 North East Fife
- 404 North East Hampshire
- 405 North East Hertfordshire
- 406 North East Somerset and Hanham
- 407 North Herefordshire
- 408 North Norfolk
- 409 North Northumberland
- 410 North Shropshire
- 411 North Somerset
- 412 North Warwickshire and Bedworth
- 413 North West Cambridgeshire
- 414 North West Essex
- 415 North West Hampshire
- 416 North West Leicestershire
- 417 North West Norfolk
- 418 Northampton North
- 419 Northampton South
- 420 Norwich North
- 421 Norwich South
- 422 Nottingham East
- 423 Nottingham North and Kimberley
- 424 Nottingham South
- 425 Nuneaton
- 426 Old Bexley and Sidcup
- 427 Oldham East and Saddleworth
- 428 Oldham West, Chadderton and Royton
- 429 Orkney and Shetland
- 430 Orpington
- 431 Ossett and Denby Dale
- 432 Oxford East
- 433 Oxford West and Abingdon
- 434 Paisley and Renfrewshire North

- 435 Paisley and Renfrewshire South
- 436 Peckham
- 437 Pendle and Clitheroe
- 438 Penistone and Stocksbridge
- 439 Penrith and Solway
- 440 Perth and Kinross-shire
- 441 Peterborough
- 442 Plymouth Moor View
- 443 Plymouth Sutton and Devonport
- 444 Pontefract, Castleford and Knottingley
- 445 Pontypridd
- 446 Poole
- 447 Poplar and Limehouse
- 448 Portsmouth North
- 449 Portsmouth South
- 450 Preston
- 451 Putney
- 452 Queen's Park and Maida Vale
- 453 Rawmarsh and Conisbrough
- 454 Rayleigh and Wickford
- 455 Reading Central
- 456 Reading West and Mid Berkshire
- 457 Redcar
- 458 Redditch
- 459 Reigate
- 460 Rhondda and Ogmore
- 461 Ribble Valley
- 462 Richmond and Northallerton
- 463 Richmond Park
- 464 Rochdale
- 465 Rochester and Strood
- 466 Romford
- 467 Romsey and Southampton North
- 468 Rossendale and Darwen
- 469 Rother Valley
- 470 Rotherham
- 471 Rugby
- 472 Ruislip, Northwood and Pinner
- 473 Runcorn and Helsby
- 474 Runnymede and Weybridge
- 475 Rushcliffe
- 476 Rutherglen
- 477 Rutland and Stamford
- 478 Salford

- 479 Salisbury
- 480 Scarborough and Whitby
- 481 Scunthorpe
- 482 Sefton Central
- 483 Selby
- 484 Sevenoaks
- 485 Sheffield Brightside and Hillsborough
- 486 Sheffield Central
- 487 Sheffield Hallam
- 488 Sheffield Heeley
- 489 Sheffield South East
- 490 Sherwood Forest
- 491 Shipley
- 492 Shrewsbury
- 493 Sittingbourne and Sheppey
- 494 Skipton and Ripon
- 495 Sleaford and North Hykeham
- 496 Slough
- 497 Smethwick
- 498 Solihull West and Shirley
- 499 South Basildon and East Thurrock
- 500 South Cambridgeshire
- 501 South Cotswolds
- 502 South Derbyshire
- 503 South Devon
- 504 South Dorset
- 505 South East Cornwall
- 506 South Holland and The Deepings
- 507 South Leicestershire
- 508 South Norfolk
- 509 South Northamptonshire
- 510 South Ribble
- 511 South Shields
- 512 South Shropshire
- 513 South Suffolk
- 514 South West Devon
- 515 South West Hertfordshire
- 516 South West Norfolk
- 517 South West Wiltshire
- 518 Southampton Itchen
- 519 Southampton Test
- 520 Southend East and Rochford
- 521 Southend West and Leigh
- 522 Southgate and Wood Green

- 523 Southport
- 524 Spelthorne
- 525 Spen Valley
- 526 St Albans
- 527 St Austell and Newquay
- 528 St Helens North
- 529 St Helens South and Whiston
- 530 St Ives
- 531 St Neots and Mid Cambridgeshire
- 532 Stafford
- 533 Staffordshire Moorlands
- 534 Stalybridge and Hyde
- 535 Stevenage
- 536 Stirling and Strathallan
- 537 Stockport
- 538 Stockton North
- 539 Stockton West
- 540 Stoke-on-Trent Central
- 541 Stoke-on-Trent North
- 542 Stoke-on-Trent South
- 543 Stone, Great Wyrley and Penkridge
- 544 Stourbridge
- 545 Stratford and Bow
- 546 Stratford-on-Avon
- 547 Streatham and Croydon North
- 548 Stretford and Urmston
- 549 Stroud
- 550 Suffolk Coastal
- 551 Sunderland Central
- 552 Surrey Heath
- 553 Sussex Weald
- 554 Sutton and Cheam
- 555 Sutton Coldfield
- 556 Swansea West
- 557 Swindon North
- 558 Swindon South
- 559 Tamworth
- 560 Tatton
- 561 Taunton and Wellington
- 562 Telford
- 563 Tewkesbury
- 564 The Wrekin
- 565 Thirsk and Malton
- 566 Thornbury and Yate

- 567 Thurrock
- 568 Tipton and Wednesbury
- 569 Tiverton and Minehead
- 570 Tonbridge
- 571 Tooting
- 572 Torbay
- 573 Torfaen
- 574 Torridge and Tavistock
- 575 Tottenham
- 576 Truro and Falmouth
- 577 Tunbridge Wells
- 578 Twickenham
- 579 Tynemouth
- 580 Uxbridge and South Ruislip
- 581 Vale of Glamorgan
- 582 Vauxhall and Camberwell Green
- 583 Wakefield and Rothwell
- 584 Wallasey
- 585 Walsall and Bloxwich
- 586 Walthamstow
- 587 Warrington North
- 588 Warrington South
- 589 Warwick and Leamington
- 590 Washington and Gateshead South
- 591 Watford
- 592 Waveney Valley
- 593 Weald of Kent
- 594 Wellingborough and Rushden
- 595 Wells and Mendip Hills
- 596 Welwyn Hatfield
- 597 West Aberdeenshire and Kincardine
- 598 West Bromwich
- 599 West Dorset
- 600 West Dunbartonshire
- 601 West Ham and Beckton
- 602 West Lancashire
- 603 West Suffolk
- 604 West Worcestershire
- 605 Westmorland and Lonsdale
- 606 Weston-super-Mare
- 607 Wetherby and Easingwold
- 608 Whitehaven and Workington
- 609 Widnes and Halewood
- 610 Wigan

- 611 Wimbledon
- 612 Winchester
- 613 Windsor
- 614 Wirral West
- 615 Witham
- 616 Witney
- 617 Woking
- 618 Wokingham
- 619 Wolverhampton North East
- 620 Wolverhampton South East
- 621 Wolverhampton West
- 622 Worcester
- 623 Worsley and Eccles
- 624 Worthing West
- 625 Wrexham
- 626 Wycombe
- 627 Wyre Forest
- 628 Wythenshawe and Sale East
- 629 Yeovil
- 630 Ynys Mon
- 631 York Central
- 632 York Outer

Changelog

This section records the significant changes made to the British Election Study Internet Panel for each version, starting with version 24.0.

Version 24.0

Datafixes

- Ensured maximum completeness of geographic variables at each wave, drawing on profiles data and survey data where this is missing
- Added ONS codes for both Westminster Parliamentary Constituency (pcon_code) and Local Authority (oslaua_code) to help with merges with other data sources
- Condensed education/p_education and edlevel/p_edlevel variables down to one variable each, prioritising survey data and supplementing this with Profiles data where unavailable
- Corrected some missing rows in wave 2 and 3 attributable to respondents being under-18 (and added an under-18 indicator variable for each wave to help filter these respondents)
- Combined the following occupational variables as topups where appropriate: workingStatus, prevJob, selfOccStatus, selfOccStatusLast, selfOccSupervise, selfOccSuperviseLast, selfOccOrgSizeLast, selfOccEmployees, selfOccEmployeesLast, selfNumEmployees, selfNumEmployeesLast
- Added combined parental occupation and education topup variables (parentOccStatus parentOccSupervise parentOccEmployees parentNumEmployees parentOccOrgSize

parentEducation)

- Merged parental vote topup variables for W20, W22 and W23 (motherVote and fatherVote)
- Added ageW9 to the panel file
- Corrected some miscoding of pccVote and happyEULeave variables
- Fixed coding of DKs in smallEmergency2 variable
- Fixed small miscoding of p_country_birth
- Dropped xsexualityW10 as supplanted by p_sexualityW10
- Merged renationaliseRail topup question in W12 to create renationaliseRailW11W12
- Corrected coding of DKs in EconImpactW23 variables
- Added homenorm variable to both datafile and documentation

MII

- Added coded MII up to W24
- Recoded some MII responses from previous waves to ensure consistency across coders (and added previous MII coding to legacy file)
- Changed MII collapse coding to put living costs in economy not inequality and added collpased categories for new post-W20 codes

Labelling

- Improved value and variable labelling throughout, by systematically identifying variables with missing value and variable labels
- Clarified value labels for euRefVoteAfter and scotReferendumIntention
- Created a single JACSsubjectW19 variable with value labels

Documentation

- Included much more detail on MII coding in documentation
- Updated retention statistics for wave 21 onwards to be in a consistent format with previous waves
- Added p_hh_children to documentation

Version 25.0

Datafixes

- Added housing wealth variables (homeOwn2W23 buyHouseYearW23 homeFinanceW23 inheritMoneyW23 inheritChangeCircsW23 homeOwn2W25 homeFinanceW25 inheritMoneyW25 inheritChangeCircsW25).
- Ensured maximum completeness of p_gender and p_socgrade variables at each wave, drawing on profiles data and survey data where this is missing.
- Corrected the string file to restrict it to only include string variables

Labelling

• Fixed labelling issue with winConstituencyIndW17 and winConstituencyIndW18 – this was labelled as UKIP but should have been an independent candidate.

Documentation

- Added p_education, p_edlevel, and p_edlevelUni to the documentation.
- Logged problem with mansfieldMayorW25 question wording in the documentation.

Version 25.2

Datafixes

- Added immigEcon back to wave 21
- Resolved the incorrect ages displaying for 11 respondents in the panel
- Added ns_sec and ns_sec_analytic top-up information for waves W10-W15
- Recorded change of p_oslaua to oslaua in the documentation
- Recorded change in labelling of p_eurefvote variable in the documentation

Version 29.1

Datafixes

- Added value items and scales to wave 27 standalone file
- Fixed inaccurate labelling for Brexit and environment selfPriorities variables
- Rename party priority variables for waves 20, 27, and 29 for consistency
- Renamed weight wt_new_W29 to wt_new_W29_result for consistency