

# British Election Study 2014-2024

Combined Waves 1-29 Internet Panel Codebook

University of Manchester
University of Oxford
Royal Holloway

#### Introduction

The British Election Study 2019-2024 is managed via a consortium of the University of Manchester, the University of Oxford and Royal Holloway, University of London. The Scientific Leadership Team is comprised of Professor Ed Fieldhouse, Professor Jane Green, Professor Geoff Evans, Dr Jonathan Mellon and Dr Christopher Prosser. The team is supported by Drs. Jack Bailey, James Griffiths and Stuart Perrett.

#### Wave 1

30,590 respondents took wave 1. Wave 1 was conducted by YouGov between 20th February 2014 and 9th March 2014.

#### Wave 2

30,219 respondents took wave 2, 26,870 of these also took wave 1. The overall wave on wave retention was 88.9%. Wave 2 was conducted by YouGov between 22nd May 2014 and 25th June 2014.

#### Wave 3

27,839 respondents took wave 3 of the British Election Study, 24,016 of these also took wave 2. The overall wave on wave retention was 79.4%. In total there are 21,471 respondents who took all of the first three waves of the survey, 71.0% of the respondents who originally took wave 1. Wave 3 was conducted by YouGov between 19th September 2014 and 17th October 2014.

#### Wave 4

31,328 respondents took wave 4 of the British Election Study. 23,542 of these also took wave 3. The overall wave on wave retention was 84.6%. There are 18,958 respondents who took all of the first four waves of the survey, 62.7% of respondents who originally took wave 1. Wave 4 was conducted by YouGov between 4<sup>th</sup> March 2015 and 30<sup>th</sup> March 2015.

#### Wave 5

30,725 respondents took wave 5 of the British Election Study. 28,073 of these also took wave 4, an overall wave on wave retention rate of 89.6%. 17,673 respondents took all of the first five waves of the survey, 58.5% of respondents who originally took wave 1. Wave 5 was conducted by YouGov between 31st March 2015 and 6th May 2015.

#### Wave 6

30,027 respondents took wave 6 of the British Election Study. 27,926 of these also took wave 5, an overall wave on wave retention rate of 90.9%. 26,112 respondents took all three election waves (4,5 and 6). 16,799 respondents took all of the first six waves of the survey, 55.6% of respondents who originally took wave 1. Wave 6 was conducted by YouGov between 8<sup>th</sup> May 2015 and 26<sup>th</sup> May 2015.

#### Wave 7

30,895 respondents took wave 7 of the British Election Study. 21,044 of these also took wave 6, an overall wave on wave retention rate of 70.0%. 13,309 respondents took all of the first seven waves of the survey, 44.0% of respondents who originally took wave 1. Wave 7 was conducted by YouGov between 14th April 2016 and 4th May 2016.

#### Wave 8

33,502 respondents took wave 8 of the British Election Study. 24,432 of these also took wave 7, an overall wave on wave retention rate of 79.1%. 11,408 respondents took all of the first 8 waves of the

survey, 37.7% of respondents who originally took wave 1. Wave 8 was conducted by YouGov between 6th May 2016 and 22nd June 2016.

#### Wave 9

30,036 respondents took wave 9 of the British Election Study. 27,555 of these also took wave 8, an overall wave on wave retention rate of 82.2%. 10,170 respondents took all of the first 9 waves of the survey, 33.6% of respondents who originally took wave 1. Wave 9 was conducted by YouGov between 24th June 2016 and 4th July 2016.

#### Wave 10

30,319 respondents took wave 10 of the British Election Study. 19,380 of these also took wave 9, an overall wave on wave retention rate of 64.5%. 7,351 respondents took all of the first 10 waves of the survey, 24.3% of respondents who originally took wave 1. Wave 10 was conducted by YouGov between 24th November 2016 and 12th December.

#### Wave 11

31,014 respondents took wave 11 of the British Election Study. 21,990 of these also took wave 10, an overall wave on wave retention rate of 70.9%. 6,472 respondents took all of the first 11 waves of the survey, 21.2% of respondents who originally took wave 1. Wave 11 was conducted by YouGov between 24<sup>th</sup> April 2017 and 3<sup>rd</sup> May 2017.

#### Wave 12

34,464 respondents took wave 12 of the British Election Study. 25,395 of these also took wave 11, an overall wave on wave retention rate of 81.9%. 5,832 respondents took all of the first 12 waves of the survey, 19.3% of respondents who originally took wave 1 Wave 12 was conducted by YouGov between 5<sup>th</sup> May 2017 and 7<sup>th</sup> June 2017.

#### Wave 13

31,196 respondents took wave 13 of the British Election Study. 26,669 of these also took wave 12, an overall wave on wave retention rate of 77.4%. 5,300 respondents took all of the first 13 waves of the survey, 17.5% of respondents who originally took wave 1. Wave 13 was conducted by YouGov between 9<sup>th</sup> June 2017 and 23rd June 2017.

#### Wave 14

31,063 respondents took wave 14 of the British Election Study. 20,393 of these also took wave 13, an overall wave on wave retention rate of 65.5%. 4,191 respondents took all of the first 14 waves of the survey, 13.9% of respondents who originally took wave 1. Wave 14 was conducted by YouGov between  $4^{th}$  May 2018 and  $21^{st}$  May 2018.

#### Wave 15

30,842 respondents took wave 15 of the British Election Study. 20,129 of these also took wave 14, an overall wave on wave retention rate of 64.8%. 3,206 respondents took all of the first 15 waves of the survey, 10.6% of respondents who originally took wave 1. Wave 15 was conducted by YouGov between 11<sup>th</sup> March 2019 and 29<sup>th</sup> March 2019.

#### Wave 16

37,959 respondents took wave 16 of the British Election Study. 20,063 of these also took wave 15, an overall wave on wave retention rate of 65.1%. 2,427 respondents took all of the first 16 waves of the

survey, 8% of respondents who originally took wave 1. Wave 16 also included a panel refresh, see below for more details. Wave 16 was conducted by YouGov between 24th May 2019 and 18th June 2019.

#### **Wave 17**

34,366 respondents took wave 17 of the British Election Study. 22,394 of these also took wave 16, an overall wave on wave retention rate of 59%. 1,882 respondents took all of the first 17 waves of the survey, 6.2% of respondents who originally took wave 1. Wave 17 was conducted by YouGov between 1st November 2019 and 12th November 2019.

#### **Wave 18**

37,825 respondents took wave 18 of the British Election Study. 25,425 of these also took wave 17, an overall wave on wave retention rate of 74%. 1,589 respondents took all of the first 18 waves of the survey, 5.2% of respondents who originally took wave 1. Wave 18 was conducted by YouGov between 13<sup>th</sup> November 2019 and 11<sup>th</sup> December 2019.

#### Wave 19

32,177 respondents took wave 19 of the British Election Study. 26,227 of these also took wave 18, an overall wave on wave retention rate of 69.3%. 1,394 respondents took all of the first 19 waves of the survey, 4.6% of respondents who originally took wave 1. Wave 19 was conducted by YouGov between 13th December 2019 and 23<sup>rd</sup> December 2019. 7<sup>th</sup>

#### Wave 20

31,468 respondents took wave 20 of the British Election Study. 17,794 of these also took wave 19, an overall wave on wave retention rate of 55.3%. 898 respondents took all of the first 20 waves f the survey, 2.9% of respondents who originally took wave 1. Likewise, 2,100 respondents (12.7%) took all waves between wave 9 (the post-EU referendum wave) and wave 20 and 3,885 respondents (19.5%) took all waves between waves 13 (the post-2017 election wave) and wave 20. Wave 20 was conducted by YouGov between 3 and 21 June 2020.

#### Wave 21

30,281 respondents took wave 21 of the British Election Study. 16,514 of these also took wave 20, an overall wave on wave retention rate of 52.5%. 629 respondents took all of the first 21 waves of the survey, 2.1% of respondents who originally took wave 1. Wave 21 was conducted by YouGov between 7<sup>th</sup> May 2021 and 25<sup>th</sup> May 2021.

#### Wave 22

28,113 respondents took wave 22 of the British Election Study. 19,241 of these also took wave 21, an overall wave on wave retention rate of 63.5%. 532 respondents took all of the first 22 waves of the survey, 1.7% of respondents who originally took wave 1. Wave 22 was conducted by YouGov between 26<sup>th</sup> November 2021 and 15<sup>th</sup> December 2021.

#### Wave 23

30,949 respondents took wave 23 of the British Election Study. 20,235 of these also took wave 22, an overall wave on wave retention rate of 72%. 458 respondents took all of the first 23 waves of the survey, 1.5% of respondents who originally took wave 1. Wave 23 was conducted by YouGov between 6<sup>th</sup> May 2022 and 26<sup>th</sup> May 2022.

#### Wave 24

This was a supplemental wave with a reduced sample size, that mainly includes only core BESIP questions. As such, 15,439 respondents took wave 24 of the British Election Study. 12,911 of these also took wave 23, an overall wave on wave retention rate of 41.7%. 252 respondents took all of the first 24 waves of the survey, 0.8% of respondents who originally took wave 1. Wave 24 was conducted by YouGov between 1st December 2022 and 14th December 2022.

#### Wave 25

30,407 respondents took wave 25 of the British Election Study. 19,549 of these also took wave 23 with a retention rate of 63%. 11,391 took wave 24, with a retention rate of 74%. Wave 25 was conducted by YouGov between 5<sup>th</sup> May 2023 and 23<sup>rd</sup> May 2023.

#### Wave 26

30,064 respondents took wave 26 of the British Election Study. 9,933 respondents who completed wave 26 also completed wave 24 (a retention rate of 64.3%); 19,942 respondents who completed wave 26 also completed wave 25 (65.6%). Wave 26 was fielded by YouGov between May 3<sup>rd</sup> 2024 and May 22<sup>nd</sup> 2024.

#### Wave 27

30,445 respondents took wave 27 of the British Election Study. 22,237 respondents who completed wave 27 also completed wave 26 (a retention rate of 74.0%). Wave 27 was fielded by YouGov between May  $24^{th}$  2024 and  $7^{th}$  June 2024.

#### Wave 28

31,582 respondents took wave 28 of the British Election Study. 23,249 respondents who completed wave 28 also completed wave 28 (a retention rate of 76.4%). Wave 28 was fielded by YouGov between June 10<sup>th</sup> 2024 and July 3<sup>rd</sup> 2024.

#### Wave 29

31,098 respondents took wave 29 of the British Election Study. 24,796 respondents who completed wave 29 also completed wave 28 (a retention rate of 78.5%); Wave 29 was fielded by YouGov between July 5<sup>th</sup> 2024 and July 19<sup>th</sup> 2024. The retention rate between wave 26 and wave 29 is 72%, and the retention between wave 27 and wave 29 is also 72%.

#### **Wave-on-wave retention**

Respondents who drop out of one wave of the panel are re-invited to take later waves of the survey, and so the wave-on-wave retention rate for any pair of waves is considerably higher than the overall panel retention rate.

Frequency distribution of waves taken by a respondent

Waves	Frequency	Percentage	<b>Cumulative Percentage</b>
1	23,048	19.43	19.43
2	12,539	10.57	30.01
3	10,397	8.77	38.77
4	8,082	6.81	45.59
5	6,655	5.61	51.2
6	6,129	5.17	56.37
7	5,036	4.25	60.61
8	4,608	3.89	64.5
9	4,521	3.81	68.31
10	4,029	3.4	71.71
11	3,738	3.15	74.86
12	3,690	3.11	77.97
13	3,578	3.02	80.99
14	2,878	2.43	83.42
15	2,297	1.94	85.35
16	2,117	1.79	87.14
17	2,089	1.76	88.9
18	2,033	1.71	90.61
19	1,898	1.6	92.21
20	1,591	1.34	93.55
21	1,361	1.15	94.7
22	1,255	1.06	95.76
23	1,118	0.94	96.7
24	1,033	0.87	97.57
25	930	0.78	98.36
26	778	0.66	99.01
27	645	0.54	99.56
28	389	0.33	99.89
29	135	0.11	100
Total	118,597	100	100

#### Geography

This dataset includes the old (2010-2024) and new (2024 onwards) constituency boundaries. All geographic variables in the BES Internet Panel come from YouGov's database of panellist-specific profile data. YouGov collects these data on panellists from time to time, most often outside of our panel. We link these data (routed from postcode sector) to each of our respondents in the panel, and take the most recently observed instance of each geographic variable before the date that each respondent took our survey. In some cases, the respondent's postcode sector will overlap more than one linked geographical area. In these cases, we assume that the respondent lives in the area that the postcode sector shares the greatest overlap. As such, we advise our users to check the geographic variables in the data carefully before conducting any analyses.

We have retroactively separated respondents into the new constituencies for all waves of the panel, even though these constituencies did not exist at the time the survey was taken. This is to allow for analyses of change over time using the new boundaries.

#### Weights and samples

Around 30,000 respondents were interviewed in each wave (referred to as the full sample). However, for waves 1-9 we also defined a smaller core sample of around 21,000 respondents in each wave that constitute a cross-sectional group which is more representative than the full sample (i.e. the range of weights is smaller than in the full sample). From waves 1 to 21, the panel uses a European elections franchise as its sampling frame, whereafter a local elections franchise is used (following the UK leaving the EU).

For waves 1-9 we provide two cross-sectional weights for each wave, e.g. the full weight that covers all respondents who took the wave 6 survey (e.g. wt\_full\_W6) and the core weight that weights a smaller more representative sample of respondents (e.g. wt\_core\_W6). From wave 10 onwards we use an updated YouGov weighting schema (e.g. wt\_new\_W25) and no longer provide the core weights. For wave 10 and 11 we also provide weights using the original full weighting scheme for comparison. We recommend using the new weighting schema where it is available. We have also retrospectively calculated weights for previous panel waves using the new weighting schema.

The panel dataset includes a cumulative weight that covers respondents who have taken all waves so far in the study. Until wave 9, this weight is named with the total number of waves covered by the weight (e.g. wt\_full\_W1W2W3W4W5W6W7W8W9). To avoid increasingly long variable names, from wave 10 onwards we adopt a new naming convention, which covers the start and end waves of the cumulative weights (e.g. wt\_full\_W1\_W13, which covers respondents who have taken all waves between wave 1 and wave 13).

We also include cumulative panel weights that cover smaller combinations of waves that were fielded around key electoral events:

- 2015 election pre-campaign-post waves (wt\_full\_W4W5W6)
- 2016 EU referendum pre-campaign-post-waves (wt\_full\_W7W8W9)
- 2017 election pre-campaign-post waves (wt new W11 W13)
- 2019 election pre-campaign-post waves (wt\_new\_W17W18W19)

For the four campaign waves (waves 5, 8, 12 and 18) we also provide daily weighting variables (e.g. wt\_daily\_W5) that cover respondents who took the survey on a particular day (see below for more information about the campaign wave sampling).

All of these weights are constructed at the regional level (i.e. Scotland, England, Wales and London are weighted separately to population values) and then adjusted to account for the oversampling of Scottish and Welsh voters.

While we have a pretty large sample of people who took wave 19 and wave 29 (15,083), there are a relatively low number of 18-24 year olds in this sample (227). This is partly because of the long gap between the two waves compared to other elections, but also because wave 19 had a lower number of 18-24 year olds than usual. As a result, it is not possible to split the weights by region, so YouGov created an overall Great Britain weight. This produces some high weights (highest five weights – 47,35, 35, 29, 29) and has a low weighting efficiency (33.4%). We are looking at ways to resolve this in a future update.

#### **Country items**

In addition to the core items, there are sets of questions written specifically for each of the nations included in this survey: England, Scotland and Wales (note that Northern Ireland is not included in this survey due to the very different political situation there).

The largest country-specific section is in Scotland, where the BES includes items inquiring about many aspects of the Scotlish referendum campaign and preferences about independence.

To allow for a comparison of different devolved contexts, many of these questions are repeated in Wales.

#### Top up items

Top up items are asked to all respondents in the first wave that they take part in. These are generally demographic and attitudinal variables that are believed to be fairly stable over time. These include:

- Occupation
- Parent's occupation
- Country of birth
- Union membership
- Left-right values

While some of these can change, they do not need to be asked in every wave. These top up items are combined into multiwave variables that can used to identify the wave in which respondents were asked these question, which is the first wave indicated by the suffix in which the respondent appears. E.g. a question with a W1W2W3 suffix would mean that the variable is measured in wave 1 for all those who took the survey in wave 1, wave 2 for those who joined the survey in wave 2, wave 3 for those who joined the survey in wave 3 etc, whilst a variable with W3W4W5 would indicate that the question was asked to all respondents in wave 3, and then new respondents who joined in wave 4 and wave 5 in wave 4 and wave 5 respectively. Given the number of waves now completed, this has been truncated where appropriate, eg to W1\_W23 if topped up in each of the waves from 1 to 23.

In addition to these variables, the BES also includes much of the information that YouGov routinely collects about all members of their panel.

- Age
- Highest qualification
- Home ownership
- Marital status
- Age left education (we already have highest qualification)
- Ethnicity
- Local authority and education authority
- Household income
- Personal income
- Household size
- Number of children in household
- Preferred daily newspaper
- Vote choice in 2010
- Religiosity
- Religious denomination
- Type of organization worked for

Having these measures from YouGov's existing data leaves more space for other important questions on the rest of the survey and avoids asking respondents for information they've already provided in the past. These variables have the prefix 'p\_'. Profile variables are collected at intervals determined by YouGov and therefore should not be assumed to be measured at the time of a wave. Profile information with a wave identifier attached indicates that the profile data was the most up to date available at the time of that survey.

#### **Playground items**

The playground contains items that are only asked to subsets of respondents. Because of the number of questions asked to Scottish and Welsh respondents, initially these questions are only asked to English respondents. As survey space allowed, Scottish and Welsh respondents were added to the playground as well. These questions are primarily suggested by the community of academic users. Additionally, some questions from the previous round of the British Election Study in 2010 are included in the playground for comparability. Finally, the playground includes a number of items that the BES team felt are useful to include in the survey but didn't need to be asked to all respondents in every wave.

#### Campaign waves (waves 5, 8, 12, 18, and 28)

Four campaign waves (5, 8, 12, 18, and 28) were conducted as a rolling daily survey, with a subsample of respondents invited to complete the survey on each day of the campaign (the 2015 General Election campaign in the case of wave 5, the EU referendum campaign in the case of wave 8, the 2017 General Election campaign in wave 12, the 2019 General Election campaign in wave 18, and the 2024 General Election campaign in wave 28). There are five variables which record which day of the campaign a respondent completed the survey – CampaignDayW5, CampaignDayW8, CampaignDayW12, CampaignDayW18, and CampaignDayW28, which is the numeric day of the campaign period and respdateW5, respdateW8, respdateW12, respdateW18, and respdateW28, which is a formatted date variable. See above for information about the daily weighting variables (e.g. wt\_daily\_W5) available for the campaign wave.

Due to a technical error the party contact questions were not asked of those respondents who took the survey during the first weeks of the campaign in wave 5. It was asked of respondents who took the survey on and after April 24<sup>th</sup> 2015.

#### Panel refresh (wave 16)

The British Election Study Internet Panel offers huge advantages to studying British politics. So much of the current political situation can only be understood in terms of how individual voters are changing their attitudes and behaviours. The 16 waves of the panel conducted since 2014 offer an unparalleled picture of the volatile journey taken by British voters over this turbulent period.

However, panel data is not without its drawbacks. Taking all 16 waves of the panel means that a respondent would have spent more than five hours taking BES surveys over this time period. It is therefore a reasonable question to ask whether any normal person can be expected to do this, and whether even a normal person might be changed by spending so much time taking political surveys. In technical terms, these are the problems of panel attrition (politically engaged people are differentially likely to stay in a panel) and panel conditioning (taking surveys can change people's opinions or behaviours).

Unlike some studies, our panel is designed to remain cross-sectionally representative at each wave. That means that you should be able to take a sample taken in wave 13 (2017 post-election wave) and make inferences about the attitudes of people at that time. To do this, YouGov samples replacement respondents who resemble the kind of people who had dropped out. This means that the raw sample at each timepoint remains representative of the population in terms of the factors that YouGov quota samples from. However, the potential concern is that the respondents who do stay in the sample within these factors will be unusual.

For instance, imagine that the only factors that are important are whether you were below the age of 40 or above the age of 40 and political interest. Young people have lower levels of political interest than older people. For the purposes of this hypothetical we weight and sample for age but we do not observe political interest.

In wave 1, we start with half the sample over 40 and half below with both groups having reasonable levels of political interest. However, in wave 2, many of the politically disinterested will have dropped out. Because young people have lower political interest, we have lost more young people than old people. To make the sample representative again we would sample young and old voters in the correct proportions. However, the problem comes because, while the sample of young people who dropped out was disproportionately uninterested in politics, the sample who are used to replace them are just normally interested in politics. At wave 3, the same thing happens again, with politically disengaged people dropping out and those who are interested in politics staying in the panel. Repeating this over many waves will gradually make the remaining young people more and more interested in politics because the disinterested topups tend to drop out while the politically interested topups tend to stay in.

In practice, YouGov's sampling procedures include a lot more factors than just age, so this problem should be reduced substantially. Most importantly, the sampling and weighting accounts for education, past turnout and political attention, which are probably the variables of most concern.

It is therefore an open empirical question as to whether the Internet panel's cross-sectional samples are skewed by differential attrition in practice and, if so, by how much. To test whether this was a problem (and to provide a solution), in wave 16 we conducted a panel refresh.

The idea behind this was that a new sample of 18,000 respondents (18,217 in practice) would be drawn from YouGov's panel without regards to whether they had taken part in previous BES surveys in addition to the standard goal of maximising retention. By chance, many of these respondents would have taken previous surveys, but the idea is that this 18,217 person sample represents the sample that we would expect to achieve if we started an entirely new panel with YouGov.

Because the longitudinal element of the BES is obviously highly important we did not want to risk the panel refresh interfering with long-term panel retention. To achieve both of these goals, we increased the total sample size for wave 16 to 37,959. This allows us to achieve both normal retention and a fresh sample could be simultaneously.

While there is much work left to do comparing the samples, our initial analysis does not suggest that the standard cross-sectional wave 16 sample yields meaningfully different results than our fresh wave 16 sample. Comparisons for vote intention, likelihood to vote, European Parliament vote choice and turnout are shown below using YouGov's standard weighting:

Vote intention	Fresh	Full
I would not vote	7.9	8.1
Conservative	11.7	12.1
Labour	14.3	14.1
Liberal Democrat	13.9	14.1
Scottish National Party (SNP)	2.8	2.7
Plaid Cymru	0.6	0.5
United Kingdom Independence Party (UKIP)	1.6	1.4
Green Party	6.9	6.4
Other	0.9	0.9
Change UK- The Independent Group	1.8	1.4
Brexit Party/Reform UK	18.3	18.1
Don't know	19.5	20.2

18,21	37,95
7	9

EP vote	Fresh	Full
Conservative	6.2	6.7
Labour	10.5	10.7
Liberal Democrat	19.8	20.0
Scottish National Party (SNP)	3.1	3.2
Plaid Cymru	1.0	0.9
United Kingdom Independence Party (UKIP)	1.8	1.7
Green Party	14.5	13.8
Other	2.1	2.1
Change UK- The Independent Group	3.5	3.5
Brexit Party/Reform UK	35.7	35.7
Don't know	1.8	1.8
	11,77 0	25,83 7
EP Turnout	Fresh	Full
Did not vote	35.8	35.5
Voted	62.7	63.0
DK	1.6	1.6
	18,21 7	37,95 9

Turnout intention	Fresh	Full
Very unlikely that I would vote	9.5	9.6
Fairly unlikely	3.3	3.1
Neither likely nor unlikely	4.5	4.7
Fairly likely	11.2	11.2
Very likely that I would vote	67.3	66.9
Don't know	4.2	4.6
	1821 7	3795 9
EU referendum vote intention	Fresh	Full
Stay/remain in the EU	46.7	46.5
Leave the EU	39.8	39.8
I would/will not vote	6.6	6.8
Don't know	6.83	6.88
n	18,21 7	37,95 9

In each case, the weighted fresh and standard samples do not yield hugely differing results and there is no clear indication of a bias caused by the standard cycle of attrition and replenishment. The results of the panel refresh are encouraging for the ongoing quality of the panel. Panel attrition is not random and respondents who have taken very large numbers of waves should still be analysed cautiously. However, there is no evidence so far that the overall quality of the Internet panel is declining. There is no evidence that we should be more concerned about the representativeness of an internet panel cross-section wave conducted at wave 15 than at wave 2.

However, even if it does turn out later that some important factor is affected by panel attrition and conditioning, the fresh sample in wave 16 will ensure that there is a subsample of the panel that can be

used to diagnose this problem and correct it if needed. The indicator variable for the fresh sample is fresh\_sampleW16 in the panel and the relevant weight is wt\_fresh\_W16.

#### Data updates

The most recent waves of the the British Election Study may be subject to updates. Users are encouraged to check their variables carefully and report any problems they find.

#### Legacy file

We maintain a legacy file for retired variables that we have removed due to a lack of reliability. This includes the personality items, which were included in previous versions of the panel, but have since been removed. We do not recommend the use of these variables, but we maintain the legacy file for replication purposes.

#### Most important issue (MII) coding

In each wave of the British Election Study Internet Panel, respondents are asked the following question, with the option to provide an open text response: "As far as you're concerned, what is the SINGLE MOST important issue facing the country at the present time?" Any response provided is then manually coded into a range of 50 codes (mii\_cat), before being further collapsed into 12 (small\_mii\_cat) and then 4 categories (LRAL\_mii\_cat).

Where a respondent mentions only one word, whether the name of a code or something clearly related, these were assigned a code accordingly. However, other responses are less clear-cut, and are therefore hand-coded individually by research associates working on the BES.

Where an individual mentioned more than one issue, for example "Health and education", their response was coded as the first one they mentioned. An effort was made to interpret misspellings or autocomplete errors, but where this was impossible these were marked as 46 – Uncoded.

To provide more information to users on these variables, what follows is a list of the codes and some exemplar responses coded under these (exemplar responses are presented verbatim), followed by two tables summarising how these codes are collapsed into a smaller number of categories in the small\_mii\_cat and LRAL\_mii\_cat variables. While the main panel and individual wave files include only these categorised variables, the original verbatim responses are available in the strings file on the BES website, should users wish to carry out their own analysis.

Open text responses in wave 26 were coded using large language models – GPT-4o from OpenAI – and not by BES research associates. As such, these variables are named mii\_cat\_llm, mii\_small\_cat\_llm, and LRAL\_mii\_cat\_llm. This approach quickly and accurately codes the open-ended survey responses for the most important issue, with the validity of this approach tested within Mellon et al. (2024).

#### 1. Health

Generally, these responses referred to the health service itself, whether directly or referencing threats to it: "NHS", "Health Service", "NHS crisis", "NHS underfunding", "Privatisation of NHS", "Junior doctors". Also included were responses such as "nhs freeloaders". Note that this code excludes Covid-19 specific responses, which have their own code from wave 20 onwards.

#### 2. Education

Apart from just the single word "education", this also includes related responses such as "poor standards of education", "underfunding in education", "skill shortages", "university tuition fee", "state of schools", "Teacher's salaries".

#### 3. Election outcome

This code was used when the respondent is referring to the result of a recent or upcoming election but in a way that is relatively neutral (or insufficiently negative to be coded as either pol-neg or partisanneg), or positive about a particular outcome. This includes references to internal party elections (eg those to select Theresa May's successor). Examples include: "election", "The up coming General

Election", "hung parliament", "23-Jun-2016", "Ensuring the Conservative party are successful", "the next prime minister", "The possible election of Jeremy Corbyn", "Choosing the right Government!".

#### 4. Pol-neg

Responses were coded pol-neg whenever the respondent was negative about the current states of politics or politicians in general. Examples include: "Lying politicians", "corruption", "The unelected Government", "untrustworthy MPs", "political chaos", "no strong leadership", "Lack of democracy", "Honesty", "Lack of compassion", "Indecision", "Dysfunctional political system". Complaints about media bias, regardless of the alleged direction of the bias, were coded pol-neg. Examples include: "biased media", "The media i.e. BBC and tabloids" "misinformation" and "Mainstream Media bias". However, accusations of media bias or control that explicitly reference antisemitic conspiracy theories were instead coded with other conspiracy theories as 8 – Nat ident, goals-loss.

#### 5. Partisan-neg

Conversely, the partisan-neg code is used when individuals are negative about a specific political party or politician. Sometimes this is just the name of the party or individual (which in the context of the most important issue facing the country implies a negative interpretation), but these are also often accompanied by clearly negative statements. For example: "getting the tories OUT", "Keeping Jeremy Corbyn out of Downing Street!!", "Disposing of the Clown – Boris Johnson", "DUP being involved in forming a government", "useless Labur party". Partisan-neg is only used when a specific party or politician is explicitly named. Responses that insinuate a particular politician or party, but do not name them, are coded as pol-neg. Examples of this include: "Changing prime minister for someone truthful", "Corrupt government/prime minister" and "Corrupt dishonest government led by a habitual liar who is unfit to be PM" which are all coded as 4 – Pol-neg.

#### 6. Societal divides

This code is used when respondents refer to division or a lack of cohesion in British society, but without making reference to either economic or cultural divides specifically. This includes references to regional division, eg "Widening gap between London and the rest of the country". Examples of responses coded this way include: "unity", "social cohesion", "Acceptance of each other's differences", "the break down of society", "healing a very divided country", "Division and lack of understanding".

#### 7. Morals

Responses coded under morals tend to either refer to morals directly, or to issues generally considered under this grouping, e.g. "Declining moral standards", "ethics", "Lack of moral compass". It also includes responses referring specifically to the need for religious or spiritual guidance, eg "Disregard of God", "Turning away from Christian faith and values". This code is also used for non-criminal and non-religious moral behaviour that the respondent views as having a corrupting effect on society, for example "a general selfishness and concentration on money", "endemic self interest", "greed", "Lack of compassion and love", "selfishness".

#### 8. Nat ident, goals-loss

This code is used where an individual is expressing concern about cultural change, sometimes to an extreme and prejudiced degree, but without direct reference to immigration. For example, some individuals just put "Islam", while others contextualised this: "Muslims wanting England to change to Islam.Must never happen!!!!". There was also sometimes a sense of nostalgia and loss: "Britain losing its identity". This code includes responses directly expressing opposition to Black Lives Matter: "BLM - it should be ALL INNOCENT LIVES MATTER, do not destroy British history", "BLM scum running riot", "BLM riots". However, responses that might be referencing Black Lives Matter in Wave 20 (which took place in June 2020), but do not name it specifically, are coded as 41 – Pol values – auth (e.g. "Civil unrest and anarchic protests", "Demonstrations, thuggery & vandalism", "rioting and violence"). The 'nat ident, goals-loss' code also includes responses stating their opposition to alleged conspiracies, such as "a global agenda to force us into a one world government", "stopping the new world order" or "The Elite (Klaus Schwab from the World Economic Forum)". However, conspiracy theories explicitly about Covid-19 are coded as 48 – Coronavirus.

#### 9. Racism/discrimination

In general, this code is used where individuals identify racism or discrimination directly as the most important issue facing the country. This includes discrimination against other marginalised groups, such as those with disabilities or immigrants. Examples include: "Intolerance", "Xenophobia", "Bigotry and misinformation", "Rising racism", "The mistreatment of the windrush generation", "Abuse of disabled people's human rights". This code also includes responses expressing support for Black Lives Matter or those for whom support/opposition is ambiguous. For example: "Black Lives Matter", "Racism and Black Lives Matter movement" and "Right wing and authoritarian responses to the BLM protests".

#### 10. Welfare

This code is used when respondents mention either the welfare system or benefits generally, including responses such as "benefits", "Welfare state", "ATOS" etc. Note that as with most of the other codes, this can be either broadly positive or negative about the welfare state, and so includes responses such as "The attack on benefits" or "Persecuting those who rely on the welfare state", but also "scroungers" and "Benefits dependency".

#### 11. Terrorism

Responses were coded this way if they mentioned terrorism directly (even if this was qualified eg "Possible terrorism" or "Islamic terrorism"), "extremism", the name of a terrorist group such as "ISIS" or a specific terrorist act, eg "Manchester bombing" or "Murder of female MP".

#### 12. Immigration

If a respondent mentioned immigration or related issues then this code was used – except if they specifically referenced asylum or refugees, which is coded separately below. This includes responses simply saying "immigration" or "to many migrants", as well as qualifiers or related terms such as "Illegal immigration", "Uncontrolled immigration", "the cost of immigration", "ECONOMIC MIGRATION" and "control of our borders". It also includes responses that emphasise overpopulation, except where these make explicit reference to environmental concerns (which are coded as 40 – Environment), or to global overpopulation, which is coded as 45 – Other.

#### 13. Asylum

This code was used when respondents specifically referenced asylum or refugees, whether using solely these particular words or in the context of a longer response, eg: "too many asylum seekers/immigrants coming into our country". In some cases this included those in support of refugees, eg "Fair deal for asylum seekers", "uk should be taking in more refugees".

#### 14. Crime

When the respondent mentioned either "crime", "Anti-social behaviour" or specific crimes it was coded this way, eg "Killings", "Knife crime", "Fraud", "Gangs". In addition, references to "law", "law and order", "legal system" and "policing" were put under this code. Additionally, responses referencing "drugs" generally or specific drugs, eg "Cannabis use" were also coded this way.

#### 15. Europe

Responses referencing Brexit, the EU and the EU referendum were put under this code, including those which referenced the consequences of Brexit, eg: "Industries leaving UK due to brexit". Where responses were primarily negative about politicians (even if this was in relation to Brexit), this was coded as 4 – Pol-neg.

#### 16. Constitutional

This code was used for constitutional topics (excluding devolution and Scottish independence, which are coded separately), such as mentions of "constitution" or "constitutional change", calls for changes to the electoral system, abolition of the monarchy, Welsh independence, or around the West Lothian question, eg "English voting by English MP's". It also includes responses regarding Northern Ireland's future as part of the United Kingdom, and issues related to Northern Ireland's governance, such as the Good Friday Agreement. This code also includes complaints about the current electoral system, e.g. "Fair Voting system".

#### 17. International trade

Responses focusing on trade or related terms were coded under this category, for example "Balance of Trade", "TRADE DEFICIT", "TTIP", "Cheap Beef Imports". This included references to post-Brexit trade deals, eg "Leaving the EU with trading arrangements in place", "Probable Trade agreement with US to import chlorinated chicken". This code is also used for answers where the respondent wants the UK to be less reliant on international trade and increase self-sufficiency, or concerns about which countries will supply the UK with essential goods and commodities, eg "Where to get energy. Definitely not Russia", "Country is reliant on too many other countries for energy and investment" or "UK trade deficit, and separately lack of UK self sufficiency (fuel, etc.), leaking money out of the country and diminishing UK wealth and power."

#### 18. Devolution

This code was used where an individual specifically referenced devolution, either on its own or in reference to a specific constituent nation of the UK, eg "Devolution of power across the UK", "Devo Max".

#### 19. Scot-ind

Conversely this code was used when an individual made specific reference to Scottish independence or related subjects, eg: "Scottish independence vote", "Preservation of the Union", "The fight for independence", "the 'yes' vote".

#### 20. Constitution

This code is collapsed into code 16, and so is not present in the final data.

#### 21. Foreign affairs

This is a residual code, which captures any responses relating to foreign affairs that are not specifically about war or defence, nor referencing Brexit or the EU. For example, "global instability", "Our relationship with other nations", "Trump" It also includes references to foreign aid, eg "Foreign aid costing us billions". With regards to the 2022 invasion of Ukraine, when respondents have said the word 'conflict', 'war' or 'invasion' it is coded as 22 – War, but if they, instead, only say words such as 'Putin', 'Ukraine' or 'Russia' without other context it has gone in foreign affairs.

#### 22. War

This code is used for specific references to war or military intervention, eg "prospect of war", "world war 3", "The new war in Iraq", "The air strikes", "Nuclear war", "War in Ukraine", "Russia's invasion". It also includes references to the opposite, the need for peace, eg "world peace".

#### 23. Defence

Responses which focus on either "Defence" or "Security", reference the funding of the military eg "Level of Armed Forces", or specific military spending eg "Decision on renewal of Trident", but do not mention war or conflict, are coded under this category. With regards to energy, food or fuel, responses on this topic that refer to their security are coded as defence. Examples include: "food and energy security", "Energy security" or "Making our country more resilient - security/energy wise".

#### 24. Foreign emergency

This code is used when an individual references a foreign emergency that is not specifically about war, for example "Hong Kong", "Natural disasters" or "Genocide".

#### 25. Domestic emergency

Relatedly this code is used when the respondent refers to a particular domestic emergency affecting Britain at the time. Examples include "Flooding", "storms" and "Grenfell Tower". It also includes respondents speculating on future potential emergencies, such as running out of energy or power blackouts in the wake of Russia's invasion of Ukraine.

#### 26. Economy-general

This code is used for any response that refers to the economy in general, whether by simply saying "economy" or related terms such as "recession" or "Financial stability". This code also includes generic references to "supply chain issues" when there is no specific reference to what is being supplied. References to strikes and labour relations are under this code too. However, this code excludes responses that are more focused on the economic consequences of Brexit, which comes under code 15 – Europe, or the Covid-19 pandemic, which is given its own code (49 – Covid-economy). It also excludes more specific references to economic phenomena, such as unemployment and inflation, which are also coded separately as below.

#### 27. Economy-personal

Conversely this code is used when the respondent focuses specifically on their own economic circumstances or that of their family. For example: "not being able to pay my bills", "family finances", "christmas debt", "The future prospects of my kids".

#### 28. Unemployment

This category is used for issues relating to the labour market, so when the respondent mentioned "unemployment" directly, as well as "jobs" or simply "work", it was coded under this category. However, also included are responses that refer to the conditions of work, for example "Zero hours contracts", as well as references to labour shortages.

#### 29. Taxation

This code is used for responses mentioning "taxation" generally, "high taxes" or specific taxes, eg "Inheritance Tax". In addition, references to "Tax avoidance" and related terms are also included here.

#### 30. Debt/deficit

This code is used for any references to public debt or "the deficit", eg "National debt", "Government debt", "Debt Crisis". It also includes references to public waste or "overspending by Government". If a respondent just says "debt" with no other context, this code is used. References to personal debt is coded under 27 – Economy-personal above.

#### 31. Inflation

Whenever a response focuses directly on inflation, eg "inflation and interest rate rise", this code is applied.

#### 32. Living costs

Conversely, when the response is focused more on the cost of living, this code is used. Sometimes this phrase or variants of it are used, but the code also includes references to prices of essentials eg "the price of food", "cost of gas and electric" or "Utilities", as well as the impact of wages eg "low pay and rising prices" or "falling living standards".

#### 33. Poverty

This code is used when the response either directly references poverty or related topics, such as "food banks" or "People suffering below the breadline".

#### 34. Austerity

References to "austerity" directly, or cuts to public services more generally, are coded under this category. Example responses include: "Cuts", "Public Services being destroyed", "Reductions in public spending leading to lack of essential services", "cut backs at local government level".

#### 35. Inequality

This code is used for mentions of "inequality" and related concepts, such as "the wealth divide", "the massively widening gap between rich and poor", "Creating a fair society", "the split between the haves and have nots", "The young generation being let down by baby boomers". Also coded here are references to regional inequality, eg "Inequality between London/SE and rest of UK".

#### 36. Housing

All references to housing are put under this code, including responses such as "Lack of affordable housing", "house prices", "affordable social housing", "Housing bubble". Note that this includes references to homelessness, except where the respondent was very explicit about the relationship between poverty and homelessness, where this was coded as 33 – Poverty.

#### 37. Social care

Where the respondent specifically said social care, or related topics such as "Care for the elderly", this code was used. This included references to other forms of state-funded care, such as for children or that for disabled people, as well as carer's allowance. Where respondents mentioned both health and social care, the response was coded by whichever was mentioned first.

#### 38. Pensions/ageing

This code covers two main themes – any mentions of pensions specifically, and references to the effects of an ageing population, eg "Cost of aging population" or "OLD PEOPLE". It also included references to specific pensions issues, such as "WASPI Women".

#### 39. Transport/infrastructure

This code was used when respondents mentioned either transport or infrastructure generally, but also specific types of infrastructure (eg "Lack of buses", "Railways", "pot holes on the road", "energy generation", "energy provisions"), or particular infrastructure projects ("wasting money on HS2").

#### 40. Environment

References to the environment directly, or to climate change and its consequences, are put under this code. For example, this includes responses such as "Global warming", "Confronting climate change", "Destruction of countryside", "Environmental degradation", "Sustainability", "the decline of bees due to pesticide use". This category also includes responses that challenge the existence or importance of

climate change. In addition, concerns about the effect of planning on the local environment are also coded here, eg "Building on greenbelt", "Fracking". While flooding is placed under domestic or foreign emergencies as appropriate, this code is used for references to flood prevention, or if referenced more generically as a result of climate change. Single word responses relating to "energy", "food" or "fuel" with no other context is placed in this category. Responses that worry where future energy sources will come from due to climate change concerns (eg "depleting oil supplies") go in this category, whereas general worries about where to procure energy supplies outside of the UK are coded as 17 – International trade.

#### 41. Pol values - auth

This code – the first of those based on the political values scales – is used to code those responses that do not fit into the above policy or issue priorities, and are aligned with the authoritarian position on the social values axis. There are three main types of response coded this way. The first is issue-based, where the respondent references a political issue in line with authoritarian opinion: "The rise in identity politics", "Victim culture", "Political correctness gone mad", "Veganism". The second captures political tribalism, where the respondent negatively describes their perceived opposition: "Left liberalism – wokeness", "wokerati", "Left wing anarachists". The third more relates to outlook, demonstrating the authoritarian preference for hierarchy, order and tradition, and pessimism where this is lacking: "respect for authority", "social order", "Safety of all residents", "The importance of discipline", "social decline". Responses that say that there is a lack of respect for authority or from young people are placed in this category, eg "lack of discipline and respectfulness amongst children of school age", "No respect for authority and very poor leadership", "Respect for elders". However, when the response is a vaguer and does not specify who or what is being disrespected, or is lamenting the lack of mutual respect within society, the response is coded as 7 – Morals, eg "Lack of respect & care", "Lake of respect for each other", "Disregard and disrespect".

#### 42. Pol values – liberal

This code is used similarly to 'Pol values – auth', but on the other side of the axis. In this way, related policy issues are responses such as "animal welfare", "state intrusion into privacy", "IP Bill", "Dignity in dying", "Protecting the BBC", "Internet neutrality". Tribal opposition is captured in responses like "Fascism", "Nationalism", "The rise of far-right groups such as Britain First", "jingoism", "alt right", "Populist nationalist authoritarianism". Finally, responses that more relate to the liberal outlook include "freedom", "Tolerance", "Access to justice", "Civil Liberties", "Freedom of speech", "Human rights", "peace and compassion".

#### 43. Pol values – right

The next political values code captures those response that align with the right-wing pole of the economic values axis. Policy priorities mentioned put under this code include: "unions getting more power", "bbc licence fee", "Nanny state", "too much red tape", "Inefficient Government/Civil Service". Tribal opposition is represented by responses such as: "The evils of socialism" "Far Left", "Marxism", "Communists". While responses that more generally express this outlook include: "People's lack of responsibility", "Too much government", "Statism", "The Work Shy".

#### 44. Pol values – left

The final political values code is for responses that sit on the left of the economic values axis. Policy or issues priorities mentioned that are coded this way include: "privatisation of public services", "Workers rights". While responses that are more tribally opposed to a group, ideology or identity coded like this are: "Capitalism", "Neo Liberalism", "corporatism", "Extreme Right Wing Views", "Banking Cartel", "The Bourgeoisie", "multi national companies". Finally, those responses placed in this category that reflect the left-wing economic outlook are: "Redistribution of wealth", "Social Justice", "Lack of empathy towards the less fortunate in society", "economic injustice".

#### 45. Other

Any response that clearly mentioned a political issue or policy area but could not be placed in any of the previous categories was coded under this category.

#### 46. Uncoded

Conversely, this code is used for those responses which cannot be coded as they are unintelligible, are excessively vague as to what aspect of politics they are getting at (eg "So many issues, not sure where to start", "attitudes", "our future"), do not relate to politics or society in any meaningful way or when it is impossible to choose between multiple possible codes.

#### 47. Referendum unspecified

This code is used when the respondent refers to a referendum but it is not clear which one they are referencing, whether that for Scottish Independence, for leaving the EU, or another.

#### 48. Coronavirus

This code is used from wave 20 onwards for all references to Covid-19, except those where the primary focus is on the economic effects of the pandemic. Examples include: "Coronavirus pandemic", "Covid-19", "Track, test and isolate to drastically reduce Covid 19", "People ignoring self distancing". Indirect references to Coronavirus, its effects, the response to it and its aftermath are also coded this way. This includes "getting everything back up and running", "getting freedom back in this country", "Getting life back to normal", "Loss of personal freedom", "travelling abroad" and "the fact that thousands of Indians and Pakistanis havebeen allowed into the country without being tested, therefore bringing the virus into the country". Responses that downplay the importance of Covid-19 or suggest that it is a conspiracy (e.g. "the plandemic") are also coded here.

#### 49. Covid-economy

This code was also introduced in wave 20 to capture concern about the impact of the Covid-19 pandemic and the subsequent policy response on the economy. Examples include: "Economy during coronavirus", "Business failure due covid19", "Finding a way to protect health without killing the economy", "Managing the balance of the economy and Coronavirus", "Furlough scheme/covid".

#### 50. Gender/sexuality/family

This code is used for references to gender, sexuality or family issues, regardless of the political perspective of the response. Specific issues in this code include abortion, LGBT+ issues, feminist and

anti-feminist perspectives, and the role and quality of contemporary family life. Examples include: "Abortion are too easy to access", "Sex is male and female", "Transgender ideology", The patriarchy", "Rape culture", "Gender Discrimination against men", "homophobia", "affecting me, it would be transphobia", "family breakdown", "marriage and the family" and "parental role and responsibilities". Note, responses about 'WASPI' women's pensions are coded as ageing/pensions. With regards to childcare, just the response 'childcare' is in the social care category, and responses about its cost (eg "cost of childcare") are in the living costs category.

	small_mii_cat		mii_cat
1	Europe	15	Europe
2	Immigration	12	Immigration
	<u> </u>	26	Economy-general
		27	Economy-personal
		28	Unemployment
3	Economy	29	Taxation
		30	Debt/deficit
		31	Inflation
		32	Living costs
		1	Health
4	Health	48	Coronavirus
		49	COVID-economy
5	Terrorism	11	Terrorism
		33	Poverty
7	Inequality	35	Inequality
		36	Housing
8	Environment	40	Environment
		2	Education
		10	Welfare
9	Austerity/spending	34	Austerity
		37	Social care
		38	Pensions/ageing
		4	Pol-neg
10	Negativity	5	Partisan-neg
	Ç ,	6	Societal divides
		7	Morals
		8	Nat ident, goals loss
		9	Racism/discrimination
		14	Crime
11	Other lib auth	21	Foreign affairs
11	Other lib-auth	22	War
		23	Defence
		41	Pol values-auth
		42	Pol values-liberal
		50	Gender/sexuality/family
12	Other left right	43	Pol values-right
12	Other left-right	44	Pol values-left
	Other	16	Consitutional
		17	International trade
		18	Devolution
13		19	Scot-ind
13		24	Foreign emergency
		25	Domestic emergency
		45 47	Other
			Referendum unspecified
	NA	46	Uncoded

	LRAL_mii_cat		mii_cat
	Elote_niii_cut	1	Health
		2	Education
		10	Welfare
		26	Economy-general
		27	Economy-personal
		28	Unemployment
		29	Taxation
		30	Debt/deficit
		31	Inflation
		32	Living costs
1	Left-Right values	33	Poverty
		34	Austerity
		35	Inequality
		36	Housing
		37	Social care
		38	Pensions/ageing
		39	Transport/infrastructure
		43	Pol values-right
		44	Pol values-left
		49	COVID-economy
		7	Morals
		8	Nat ident, goals loss
		9	Racism/discrimination
		11	Terrorism
		12	Immigration
		13	Asylum
		14	Crime
2	Lib-auth values	15	Europe
	LID datii valdes	21	Foreign affairs
		22	War
		23	Defence
		40	Environment
		41	Pol values-auth
		42	Pol values-liberal
		50	Gender/sexuality/family
		4	Pol-neg
3	General-negativity	5	Partisan-neg
	General negativity		Societal divides
		6	Election outcome
4		16	Consitutional
	Other	17	International trade
		18	Devolution
		19	Scot-ind
		24	Foreign emergency
		25	Domestic emergency
		45	Other
		47	Referendum unspecified
			Coronavirus
NA		48 46	Uncoded
	INA	10	Uncoucu

## country

eligible				
Со	Codes respondent's country			
1		England		
2		Scotland		
3		Wales		

## Eligible

eligible	MULTIPLE CHOICE		W1W8W14W15W16W17W21
Are you a citizen of any c	of the fo	lowing?	
ukCitizen		The United Kingdom (Great Britain and	d Northern Ireland)
euCitizen		Any member state of the European Ur	nion
commonwealthCitizen		Any commonwealth country	
otherCitizen		Any other country	

Are you a citizen of any of the following?		
ukCitizen		The United Kingdom (Great Britain and Northern Ireland)
irishCitizen		The Republic of Ireland
maltacyprusCitizen		Malta or Cyprus
euCitizen		Any other member state of the European Union
commonwealthCitizen		Any commonwealth country

MULTIPLE CHOICE

## leavetoremain if eligiblenew not 1 in eligiblenew and not 2 in eligiblenew

eligiblenew

otherCitizen

W22W23W24W25W2

W22W23W24W25W26

SINGLE CHOICE

6

Do you have leave to enter or remain in the UK (sometimes referred to as settled or pre-settled status)?

Any other country

1 O Yes
0 No
99 O Don't know

## mii

## mii

SINGLE CHOICE

ALL WAVES

As far as you're concerned, what is the SINGLE MOST important issue facing the country at the present time?

- o (open [MII\_text])
- <sup>2</sup> o None
- <sup>3</sup> O Don't know

## mii\_cat

## mii\_cat ALL WAVES

Manually coded responses from MII\_text (most important issue).

- o Health
- <sup>2</sup> O Education
- <sup>3</sup> O Election outcome
- 4 O Pol-neg
- 5 O Partisan-neg
- O Societal divides
- 7 o Morals
- 8 O Nat ident, goals loss
- 9 O Racism/discrimination
- o Welfare
- o Terrorism
- 12 O Immigration
- 13 O Asylum
- o Crime
- o Europe
- o Consitutional
- o International trade
- 18 O Devolution
- o Scot-ind
- <sup>21</sup> O Foreign affairs
- 22 o War
- 23 O Defence
- <sup>24</sup> O Foreign emergency

- <sup>25</sup> O Domestic emergency
- o Economy-general
- <sup>27</sup> O Economy-personal
- <sup>28</sup> O Unemployment
- <sup>29</sup> O Taxation
- o Debt/deficit
- o Inflation
- o Living costs
- o Poverty
- o Austerity
- o Inequality
- 36 O Housing
- o Social care
- <sup>38</sup> O Pensions/ageing
- o Transport/infrastructure
- 40 O Environment
- o Pol values-auth
- o Pol values-liberal
- o Pol values-right
- o Pol values-left
- 45 O Other
- 46 O Uncoded
- o Referendum unspecified
- 48 O Coronavirus
- o COVID-economy
- 50 O Gender/sexuality/family

## small\_mii\_cat

### small\_mii\_cat

**ALL WAVES** 

Manually coded and collapsed responses from mii\_cat.

- o Europe
- <sup>2</sup> O Immigration
- 3 O Economy
- 4 o Health
- 5 O Terrorism
- 7 O Inequality
- 8 O Environment
- 9 O Austerity/spending
- <sup>10</sup> O Negativity
- 0 Other lib-auth
- o Other left-right
- 13 O Other

## LRAL\_mii\_cat

## LRAL\_mii\_cat

**ALL WAVES** 

Manually coded political values dimension of MII response, collapsed from mii\_cat.

- 1 O Left-right
- <sup>2</sup> O Lib-auth
- 3 O General-negativity
- 4 O Other

## mii\_cat\_llm

## mii\_cat W26

Al-coded responses from MII\_text (most important issue). See main documentation for more details.

- o Health
- <sup>2</sup> O Education
- <sup>3</sup> O Election outcome
- 4 o Pol-neg
- 5 O Partisan-neg
- O Societal divides
- 7 o Morals
- 8 O Nat ident, goals loss
- 9 O Racism/discrimination
- 10 O Welfare
- 11 O Terrorism
- 12 O Immigration
- 13 O Asylum
- o Crime
- o Europe
- 16 O Consitutional
- o International trade
- 18 O Devolution
- 19 O Scot-ind
- <sup>21</sup> O Foreign affairs
- 22 o War
- 23 O Defence

- <sup>24</sup> O Foreign emergency
- o Domestic emergency
- <sup>26</sup> O Economy-general
- o Economy-personal
- <sup>28</sup> O Unemployment
- <sup>29</sup> O Taxation
- o Debt/deficit
- o Inflation
- 32 O Living costs
- o Poverty
- o Austerity
- o Inequality
- 36 O Housing
- o Social care
- <sup>38</sup> O Pensions/ageing
- 39 O Transport/infrastructure
- 40 O Environment
- o Pol values-auth
- o Pol values-liberal
- o Pol values-right
- 44 O Pol values-left
- 45 O Other
- 46 O Uncoded
- o Referendum unspecified
- 48 O Coronavirus
- <sup>49</sup> O COVID-economy
- 50 O Gender/sexuality/family

## small\_mii\_cat\_llm

W26

Al-coded responses from MII\_text (most important issue). See main documentation for more details.

- <sup>1</sup> O Europe
- <sup>2</sup> O Immigration
- <sup>3</sup> O Economy
- ⁴ o Health
- <sup>5</sup> Terrorism
- <sup>6</sup> O Inequality
- <sup>7</sup> O Environment
- <sup>8</sup> O Austerity/spending
- <sup>9</sup> O Negativity
- <sup>10</sup> O Other lib-auth
- <sup>11</sup> O Other left-right
- <sup>12</sup> O Other

## small\_mii\_cat\_llm

W26

Al-coded responses from MII\_text (most important issue). See main documentation for more details.

- <sup>1</sup> O Left-right
- <sup>2</sup> O Lib-auth
- <sup>3</sup> O General-negativity
- 4 O Other

## bestOnMII

#### bestOnMII- Show if MII==1

SINGLE CHOICE

**ALL WAVES** 

Which party is best able to handle this issue?

0 0	No part	v is best	able to	handle	this issue
-----	---------	-----------	---------	--------	------------

- <sup>1</sup> o Conservative
- o Labour
- <sup>3</sup> O Liberal Democrat
- Scottish National Party (SNP) if country==2

Show if country==2

<sup>5</sup> O Plaid Cymru if country==3

Show if country==3

- <sup>6</sup> O United Kingdom Independence Party (UKIP)
- <sup>7</sup> O Green Party
- 8 O British National Party (BNP)
- <sup>11</sup> O Change UK The Independent Group W15W16
- O Brexit Party/Reform UK W16W17W18W19W20W21W22W23W24W25
- Other party (open [bestOnMIIOth])
- 99 O Don't know

# Module: generalElection

#### turnoutUKGeneral

#### turnoutUKGeneral

SINGLE W1W2W3W4W5W10W11W12W15W16W17W18 CHOICE W20W21W22W23W25W26W27W28

Many people don't vote in elections these days. If there were a UK General Election tomorrow\$turnoutText, how likely is it that you would vote? (W1W2W3W4W10)

Many people don't vote in elections these days. The UK General Election is being held on May 7th. How likely is it that you will vote? (W5)

Now thinking about UK General Elections. If there were a UK General Election tomorrow, how likely is it that you would vote? (W15W16W20W21W22W23W25W26)

Many people don't vote in elections these days. The UK General Election is being held on December 12th. How likely is it that you will vote? (W17W18)

Many people don't vote in elections these days. The UK General Election is being held on July 4th. How likely is it that you will vote? W27W28

- Very likely that I would vote
- o Fairly likely
- Neither likely nor unlikely
- Fairly unlikely
- Very unlikely that I would vote
- o Don't know

#### decidedVote

#### decidedVote

W4W5W11W12W17W18W27

SINGLE CHOICE

W28

If you do vote in the General Election, have you decided which party you will vote for, or haven't you decided yet?

- <sup>1</sup> O Yes, decided
- <sup>2</sup> O No, not decided yet
- <sup>3</sup> O Will not vote
- 99 O Don't know

#### genElecTurnoutRetro

SINGLE CHOICE W6W7W13W18W19

Talking to people about the General Election on May 7th, we have found that a lot of people didn't manage to vote. How about you — did you manage to vote in the General Election?

- <sup>1</sup> O Yes, voted
- o No, did not vote
- 99 O Don't know

## earlyElecSupport

SINGLE CHOICE

W11

Do you support or oppose the decision to call an early general election?

- Strongly oppose
- o Oppose
- <sup>3</sup> o Neither oppose nor support
- Support
- <sup>5</sup> o Strongly support
- 99 O Don't know

#### generalElectionVote

# W1W2W3W4W5W6W8W10W11W12W13W14W15W16W17W18 generalElectionVote SINGLE CHOICE W19W20W21W22W23W24W25W26 And if there were a UK General Election tomorrow, which party would you vote for? (W1W2W3W4W15W16W20W21W22W23W25) If there were a UK General Election tomorrow, which party would you vote for? (W24) Which party is that? (W5W17W18W27W28) Which party did you vote for? (W6W19) o I would not vote o Conservative Labour Liberal Democrat Scottish National Party (SNP) Show if country==2 o Plaid Cymru Show if country==3 United Kingdom Independence Party (UKIP) o Green Party British National Party (BNP) Change UK – The Independent Group (W16) Brexit Party/Reform UK (W16W17W18W19W20W22W23W24W25) o Reform UK (W21) o Independent Candidate (W17W18W19W22W23) Other (open [generalElectionVoteOth1]) o Don't know

# $\underline{\mathsf{generalElectionVoteTIG}}$

		ralElectionVoteTIG there were a UK General Election tomorrow, which party wo	SINGLE CHOICE ould you vote for?	W15
0	0	I would not vote		
1	0	Conservative		
2	0	Labour		
3	0	Liberal Democrat		
4	0	Scottish National Party (SNP)	Show if country==2	
5	0	Plaid Cymru	Show if country==3	
6	0	United Kingdom Independence Party (UKIP)		
7	0	Green Party		
11	0	The Independent Group		
9	0	Other (open [generalElectionVoteOth1TIG])		
99	0	Don't know		

#### regretsIHaveAFew

SINGLE CHOICE

W13W19W

W6 29

Do you have any regrets about how you voted in the general election?

- o Yes
- o No
- 99 O Don't know

## votingWish if regretsIHaveAFew==1

SINGLE CHOICE W6W13W19W29

How do you wish you had voted?

- <sup>1</sup> o Conservative
- <sup>2</sup> O Labour
- <sup>3</sup> O Liberal Democrat
- O Scottish National Party (SNP)

Show if country==2

o Plaid Cymru

Show if country==3

- O United Kingdom Independence Party (UKIP)
- <sup>7</sup> O Green Party
- 8 O British National Party (BNP)
- Other (open [generalElectionVoteOth1])
- <sup>12</sup> O Brexit Party/Reform UK W19
- <sup>13</sup> O An independent candidate W19
- 99 O Don't know

#### regretsIHaveAFewEU

SINGLE CHOICE

W9W10W11W14W15W16W

17

If you voted in the EU referendum on 23rd June 2016, do you have any regrets about how you voted?

Thinking back to the 2016 Brexit referendum, if you voted in the EU referendum in 2016, do you have any regrets about how you voted? W16

- ¹ o Yes
- o No
- <sup>3</sup> O I did not vote
- 99 O Don't know

#### reasonForVote

#### reasonForVote

W6W13W1

SINGLE CHOICE

9W29

Which one of the reasons on this card comes closest to the main reason you voted for the party you chose?

Which one of the following reasons comes closest to the main reason you voted for the party you chose? W19

- <sup>1</sup> O I always vote that way
- o I thought it was the best party
- <sup>3</sup> O I thought that party had the best candidate
- <sup>4</sup> O I really preferred another party but it had no chance of winning in this constituency
- Other [ReasonForvoteOth]
- O None of these
- 99 O Don't know

# partyPreferred if reasonForVote in [4]

W13W19W SINGLE CHOICE 29

Which party did you really prefer?

- <sup>1</sup> O Conservative
- <sup>2</sup> O Labour
- <sup>3</sup> O Liberal Democrat
- o SNP if country==2
- <sup>5</sup> Plaid Cymru if country==3
- <sup>12</sup> O Brexit Party/Reform UK
- <sup>7</sup> O Green Party
- 6 O UKIP
- o Other [partyPreferredOth open]
- 99 O Don't know

## voteMethod

voteMethod		W6W19W2
	SINGLE CHOICE	9

Thinking back to Election Day, which of the following describes how you cast your ballot?

voteMethod _1	0	I voted by post
voteMethod _2	0	I visited the polling station on my own
voteMethod _3	0	I visited the polling station with another person who voted
voteMethod _4	0	I visited the polling station with someone who did NOT vote
voteMethod _5	0	Someone else voted for me (proxy voting)
voteMethod _99	0	Don't know
	•	

voteMethod	SINGLE CHOICE	W9

How did you cast your vote in the EU referendum? W9

- o In person
- o By post
- O By proxy (someone else voted on my behalf)
- 9999 O Don't know

voteMethod SINGLE CHOICE W13

Thinking back to Election Day, which of the following describes how you cast your ballot?

- o I voted by post
- O I visited the polling station on my own
- o I visited the polling station with someone
- Someone else voted for me (proxy voting)
- 99999 O Don't know

# voteMethodb if localTurnoutRetro==1

SINGLE CHOICE

W25W26

Thinking back to Election Day, which of the following describes how you cast your ballot?

- o I voted by post
- o I visited the polling station
- Someone else voted for me (proxy voting)
- 9999 o Don't know

asked	ForID if localTurnoutRetro==1	SINGLE CHOICE	W25W26W 29
Were y	ou asked for voter identification before you voted	]?	
1	o Yes		
0	o No		

O Don't know/don't remember

# attemptTurnout if localTurnoutRetro==0

SINGLE CHOICE

W25W26W 29

Did you go to the polling station to try to vote in the local elections on May 4th? (W25)

Did you go to the polling station to try to vote in the local elections May 2<sup>nd</sup>? (W26)

Did you go to the polling station to try to vote in the General Election on July 4th? (W29)

o Yes

o No

o Don't know/don't remember

# reasonForTurnaway if attemptTurnout==1

{multiple order=randomize}

W25W26W 29

Why were you not able to vote at the polling station?

reason	For	Turnaway_1	Couldn't find name on electoral register
reason	For	Turnaway_2	Didn't have valid voter identification
reasonForTurnaway_3		Turnaway_3	My voter identification was not accepted
reason	For	Turnaway_4	Polling station was not open
reasonForTurnaway_5		Turnaway_5	Another reason
reasonForTurnaway_111		Turnaway_111	None of these
reasonForTurnaway_99		Turnaway_99	Don't know
1 (	0	Yes	
0 (	0	No	
9999 (	0	Don't know	

# reasonNonVoter if localTurnoutRetro==0

{single order=randomize}

W25W26W 29

What is the main reason you did not vote?

1	0	I forgot
2	0	I was not interested
3	0	I was too busy
4	0	I didn't like any of the choices
5	0	I was not registered to vote
6	0	I didn't have the correct photographic identification
7	0	I was away at the time
8	0	I was unwell / I have a disability that made it impossible to vote
9	0	I couldn't get to the polling state/vote by post
10	0	The weather was too bad to go and vote
11	0	The queue to vote was too long
12	0	I was not allowed to vote at the polls, even though I tried
13	0	I requested but did not receive a postal ballot
14	0	I requested but could not vote by proxy
15	0	I did not know where to vote
16	0	I did not feel I know enough about the choices
17	0	Other
9998	0	Prefer not to say

## general Election Vote Squeeze

# generalElectionVoteSqueeze if decidedVote in [2,9999]

SINGLE W5W17W18 CHOICE W27W28

Which party do you think you are most likely to vote for?

- o I would not vote
- <sup>1</sup> o Conservative
- <sup>2</sup> O Labour
- <sup>3</sup> O Liberal Democrat
- O Scottish National Party (SNP)

Show if country==2

o Plaid Cymru

Show if country==3

- o United Kingdom Independence Party (UKIP)
- <sup>7</sup> O Green Party
- 8 O British National Party (BNP)
- Other (open [generalElectionVoteOthwish])
- <sup>12</sup> O Brexit Party/Reform UK (W17W18)
- Independent Candidate (W17W18) (open [generalElectionSqueezeInd])
- 99 O Don't know

#### generalElecCertainty

generalElecCertainty- Show if generalElectionVote in [1,2,3,4,5,6,7,8,9]

W1W2W3W4W5W11W W17W

SCALE 12 18W26

You said that you would be most likely to vote for \$generalElectionVotetext in a General Election. How certain are you that you would vote for this party?

max 7 min 1 dk 9999

generalElecCertainty- Show if generalElectionVote in [1,2,3,4,5,6,7,8,9] and getsNewPlayground==1]

SCALE W17W18W27W28

You said that you would be most likely to vote for \$generalElectionVotetext in a General Election. How certain are you that you would vote for this party?

max 7 min 1 dk 9999

#### generalElecCertainty2

generalElecCertainty2 if generalElectionVoteSqueeze in [1,2,3,4,5,6,7,8,9,11,12,13] and getsNewPlayground==1]{scale 1 7 dk = 1 dk\_text="Don't know"}

W17W18W27W

SCALE 28

You said that you would be most likely to vote for \$generalElectionVotetext2 in the General Election. How certain are you that you would vote for this party?

 max
 7

 min
 1

dk 9999

# partydiffconlab

## partydiffconlab

SINGLE CHOICE

W5W11W14W15W16W17W2 7W28

Considering everything the Conservative and Labour Parties stand for, would you say that:

- <sup>1</sup> O There is a great difference between them
- <sup>2</sup> o There is some difference
- There is not much difference between them
- 99 O Don't know

# best Leader Campaign

#### bestLeaderCampaign

SINGLE CHOICE

W5W6

Thinking overall about how the party leaders are performing during the election campaign, which party leader do you think is performing best so far? (W5)

Thinking overall about how the party leaders performed during the election campaign, which party leader do you think performed best? (W6)

1	0	David Cameron
2	0	Ed Miliband
3	0	Nick Clegg
4	0	Nicola Sturgeon (Scotland only)
5	0	Leanne Wood (Wales only)
6	0	Nigel Farage
7	0	Natalie Bennett
0	0	None/no leader
10	0	All leaders equally good
99 99	0	Don't know

# worst Leader Campaign

#### worstLeaderCampaign

SINGLE CHOICE

W5W6

And, overall, which party leader do you think has performed worst during the election campaign thus far? (W5)

And, overall, which party leader do you think performed worst during the election campaign? (W6)

1	0	David Cameron
2	0	Ed Miliband
3	0	Nick Clegg
4	0	Nicola Sturgeon (Scotland only)
5	0	Leanne Wood (Wales only)
6	0	Nigel Farage
7	0	Natalie Bennett
0	0	None/no leader
10	0	All leaders equally good
99 99	0	Don't know

#### debateOneWatch

# debateOneWatch W5W8W12W SINGLE CHOICE 18

Did you see or hear all or part of the **first** nationally televised debate among the seven party leaders that was held on April 2<sup>nd</sup>?

Did you see or hear all or part of the nationally televised debate between Boris Johnson and Jeremy Corbyn that was held on 19th November on ITV? W18

- <sup>1</sup> o Yes
- ° o No
- 99 O Don't know

#### debateTwoWatch

#### debateTwoWatch

SINGLE CHOICE W5W8W12

W18

Did you see or hear all or part of the **second** nationally televised debate among the five party leaders that was held on April 16<sup>th</sup>? W5

Did you see or hear all or part of the nationally televised Question Time Leaders Special debate between Boris Johnson, Jeremy Corbyn, Jo Swinson and Nicola Sturgeon that was held on 22nd November on the BBC? W18

- <sup>1</sup> o Yes
- ° 0 No
- 99 O Don't know

# Did you see or hear all or part of the nationally televised debate on climate change between Jeremy Corbyn, Jo Swinson, Nicola Sturgeon, Adam Price and Sian Berry that was held on 28th November on Channel 4? 1 O Yes 0 No 99 O Don't know

#### debateThreeWatch

debateClimateWatch

#### debateThreeWatch

SINGLE CHOICE W5W8W12

Did you see or hear all or part of the nationally televised interviews with the three party leaders (David Cameron, Ed Miliband and Nick Clegg) that was broadcast on April 30<sup>th</sup>?

1	0	Yes
0	0	No
99 99	0	Don't know

#### debateFourWatch

#### debateFourWatch

SINGLE CHOICE

W18

Did you see or hear all or part of the nationally televised debate between Rishi Sunak, Richard Burgon, Jo Swinson, Nicola Sturgeon, Adam Price, Sian Berry and Nigel Farage that was held on 1st December on ITV?

- <sup>1</sup> o Yes
- <sup>0</sup> O No
- 99 O Don't know

#### debateSixWatch

debateSixWatch

SINGLE CHOICE

W18

Did you see or hear all or part of the nationally televised debate between Boris Johnson and Jeremy Corbyn that was held on 6th November on the BBC?

- <sup>1</sup> o Yes
- ° 0 No
- 99 O Don't know

polPrefer DYNGRID W5W6W18W28

How much do you agree or disagree with the following statement?

Roworder	randomize

#### ROWS

polPreferToFight Parties and politicians in the UK are more concerned with fighting each other than with furthering the public interest.

#### COLUMNS

1	0	Strongly disagree
2	0	Disagree
3	0	Neither agree nor disagree
4	0	Agree
5	0	Strongly agree
9999	0	Don't know

# campaignTone

#### campaignTone

DYNGRID

W5W6W12W18

In their campaigns political parties can focus on criticising the policies and personalities of other parties, or they can focus on putting forward their own policies and personalities. What is, in your view, the focus of the campaign of each of the following parties?

Roworder randomize

**ROWS** 

conTone Conservatives

labTone Labour

IdTone Liberal Democrats

snpTone SNP if country==2

pcTone Plaid Cymru if country==3

ukipTone UKIP

grnTone Greens

brexitTone Brexit Party/Reform UK

**COLUMNS** 

<sup>1</sup> O 1 – Focuses mainly on criticising other parties

2 0 2

<sup>3</sup> 0 3

4 0 4

5 – Focuses mainly on putting forward their own policies and personalities

9999 O Don't know

# bringTogether

SINGLE

W18

Do you think that the election campaign will bring together people who have different political views or will it drive them apart?

#### COLUMNS

- <sup>1</sup> O Bring people together
- o Drive them apart
- 99 O Don't know

# campaignGoing GRID W18

How well do you think each of the following parties' election campaigns are going?

Roworder randomize

**ROWS** 

conCampaignGoing Conservatives

labCampaignGoing Labour

IdCampaignGoing Liberal Democrats

brexitCampaignGoing Brexit Party/Reform UK

#### **COLUMNS**

o Very badly

o Badly

O Neither well nor badly

4 o Well

o Very well

o Don't know

# Module: postvote

## postalapply

postalapply	W5W8W12W1		
,	SINGLE CHOICE	W2	

It is possible to vote by post in UK general elections. Have you applied for a postal vote for the upcoming general election on May 7<sup>th</sup>? W5W8W12

It is possible to vote by post in UK general elections. Have you applied for a postal vote for the upcoming general election on December 12th? W17

It is possible to vote by post in UK general elections. Have you applied for a postal vote for the upcoming general election on July 4th? W28

- <sup>1</sup> o Yes
- ° o No
- 99 O Don't know

#### postalTurnout

# Postalapply if postalapply==1 And have you already voted (by post)? 1 O Yes 0 No 99 O Don't know

# general Election Vote Post

Don't know

# generalElectionVotePost if postalTurnout==1 W5W12W18 SINGLE CHOICE W28 Which party did you vote for? I would not vote Conservative o Labour o Liberal Democrat Scottish National Party (SNP) Show if country==2 o Plaid Cymru Show if country==3 United Kingdom Independence Party (UKIP) o Green Party British National Party (BNP) o Other (open [generalElectionVoteOth1]) o Brexit Party/Reform UK W17 O An independent candidate (open [generalElectionVotePostInd]) W17

# Module: partyldmod

#### partyld

Generally speaking, do you think of yourself as Labour, Conservative, Liberal Democrat or what?

- o Conservative
- <sup>2</sup> O Labour
- <sup>3</sup> O Liberal Democrat
- Scottish National Party (SNP) if country==2

Show if country==2

Plaid Cymru if country==3

Show if country==3

- United Kingdom Independence Party (UKIP)
   W1W2W3W4W5W6W7W8W9W10W11W12W13W14W15W16W17W18W19
- O Green Party
- British National Party (BNP)
   W1W2W3W4W5W6
- O Change UK The Independent Group W16
- o Brexit Party W16W17W18W19W20
- <sup>12</sup> o Reform UK W21W22W23W24W25
- Other party (open [partyldOth1])
- <sup>10</sup> O No None
- 99 O Don't know

# partyldTIG

-										
partyld1TIG  SINGLE CHOICE  W15  Generally speaking, do you think of yourself as Labour, Conservative, Liberal Democrat or what										
1	0	Conservative								
2	0	Labour								
3	0	Liberal Democrat								
4	0	Scottish National Party (SNP)		Show if country==2						
5	0	Plaid Cymru		Show if country==3						
6	0	United Kingdom Independence Party (U	KIP)							
7	0	Green Party								
11	0	The Independent Group								
9	0	Other party (open [partyIdOth1TIG])								
10	0	No – None								
99 99	0	Don't know								

# partyIdANES if pidversion ==1

#### SINGLE CHOICE

W16

Generally speaking, do you usually think of yourself as Conservative, Labour, an independent, or what?

- <sup>1</sup> o Conservative
- <sup>2</sup> O Labour
- <sup>3</sup> O Liberal Democrat
- O Scottish National Party (SNP)

Show if country==2

o Plaid Cymru

Show if country==3

- <sup>6</sup> O United Kingdom Independence Party (UKIP)
- <sup>7</sup> O Green Party
- <sup>11</sup> O Change UK The Independent Group
- <sup>12</sup> O Brexit Party/Reform UK
- 9 O Other
- <sup>10</sup> O No preference
- <sup>98</sup> O An independent
- 99 O Don't know

# pidanyCSES if pidversion==2 Do you usually think of yourself as close to any particular party? 1 O Yes 2 O No 99 O Don't know

pidsqueezeBSA if pidanyBSA in [2,99]

SINGLE CHOICE

W16

Do you think of yourself as a little closer to one political party than to the others?

- <sup>1</sup> o Yes
- <sup>2</sup> o No
- 99 O Don't know

73

# partyIdBSA if pidanyBSA==1 or pidsqueezeBSA==1

SINGLE CHOICE

W16

#### Which party is that?

- <sup>1</sup> o Conservative
- <sup>2</sup> O Labour
- <sup>3</sup> O Liberal Democrat
- O Scottish National Party (SNP)

Show if country==2

o Plaid Cymru

- O United Kingdom Independence Party (UKIP)
- <sup>7</sup> O Green Party
- <sup>11</sup> O Change UK The Independent Group
- <sup>12</sup> O Brexit Party/Reform UK
- Other party (open [partyldOth1])
- <sup>10</sup> No None
- 99 O Don't know

#### partyIdCSES if pidanyCSES==1 or pidsqueezeCSES==1]

SINGLE CHOICE

W16

#### Which party do you feel closest to?

1	_	
		Conservative

- <sup>2</sup> O Labour
- <sup>3</sup> O Liberal Democrat
- O Scottish National Party (SNP)

Show if country==2

o Plaid Cymru

- <sup>6</sup> O United Kingdom Independence Party (UKIP)
- <sup>7</sup> O Green Party
- <sup>11</sup> O Change UK The Independent Group
- <sup>12</sup> O Brexit Party/Reform UK
- Other party (open [partyldOth1])
- <sup>10</sup> O No party None
- 99 O Don't know

# French version partyld4pt if pidversion ==4

SINGLE CHOICE

W16

Even if you don't always support them in every election, which party do you feel closest to?

- <sup>1</sup> O Conservative
- <sup>2</sup> O Labour
- <sup>3</sup> O Liberal Democrat
- Scottish National Party (SNP)

Show if country==2

5 O Plaid Cymru

- O United Kingdom Independence Party (UKIP)
- <sup>7</sup> O Green Party
- <sup>11</sup> O Change UK The Independent Group
- <sup>12</sup> O Brexit Party/Reform UK
- Other party (open [partyIdOth1])
- <sup>10</sup> O No party None
- 99 O Don't know

# German version partyld5pt if pidversion==5

SINGLE CHOICE

W16

Many people in Britain feel close to a particular political party for a longer period of time even if they occasionally vote for another party. What about you? In general terms, do you feel attached to a particular political party? And if so, which one?

- <sup>1</sup> o Conservative
- <sup>2</sup> O Labour
- o Liberal Democrat
- O Scottish National Party (SNP)

Show if country==2

<sup>5</sup> O Plaid Cymru

- O United Kingdom Independence Party (UKIP)
- <sup>7</sup> O Green Party
- O Change UK The Independent Group W16
- <sup>12</sup> O Brexit Party/Reform UK W16W17
- Other party (open [partyldOth1])
- 10 O No None
- 99 O Don't know

## partyldSqueeze

# partyldSqueeze- Show if partyld in [10,9999] SINGLE **WAVES CHOICE** Do you generally think of yourself as a little closer to one of the parties than the others? If yes, which party? Conservative Labour Liberal Democrat Scottish National Party (SNP) Show if country==2 o Plaid Cymru Show if country==3 United Kingdom Independence Party (UKIP) W1W2W3W4W5W6W7W8W9W10W11W12W13W14W15W16W17W18W19 o Green Party British National Party (BNP) W1W2W3W4W5W6 Change UK – The Independent Group (W16) o Brexit Party (W16W17W18W19W20) Reform UK W21W22W23W24W25 Other (open [partyldSqueezeOth1]) o No – None o Don't know

ALL

## partyldSqueeze1TIG

Don't know

# partyldSqueeze1TIG- Show if partyldTIG in SINGLE [10,9999] CHOICE Do you generally think of yourself as a little closer to one of the parties than the others? If yes, which party? Conservative o Labour Liberal Democrat Scottish National Party (SNP) Show if country==2 Show if country==3 o Plaid Cymru United Kingdom Independence Party (UKIP) o Green Party The Independent Group Other (open [partyldSqueezeOth1TIG]) No – None

W

15

pidsqueezeCSES if pidanyCSES in [2,99]]

SINGLE CHOICE

W16

Do you feel yourself a little closer to one of the political parties than the others?

- <sup>1</sup> o Yes
- <sup>2</sup> O No
- 99 O Don't know

## partyldStrength

partyldStrength- Show if (partyld in [1,2,3,4,5,6,7,9, 11, 12] or partyldSqueeze in [1,2,3,4,5,6,7,9, 11,12])

SINGLE CHOICE

**ALL WAVES** 

Would you call yourself very strong, fairly strong, or not very strong \$party?

- <sup>1</sup> O Very strong
- <sup>2</sup> o Fairly strong
- 3 O Not very strong
- 99 O Don't know

# pidstrengthANES - Show if (partyldANES in [1,2,3,4,5,6,7,11, 12]

SINGLE CHOICE

W 16

Would you call yourself strong \$partyANES or not very strong \$partyANES?

- <sup>1</sup> O Strong
- <sup>2</sup> O Not very strong
- 99 O Don't know

pidstrengthCSES if partyldCSES in [1,2,3,4,5,6,7,8,9,11,12]

SINGLE CHOICE

16

Do you feel very close to this party, somewhat close, or not very close?

- <sup>3</sup> O Very close
- <sup>2</sup> o Somewhat close
- O Not very close
- 99 o Don't know

81

#### pidstrengthBSA if partyldBSA in [1,2,3,4,5,6,7,8,9,11,12]

SINGLE CHOICE

W 16

Would you call yourself very strong \$partyBSA, fairly strong, or not very strong?

- Very strong \$partyBSA
- o Fairly strong
- Not very strong
- Don't know

# French version

W

pidstrength4 if partyld4pt in [1,2,3,4,5,6,7,8,9,11,12]

SINGLE CHOICE

16

Would you say that you are usually very close, fairly close, not very close, or not close at all to this party?

- o Very close
- Fairly close
- Not very close
- Not close at all
- Don't know

# German version pidstrength5 if partyld5pt in [1,2,3,4,5,6,7,8,9,11,12]

SINGLE CHOICE

W 16

All in all, how strongly or weakly attached are you to this party?

- <sup>5</sup> O Very strongly
- <sup>4</sup> O Strongly
- <sup>3</sup> Moderately
- <sup>2</sup> o Weakly
- <sup>1</sup> O Very weakly
- 99 O Don't know

electionInterest

#### electionInterest

W4W5W6W11W12W13W17W 18W27W28

SINGLE CHOICE

How interested are you in the General Election that will be held on May 7<sup>th</sup> this year? (W4W5) How interested were you in the General Election that was held on May 7<sup>th</sup> this year? (W6) How interested are you in the General Election that will be held on December 12th this year? (W17W18)

How interested are you in the General Election that will be held on July 4th this year? W27W28

- 4 O Very interested
- <sup>3</sup> o Somewhat interested
- O Not very interested
- O Not at all interested
- 99 O Don't know

# German election study version interest5pt if interestversion==1 In general terms, how interested in politics are you? SINGLE CHOICE 16

- 5 O Extremely interested
- <sup>4</sup> O Very interested
- <sup>3</sup> Moderately interested
- o Slightly interested
- o Not interested at all
- 99 O Don't know

BES FSF Version		W
		VV
interest4pt if interestversion==2	SINGLE CHOICE	16
How interested would you say you are in politics? Wou	ıld vou sav vou are	

- <sup>4</sup> O Very interested
- <sup>3</sup> Fairly interested
- <sup>2</sup> O Not very interested
- o Not at all interested
- 99 O Don't know

# Butler and Stokes version interest3pt if interestversion==3 SINGLE CHOICE 16 How much interest do you generally have in what's going on in politics?

- <sup>2</sup> o Some
- O Not much
- 99 O Don't know

# Canadian version attention3ptCA if interestversion==4 SINGLE CHOICE 16

Generally, would you say that you follow politics very closely, fairly closely or not much at all?

- <sup>3</sup> O Very closely
- <sup>2</sup> o Fairly closely
- <sup>1</sup> O Not much at all
- 99 O Don't know

Netherlands version		W
interest7pta if interestversion==5	SCALE	16
Can you indicate your degree of interest in politics		

max 7 (Very much interested)
min 1 (Not at all interested)

dk\_text Don't know

dk 9999

### polAttention

 polAttention
 W1W2W3W4W6W7W8W10W11W13W14W15W16W17W19W

 SCALE
 20W21W22W23W25W26W28W29

How much attention do you generally pay to politics?

 $\max$  10 dk 1

dk\_text Don't know

min 0

#### trustMPs

**trustMPs** W1W2W3W4W6W7W9W10W12W15W16W17W18W1

SCALE 9W20W21W23W25W26W27W28W29

How much trust do you have in Members of Parliament in general?

max 7 (A great deal of trust)

min 1 (No trust)
dk\_text Don't know

dk 9999

trustYourMP SCALE W1W2W3W4W16W17W27

How much trust do you have in the MP in your local constituency?

max 7 (A great deal of trust)

min 1 (No trust) dk\_text Don't know

dk 9999

## trustParliamentScale

# trustParliamentRespons

e SCALE W17

How much do you trust the Parliament at Westminster?

max 7 (Trust a great deal)
min 1 (Do not trust at all)

dk\_text Don't know

dk 9999

### trustCourtsScale

# trustParliamentRespons

SCALE W17

How much do you trust British Courts?

max 7 (Trust a great deal) min 1 (Do not trust at all)

dk\_text Don't know

dk 9999

#### trustWestminster

SINGLE CHOICE

W19 W20

How much of the time do you think you can trust the government in Westminster to do what is right?

- <sup>1</sup> O Hardly ever
- <sup>2</sup> O Some of the time
- <sup>3</sup> O Most of the time
- 4 O Just about always
- 99 O Don't know

# trustScotGovt if country==2

SINGLE CHOICE

W19

How about the Scottish government? How much of the time do you think you can trust the Scottish government to do what is right?

- <sup>1</sup> O Hardly ever
- o Some of the time
- <sup>3</sup> O Most of the time
- <sup>4</sup> O Just about always
- 99 O Don't know

# trustWelshGovt if country==3

SINGLE CHOICE

W19

How about the Welsh government? How much of the time do you think you can trust the Welsh government to do what is right?

- <sup>1</sup> O Hardly ever
- <sup>2</sup> O Some of the time
- <sup>3</sup> O Most of the time
- <sup>4</sup> Just about always
- 99 O Don't know

#### representMayDealGrid

DYNAMIC GRID

W16

Recently, Parliament voted three times on the deal negotiated by the Conservative government to leave the European Union under certain arrangements. The Prime Minister's deal would allow for reciprocity between all UK citizens currently in the EU and all EU citizens currently in the UK, would arrange to settle all accounts between the UK and the EU, and would prevent a "closed" or "hard" border between the UK and Northern Ireland.

**ROWS** 

representMayDealSelf Do you support or oppose the Prime Minister's proposal?

representMayDeal1 Parliament first voted on January 15th. Do you think your

member of Parliament voted...

representMayDeal2 In the second vote on March 12th, do you think your member

of Parliament voted

representMayDeal3 In the third vote on March 29th, do you think your member of

Parliament voted

#### COLUMNS

o Oppose

<sup>1</sup> O Support

99 O Don't know

#### represent Second Ref Grid

DYNAMIC GRID

W16

On the 14th March, Parliament voted on a proposal to hold a second referendum on Brexit (that is to leave the European Union or to remain).

#### **ROWS**

representSecondRefSelf Do you support or oppose this proposal to hold \*\*a second

referendum\*\* on Brexit?

representSecondRef Do you think your member of Parliament voted

COLUMNS

<sup>2</sup> O Oppose

<sup>1</sup> O Support

99 O Don't know

#### representNoDealGrid

DYNAMIC GRID

W16

On March 13th, Parliament voted on a proposal to leave the European Union without approving any negotiated deals, also called no-deal Brexit.

#### **ROWS**

representNoDealSelf Do you support or oppose this proposal to have a no-deal

Brexit?

representNoDeal Do you think your member of Parliament voted...

#### **COLUMNS**

<sup>2</sup> o Oppose

<sup>1</sup> O Support

99 O Don't know

#### automation if getsHuddy==1

W

SINGLE CHOICE

16

How likely do you think it is that in the next 30 years robots and computers will do much of the work currently done by humans?

- <sup>5</sup> o Very likely
- <sup>4</sup> O Fairly likely
- <sup>3</sup> O Neither likely nor unlikely
- <sup>2</sup> O Fairly unlikely
- <sup>1</sup> O Very unlikely
- 99 O Don't know

#### automationEffects if getsHuddy==1

W

DYNGRID

16

And do you think robots and computers doing more of the work currently done by humans would be good or bad for...

automationEffectsSelf: you personally

automationEffectsCountry: the country as a whole

- <sup>5</sup> Very good
- 4 O Good
- Neither good nor bad
- <sup>2</sup> o Bad
- <sup>1</sup> O Very bad
- 99 O Don't know

#### labourpeoplesvote2

W 16

SINGLE

There has been a lot of recent speculation about whether Labour would back a second referendum or 'people's vote'. Following a Labour Party meeting that took place on April 30th a Labour MP tweeted that the Labour manifesto would "not contain a pledge" to hold a referendum.<br/>
<br/>
Do you agree or disagree with Labour's position on whether or not to hold another referendum on Brexit?

- o Strongly agree
- o Agree
- Neither agree nor disagree
- o Disagree
- Strongly disagree
- Don't know

93

# leaderLike

leaderLike GRID ALL WAVES

How much do you like or dislike each of the following party leaders?

roworder randomize

ROWS

likeConLeader David W1W2W3W4W5W6W7W8W9 Cameron Theresa W9W10W11W12W13W14W15W16 May Boris W17W18W19W20W21W22W23 Johnson Rishi W24W25W26W27W28W29 Sunak likeLabLeader Ed W1W2W3W4W5W6 Miliband Jeremy W7W8W9W10W11W12W13W14W15W16W17W18W19 Corbyn Keir W20W21W22W23W24W25W26W27W28W29 Starmer likeLDLeader Nick W1W2W3W4W5W6 Clegg Tim W7W8W9W10W11W12W13 Farron Vince W14W15W16 Cable Jo W17W18W19 Swinson Ed Davey W19W20W21W22W23W25W26W27W28W29 likeSNPLeader Alex W1W2W3 Salmond Nicola W4W5W6W7W8W9W10W11W12W13W14W15W16W17W18W19W Sturgeon 20W21W22W23

Humza

Yousaf

W25

	John Swinney	W26W27W28W29
likePCLeader	Leanne Wood	W1W2W3W4W5W6W7W8W9W10W11W12W13W14
	Adam Price	W15W16W17W18W19W20W21W22W23W25
	Rhun ap Iorwerth	W26W27W28W29
likeGrnLeader	Adrian Ramsey	W22W23W25W26W27W28W29
	Carla Denyer	W22W23W25W26W27W28W29
likeUKIPLeader	Nigel Farage	W1W2W3W4W5W6W7W8W9
	Paul Nuttall	W10W11W12W13
	Gerard Batten	W14W15W16
likeBrexitLeader	Nigel Farage	W17W18W19W20 W28W29
	Richard Tice	W21W22W23W25W26W27

#### COLUMNS

- ° o 0- Strongly dislike
- ¹ 0 1
- <sup>2</sup> o 2
- <sup>3</sup> 0 3
- <sup>4</sup> o 4
- <sup>5</sup> 0 5
- <sup>6</sup> 0 6
- <sup>7</sup> o 7
- <sup>8</sup> 0 8
- <sup>9</sup> o 9
- <sup>10</sup> o 10 Strongly like
- 99 O Don't know

pmGrid GRID W1

Thinking about past Prime Ministers, do you think these Prime Ministers were good or bad for Britain?

**ROWS** 

thatcherGood Margaret Thatcher

blairGood Tony Blair

#### **COLUMNS**

- O Bad for Britain
- <sup>2</sup> O Good for Britain
- <sup>3</sup> o Neither
- 99 O Don't know

## goodTimePurchase

#### goodTimePurchase

W1W2W3W4W6W7W9W10W11W14W15W16W17W

20

Do you think now is a good or a bad time for people to buy major household items (furniture, kitchen appliances, televisions, and things like that)?

SINGLE CHOICE

- O Good time to buy
- O Bad time to buy
- Neither good nor bad time to buy
- 99 O Don't know

## mpLooks After Const Interest

#### mpLooksAfterConstInterest

SINGLE CHOICE

W4 W16

Please tell me how far you agree or disagree with the following statement:

My member of parliament tries hard to look after the interests of people who live in my constituency.

How much do you agree or disagree with the following statement:<br/>
<br/>
Ny Member of Parliament tries hard to look after the interests of people who live in my constituency. W16

- o Strongly disagree
- <sup>2</sup> o Disagree
- <sup>3</sup> O Neither agree nor disagree
- ⁴ o Agree
- o Strongly agree
- 99 O Don't know

# mpLooksAfterConstituencyInteres ts

SINGLE CHOICE

W16

- O Strongly disagree
- <sup>2</sup> o Disagree
- Neither agree nor disagree
- ⁴ o Agree
- 5 O Strongly agree
- 99 O Don't know

## winConstituencyPlacement

# winConstituencyPlaceme nt

PLACEMENT

W10W11W12W16W17W

W4W5 18W27W28

How likely is it that each of these parties will win the General Election in **your local constituency**? Please drag and drop each item either onto the scale or into the "Not sure" box in order to continue with the

roworder randomize

**ROWS** 

winConstituencyCon Conservatives

winConstituencyLab Labour

winConstituencyLD Liberal Democrats

winConstituencyUKIP UKIP

winConstituencyTIG Change UK – The

Independent Group

W16W17

winConstituencyBrexit Brexit Party/Reform UK

W16W17W18W27W28

winConstituencyInd An independent

candidate W17W18

winConstituencyGreen Greens

winConstituencySNP- Show if

country==2

SNP

winConstituencyPC- Show if country==3 Plaid Cymru

#### **COLUMNS**

- ° o 0- Very unlikely to win
- $_{\scriptscriptstyle 0}^{\scriptscriptstyle 10}$  0 100- Very likely to win
- 99 O Not sure

# winConstituencyPlacement\_2

# winConstituencyPlacement

2

#### **PLACEMENT**

W18

Roughly what percentage of the vote do you think each of these parties will get in Great Britain as a whole at the upcoming election?

roworder randomize

**ROWS** 

voteShareCon Conservatives

voteShareLab Labour

voteShareLD Liberal Democrats

voteShareBrexit Brexit Party/Reform UK

voteShareGreen Greens

voteShareSNP SNP

voteSharePC Plaid Cymru

voteShareOther Other

#### **COLUMNS**

° o 0% of votes

o 100% of votes

99 O Not sure

## winConstituencyConstPlacement \_2

### winConstituencyConstPlacement \_2

**PLACEMENT** 

W18

And roughly what percentage of the vote do you think each of these parties will get in your constituency at the upcoming election?

roworder randomize

**ROWS** 

voteShareConstCon Conservatives

voteShareConstLab Labour

voteShareConstLD Liberal Democrats

voteShareConstBrexit Brexit Party/Reform UK

voteShareConstGreen Greens

voteShareConstSNP if country==2 SNP

voteShareConstPC if country==3 Plaid Cymru

voteShareConstOther Other

**COLUMNS** 

o 0% of votes

o 100% of votes

99 O Not sure

## winConstituencyPlacementExp

#### winConstituencyPlacementExp

**PLACEMENT** 

W18

How likely is it that each of these parties would win the General Election in \*this constituency\*?

roworder randomize

**ROWS** 

winConstituencyConExp Conservatives

winConstituencyLabExp Labour

winConstituencyLDExp Liberal Democrats

winConstituencyBrexitExp Brexit Party/Reform UK

winConstituencyGreenExp Greens

winConstituencySNPExp if country==2 SNP

winConstituencyPCExp if country==3 Plaid Cymru

winConstituencyUKIPExp UKIP

winConstituencyIndExp Other

#### **COLUMNS**

O Very unlikely to win

<sup>10</sup> O Very likely to win

99 O Not sure

## generalElectionExp

SINGLE

W18

Which party do you think you would most likely vote for if you lived in this constituency?

- o I would not vote
- <sup>1</sup> o Conservatives
- o Labour
- <sup>3</sup> o Liberal Democrats
- o Brexit Party/Reform UK
- o Greens
- o SNP
- <sup>5</sup> O Plaid Cymru
- 6 O UKIP
- o An independent candidate
- <sup>9</sup> O Other
- 9999 o Don't know

## partyWin2017 if getsTT==1

SINGLE

W18

Which party won in your constituency in the 2017 General Election?

- <sup>1</sup> O Conservatives
- o Labour
- O Liberal Democrats
- o SNP if country==2
- <sup>5</sup> O Plaid Cymru if country==3
- 6 O UKIP
- o Green
- <sup>9</sup> O Other
- 9999 o Don't know

## partySecond2017 if getsTT==1

SINGLE

W18

And which party came second in your constituency in the 2017 General Election?

- Conservatives
- <sup>2</sup> O Labour
- <sup>3</sup> O Liberal Democrats
- o SNP if country==2
- <sup>5</sup> O Plaid Cymru if country==3
- 6 O UKIP
- <sup>7</sup> o Green
- <sup>9</sup> o Other
- 9999 o Don't know

# constituencyWinReaso ns

W17W MULTIPLE 18

In the previous question, on what information did you base your opinion about how likely each party is to win in your constituency? \*Tick all that apply\*

constituencyWinReasons1 2017 result (or by-election)

constituencyWinReasons2 Local election results

constituencyWinReasons3 National Opinion polls

constituencyWinReasons4 Coverage in local

newspapers

constituencyWinReasons5 Coverage in national

newspapers

constituencyWinReasons6 Talking to people locally

constituencyWinReasons7 Tactical voting websites

constituencyWinReasons8 The internet

constituencyWinReasons9 Coverage on TV or radio

constituencyWinReasons10 Canvassers from political parties

constituencyWinReasons11 Leaflets from political parties

constituencyWinReasons12 Social media post from political parties (e.g.

Facebook, Twitter)

constituencyWinReasons13 Other reason [conwinreasonopen] {open prompt =

"please specify"}

constituencyWinReasons111 None of these

# constituencyWinReaso ns

MULTIPLE 28

In the previous question, on what information did you base your opinion about how likely each party is to win in your constituency? \*Tick all that apply\*

constituencyWinReasons2 Local election results

constituencyWinReasons3 National Opinion polls

constituencyWinReasons4 Coverage in local

newspapers

constituencyWinReasons5 Coverage in national

newspapers

constituencyWinReasons6 Talking to people locally

constituencyWinReasons7 Tactical voting websites

constituencyWinReasons8 The internet

constituencyWinReasons9 Coverage on TV or radio

constituencyWinReasons10 Canvassers from political parties

constituencyWinReasons11 Leaflets from political parties

constituencyWinReasons12 Social media post from political parties (e.g.

Facebook, Twitter)

constituencyWinReasons13 Other reason [conwinreasonopen] {open prompt =

"please specify"}

constituencyWinReasons111 None of these

# electionOutcomePrefsrank

# electionOutcomePrefsra nk

RANK W4W5 W28

Please rank these election outcomes from your most preferred outcome to least preferred outcome:

roworder randomize

ROWS

preferConCoalition Conservative led coalition

preferLabCoalition Labour led coalition

preferConMajority Conservative Majority

preferLabMajority Labour Majority

preferOtherGov Some other government

W28

preferOtherGov Other government W10

### **COLUMNS**

- 1 O Ranked first
- 2 o Ranked second
- <sup>3</sup> O Ranked third
- 4 O Ranked fourth
- <sup>5</sup> Ranked fifth
- 99 O Not sure

# noChanceCoalition

### noChanceCoalition

W17W 18W27

**MULTIPLE** 

W4W5 W28

Which of these parties do you think has **no real chance** of being part of the next UK government (either forming a government by itself or as part of a coalition)? Tick all that apply

roworder randomize

Options

noChanceCoalitionLab Labour

noChanceCoalitionCon Conservatives

noChanceCoalitionLD Liberal Democrats

noChanceCoalitionSNP SNP

noChanceCoalitionPC Plaid Cymru

noChanceCoalitionGrn Green Party

noChanceCoalitionBrexit Brexit Party/Reform UK (W17W18)

noChanceCoalitionUKIP United Kingdom Independence Party (UKIP) W4W5

noChanceCoalitionDUP Democratic Unionist Party (DUP)

noChanceCoalitionNone All parties have a chance

Responses

0 o No

1 o Yes

# labCoalitionPartners

# labCoalitionPartners

W4W5W11W17W18W2 7W28

Which of the following parties do you think would be willing to join a coalition with the Labour party?

GRID

roworder randomize

**ROWS** 

labPartnerLD Liberal Democrats

labPartnerSNP If country==2 SNP

labPartnerPC If country==3 Plaid Cymru

labPartnerGreen Green Party

labPartnerUKIP United Kingdom Independence Party (UKIP)

W4W5W11

labPartnerBrexit Brexit Party/Reform UK (W17W18)

#### **COLUMNS**

0 O Would not join Labour

1 O Would join Labour

# conCoalitionPartners

# conCoalitionPartners

W4W5W11W17W18W2

GRID 7W28

Which of the following parties do you think would be willing to join a coalition with the Labour party?

roworder randomize

ROWS

conPartnerLD Liberal Democrats

conPartnerSNP If country==2 SNP

conPartnerPC If country==3 Plaid Cymru

conPartnerGreen Green Party

conPartnerUKIP United Kingdom Independence Party (UKIP)

W4W5W11

conPartnerBrexit Brexit Party/Reform UK (W17W18)

### **COLUMNS**

0 O Would not join Conservatives

1 O Would join Conservatives

# majorityParty

m	ajo	rityParty	GRID	W4W5	18W27W28
		kely <b>do you think</b> it is that <b>either</b> al Election <b>so it</b> will be able to fo			of the seats in the
	orde	r randomize			
ROV		tu Dowly Con	Concernatives		
Ш	ajori	tyPartyCon	Conservatives		
m	ajori	tyPartyLab	Labour		
m	ajori	tyPartyLD	Liberal Democrats W17W	/18	
m	ajori	tyPartyBrexit	Brexit Party/Reform UK V	V17W18	
COL	UMN	NS			
0	0	0 – Very unlikely			
1	0	1			
2	0	2			
3	0	3			
4	0	4			
5	0	5			
6	0	6			
7	0	7			
8	0	8			
9	0	9			
1	0	10- Very likely			
99 99	0	Don't know			

# hungParliament hungParliamentRespon se

SCALE W18 W17 W27W28

How likely do you think it is that there will be a hung parliament, that is, no party wins more than half the seats in the General Election?

### **COLUMNS**

- 0 0 − Very unlikely
- 1 0 1
- 2 0 2
- 3 0 3
- 4 0 4
- 5 0 5
- 6 0 6
- 7 0 7
- 8 0 8
- 9 0 9
- 1 O 10- Very likely

n

# immigrationLevel

### immigrationLevel

SINGLE CHOICE

W4W6

Do you think the number of immigrants from foreign countries who are permitted to come to the United Kingdom to live should be increased, decreased, or left the same as it is now?

- <sup>1</sup> O Decreased a lot
- <sup>2</sup> o Decreased a little
- O Left the same as it is now
- <sup>4</sup> o Increased a little
- <sup>5</sup> Increased a lot
- 99 O Don't know

# deficitReduce

### deficitReduce

SINGLE CHOICE

W4W6W10W11W15W17W 20W21W23W25W27

How necessary do you think it is for the UK Government to eliminate the deficit over the next 3 years – that is close the gap between what the government spends and what it raises in taxes?

- <sup>4</sup> O It is completely necessary
- <sup>3</sup> O It is important but not absolutely necessary
- o It is not necessary but it would be desirable
- o It is completely unnecessary
- 99 O Don't know

### howToReduceDeficit

#### howToReduceDeficit W4W6W10W11W15W1 SINGLE CHOICE

If the government does cut the deficit over the next 3 years, should it do so mainly by increasing taxes, by cutting public spending, or by a mixture of both?

7W27

- o Only by increasing taxes
- Mainly by increasing taxes, but also by cutting spending
- O An equal balance of spending cuts and tax increases
- O Mainly by cutting spending, but with some tax increases
- Only by cutting spending
- Don't know

# racismAmount

racismAmount SINGLE CHOICE W4

Do you think there is a lot of racial prejudice in Britain nowadays, a little or hardly any?

- o A lot
- A little
- Hardly any
- Don't know

# voteMakesDifference

# voteMakesDifference

GRID

W4W11W27

How likely is it that **your** vote will make a difference in terms of which party wins the election in **your local constituency?** 

### **COLUMNS**

- o 0 − Very unlikely
- 0 1
- <sup>2</sup> 0 2
- <sup>3</sup> 0 3
- 4 0 4
- <sup>5</sup> 0 5
- <sup>6</sup> 0 6
- <sup>7</sup> o 7
- 8 0 8
- 9 0 9
- <sup>10</sup> o 10 Very likely
- 99 O Don't know

# prPreference

# prPreference

W4W6W9W11W13W15W16 W19W29

Thinking about the outcomes of general elections, which of these statements is more important to you? (Please tick the statement you prefer)

SINGLE CHOICE

- <sup>1</sup> O That one party get more than half the seats in parliament so it can govern on its own
- <sup>2</sup> O That every party's percentage of seats in parliament is the same as their percentage of the vote
- 99 O Don't know

# tryReduceImmig

# tryReduceImmig

SINGLE CHOICE

W4

Do you think any of the following political parties would try – if elected – to reduce the level of immigration in Britain?

#### **OPTIONS**

tryReduceImmigCon Conservative

tryReduceImmigLab Labour

tryReduceImmigLD Liberal Democrat

tryReduceImmigSNP Scottish National Party (SNP) if

country==2

tryReduceImmigPC Plaid Cymru if country==3

tryReduceImmigGrn Green Party

tryReduceImmigBNP British National Party (BNP)

tryReduceImmigNon None of these

е

tryReduceImmiDK Don't know

#### **RESPONSES**

0 o No

1 o Yes

# achieveReduceImmig

### achieveReduceImmig

SINGLE

W7W9W10W11W12W14W15W16W17W18W

CHOICE W4 20W21W27W28W29

Would any of the following political parties be successful – if elected – in reducing the level of immigration?

Would any of the following political parties be successful - if they were in government - in reducing the level of immigration? W15W16W17W18W20W21W27W28

#### **OPTIONS**

achieveReduceImmigCon Conservative

achieveReduceImmigLab Labour

achieveReduceImmigLD Liberal Democrat

achieveReduceImmigSNP Scottish National Party (SNP) if country==2

achieveReduceImmigPC Plaid Cymru if country==3

achieveReduceImmigGrn Green Party

achieveReduceImmigBNP British National Party (BNP)

achieveReduceImmigUKIP United Kingdom Independence Party (UKIP)

achieveReduceImmigTIG The Independent Group W15W16

achieveReduceImmigBrexit The Brexit Party/Reform UK W15W16W17W18W20

achieveReduceImmigBrexit Reform UK W21

achieveReduceImmigNone None of these

Don't know

#### **RESPONSES**

0 o No

1 o Yes

# tryReduceInequality

# tryReduceInequality

SINGLE CHOICE

W4

Do you think any of the following political parties would try – if elected – to reduce inequalities between those on very high incomes and those on very low incomes?

**OPTIONS** 

try Reduce In equality ConConservative

tryReduceInequalityLab Labour

tryReduceInequalityLD Liberal Democrat

tryReduceInequalitySNP Scottish National Party (SNP) if country==2

tryReduceInequalityPC Plaid Cymru if country==3

try Reduce In equality Grn**Green Party** 

tryReduceInequalityBNP British National Party (BNP)

tryReduceInequalityNone None of these

tryReduceInequalityDKDon't know

#### **RESPONSES**

0 o No

Yes

Don't know

122

# successReduceInequality

### successReduceInequality

W4W12W2

SINGLE CHOICE

8

Would any of the following political parties be successful – if elected – in reducing income inequalities?

**OPTIONS** 

successReduceInequalityCon Conservative

successReduceInequalityLab Labour

successReduceInequalityLD Liberal Democrat

successReduceInequalitySNP Scottish National Party (SNP) if country==2

successReduceInequalityPC Plaid Cymru if country==3

successReduceInequalityGrn Green Party

successReduceInequalityBNP British National Party (BNP)

successReduceInequalityNone None of these

successReduceInequalityDK Don't know

#### **RESPONSES**

0 o No

1 o Yes

99 O Don't know

123

# enviroGrowth

enviroGrowth		W4W6W7W16W17W20W23
	SCALE	W25W26W27W28
Some believe that protecting the environment	• • •	
growth Others believe that economic growth s	hould have priority ever	if that hinders protecting the

en	environment. What is your opinion?				
0	0	0 – Economic growth should have priority			
1	0	1			
2	0	2			
3	0	3			
4	0	4			
5	0	5			
6	0	6			
7	0	7			
8	0	8			
9	0	9			
10	0	10 – Protecting the environment change should have priority			

eı	ıvir	oGrowth	GRID	W17W26W27W2
Ar	nd w	here would you place the politic	al parties on this scale?	
en	viro	GrowthCon	Conservatives	
en	viro	GrowthLab	Labour	
en	viro	GrowthLD	Liberal Democrats	
en	viro	GrowthSNP	SNP	
en	viro	GrowthPC	Plaid Cymru	
en	viro	GrowthGreen	Greens	
en	viro	GrowthBrexit	Brexit Party/Reform UK	
0	0	0 – Economic growth should ha	ave	
1	0	1		
2	0	2		
3	0	3		
4	0	4		
5	0	5		
6	0	6		
7	0	7		
8	0	8		

o 10 – Protecting the environment change should have priority

# partyEmotions

partyEmotions

of these emotions do you feel about each o			ou feel about each	of the parties? Tick all that apply
rowor	der	ra	andomize	
ROWS	,			
conEmotion			Conservatives	
labEmotion			Labour	
ldEn	notio	n		Lib Dems
snpl	moti	on		SNP if country==2
pcEr	notio	n		Plaid Cymru if country==3
ukip	Emot	ion		UKIP
grnEmotion			Green	
COLUMNS				
0		Angry		
1		Hopeful		
2		Afraid		
3		Proud		
0		None of these		
999 9		Don't know		

GRID-CHECK

Now we would like to know something about the feelings you have towards each of the parties. Which

W4W6

W14

# infoLevel

### infoLevel if getsNewPlayground==1 **GRID** W18 In the past 7 days, how much election news or information have you heard about ... InfoNational National politics, parties and candidates infoLocal My constituency's local constituency politics, parties, and candidates No information 0 1 0 2 3 0 0 4 5 6 0 7 0 0 8 0 9 A lot of information 9999 Don't know 0

# tacticalVoteWebsite

W18W28

During the campaign, have you visited any websites advising you how to vote tactically?

0 o No

1 o Yes

9999 o Don't know

partyAgree if (partyId1 in [1,2,3,4,5,12,7,6,9] or partyIdSqueeze1 in [1,2,3,4,5,12,7,6,9]) and (getsTT==1)]

PLACEMENT W17W18

Thinking of the people you discuss politics with, what proportion do you think support \$partyPlural?

0 O None of them support this party

100 O All of them support this party

During the last seven days, did anyone you know, for example, a friend, a member of your family, or someone at work, try to convince you how to vote in the general election?

- <sup>1</sup> O Yes, a friend or friends
- <sup>2</sup> O Yes, family
- <sup>3</sup> O Yes, at work
- <sup>4</sup> o Yes, other
- 0 No
- 99 O Don't know

# partiesConvinced\_grid if tryConvince.has\_any([1,2,3,4])]

**GRID-CHECK** W18W28

Which party or parties did they ask you to vote for? \*Tick all that apply\*\*Please select all that apply.\*

convinceFriends if 1 in tryConvince Friends

convinceFamily if 2 in tryConvince Family

convinceWork if 3 in tryConvince People at work

convinceOther if 4 in tryConvince Other people

o Conservative

o Labour

o Liberal Democrat

O SNP if country==2

o Plaid Cymru if country==3

o UKIP

o Green Party

o Brexit Party/Reform UK

An independent candidate

Don't know

130

# personalContact\_grid if tryConvince.has\_any([1,2,3,4])

**GRID-CHECK** 

W18W28

How did they to try to convince you? \*Tick all that apply\*

methodFriends if 1 in tryConvince Friends

methodFamily if 2 in tryConvince Family

methodWork if 3 in tryConvince People at work

methodOther if 4 in tryConvince Other people

o In person, face to face

o By mail

o By telephone

o By text message or SMS

o By email

o Through a social network site or other web-based method

None of these

o Don't know

131

# MappingQsForAll

# mapdefined

MULTIPLE CHOICE W3

For the next set of questions, weíd like you to picture in your mind what you think of as our local community.

This can be as large or small an area as you like, and you can imagine one or multiple areas that make up your local community.

The next questions refer to this local community.

What were you thinking about as you were imagining your local community? Please tick all that apply.

mapdefined_1	0	People like you
mapdefined_2	0	People you see on a regular basis
mapdefined_3	0	What you see in newspapers, on television, or on the internet
mapdefined_4	0	Your workplace or school
mapdefined_5	0	Family and friends
mapdefined_6	0	People or places you think about when you may vote in an election
mapdefined_7	0	Your grocery store, library, post office, church, or other places you visit on a regular basis
mapdefined_8	0	Your neighbourhood
mapdefined_dk	0	Don't know

# 

- o Not very strongly
- <sup>3</sup> O Fairly strongly
- o Very strongly
- 9999 O Don't know

# mapRepresent

W3W21

How much do you think the interests and views of people in your local community are listened to when important decisions affecting them are made by national government?

- 4 o A great deal
- 3 o Somewhat
- Not very much
- 1 O Not at all
- Don't know

mapLiveWork

SINGLE CHOICE

W3

Do you currently live and work in the local community you drew?

- o I live and work there
- o I just live there
- o I just work there
- O I neither live nor work there
- Prefer not to answer

# mapLiveTime if mapLiveWork in [1,2]

SINGLE CHOICE

W3

How long have you lived in this <<i>your local community</i>>?

- O I live and work there
- <sup>2</sup> O I just live there
- <sup>3</sup> O I just work there
- O I neither live nor work there
- 9999 o Prefer not to answer

### mapNames

**OPEN INTRANGE 0-10000** 

W3

Roughly how many people would you say you know by name in your local community? Please enter the number of people (using numbers not words) in the box. It does not have to be exact.

mapEcon

SINGLE CHOICE

W3

Thinking about <<i>your local community, how do you think the general economic situation has changed over the last 12 months? Has it:

- o Got a lot worse
- o Got a little worse
- <sup>3</sup> Stayed the same
- o Got a little better
- <sup>5</sup> Got a lot better
- 9999 O Prefer not to answer

# mapInequality

W3

How large are the differences in income in your local community? Please give your best guess by choosing a point on the following scale.

- <sup>o</sup> o 0 Differences in income are very small
- <sup>1</sup> 0 1
- <sup>2</sup> o 2
- <sup>3</sup> 0 3
- <sup>4</sup> 0 4
- <sup>5</sup> 0 5
- <sup>6</sup> 0 6
- <sup>7</sup> o 7 Differences in income are very large
- 99 O Don't know

### mapTurnout

RULE

W3

What percentage of the people inyour local community do you think usually vote in general elections? Please give your best guess by moving the marker on the following scale.

Left 0 – Nobody votes

Right 100 – Everybody votes

dk 9999

mapParty		
map arty	PLACEMENT	W3
	PLACEIVIEINI	VVS

What percentage of people in your local community do you think usually vote for the following political parties? Please give your best guess by dragging and dropping the party names onto positions on this scale (the numbers do not have to add up to 100):

#### **ROWS**

mapCon Conservatives

mapLab Labour

mapLD Liberal Democrats

mapUKIP UKIP

mapGreen Greens

#### **COLUMNS**

<sup>o</sup> O - No one supports this party

o 100- Everyone supports this party

mapClass PLACEMENT W3

What percentage of people in your local community belong to the following groups? Please give your best guess by dragging and dropping the labels onto positions on this scale (the numbers do not have to add up to 100):

#### **ROWS**

mapWorkingClass Working class

mapMiddleClass Middle class

#### **COLUMNS**

° ○ 0 - 0% of people are from this group

o 100- 100% of people are from this group

9999 o Don't know

mapEthnic PLACEMENT W3

What percentage of people in your local community belong to the following groups? Please give your best guess by dragging and dropping the labels onto positions on this scale (the numbers do not have to add up to 100):

#### **ROWS**

mapBlack Black

mapAsian Asian

mapWhite White

### COLUMNS

- ° 0 0% of people are from this group
- o 100- 100% of people are from this group

# mapTurnout

RULE

W3

W3

What percentage of the people in your local community do you think were not born in the UK? Please give your best guess by moving the marker on the following scale.

Left 0 - 0% of people are from this group

Right 100 – 100% of people are from this group

dk 9999

# diversityChange

SINGLE CHOICE

Has the mix of people from different ethnic groups in your local community become more or less diverse in the last five years? Is it:

- o Much less diverse
- o Somewhat less diverse
- About the same
- o Somewhat more diverse
- Much more diverse
- o Prefer not to answer

139

mapHouse W21

Where would you place your \*\*own household\*\* in relation to the rest of the UK, where 0 means \*among the poorest\*, and 100 means \*among the richest\*?

0 o Poorest

100 o Richest

9999 O Don't know

amenities W21

How well served is your local community by local services and amenities (e.g. hospitals, libraries, transport, shops, entertainment, schools, parks)?

5 o Very well

4 o Fairly well

3 O Neither well nor poorly

2 o Fairly poorly

1 o Very poorly

areaRichPoor W21

Where would you place your \*\*local community\*\* in relation to the rest of the UK, where 0 means among the \*poorest areas\*, and 100 means among the \*richest areas\*?

0 o Poorest

100 o Richest

9999 o Don't know

areaCrime W21

Where would you place your \*\*local community\*\* in relation to the rest of the UK, where 0 means it has the \*lowest level of crime\*, and 100 means it has the \*highest level of crime\*?

0 o Lowest Crime

100 O Highest Crime

9999 O Don't know

areaCrime W21

Where would you place your \*\*local community\*\* in relation to the rest of the UK, where 0 means it has the \*lowest level of crime\*, and 100 means it has the \*highest level of crime\*?

0 o Lowest Crime

100 O Highest Crime

# mapUnemployment\_a

W21

What percentage of the people in 1) <<i>your local community</i>> and 2) <<i>the UK as a whole</i>>, do you think are unemployed? Please give your best guess.

localUnemployment\_a

local unemployment

nationalUnemployment\_a

**UK** employment

0 0 0

100 0 100

0

9999

Don't know

risksEcon

risksEcon

W1W2W3W4W6W8W9W10W11W14W15W16W17W 20W21W22W23W25W26W27

During the next 12 months, how likely or unlikely is it that...

**ROWS** 

riskPoverty There will be times when you don't have enough money to cover

your day to day living costs

riskUnemployment You will be out of a job and looking for work

**DYNAMIC GRID** 

COLUMNS

O Very unlikely

<sup>2</sup> O Fairly unlikely

Neither likely nor unlikely

<sup>⁴</sup> ○ Fairly likely

<sup>⁵</sup> o Very likely

### econPersonalRetro

### econPersonalRetro

CHOICE

SINGLE W1W2W3W4W6W7W8W10W11W12W13W14W15W16W17W 20W21W22W23W24W25W26W27W29

Now, a few questions about economic conditions. How does the \*financial situation of your household\* now compare with what it was 12 months ago? Has it:

- o Got a lot worse
- o Got a little worse
- Stayed the same
- o Got a little better
- o Got a lot better
- Don't know

### econGenRetro

### econGenRetro

CHOICE

SINGLE W1W2W3W4W6W7W8W10W11W12W13W14W15W16W17W 20W21W22W23W24W25W26W27W29

How do you think the \*general economic situation in this country\* has changed over the \*last 12 months\*? Has it:

- o Got a lot worse
- o Got a little worse
- o Stayed the same
- o Got a little better
- Got a lot better
- Don't know

# govtrust

govtrust GRID W5

How much would you expect each of the following political parties to do a good job or a bad job if they are in government after the General Election (either by themselves or as part of a coalition)?

R	0	W	/S

conGovTrust Conservatives

labGovTrust Labour

IdGovTrust Liberal Democrats

snpGovTrust – Show if country==2 SNP

pcGovTrust – Show if country==3 Plaid Cymru

ukipGovTrust United Kingdom Independence Party (UKIP)

grnGovTrust Green Party

#### **COLUMNS**

- <sup>1</sup> 0 1 Would do a bad job
- 2 0 2
- <sup>3</sup> 0 3
- 4 0 4
- 5 0 5
- 6 0 6
- <sup>7</sup> o 7 Would do a good job
- 99 O Don't know

### economyResponsible

SINGLE CHOICE

W17

How much is the UK government responsible for how the nation's economy has changed over the past 12 months?

- <sup>1</sup> O Not at all
- <sup>2</sup> o A little
- <sup>3</sup> O A moderate amount
- 4 o A lot
- <sup>5</sup> A great deal
- 99 O Don't know

### inequalityLevel

SINGLE CHOICE

W25

Do you think the difference in incomes between rich people and poor people in the UK today is too high, too low or about right?

- <sup>1</sup> O Much too high
- <sup>2</sup> O Too high
- <sup>3</sup> O About right
- 4 o Too low
- O Much too low
- 99 O Don't know

# partyLike

# partyLikeGrid1

(Like/PTV randomised W1-W6)

GRID ALL WAVES

How much do you like or dislike each of the following parties?

ROWS

likeCon Conservatives

likeLab Labour

likeLD Liberal Democrats

likeSNP- Show if country==2 SNP All countries in second half of wave 5 and

wave 6

likePC- Show if country==3 Plaid Cymru

146

COLUMNS							
0	0	0	Strongly dislike				
1	0	1					
2	0	2					
3	0	3					
4	0	4					
5	0	5					
6	0	6					
7	0	7					
8	0	8					
9	0	9					
10	0	10	Strongly like				
99 99	0	Don't					

know

# partyLikeGrid2

# (Like/PTV randomised W1-W6)

**GRID** 

**ALL WAVES** 

And how much do you like or dislike each of the following parties?

**ROWS** 

likeUKIP UKIP

W1W2W3W4W5W6W7W8W9W10W11W12W13W14W15W16W17W

18

likeGrn Greens

likeTIG The Independent Group W15W16

likeBNP BNP W1W2W3W4W5W6

likeDUP Democratic Unionist Party (DUP) W15

likeBrexitParty The Brexit Party/Reform UK W15W16W17W18W19W20

likeBrexitParty Reform UK W21W22W23W25W26W27W28W29

### **COLUMNS**

0	0	0	Strongly dislike
1	0	1	
2	0	2	
3	0	3	
4	0	4	
5	0	5	
6	0	6	
7	0	7	
8	0	8	
9	0	9	
10	0	10	Strongly like
99 99	0	Don't know	

# PTVGrid1

# PTVGrid1 (Like/PTV randomised W1-W6)

W1W2W3W4W5W6W7W8W9W10W11W12W13W15W16W17W18
GRID W20W21W22W23W25W26W27

How likely is it that you would ever vote for each of the following parties?

ROWS

ptvCon Conservatives

ptvLab Labour

ptvLD Liberal Democrats

ptvSNP- Show if country==2 SNP

ptvPC- Show if country==3 Plaid Cymru

# COLUMNS o o 0 Very unlikely l o 1 o 2 o 3 o 3 o 4 o 5 o 6 o 7 o 8 o 9 o 10 Very likely

99 99 O

# PTVGrid2

# PTVGrid2

(Like/PTV randomised W1-W6)

W1W2W3W4W5W6W7W9W10W GRID 15W16W17W18W20W25

# How likely is it that you would ever vote for each of the following parties?

ROV	٧S			
ptvUKIP				UKIP W1W2W3W4W5W6W7W8W9W10W11W12W13W14W15W16W1 7W18
pt	vGrn	1		Greens
pt	vBNI			BNP W1W2W3W4W5W6
pt	vTIG			The Independent Group W15W16
pt	vBre	xitParty		Brexit Party/Reform UK W15W16W17W18W20W21W22W23W25W26W27
pt	vAlb	a if country==	=2	Alba Party W21
COL	UMN	IS		
0	0	0	Very unlikely	
1	0	1		
2	0	2		
3	0	3		
4	0	4		
5	0	5		
6	0	6		
7	0	7		
8	0	8		
9	0	9		
10	0	10	Very likely	
99 99	0	Don't know		

knowparties if getsBrandenburg= =1

### multiple order=randomize columns=2

W16

Which of the following political parties in Britain have you heard of \*please tick all that apply\*?

knowpartiesgrid_1	The Remain Party
knowpartiesgrid_2	The Leave Means Leave Party
knowpartiesgrid_3	The Men's Equality Party
knowpartiesgrid_4	The Pro Business Alliance
knowpartiesgrid_5	Friends of the Environment
knowpartiesgrid_6	Change UK – The Independent Group
knowpartiesgrid_7	The Brext Party
knowpartiesgrid_8	The Scottish National Party
knowpartiesgrid_9	Plaid Cymru
knowpartiesgrid_10	The Official Monster Raving Loony Party
knowpartiesgrid_11	The Women's Equality Party
knowpartiesgrid_12	The Pirate Party

- <sup>1</sup> Have heard of this party
- <sup>2</sup> Have not heard of this party

# Module: cutsAndDebt

# $responsible {\sf Debt}$

responsibleDebt

In your opinion, who is responsible f	for the size of Britain's national debt? *Please tick a	ll that apply.*
$responsible {\tt DebtConservatives}$	$\hfill \Box$ The Conservatives in the UK government	
responsibleDebtLiberalDemocrats	$\hfill\Box$ The Liberal Democrats in the UK government	
responsibleDebtLabour	☐ The previous UK Labour government	
responsible Debt UKBanks	□ British banks	
responsible Debt Global Banks	☐ Global financial institutions	
responsibleDebtTradeUnions	□ Trade unions	
responsibleDebtEU	☐ The European Union	
responsibleDebtOther	□ Other	
responsibleDebtNone	□ None of these	Exclude other punches
responsibleDebtDontKnow	□ Don't know	Exclude other

MULTIPLE CHOICE W1W2W3W4

# goneTooFarServiceGrid

### goneTooFarServiceGrid

DYNGRID

W1W2W3W4W6W7W12W14W18W 20W21W25W26

Do you think that each of these has gone too far or not far enough?

roworder randomize

**ROWS** 

cutsTooFarNational Cuts to public spending in general

W1W2W3W4W6W7W12W14W18W20W25W26

cutsTooFarNHS Cuts to NHS spending\*

W1W2W3W4W6W7W12W14W18W20W25W26

cutsTooFarLocal Cuts to local services in my area

W1W2W3W4W6W7W12W14W18W20W21W25W26

privatTooFar Private companies running public services

W1W2W3W4W6W7W12W18W25W26

enviroProtection Measures to protect the environment

W1W2W3W4W6W7W12W14W18W25W26

tuitionFeesTooFar Increases in tuition fees for University students (W613)

### **COLUMNS**

- O Not gone nearly far enough
- <sup>2</sup> O Not gone far enough
- O About right
- <sup>4</sup> O Gone too far
- <sup>5</sup> O Gone much too far
- 99 O Don't know

<sup>\*</sup>The wording for this item is randomized between "Cuts to NHS spending" and "Cuts to NHS services".

					~	•	$\sim$	
$\boldsymbol{\alpha}$	nη	$^{\circ}$	$\mathbf{a}$		$\sim$	$\mu$ co	Gric	_
-				ган.	3E I 1	/ILE		_
_			)					

**DYNGRID** 

W21

Do you think that each of these went too far or did not go far enough?

roworder

randomize

ROWS

closeSchoolTooFar

Closing schools to prevent coronavirus infections

### **COLUMNS**

- O Did not go nearly far enough
- <sup>2</sup> O Did not go far enough
- <sup>3</sup> O About right
- <sup>4</sup> O Went too far
- <sup>5</sup> O Went much too far
- 99 O Don't know

# Module: accountability

# changeIssue1

# changelssue1

W1W2W3W W7W8W9W10W11W12W14W15W16W17W

GRID 4 18W20W21W22W23W25W26W27

Do you think that each of the following are getting better, getting worse or staying about the same?

roworder randomize

**ROWS** 

changeEconomy The economy

W9W10W11W12W14W15W16W17W18W20W21W22W23W25W2

6W27

changeNHS The NHS

changeEducation Schools (not W20W22W23W26)

changeCorona The coronavirus crisis W20W21W22W23

### **COLUMNS**

O Getting a lot worse

o Getting a little worse

<sup>3</sup> O Staying about the same

Getting a little better

<sup>5</sup> ○ Getting a lot better

99 O Don't know

# changeIssue2

# changelssue2

W1W2W3W W7W8W10W11W14W15W16W GRID 4 17W25W26W27

Do you think that each of the following are getting higher, getting lower or staying about the same?

roworder randomize

**ROWS** 

changeCostLive The cost of living

changeImmig The level of immigration

changeCrime The level of crime

### **COLUMNS**

o Getting a lot lower

<sup>2</sup> O Getting a little lower

<sup>3</sup> O Staying about the same

O Getting a little higher

<sup>⁵</sup> o Getting a lot higher

99 O Don't know

# responsibleGrid

responsibleGrid- Show if changeEconomy in [1,2,3,4,5] or changeNHS in [1,2,3,4,5] or changeEducation in [1,2,3,4,5] or changeCostLive in [1,2,3,4,5] or changeImmig in [1,2,3,4,5] or changeCrime in [1,2,3,4,5]

GRID-CHEC

K

W1W2W3W4

Thinking about the changes you just described. Who do you think these are the result of? \*Please tick all that apply for each issue.\*

### **ROWS**

responsibleEcon- Show if changeEconomy in [1,2,3,4,5] The economy \$economy\_text responsibleNHS- Show if changeNHS in [1,2,3,4,5] The NHS \$NHS\_text seponsibleEducation- Show if changeEducation in [1,2,3,4,5] Schools \$education\_text responsibleCostLive- Show if changeCostLive in [1,2,3,4,5] The cost of living \$costlive\_text responsibleImmig- Show if changeImmig in [1,2,3,4,5] Immigration \$immig\_text responsibleCrime- Show if changeCrime in [1,2,3,4,5] Crime \$crime\_text

### **COLUMNS**

Conservatives in UK Government

Liberal Democrats in UK government

The last Labour UK government

The Scottish government

Show if country==2

The Welsh government

Show if country==3

None of these

Exclude other punches

# responsibleGrid W20

re	espo	onsibleGrid- Show if changeEconomy in [	<b>1,2,3,4,5</b> ] GRID- CHEC K W20W21
		ng about the changes you just described. Who do you apply for each issue.*	u think these are the result of? *Please ti
ROV	VS		
	spor 20W	sibleEcon- Show if changeEconomy in [1,2,3,4,5]	The economy \$economy_text
re	spor	nsibleNHS- Show if changeNHS in [1,2,3,4,5] W20	The NHS \$NHS_text
COL	UMN	IS	
1		The UK Government	
2		The European Union	
3		The coronavirus crisis	
4		The Scottish government	Show if country==2
5		The Welsh government	Show if country==3
6		British businesses	
11		Brexit W21	
7		Other	
0		None of these	
99		Don't know	Exclude other punches

# responsible Grid Corona

# responsibleGridCorona if changeCorona in [1,2,3,4,5] and getsNewPlayground==1

GRID-CHEC K

W20W21

Thinking about the changes you just described for the coronavirus crisis. Who do you think these are the result of? \*Please tick all that apply.\*

ROW re:		nsibleCorona if changeCorona in [1,2,3,4,5]	The coronavirus crisis \$corona_text
COLI	JMN	NS	
1		The UK Government	
2		The European Union	
4		The Scottish government	Show if country==2
5		The Welsh government	Show if country==3
6		Expert advisors	
7		The British public	
8		The NHS	
19		Other	
11		Brexit	
12		Scientists/vaccine manufacturers	
0		None of these	
99 99		Don't know	

# changelssueLab1

# changelssueLab1

W1W2W3W4W10W11W12W W17W18W2

GRID 14 0W21W26

If there were a \*Labour\* UK government today, do you think that each of the following would be getting better, getting worse or staying about the same?

roworder randomize

ei iaiiuo

**ROWS** 

changeEconomyLab The economy

changeNHSLab The NHS

changeEducationLab Schools W1W2W3W4W7W10W12W18

### **COLUMNS**

o Getting a lot worse

<sup>2</sup> O Getting a little worse

<sup>3</sup> O Staying about the same

O Getting a little better

<sup>5</sup> O Getting a lot better

99 O Don't know

163

# changeIssueLab2

# changelssueLab2

W1W2W3W4W7W GRID 10W26

If there were a \*Labour\* UK government today, do you think that each of the following would be getting higher, getting lower or staying about the same?

roworder randomize

**ROWS** 

changeCostLiveLab The cost of living

changeImmigLab The level of immigration

changeCrimeLab The level of crime

### **COLUMNS**

o Getting a lot lower

<sup>2</sup> O Getting a little lower

<sup>3</sup> O Staying about the same

<sup>4</sup> ○ Getting a little higher

<sup>5</sup> ○ Getting a lot higher

99 O Don't know

# econImpactPlacement

# econImpactPlacement

**PLACEMENT** 

W23W25

How much impact do you think each of the following are having on Britain's economy?

ROWS

brexitEconImpact Brexit

ukraineEconImpact Invasion of Ukraine

pandemicEconImpact COVID pandemic

globalEconomyEconImpact Global economy

ukGovtEconImpact UK government

### **COLUMNS**

o 0 - Large negative impact

o 100- Large positive impact

99999 o Don't know

# Module: euroVote

### euroTurnoutRetro

# euroTurnoutRetro if youngPerson!=1

SINGLE CHOICE

W2 W16

A lot of people didn't manage to vote in the European Elections on the 22<sup>nd</sup> May. How about you? Did you manage to vote in the European Elections? (W2)

A lot of people didn't manage to vote in the European Elections on the 23rd May. <br/> How about you? Did you manage to vote in the European Elections? (W16)

- <sup>1</sup> o Yes, I voted
- ° O No, I did not vote
- 99 O Don't know

# euroElectionVoteYoung

# euro Election Vote Young if young Person == 1 Which party would you have voted for in the European Elections if you had been old enough to vote? "O O I would not have voted "O Conservative "O Labour "O Liberal Democrat "O Scottish National Party (SNP) "O Plaid Cymru "O United Kingdom Independence Party (UKIP)

99999 O Don't know

o Green Party

British National Party (BNP)

Other (open [euroElectionVoteYoungOth])

# euroTurnout

euroTurnout

SINGLE CHOICE W1

Many people don't vote in elections these days. \$euroturnoutQtext

- o Very likely that I \$turnoutWillWould vote
- <sup>4</sup> o Fairly likely
- <sup>3</sup> O Neither likely nor unlikely
- <sup>2</sup> O Fairly unlikely
- O Very unlikely that I \$turnoutWillWould vote
- 99 O Don't know

# euroElectionVote

		lectionVote oteText	SINGLE CHOICE	W1
ÇC0				
0	0	I \$turnoutWillWould not vote		
1	0	Conservative		
2	0	Labour		
3	0	Liberal Democrat		
4	0	Scottish National Party (SNP)		Show if country==2
5	0	Plaid Cymru		Show if country==3
6	0	United Kingdom Independence Party (UKIP)		
7	0	Green Party		
8	0	British National Party (BNP)		
9	0	Other (open [euroElectionVoteOth])		
9999	0	Don't know		

# euroElectionVote (retrospective)

9999 o Don't know

		, , ,		
		lectionVote (retrospective) party did you vote for in the European Elections?	SINGLE CHOICE	W2W16
VVI	IICII	party and you vote for in the European Elections:		
1	0	Conservative		
2	0	Labour		
3	0	Liberal Democrat		
4	0	Scottish National Party (SNP)		Show if country==2
5	0	Plaid Cymru		Show if country==3
6	0	United Kingdom Independence Party (UKIP)		
7	0	Green Party		
8	0	British National Party (BNP)		
11	0	Change UK – The Independent Group (W16)		
12	0	Brexit Party/Reform UK (W16)		
9	0	Other (open [euroElectionVoteOth])		

# euroElectionVoteNonVoter if euroTurnoutRetro==0

SINGLE CHOICE

W16

If you had voted in the European Parliament elections, which party would you probably have voted for?

- o Conservative
- <sup>2</sup> O Labour
- <sup>3</sup> O Liberal Democrat
- O Scottish National Party (SNP)

Show if country==2

5 o Plaid Cymru

Show if country==3

- O United Kingdom Independence Party (UKIP)
- O Green Party
- o Change UK The Independent Group
- <sup>12</sup> O Brexit Party/Reform UK
- 9999 o Don't know

### euVoteReasons if euroTurnoutRetro= =1

grid-open W16

What was the main reason you voted for this party?

- <sup>1</sup> o (open [\_text])
- <sup>2</sup> o None
- <sup>3</sup> O Don't know

# euNonVoteReasons if euroTurnoutRetro= =0

grid-open

W16

What was the main reason why you didn't vote in the European Parliament elections?

- o (open [\_text])
- <sup>2</sup> o None
- <sup>3</sup> O Don't know

### localTurnoutRetro

### localTurnoutRetro

W8W12W14 W16W21W23

SINGLE CHOICE

W2 W25W26

What about the local elections on the same day? Did you manage to vote in your local election? W2

Many areas of England held local elections on May 5th. Did you vote in your local election? W8

Many areas of Britain held local and/or Mayoral elections on May 4th. Did you vote in your local or Mayoral election? W12

Many areas of England held local elections on May 3rd. Did you vote in your local election? W14

Many areas of England held local and/or Mayoral elections on May 2nd. Did you vote in your local election? W16

Many areas of Britain held local and/or mayoral elections on May 4th. We have found that a lot of people \*didn't\* manage to vote. Did you vote in your \*\*local\*\* election? W25

Many areas of Britain held local and/or mayoral elections on May 2nd. We have found that a lot of people \*didn't\* manage to vote. Did you vote in your \*\*local\*\* election? W25

- o Yes, I voted
- O No, I did not vote
- O There wasn't a local election in my area
- 9999 O Don't know

mayorTurnout if oslaua in [108, 184, 185, 186, 187, 188, 34, 35, 36, 37, 38, 39, 40, 41, 42, 43,44, 45, 46, 47, 48, 78,70, 71, 72, 73, 74,58, 59, 60, 61, 62, 63, 64,96, 97, 99,65, 66, 67, 68, 69,97,50,45,55,39]

W21 SINGLE CHOICE W26

Talking to people about the Mayoral Election on the 6th May, we have found that a lot of people \*didn't\* manage to vote. Did you vote in the Mayoral Election in your area? W21

Talking to people about the Mayoral Election on the 2nd May, we have found that a lot of people \*didn't\* manage to vote. Did you vote in the Mayoral Election in your area? W26

- o Yes, voted
- <sup>o</sup> O No, did not vote
- There wasn't a Mayoral Election in my area
- 9999 O Don't know

### localTurnout

localTurnout SINGLE CHOICE W7

How likely is it that you will vote in the local elections on May 5th?

- o Very likely that I will vote
- <sup>⁴</sup> o Fairly likely
- <sup>3</sup> o Neither likely nor unlikely
- <sup>2</sup> O Fairly unlikely
- <sup>1</sup> O Very unlikely that I will vote
- 99 O Don't know

# localElectionVote

# localElectionVote if localTurnoutRetro==1

SINGLE CHOICE

W6W7W8W14W 16W21W23W25

W2 W26

Which party did you vote for in the local elections?

- o Conservative
- o Labour
- o Liberal Democrat
- Scottish National Party (SNP)

Show if country==2

o Plaid Cymru

Show if country==3

- United Kingdom Independence Party (UKIP)
- Green Party
- British National Party (BNP)
- Other (open [localElectionVoteOth])
- o Reform UK W21W23W25W26
- 99999 O Don't know

# ${\color{red} local Election Vote Scot}$

9999 o Don't know

localElectionVoteScot if localTurnoutRetro==1 and country==2  Which party did you vote for in the local elections?  RANKED CHOICE  W23							
loc	alEle	ectionScotRank1					
loc	alEle	ectionScotRank					
loc	alEle	ectionScotRank3					
loc	alEle	ectionScotRank4					
loc	alEle	ectionScotRank5					
loc	alEle	ectionScotRank6					
loc	alEle	ectionScotRank7					
1	0	Conservative					
2	0	Labour					
3	0	Liberal Democrat					
4	0	Scottish National Party (SNP)					
7	0	Green Party					
12	0	Reform UK					
9	0	Other (open [localElectionVoteOth])					

# bedfordMayor if localTurnoutRetro==1 and oslaua in [110]

grid W16

Which candidates did you choose for your first and second preference in the Bedford Mayoral Election?

### bedfordFirstChoice

### bedfordSecondChoice

bearoraseconachoice	
0	O Did not choose a candidate
1	Giovanni Carafano (Conservative)
2	O Jenni Jackson (Labour)
3	O Dave Hodgson (Liberal Democrat)
6	Adrian Haynes (UKIP)
7	Adrian Spurrell (Green Party)
9999	O Don't Know

# bedfordMayor if mayorTurnout==1 and oslaua in [110]

grid W25

Which candidate did you vote for in the Bedford Mayoral Election?

- 0 O Did not choose a candidate
- Tom Wootton (Conservative)
- Saqhib Ali (Labour)
- <sup>3</sup> O Dave Hodgson (Liberal Democrat)
- Adrian Spurrell (Green Party)
- 8 O Alberto Thomas (Heritage Party)
- 9999 O Don't Know

# leicesterMayor if mayorTurnout==1 and oslaua in [89]

grid W25

Which candidate did you vote for in the Leicester Mayoral Election?

- 0 O Did not choose a candidate
- Sanjay Modhwadia (Conservative)
- Peter Soulsby (Labour)
- Permit Singh Gill (Liberal Democrat)
- O Mags Lewis (Green Party)
- Steve Score (TUSC)
- <sup>10</sup> O Rita Patel (Independent)
- 9999 O Don't Know

### mansfieldMayor if mayorTurnout==1 and oslaua in [324]

grid W25

Which candidate did you vote for in the Bedford\* Mayoral Election?

- 0 O Did not choose a candidate
- Andre Camilleri (Conservative)
- Andy Abrahams (Labour)
- Mick Barton (Mansfield Independent)
- 8 O Karen Seymour (TUSC)
- <sup>15</sup> O Julie Margaret Tasker-Love-Birks (Independent)
- 9999 O Don't Know

<sup>\*</sup>Question mentioned Bedford in error.

# middlesbroughMayor if mayorTurnout==1 and oslaua in [71]

grid W25

Which candidate did you vote for in the Middlesbrough Mayoral Election?

- 0 O Did not choose a candidate
- John Henry Cooper (Conservative)
- <sup>2</sup> O Chris Cooke (Labour)
- <sup>13</sup> O Andy Preston (Independent)
- <sup>14</sup> O Jon Rathmell (Independent)
- 9999 O Don't Know

### WM\_MayorVI if mayorTurnout==1 and oslaua in [58, 59, 60, 61, 62, 63, 64]

single W26


Which candidate did you vote for in the West Midlands Mayoral Election?

- o Did not choose a candidate
- Andy Street (Conservative)
- Pichard Parker (Labour)
- Sunnt Virk (Liberal Democrat)
- Elaine Williams (Reform UK)
- Siobhan Harper-Nunes (Green Party)
- O Akhmed Yakoob (Independent)
- 9999 O Don't Know

### TV\_MayorVI if mayorTurnout==1 and oslaua in [74, 70, 71, 72, 73]

single W26

Which candidate did you vote for in the Tees Valley Mayoral Election?



### NY\_MayorVI if mayorTurnout==1 and oslaua in [87, 454]

single W26

Which candidate did you vote for in the York and North Yorkshire Mayoral Election?

- o Did not choose a candidate
- Keane Duncan (Conservative)
- David Skaith (Labour)
- <sup>3</sup> Felicity Cunliffe-Lister (Liberal Democrat)
- O Kevin Foster (Green Party)
- 8 O Paul Haslam (Independent)
- <sup>9</sup> O Keith Tordoff (Independent)
- 99 O Don't Know

EM\_MayorVI if mayorTurnout==1 and oslaua in [88, 195, 196, 197, 198, 199, 200, 201, 202, 91, 320, 321, 322, 323, 324, 325, 326]

single W26

Which candidate did you vote for in the East Midlands Mayoral Election?

- <sup>222</sup> O Did not choose a candidate
- O Ben Bradley (Conservative)
- <sup>2</sup> Claire Ward (Labour)
- Helen Tamblyn-Saville (Liberal Democrat)
- Alan Graves (Reform UK)
- Frank Adlington-Stringer (Green Party)
- Matt Relf (Independent)
- 99 O Don't Know

# NE\_MayorVI if mayorTurnout==1 and oslaua in [54, 55, 76, 53, 56, 57, 75]

single W26

Which candidate did you vote for in the North East Mayoral Election?

- o Did not choose a candidate
- Guy Renner-Thompson (Conservative)
- <sup>2</sup> O KimMcGuinness (Labour)
- Aidan King (Liberal Democrat)
- Paul Donaghy (Reform UK)
- O Andrew Gray (Green Party)
- 8 O Jamie Driscoll (Independent)
- 99 O Don't Know

# WY\_MayorVI if mayorTurnout==1 and oslaua in [65, 66, 67, 68, 69]

single W26

Which candidate did you vote for in the West Yorkshire Mayoral Election?

- o Did not choose a candidate
- Arnold Craven (Conservative)
- Tracey Brabin (Labour)
- Stewart Golton (Liberal Democrat)
- Andrew Cooper (Green Party)
- Dob Buxton (Yorkshire Party)
- 99 O Don't Know

# SY\_MayorVI if mayorTurnout==1 and oslaua in [49, 50, 51, 52]

single W26

Which candidate did you vote for in the South Yorkshire Mayoral Election?

- O Did not choose a candidate
- Nick Allen (Conservative)
- <sup>2</sup> Oliver Coppard (Labour)
- Hannah Kitching (Liberal Democrat)
- Douglas Johnson (Green Party)
- David Bettney (Social Democrat Party)
- 99 O Don't Know

# LCR\_MayorVI if mayorTurnout==1 and oslaua in [45, 44, 46, 47, 48, 78]

single W26

Which candidate did you vote for in the Liverpool City Region Mayoral Election?

- <sup>222</sup> O Did not choose a candidate
- Jade Marsden (Conservative)
- Steve Rotheram (Labour)
- Rob McAllister-Bell (Liberal Democrat)
- Tom Crone (Green Party)
- 99 O Don't Know

# GM\_MayorVI if mayorTurnout==1 and oslaua in [36, 39, 43, 34, 35, 38, 37, 41, 40, 42]

single W26

Which candidate did you vote for in the Greater Manchester Mayoral Election?

- <sup>222</sup> O Did not choose a candidate
- Laura Evans (Conservative)
- Andy Burnham (Labour)
- Jake Austin (Liberal Democrat)
- <sup>6</sup> Dan Barker (Reform UK)
- O Hannah Spencer (Green Party)
- 8 O Nick Buckley (Independent)
- 99 O Don't Know

### csplLocals

W25

How fairly do you think the recent local elections in England were conducted?

goodConductLocals		Local elections were conducted fairly   Local elections were conducted unfairly			
1	0	Conducted fairly			
2		2			
3	0	3			
4	0	4			
5	0	Conducted unfairly			
9999	0	Don't know			

### voterIDSupport

W25

single W29

Do you support or oppose requiring people to show photo identification before they can vote?

- Strongly oppose
- o Oppose
- Neither support nor oppose
- <sup>4</sup> Support
- <sup>5</sup> Strongly support
- 99999 o Don't know

### voterIDViews if getsHuddy==1

dyngrid W25

At the next general election, all UK voters will be required to present photo identification at polling stations such as a passport, driving licence, or a free voter authority certificate. How much do you agree or disagree with the following statements about voter identification?

voterIDConfident Voter ID makes me more confident in election

results

voterIDFraud Voter ID prevents fraud

voterIDVote Voter ID makes me less likely to vote

voterIDDifficult Voter ID makes voting more difficult

¹ ○ Strongly disagree

<sup>2</sup> o Disagree

Neither agree nor disagree

<sup>4</sup> O Agree

Strongly agree

9999 o Don't know

### copelandMayor if localTurnoutRetro==1 and oslaua [192]

grid W16

Which candidates did you choose for your first and second preference in the Copeland Mayoral Election?

### $copel and {\sf FirstChoice}$

### copelandSecondChoice

0	O Did not choose a candidate
1	Chris Whiteside (Conservative)
2	Steve Gibbons (Labour)
9	Mike Starkie (Independent)
9999	O Don't Know

# leicesterMayor if localTurnoutRetro==1 and oslaua in [89]

grid W16

Which candidates did you choose for your first and second preference in the Leicester Mayoral Election?

#### leicesterFirstChoice

#### leicesterSecondChoice

0	Did not choose a candidate
1	Sandip Verma (Conservative)
2	Peter Soulsby (Labour)
3	Nigel Porter (Liberal Democrat)
6	Stuart Young (UKIP)
7	Mags Lewis (Green Party)
9	Sanjay Gogia (Independent)
13	Stephen Score (Socialist Alternative)
9999	O Don't Know

# mansfieldMayor if localTurnoutRetro==1 and oslaua in [324]

grid W16

Which candidates did you choose for your first and second preference in the Mansfield Mayoral Election?

#### mansfieldFirstChoice

#### mansfieldSecondChoice

0	Did not choose a candidate
1	George Jabbour (Conservative)
2	Andy Abrahams (Labour)
9	Kate Allsop (Mansfield Independent)
13	Steve Garner (Independent)
14	Phillip Shields (Independent)
9999	O Don't Know

# middlesbroughMayor if localTurnoutRetro==1 and oslaua in [71]

grid W16

Which candidates did you choose for your first and second preference in the Middlesbrough Mayoral Election?

middlesbroughFirstChoice	
middlesbroughSecondChoi ce	
0	Did not choose a candidate
1	○ Ken Hall (Conservative)
2	Mick Thompson (Labour)
9	Peter Longstaff (Independent)
13	Andy Preston (Independent)
9999	O Don't Know

# northOfTyneMayor if localTurnoutRetro==1 and oslaua in [54,55,76]]

grid W16

Which candidates did you choose for your first and second preference in the North of Tyne Mayoral Mayoral Election?

northOfTyneFirstChoice		
northOfTyneSecondChoic e		
0	0	Did not choose a candidate
1	0	Charlie Hoult (Conservative)
2	0	Jamie Driscoll (Labour)
3	0	John Appleby (Liberal Democrats)
6	0	Hugh Jackson (UKIP)
9	0	John McCabe (Independent)
9999	0	Don't Know

mayorTurnout if oslaua in [108, 184, 185, 186, 187, 188, 34, 35, 36, 37, 38, 39, 40, 41, 42, 43,44, 45, 46, 47, 48, 78,70, 71, 72, 73, 74,58, 59, 60, 61, 62, 63, 64,96, 97, 99,65, 66, 67, 68, 69,97,50,45,55,39]

SINGLE CHOICE W21

Talking to people about the Mayoral Election on the 6th May, we have found that a lot of people \*didn't\* manage to vote. Did you vote in the Mayoral Election in your area? W21

- <sup>1</sup> O Yes, voted
- <sup>0</sup> O No, did not vote
- There wasn't a Mayoral Election in my area
- 9999 O Don't know

mayorTurnout if oslaua in [49,50,51,52,8,12,23,25,30,259]

SINGLE CHOICE W23

Talking to people about the Mayoral Election on the 6th May, we have found that a lot of people \*didn't\* manage to vote. Did you vote in the Mayoral Election in your area? W23

- <sup>1</sup> O Yes, voted
- ° O No, did not vote
- There wasn't a Mayoral Election in my area
- 9999 o Don't know

mayorTurnout if oslaua in [110,89,324,71]

SINGLE CHOICE W25

Did you vote in the \*\*mayoral\*\* election in your area?

- o Yes, voted
- ° O No, did not vote
- o There wasn't a Mayoral Election in my area
- 9999 o Don't know

### cambridgeMayor if mayorTurnout==1 and oslaua in [108, 184, 185, 186, 187, 188]

grid W21

Which candidates did you choose for your first and second preference in the Cambridgeshire and Peterborough Mayoral Election?

cambridgeFirstChoice	First choice
cambridgeSecondChoice	Second choice
0	Did not choose a candidate
1	James Palmer (Conservative)
2	Nik Johnson (Labour)
3	Aidan Van de Weyer (Liberal Democrat)
9999	Don't Know

# gmMayor if mayorTurnout==1 and oslaua in [34, 35, 36, 37, 38, 39, 40, 41, 42, 43]

grid W21

Which candidates did you choose for your first and second preference in the Greater Manchester Mayoral Election?

gmFirstChoice		First choice
gmSecondChoice		Second choice
0	0	Did not choose a candidate
1	0	Laura Evans (Conservative)
2	0	Andy Burnham (Labour)
3	0	Simon Lepori (Liberal Democrat)
7	0	Melanie Horrocks (Green Party)
12	0	Nick Buckley (Reform UK)
13	0	Stephen Morris (English Democrats)
14	0	Marcus Farmer (Independent)
15	0	Alex Marvel (Independent)
16	0	David Sutcliffe (Independent)
9999	0	Don't Know

### liverpoolRegionMayor if mayorTurnout==1 and oslaua in [44, 45, 46, 47, 48, 78]

grid W21

Which candidates did you choose for your first and second preference in the Liverpool City Region Mayoral Election?

liverpoolRegionFirstChoic e		First choice
liverpoolRegionSecondCh oice		Second choice
0	0	Did not choose a candidate
1	0	Jade Marsden (Conservative)
2	0	Steve Rotheram (Labour)
3	0	David Newman (Liberal Democrat)
7	0	Gary Cargill (Green Party)
9999	0	Don't Know

### teesRegionMayor if mayorTurnout==1 and oslaua in [70, 71, 72, 73, 74]

grid W21

Which candidates did you choose for your first and second preference in the Tees Valley Mayoral Election?

teesRegionFirstChoice		First choice
teesSecondChoice		Second choice
0	0	Did not choose a candidate
1	0	Ben Houchen (Conservative)
2	0	Jessie Joe Jacobs (Labour)
9999	0	Don't Know

# westMidMayor if mayorTurnout==1 and oslaua in [58, 59, 60, 61, 62, 63, 64]

grid W21

Which candidates did you choose for your first and second preference in the West Midlands Mayoral Election?

westMidFirstChoice		First choice
westMidSecondChoice		Second choice
0	0	Did not choose a candidate
1	0	Andy Street (Conservative)
2	0	Liam Byrne (Labour)
3	0	Jenny Wilkinson Democrat)
7	0	Steve Caudwell (Green Party)
12	0	Pete Durnell (Reform UK)
9999	0	Don't Know

### westEngMayor if mayorTurnout==1 and oslaua in [96, 97, 99]

grid W21

Which candidates did you choose for your first and second preference in the West of England Mayoral Election?

westEngFirstChoice		First choice
westEngSecondChoice		Second choice
0	0	Did not choose a candidate
1	0	Samuel Williams (Conservative)
2	0	Dan Norris (Labour)
3	0	Stephen Williams Democrat)
7	0	Jerome Thomas (Green Party)
9999	0	Don't Know

# westYorkMayor if mayorTurnout==1 and oslaua in [65, 66, 67, 68, 69]

grid W21

Which candidates did you choose for your first and second preference in the West Yorkshire Mayoral Election?

westYorkFirstChoice	First choice	
westYorkSecondChoice	Second choice	
0	O Did not choose a candidate	
1	Matt Robinson (Conservative)	
2	O Tracy Brabin (Labour)	
3	Stewart Golton Democrat)	
7	O Andrew Cooper (Green Party)	
12	O Waj Ali (Reform UK)	
13	O Therese Hirst (English Democrats)	
14	O Bob Buxton (Yorkshire Party)	
9999	O Don't Know	

# bristolMayor if mayorTurnout==1 and oslaua in [97]

grid W21

Which candidates did you choose for your first and second preference in the Bristol Mayoral Election?

bristolFirstChoice		First choice
bristolSecondChoice		Second choice
0	0	Did not choose a candidate
1	0	Alastair Watson (Conservative)
2	0	Marvin Rees (Labour)
3	0	Caroline Gooch Democrat)
7	0	Sandy Hore-Ruthven (Green Party)
12	0	Robert Clarke (Reform UK)
13	0	Tom Baldwin (Trade Unionist and Socialist Coalition)
14	0	Sean Donnelly (Independent)
15	0	John Langley (Independent)
16	0	Oska Shaw (Independent)
9999	0	Don't Know

### doncasterMayor if mayorTurnout==1 and oslaua in [50]

grid W21

Which candidates did you choose for your first and second preference in the Doncaster Mayoral Election?

doncasterFirstChoice		First choice
doncasterSecondChoice		Second choice
0	0	Did not choose a candidate
1	0	James Hart (Conservative)
2	0	Ros Jones (Labour)
7	0	Warren Draper (Green Party)
12	0	Surjit Duhre (Reform UK)
14	0	Andy Budden (Yorkshire Party)
15	0	Joan Briggs (Independent)
16	0	Frank Calladine (Independent)
9999	0	Don't Know

# liverpoolMayor if mayorTurnout==1 and oslaua in [45]

grid W21

Which candidates did you choose for your first and second preference in the Liverpool Mayoral Election?

liverpoolFirstChoice		First choice
liverpoolSecondChoice		Second choice
0	0	Did not choose a candidate
1	0	Katie Burgess (Conservative)
2	0	Joanne Anderson (Labour)
3	0	Richard Kemp (Liberal Democrats)
7	0	Tom Crone (Green Party)
13	0	Roger Bannister (Trade Union and Socialist Coalition)
14	0	Steve Radford (Liberal Party)
15	0	Stephen Yip (Independent)
9999	0	Don't Know

### northOfTyneMayor if mayorTurnout==1 and oslaua in [55]

grid W21

Which candidates did you choose for your first and second preference in the North Tyneside Mayoral Election?

northOfTyneFirstChoice		First choice
northOfTyneSecondChoic e		Second choice
0	0	Did not choose a candidate
1	0	Steve Robinson (Conservative)
2	0	Norma Redfearn (Labour)
3	0	John Appleby (Liberal Democrats)
6	0	Jack Thomson (UKIP)
9999	0	Don't Know

### salfordMayor if mayorTurnout==1 and oslaua in [39]

grid W21

Which candidates did you choose for your first and second preference in the Salford Mayoral Election?

salfordFirstChoice		First choice
salfordSecondChoice		Second choice
0	0	Did not choose a candidate
1	0	Arnie Saunders (Conservative)
2	0	Paul Dennett (Labour)
3	0	Jake Overend (Liberal Democrats)
7	0	Wendy Olsen (Green Party)
13	0	Stephen Ord (Independent)
14	0	Stuart Cremins (Independent)
9999	0	Don't Know

# southYorksMayor if mayorTurnout==1 and oslaua in [49,50,51,52]

grid W23

Which candidates did you choose for your first and second preference in the South Yorkshire Mayoral Election?

southYorksFirstChoice		First choice
southYorksSecondChoice		Second choice
0	0	Did not choose a candidate
1	0	Clive Watkinson (Conservative)
2	0	Oliver Coppard (Labour)
3	0	Joe Otten (Liberal Democrats)
7	0	Bex Whyman (Green Party)
13	0	David Bettney (Social Democratic Party)
14	0	Simon Biltcliffe (Yorkshire Party)
9999	0	Don't Know

### croydonMayor if mayorTurnout==1 and oslaua in

grid W23

Which candidates did you choose for your first and second preference in the Croydon Mayoral Election?

croydonFirstChoice		First choice
croydonSecondChoice		Second choice
0	0	Did not choose a candidate
1	0	Jason Perry (Conservative)
2	0	Val Shawcross (Labour)
3	0	Richard Michael Howard (Liberal Democrats)
7	0	Peter Underwood (Green Party)
13	0	Farah London (Taking the Initiative Party)
14	0	Winston McKenzie (Independent)
15	0	Gavin Palmer (Independent)
16	0	Andrew Pelling (Independent)
9999	0	Don't Know

### hackneyMayor if mayorTurnout==1 and oslaua in [12]

grid W23

Which candidates did you choose for your first and second preference in the Hackney Mayoral Election?

hackneyFirstChoice		First choice
hackneySecondChoice		Second choice
0	0	Did not choose a candidate
1	0	Oliver Hall (Conservative)
2	0	Philip Glanville (Labour)
3	0	Helen Baxter (Liberal Democrats)
7	0	Zoë Garbett (Green Party)
13	0	Gwenton Dennis Sloleyn (People Before Profit)
9999	0	Don't Know

# lewishamMayor if mayorTurnout==1 and oslaua in [23]

grid W23

Which candidates did you choose for your first and second preference in the Lewisham Mayoral Election?

lewishamFirstChoice		First choice
lewishamSecondChoice		Second choice
0	0	Did not choose a candidate
1	0	Caroline Attfield (Conservative)
2	0	Damien Egan (Labour)
3	0	Chris Maines (Liberal Democrats)
7	0	Nick Humberstone (Green Party)
13	0	Andy Beadle (Trade Union and Socialist Coalition)
14	0	Maureen Martin (Christian Peoples Alliance)
15	0	Roger NM Mighton (Independent)
9999	0	Don't Know

# newhamMayor if mayorTurnout==1 and oslaua in [25]

grid W23

Which candidates did you choose for your first and second preference in the Newham Mayoral Election?

newhamFirstChoice		First choice
newhamSecondChoice		Second choice
0	0	Did not choose a candidate
1	0	Attic Rahman (Conservative)
2	0	Rokhsana Fiaz (Labour)
3	0	Saleyha Ahsan (Liberal Democrats)
7	0	Robert Alexander Callender (Green Party)
13	0	Lois Austin (Trade Union and Socialist Coalition)
14	0	Simeon Adewole Ademolake (Christian Peoples Alliance)
15	0	Mehmood Mirza (Independent)
9999	0	Don't Know

# towerHamletsMayor if mayorTurnout==1 and oslaua in [30]

grid W23

Which candidates did you choose for your first and second preference in the Tower Hamlets Mayoral Election?

towerHamletsFirstChoice		First choice
towerHamletsSecondChoi ce		Second choice
0	0	Did not choose a candidate
1	0	Elliott Weaver (Conservative)
2	0	John Biggs (Labour)
3	0	Rabina Khan (Liberal Democrats)
7	0	Andrew Wood (Green Party)
13	0	Hugo Pierre (Trade Union and Socialist Coalition)
14	0	Lutfur Rahman (Aspire)
15	0	Pamela Anne Holmes (Independent))
9999	0	Don't Know

# watfordMayor if mayorTurnout==1 and oslaua in [259]

grid W23

Which candidates did you choose for your first and second preference in the Watford Mayoral Election?

watfordFirstChoice		First choice
watfordSecondChoice		Second choice
0	0	Did not choose a candidate
1	0	Binita Mehta-Parmar (Conservative)
2	0	Asif Khan (Labour)
3	0	Peter Taylor (Liberal Democrats
9999	0	Don't Know

## voteMethodEurope

#### voteMethodEurope if euroTurnoutRetro==1

W2W MULTIPLE CHOICE 16

Thinking back to Election Day on May 22<sup>nd</sup>, which of the following describes how you cast your ballot? \*Tick all that apply.\* (W2)

Thinking back to European Parliament Election Day on May 23rd, which of the following describes how you cast your ballot? \*Tick all that apply.\* (W16)

# Module: Networks

#### discussPol

discussPolDays

SCALE W2W4W5W6 18W27W28

During the last week, roughly on how many days did you talk about politics parties with other people?

- ° 0 − I did not discuss politics last week
- <sup>1</sup> 0 1
- <sup>2</sup> o 2
- <sup>3</sup> 0 3
- 4 0 4
- <sup>5</sup> 0 5
- <sup>6</sup> 0 6
- <sup>7</sup> o 7 I discussed politics every day last week
- 99 O Don't know

#### normPartyVote

SINGLE

W27W28

Which party do you think \*most people you know\* will vote for in the UK General Election on July 4th?

- ° o They will not vote
- <sup>1</sup> O Conservative
- <sup>2</sup> O Labour
- <sup>3</sup> O Liberal Democrat
- Scottish National Party (SNP) if country==2
- Plaid Cymru if country==3
- <sup>12</sup> O Reform UK
- <sup>7</sup> O Green Party
- o An independent candidate [normPartyVoteeInd = opentext]
  - Other [normPartyVoteother = opentext]
- 99 O Don't know

#### discussantNameGenerator

#### discussantNameGenerator

grid-open

W2W4

Can you think of anyone you sometimes talk to about politics? These people might or might not be relatives. \*Provide up to three names starting from the top box. For example, if you only to talk to one person please fill in the top box, if you talk to two people please fill in the top two boxes, if you do not talk to anybody please skip the question.\* (If you prefer, you can provide a nickname or initials)

name1 o Name 1

name2 o Name 2

name3 O Name 3

Note: the text data for names are not included in data releases to preserve anonymity. Instead name1, name2 and name3 are binary variables indicating whether a name was given.

# discussants Relationship

# discussantsRelationship- Show if name1[0] or name2[0] or name3[0]

GRID W2W4W

What is your relationship to each of these people?

#### ROWS

relationshipName1- Show if name1[0] \$name1

relationshipName2- Show if name2[0] \$name2

relationshipName3- Show if name3[0] \$name3

**COLUMNS** 

<sup>1</sup> O Your spouse or partner

o Another relative

<sup>3</sup> O A friend

<sup>⁴</sup> ○ A neighbour or co-worker

<sup>7</sup> o Other

224

# discussantsSameAddress – Show if name1[0] or name2[0] or name3[0]

MULTIPLE CHOICE W2W4W 12

Which, if any, of these people live at the same address as you? \*Please tick all that apply.\*

discussantsSameAddress _1	\$name1	Show if name1[0]
discussantsSameAddress _2	\$name2	Show if name2[0]
discussantsSameAddress _3	\$name3	Show if name3[0]
	None of these people live at the same address as me	Not randomized, exclude other punches
	Don't know	Exclude other punches

## discussantsDays1

#### discussPolDaysD1- Show if name1[0]

SCALE W2W4

On how many days during the last week did you talk about politics and the political parties with \$name1?

Max 7
min 0
dk 9999

#### discussantsDays2

#### discussPolDaysD2- Show if name2[0]

SCALE W2W4

On how many days during the last week did you talk about politics and the political parties with \$name2?

Max 7 min 0 dk 9999

#### discussantsDays3

#### discussPolDaysD3- Show if name3[0]

SCALE W2W4

On how many days during the last week did you talk about politics and the political parties with \$name3?

Max 7 min 0 dk 9999

#### discussantClass

# discussantClass- Show if name1[0] or name2[0] or name3[0]

GRID W2

Do you ever think of each of these people as belonging to any particular class?

#### **ROWS**

discussantClassName1- Show if name1[0] \$name1

discussantClassName2- Show if name2[0] \$name2

discussantClassName3- Show if name3[0] \$name3

#### **COLUMNS**

<sup>1</sup> O Yes, middle class

<sup>2</sup> • Yes, working class

<sup>3</sup> o Yes, other

999 o Don't know

227

# discussant\_Ethnicity

# discussantEthnicity- Show if name1[0] or name2[0] or name3[0]

GRID W

Which of these people do you consider to be part of the same ethnic group as you?

**ROWS** 

discussantEthnicity1- Show if name1[0] \$name1

discussantEthnicity2- Show if name2[0] \$name2

discussantEthnicity3- Show if name3[0] \$name3

#### **COLUMNS**

Same ethnicity

O Different ethnicity

99 O Don't know

## discussantVote

#### discussantVote- Show if name1[0] or name2[0] or name3[0]

GRID W2W4W

Which political party do you think each of these people usually votes for?

ROWS

discussantVoteName1- Show if name1[0] \$name1

discussantVoteName2- Show if name2[0] \$name2

discussantVoteName3- Show if name3[0] \$name3

#### **COLUMNS**

<sup>1</sup> O Labour

<sup>2</sup> o Conservative

<sup>3</sup> O Liberal Democrat

<sup>4</sup> O SNP Show if country==2

<sup>5</sup> ○ Plaid Cymru Show if country==3

6 o Greens

<sup>7</sup> O UKIP

<sup>8</sup> O BNP

<sup>9</sup> O Other

10 O They do not vote

99 O Don't know

## discussant Turnout EU

#### discussantTurnoutEU- Show if name1[0] or name2[0] or name3[0]

GRID

W2 W4

As far as you know, did each of these people vote in the recent European Elections?

#### **ROWS**

discussantturnoutName1- Show if name1[0] \$name1

discussantturnoutName2- Show if name2[0] \$name2

discussantturnoutName3- Show if name3[0] \$name3

- O No, didn't vote
- <sup>1</sup> O Yes, they voted
- 99 O Don't know
- <sup>2</sup> O They were not eligible to vote

#### askVote

# discussantsAskedYouToVote- Show if youngPerson and youngPerson !=1

MULTIPLE W2W1 CHOICE 2

Thinking back to the day of the elections on May 22<sup>nd</sup>, did any of these people ask you to go to vote together? \*Please tick all that apply.\*

askVoteDiscuss1	□ \$name1	Show if name1[0]
askVoteDiscuss2	□ \$name2	Show if name2[0]
askVoteDiscuss3	□ \$name3	Show if name3[0]
askVotePartner	☐ Your partner or spouse	Show if relationshipname1 != 1 and relationshipname2 != 1 and relationshipname3 != 1
askVoteLivingWith	□ Someone else living at the same address as you	
askVoteOther	<ul> <li>Any other person not mentioned above</li> </ul>	
	□ None of these	Exclude other punches
	□ Don't know	Exclude other punches

# discussants Accompanied Vote

# discussantsAccompaniedVote- Show if voteMethodEurope.has\_any ([3,4])

MULTIPLE CHOICE

W2

You said earlier that you went to vote on May 22<sup>nd</sup> with someone else. Who was that?

discussantsAccompaniedVote_1	\$name1	Show if name1[0]
discussantsAccompaniedVote_2	\$name2	Show if name2[0]
discussantsAccompaniedVote_3	\$name3	Show if name3[0]
discussantsAccompaniedVote_4	Your partner or spouse	Show if relationshipname1 != 1 and relationshipname2 != 1 and relationshipname3 != 1
discussantsAccompaniedVote_5	Someone else living at the same address as you	
discussantsAccompaniedVote_6	Any other person not mentioned above and not living at your address	
discussantsAccompaniedVote_no	None of these	Exclude other punches
discussantsAccompaniedVote_dk	Don't know	Exclude other punches

#### discussantApprovalVote

#### discussantApprovalVote- Show if (youngPerson and youngPerson !=1) and (name1[0] or name2[0] or name3[0])

DYNAMIC W2W4W 12

Do you think this person cares whether or not you voted in the European Elections? (W2)

Do you think this person cares whether or not you vote in the General Election on May 7<sup>th</sup>? (W4)

#### **ROWS**

discussantApprovalVoteName1- Show if name1[0] \$name1

discussantApprovalVoteName2- Show if name2[0] \$name2

discussantApprovalVoteName3- Show if name3[0] \$name3

#### **COLUMNS**

<sup>1</sup> o Yes

<sup>2</sup> O No

99 O Don't know

## eesEUGrid- Show if getsPTV==1

GRID W1W2W3W4W6

Some say European unification should be pushed further. Others say it has already gone too far. What is your opinion? And where would you place the following parties on this scale?

roworder randomize

**ROWS** 

eesEUIntegrationSelf Yourself

eesEUIntegrationCon Conservatives

eesEUIntegrationLab Labour

eesEUIntegrationLD Liberal Democrats

eesEUIntegrationUKIP UKIP

eesEUIntegrationGreen Greens W2W3W4W6

eesEUIntegrationSNP- Show if country==2 SNP

eesEUIntegrationPC- Show if country==3 Plaid Cymru

0	0	0	Unification has already gone too far
1	0	1	
2	0	2	
3	0	3	
4	0	4	
5	0	5	
6	0	6	
7	0	7	
8	0	8	
9	0	9	
10	0	10	Unification should be pushed further
99 99	0	Don't know	

#### EUIntegrationGrid

# EUIntegrationGrid-Show if getsPTV==2 and getsEUTT==2

W1\_W4 W6\_W14 W15W16 W17W18W19W21W22W23W24W25W2 6W27W28W29

Some people feel that Britain should do all it can to unite fully with the European Union. Other people feel that Britain should do all it can to protect its independence from the European Union. Where would you place yourself and the political parties on this scale? W1\_W4 W6\_W14

**GRID** 

Some people feel that Britain should do all it can to unite fully with the European Union. Other people feel that Britain should do all it can to protect its independence from the European Union. Where would you place \*\*yourself\*\* on this scale?

W15W16W17W18W19W20W21W22W23W24W25W26W27W28W29

And where would you place the political parties on this scale? W15W16W17W18W19W20W21W22W23W24W25W26W27W28W29

roworder	randomize		
ROWS			
EUIntegrationSelf		Yourself	
EUIntegrationCon		Conservatives	
EUIntegrationLab		Labour	
EUIntegrationLD		Liberal Democrats	
EUIntegrationUKI		UKIP	Not from W19
EUIntegrationGree	en	Greens	Not W1
EUIntegrationSNP	- Show if country==2	SNP	
EUIntegrationPC-	Show if country==3	Plaid Cymru	
EUIntegrationTIG		The Independent Group/Change UK	W15W16
EUIntegrationBrex	kit	Brexit Party/Reform UK	W16W17W18W1 20W21W22W23W W26W27W28W2

COL	UMN	1S	
0	0	0	Unite fully with the European Union
1	0	1	
2	0	2	
3	0	3	
4	0	4	
5	0	5	
6	0	6	
7	0	7	
8	0	8	
9	0	9	
10	0	10	Protect our independence
99 99	0	Don't know	

## selfUSTies\_grid

GRID

W19

Some people think Britain should have much closer economic ties with the United States, while other people think that Britain should protect its independence from the United States? What do you think?

selfUSTie1 Yourself

- ° O Much closer economic ties to the US
- <sup>1</sup> 0 1
- <sup>2</sup> 0 2
- <sup>3</sup> 0 3
- 4 0 4
- <sup>5</sup> 0 5
- 6 0 6
- <sup>7</sup> o 7
- 8 0 8
- 9 0 9
- <sup>10</sup> O 10 Protect our independence from the US
- 999 O Don't know

## selfEUCertainGrid

# SelfEUCertainGrid W1W2W4W6 GRID W7 Now thinking about the scale above, some people feel very certain about their own position on this scale, while others may feel somewhat certain or not at all certain. How certain are you about your position on this scale? ROWS selfEUCertain COLUMNS ONot at all certain Very certain Very certain

# partyEUTTGrid

# partyEUTTGrid W1W2W4W6 GRID W7

And where would you place the political parties on this scale?

**ROWS** 

EUIntegrationTTCon Conservatives

EUIntegrationTTLab Labour

EUIntegrationTTLD Liberal Democrats

EUIntegrationTTUKIP UKIP

EUIntegrationTTGreen Greens W2W4W6W7

EUIntegrationTTTIG Change UK – The Independent Group W15W16

EUIntegrationTTBrexit The Brexit Party/Reform UK W16

- O Unite fully with the European Union
- <sup>1</sup> 0 1
- 2 0 2
- <sup>3</sup> 0 3
- 4 0 4
- <sup>5</sup> 0 5
- <sup>6</sup> 0 6
- <sup>7</sup> o 7
- 8 0 8
- <sup>9</sup> 0 9
- <sup>10</sup> O 10 Protect our independence from the European Union
- 99 O Don't know

# partyEUTTGrid

# partyEUTTGrid2 W15W16W17 GRID W27

And where would you place the party leaders on this scale?

**ROWS** 

EUIntegrationMay Theresa May W15W16

EUIntegrationJohnson Boris Johnson W17W18

EUIntegrationSunak Rishi Sunak W27

EUIntegrationStarmer Keir Starmer W27

EUIntegrationCorbyn Jeremy Corbyn W15W16W17

**COLUMNS** 

o O Unite fully with the European Union

0 1

<sup>2</sup> 0 2

<sup>3</sup> 0 3

4 0 4

<sup>5</sup> 0 5

6 0 6

<sup>7</sup> o 7

8 0 8

<sup>9</sup> o 9

<sup>10</sup> O 10 Protect our independence from the European Union

9 O Don't know

**IrLeader** grid roworder=randomize width=25 W28

And where would you place Rishi Sunak and Keir Starmer on this scale?

	$\overline{}$	1 4		_
к	( )	W	V.	١.

IrSunak Rishi Sunak W28

IrStarmer Keir Starmer W28

- ° o O Unite fully with the European Union
- <sup>1</sup> 0 1
- <sup>2</sup> 0 2
- <sup>3</sup> 0 3
- 4 O 4
- <sup>5</sup> 0 5
- <sup>6</sup> 0 6
- <sup>7</sup> 0 7
- 8 0 8
- <sup>9</sup> o 9
- <sup>10</sup> O 10 Protect our independence from the European Union
- 99 O Don't know

# brexitNextPref

SINGLE

W17W18W19

What do you think Britain should do next about Brexit?

- o Cancel Brexit without a referendum
- O Have a referendum on a deal
- Leave with a deal with no referendum
- Leave with no deal
- Other [brexitPrefOth] [open prompt = "please specify"]
- Don't know

#### cantLiveWithEU

MULTIPLE W17W18W19

And which of these next steps would be completely \*\*unacceptable\*\* to you? \*Tick all that apply\*

- Cancel Brexit without a referendum
- O Have a referendum on a deal
- Leave with a deal with no referendum
- Leave with no deal
- Other [brexitPrefOth] [open prompt = "please specify"]
- Don't know

ptyBrexitPref GRID W17W18

...and what do you think each of the parties would do next if it were up to them?

conBrexitPref Conservatives

labBrexitPref Labour

IdBrexitPref Liberal Democrats

snpBrexitPref if country==2 SNP

pcBrexitPref if country==3 Plaid Cyrmu

greenBrexitPref Greens

brexitBrexitPref Brexit Party/Reform UK

- <sup>1</sup> O Cancel Brexit without a referendum
- <sup>2</sup> O Have a referendum on a deal
- <sup>3</sup> O Leave with a deal with no referendum
- 4 O Leave with no deal
- 99 O Don't know

## certaintyEUTTGrid

## certaintyEUTTGrid

W1W2W4W6W7W8W

**GRID** 

14

And how certain are you of the position of the parties on the scale above?

**ROWS** 

certaintyEUCon Conservatives

certaintyEULab Labour

certaintyEULD Liberal Democrats

certaintyEUUKIP UKIP

certaintyEUGreen Greens W2W4W6

certaintyEUSNP Show if country==2 SNP W7

certaintyEUPC Show if country==3 Plaid Cymru W7W8

W7W8

COLUMNS

<sup>1</sup> O Not at all certain

<sup>2</sup> O Somewhat certain

<sup>3</sup> O Very certain

99 O Don't know

#### coalitionGrid

coalitionGrid		W1W2W3W4W6W
	DYNAMIC GRID	11

Thinking about coalition government (when more than one party forms the government), how much do you agree or disagree with the following statements?

roworder randomize

**ROWS** 

coalition

singlePartyEffective Coalition governments are more effective than single party

governments W17W27

coalitionInTune Coalition governments are more in tune with the public than

governments formed of one party

coalitionDontDeliver Parties cannot deliver on their promises when they govern in

coalition

- O Strongly disagree
- <sup>2</sup> o Disagree
- <sup>3</sup> O Neither agree nor disagree
- <sup>4</sup> o Agree
- <sup>5</sup> Strongly agree
- 99 O Don't know

 immigEcon
 W1W2W3W4
 W8W10W11W13W14W15W16W17W

 SCALE
 W7
 20W21W22W23W24W25W26W27

Do you think immigration is good or bad for Britain's economy?

max 7 (Good for economy)
min 1 (Bad for economy)

dk 9999

immigCultural W8W10W11W13W14W15W16W1

SCALE W1W2W3W4W7 7W20W24W27

And do you think that immigration undermines or enriches Britain's cultural life?

max 7 min 1

dk 9999

#### voteNormsGrid

#### voteNormsGrid

#### W1W2W3W4W6W12W17W 18W26

How much do you agree or disagree with the following statements?

roworder randomize

**ROWS** 

dutyToVote2 It is every citizen's duty to vote in an election

W14W15W17W26W27

socialPressureVote Most people I know usually vote in general elections

DYNAMIC GRID

- O Strongly disagree
- o Disagree
- <sup>3</sup> O Neither agree nor disagree
- <sup>⁴</sup> o Agree
- o Strongly agree

  o Stron
- 99 O Don't know

# inequalityChange

#### inequalityChan ge

SINGLE CHOICE

W2W3W4

Do you think the difference in incomes between rich people and poor people in the UK today is larger, smaller, or about the same as it was 20 years ago?

- <sup>1</sup> O Larger
- <sup>2</sup> o Smaller
- <sup>3</sup> O About the same
- 99 O Don't know

#### changeInequality

SINGLE CHOICE

W21

Do you think that the level of economic inequality in Britain (the gap between rich and poor) is getting higher, lower, or staying about the same?

- O Getting much lower
- <sup>2</sup> O Getting lower
- <sup>3</sup> O Staying about the same
- 6 Getting higher
- <sup>5</sup> Getting much higher
- 99 O Don't know

### inequalityChangeLarger

ine	equ	alityChangeLarger- Show if alityChange==1 you say the difference in incomes is much larger or somewhat lar	SINGLE CHOICE rger?	W2W3W4
2	0	Much larger Somewhat larger		
99	0	Don't know		

## $\underline{inequality} Change Smaller$

1110	.40	lantychangesmaner		
in	equ	ualityChangeSmaller- Show if inequalityChange==2	SINGLE CHOICE	W2W3W4
W	ould	you say the difference in incomes is much smaller or somewhat smaller	aller?	
1	0	Much smaller		
2	0	Somewhat smaller		
99	0	Don't know		

### inequality Good Bad

### inequalityGoodB ad

SINGLE CHOICE

W2W3W4

And do you think this is a good thing, a bad thing, or haven't you thought about it?

- <sup>1</sup> O Good thing
- o Bad thing
- <sup>3</sup> O Haven't thought about it
- 99 O Don't know

socialCare

socialCare

SCALE

W13

Should social care for the elderly be paid from general taxation or from the person's own money (if necessary by selling their home)?

max 5 (Own money)
min 1 (Taxation)
dk\_text Don't know

dk 9999

efficacyGrid

W1W2W3W4W6W7 W10W11W15W16W DYNAMIC GRID W8 17W21W23W25W26

How much do you agree or disagree with the following statements?

roworder randomize

efficacyUnderstand	I have a pretty good understanding of the important political issues facing our country	W9W15W16W17W25W27
antiIntellectual	I'd rather put my trust in the wisdom of ordinary people than the opinions of experts	W7W8W9W10W11W15W16W17W 20W21W23
efficacyTooMuchEffort	It takes too much time and effort to be active in politics and public affairs	W9W15W16W17W25W27
efficacyNotUnderstand	It is often difficult for me to understand what is going on in government and politics	W9W15W16W17W21W23W25
efficacyPolCare	Politicians don't care what people like me think	W9W15W16W17W21W23W25W27
efficacyVoteEffort- Show if youngPerson!=1	Going to vote is a lot of effort	W2W4W6
efficacyVoteEffort	Going to vote is a lot of effort	W11W25
efficacyEnjoyVote- Show if youngPerson!=1	Voting is an enjoyable experience	W2W4W6
efficacyEnjoyVote	Voting is an enjoyable experience	W25
smallPartyWastedVote	People who vote for small parties are throwing away their vote	W4W6W11W17W25W27
smallVoterPref	People should vote for the party they like the most, even if it's not likely to win	W4W6W17W25W27
efficacyNoMatter	It doesn't matter which political party is in power	W4W6W8W9W10W11W15W16W1 7W21W23W25W27
efficacyEU	I have a pretty good understanding of the important issues at stake in the EU referendum	W8

- <sup>1</sup> o Strongly disagree
- <sup>2</sup> o Disagree
- <sup>3</sup> O Neither agree nor disagree
- 4 o Agree
- ⁵ o Strongly agree
- 99 O Don't know

#### redist

redist- Show if getsTT==2 or getsEUTT==1

W1W2W3W4W6 W10W11W12W13W14W15W16W17W18W19W W7 20W21W22W23W24W25W26W27W29

Some people feel that government should make much greater efforts to make people's incomes more equal. Other people feel that government should be much less concerned about how equal people's incomes are. Where would you place yourself and the political parties on this scale?

roworder randomize

**ROWS** 

redistSelf Yourself

GRID

redistCon Conservatives

redistLab Labour

redistLD Liberal Democrats

redistUKIP UKIP Not W19W20W21

W22W23W24W2

5

redistSNP- Show if country==2 SNP

redistPC- Show if country==3 Plaid Cymru

redistGreen Greens W2W3W4W5W6

redistTIG The Independent Group

W15W16

redistBrexit Brexit Party/Reform UK W16W17W18W1

9W20W21W22W 23W24W25W26

W27W29

COL	JMN	1S	
0	0	0	Government should try to make incomes equal
1	0	1	
2	0	2	
3	0	3	
4	0	4	
5	0	5	
6	0	6	
7	0	7	
8	0	8	
9	0	9	
10	0	10	Government should be less concerned about equal incomes
99 99	0	Don't know	

# defenceSpendingType if getsBrandenburg==1

DYNAMIC GRID W25

Britain's military spends money on many different things. Do you think Britain's military should spend more, less, or about the same share of its budget on each of the following?

#### **ROWS**

defenceSpendHire Hiring more soldiers

defenceSpendUpgrade Upgrading equipment to match NATO standards

defenceSpendEquipment Buying new equipment such as tanks, fighter jets and submarines

defenceSpendIntelligence Making better use of satellite and electronic monitoring

defenceSpendUN Deploying troops to UN peacekeeping missions

defenceSpendNATO Joint exercises with NATO allies

defenceSpendParade Military parades

- O Spend much less of its budget
- O Spend a bit less of its budget
- Spend about the same as now
- Spend a bit more of its budget
- <sup>5</sup> Spend much more of its budget
- 99 O Don't know

# environSpendingType if getsBrandenburg==1

DYNAMIC GRID W25

The government spends money on many different things to preserve the environment. Do you think the government should spend more, less or about the same share of its \*environment\* budget on each of the following?

#### **ROWS**

environCountryside Keeping the countryside clean and tidy

environWindFarms Investing in more wind farms

environSolar Investing in solar energy farms

environSpecies Protecting native British species

environCarbon Slowing down carbon emissions

environFlood Investing in flood defences

environForest Protecting Britain's historic forests and woodlands

- O Spend much less of its budget
- <sup>2</sup> O Spend a bit less of its budget
- Spend about the same as now
- Spend a bit more of its budget
- <sup>5</sup> Spend much more of its budget
- 99 O Don't know

# Module: topcuTavitsRedist if getsTT==1 and getsEUTT==2

### selfRedistTTGrid

selfRedistTTGrid	W1W2W4	
	GRID W6	

Some people feel that government should make much greater efforts to make people's incomes more equal. Other people feel that government should be much less concerned about how equal people's incomes are. Where would you place yourself on this scale?

#### **ROWS**

RedistTST1\_1

0 0	0 Government	should try to	make incomes	equal
-----	--------------	---------------	--------------	-------

- 0 1
- <sup>2</sup> 0 2
- <sup>3</sup> 0 3
- 4 0 4
- <sup>5</sup> 0 5
- 6 0 6
- <sup>7</sup> 0 7
- 8 0 8
- 9 0 9
- <sup>10</sup> O 10 Government should be less concerned about equal incomes
- 99 O Don't know

### selfPriorities if getsTT==1]

#### MULTIPLE W17W20W27W28

#### Which of these issues are most important to you? \*Please tick all that apply\*

selfPriorities\_1 The economy

selfPriorities\_2 Brexit

selfPriorities\_3 The NHS

selfPriorities\_4 Immigration

selfPriorities\_5 Crime

selfPriorities\_6 The environment

selfPriorities\_7 None of these

0 oNo

1 oYes

99 O Don't know

#### selfRedistCertainGrid

W1W2W4W6 W7

GRID

Now, thinking about the scale above. Some people feel very certain about their own position on this scale, while others may feel somewhat certain or not at all certain. How certain are you about your position on this scale?

selfRedistCertain

- <sup>3</sup> O Not at all certain
- <sup>2</sup> o Somewhat certain
- <sup>1</sup> O Very certain
- 99 O Don't know

redistGridTT W1W2W4W6
GRID W7

And where would you place the political parties on this scale?

ROWS

redistTTCon Conservatives

redistTTLab Labour

redistTTLD Liberal Democrats

redistTTUKIP UKIP

redistTTGreen Greens W2W4W6

- ° o O Government should try to make incomes equal
- 0 1
- <sup>2</sup> o 2
- <sup>3</sup> 0 3
- 4 0 4
- <sup>5</sup> 0 5
- 6 0 6
- <sup>7</sup> 0 7
- 8 0 8
- 9 0 9
- <sup>10</sup> O 10 Government should be less concerned about equal incomes
- 99 O Don't know

### certainty Redist TTG rid

### certaintyRedistTTGrid

GRID

W1W2W4W6W7

And how certain are you of the position of the parties on the scale above?

**ROWS** 

certaintyRedistCon Conservatives

certaintyRedistLab Labour

certaintyRedistLD Liberal Democrats

certaintyRedistUKIP UKIP

certaintyRedistGreen Greens W2W4W6W7

**COLUMNS** 

o Not at all certain

<sup>2</sup> O Somewhat certain

<sup>3</sup> O Very certain

99 O Don't know

### monarch

mor	narch	DYNGRID W8W	/25
How	much d	do you agree or disagree with the following statement?	
Roword	der	randomize	
ROWS monarch		Britain should continue to have a monarchy	
COLUM	1NS		
1	0	Strongly disagree	
2	0	Disagree	
3	0	Neither agree nor disagree	
4	0	Agree	
5	0	Strongly agree	
9999	0	Don't know	

### euGovtLeaflet

euGovtLeaflet SINGLE CHOICE W7W8

Have you received and read the UK Government's leaflet "Why the Government believes that voting to remain in the European Union is the best decision for the UK"?

- <sup>1</sup> O Yes, I received and read it
- <sup>2</sup> O Yes, I received it but I haven't read it
- No, I haven't received it
- 99 O Don't know

#### handed

handed
SINGLE CHOICE W8
Are you left or right handed?

- <sup>1</sup> O Left handed
- <sup>2</sup> O Right handed
- <sup>3</sup> O Both/neither
- 99 O Don't know

### languageSkills

la	languageSkills SINGLE CHOICE W8						
Do	Do you speak any language other than English to a conversational level? (Scotland and England only)						
1	0	Yes					
0	0	No					
99 99	0	Don't know					

languageSkillsWelsh						
la	ngı	ıageSkillsWelsh	SINGLE CHOICE	W8		
Do	you	speak any language other than English or	Welsh to a conversational level? (Wal	les only)		
1	0	Yes				
0	0	No				
99 99	0	Don't know				

#### euKnow

euKnow DYNAMIC GRID W8W15

For each of the following statements about the EU, could you please tell me whether you think it is true or false. If you don't know, just click don't know and we will skip to the next.

#### **ROWS**

euKnow1 Each EU Member State elects the same number of representatives

to the European Parliament W15W16

euKnow2 Switzerland is a member of the EU W15W16

euKnow3 Croatia is a member of the EU W8

euKnow4 The EU spends more on agriculture than any other policy area W8

euKnow5 The European Court of Human Rights only has jurisdiction over EU

members W15W16

euKnow6 The European Union is made up of 15 member states W15W16

- ¹ o True
- <sup>2</sup> o False
- 99 O Don't know

dealPriorities1W15W16W17WGRID20

How would you rate the importance of these different aspects of a deal to leave the European Union?

**ROWS** randomize

dealPriorityMarketAccess Keeping access to EU markets for British firms

dealPriorityNIUKBorder Keeping an open border between Northern Ireland and the rest of

the UK

dealPriorityNIEireBorder Keeping an open border between Northern Ireland and the country

of Ireland

dealPriorityTradeDeal Allowing Britain to make its own trade deals with other countries

dealPriorityRedTape Not having to follow rules and regulations set by the EU

dealPrioritgImmig Allowing Britain to control immigration from the EU

- <sup>1</sup> O Not important at all
- <sup>2</sup> O Not very important
- <sup>3</sup> O Somewhat important
- <sup>4</sup> O Very important
- <sup>⁵</sup> Extremely important
- 99 O Don't know

### deliversResult

SINGLE CHOICE

W16

How much do you think that the UK government's deal would honour the result of the EU referendum?

- <sup>4</sup> O Completely
- <sup>3</sup> o Mostly
- <sup>2</sup> o Somewhat
- <sup>1</sup> O Not at all
- 99 O Don't know

#### customsUnion

SINGLE CHOICE

W16

Do you support or oppose the UK staying in a customs union with other European countries if the UK leaves the EU?

- <sup>5</sup> Strongly support
- <sup>4</sup> Support
- Neither support nor oppose
- <sup>2</sup> O Oppose
- O Strongly oppose
- 99 O Don't know

customsUnionQuiz if getsNewPlayground==1

DYNAMIC GRID W16

Which of the following statements about a customs union with the EU do you think are true?

ROWS

cuKnow1 No customs duties are paid on goods moving between members of

the customs union

cuKnow2 Being in a customs union requires the free movement of people

between members

cuKnow3 Countries in a customs union charge the same tariff for imported

goods from outside the EU

cuKnow4 Countries in a customs union are heavily restricted in making trade

deals with other countries

#### COLUMNS

<sup>1</sup> O True

<sup>2</sup> o False

99 O Don't know

### leaveImpact

leaveImpact

DYNAMIC GRID

W8 W10W15

How much impact do you think that Britain leaving the EU would have on...

**ROWS** 

leaveImpactSelf You personally

leaveImpactBritain The country as a whole

COLUMNS

<sup>1</sup> O No impact at all

o A small impact

<sup>3</sup> O A moderate impact

o A large impact

<sup>5</sup> O A very large impact

99 O Don't know

274

### livedAbroad

lix	/ed	Abroad	SINGLE CHOICE	W8					
На	Have you ever lived in a country other than the UK?								
1	0	Yes							
0	0	No							
99 99	0	Don't know							

### abroadCountry

abroadCount ry		MULTIPLE CHOICE	W8
Which of these places hav	e you lived	(excluding the UK)? *Tick all that apply*	
abroadCountry 1		Another Ell country	
abroadCountry_1		Another EU country	
abroadCountry_2		A country outside the EU	

### friendsEU

friendsEU			SINGLE CHOICE	W8
Do	Do you have any friends who were born in another EU country?			
1	0	Yes		
0	0	No		
99 99	0	Don't know		

### parentsForeign

parentsForeign SINGLE CHOICE W8			W8		
W	Were either of your parents born outside the United Kingdom?				
1	0	Yes			
0	0	No			
99 99	0	Don't know			

multiple

### euSources

euSources

	Have you heard anything about the <b>EU referendum</b> from any of these during the last <b>seven days?</b> Please tick all that apply.			
roworder	randomize			
ROWS				
euSour	ces_1	Television		
euSour	ces_2	Newspaper (including online)		
euSources_3		Radio		
euSources_4		Internet (not including online newspapers)		
euSour	ces_5	Talking to other people		
COLUMN	S			
1 0	Yes			
0 0	No			
<sup>9999</sup> O	Don't know			

#### locusControl

locusControl DYNAMIC GRID W8

To what extent do you agree or disagree with the following statement?

roworder randomize

ROWS

locus1 Many times I feel that I have little influence over the things that

happen to me.W9

locus2 When I make plans, I am almost certain that I can make them

work.W9

tolUncertain1 I hate not knowing what the future holds

tolUncertain2 I strongly prefer to be certain about the outcome before making a

decision

tolUncertain3 I hate uncertainty

- <sup>1</sup> o Strongly disagree
- o Disagree
- Neither agree nor disagree
- 4 o Agree
- Strongly agree
- 9999 o Don't know

### campaign Info Grid

cam	npaign	InfoGrid	DYNAMIC GRID V	V8
To wh	nat exte	ent do you agree or d	isagree with the following statements?	
roword ROWS	er	randomize		
camp	aigninfo	oLeave	The <b>leave</b> campaign has provided clear information about why we would be better off leaving the European Union.	)
camp	campaigninfoRemain		The <b>remain</b> campaign has provided clear information about why would be better off remaining in the European Union.	ve
COLUM	NS			
1	0	Strongly disagree		
2	0	Disagree		
3	0	Neither agree nor o	disagree	
4	0	Agree		
5	0	Strongly agree		
9999	0	Don't know		

### controllmmig

### controllmmig

W9W10W11W13W14W15W16W

SINGLE CHOICE

W8 17

How much control do you think Britain has over immigration to the UK? W8

After Britain negotiates leaving terms with the EU, how much control do you think Britain will have over immigration to the UK W9

After Britain leaves the EU, how much control do you think Britain will have over immigration to the UK? W15W16W17

- <sup>5</sup> Complete control
- <sup>4</sup> O A lot of control
- <sup>3</sup> O Some control
- o A little control
- <sup>1</sup> O No control at all
- 99 O Don't know

euDominance SINGLE CHOICE W8

If the UK remains in the EU, do you think the EU will have more powers over UK laws, fewer powers, or about the same power as it has now?

- <sup>5</sup> O Many more powers
- <sup>4</sup> o More powers
- O About the same power as now
- o Fewer powers
- <sup>1</sup> O Many fewer powers
- 99 O Don't know

### proConRemain

proConRemain SCALE W8

Has the **remain** campaign focused more on the downsides of leaving the EU or more on the upsides of remaining?

max 7- Upsides of remaining min 1- Downsides of leaving

dk 9999

**STEMS** 

proConRemainW8

### proConLeave

proConLeave SCALE W8

Has the **leave** campaign focused more on the downsides of remaining in the EU or the upsides of leaving?

max 7- Upsides of leaving

min 1- Downsides of remaining

dk 9999

**STEMS** 

proConLeave

### immigContributeTake

SCALE W7W8

Do you think people who come to live in Britain from other EU countries **get more in benefits and services** than they **pay in taxes**?

max 7- Pay more than they get min 1- Get more than they pay

dk 9999

**STEMS** 

immig Contribute Take

### Module: valuesWave1

### nationalIdentities

#### nationalIdentitie

SCALE

W1W2W3W4 W8W9W10W11W12W13W14W15W16W W7 17W20W21W22W23W25W26W27W29

Where would you place yourself on these scales?

7 (Very strongly) max

1 (Not at all) min

dk 9999

**STEMS** 

britishness

scottishness- Show if country==2

welshness- Show if country==3

englishness

europeanness W7W8W9W10W11W12W13W14W15W16W20

W21W22W23W25W26

subnatAttach	DVALCEUE	
	DYNGRID	W19

Please tell us whether the following statements about \$countrytext are true or false.

roworder

randomize

**ROWS** 

subnatAttach1 When someone criticizes \$countrytext, I don't take it as a personal

insult.

subnatAttach2 I'm not very interested in what others think about \$countrytext.

subnatAttach3 When I talk about \$countrytext, I usually say "they" rather than

"we."

subnatAttach4 \$countrytext's successes are my successes.

subnatAttach5 When someone praises \$countrytext, it feels like a personal

compliment.

subnatAttach6 I act like a \$countrydesc person to a great extent.

#### **COLUMNS**

¹ o True

<sup>2</sup> o False

99 O Don't know

ukAttach	DYNGRID	W19
	DINGNID	VV 13

Please tell us whether the following statements about Britain are true or false.

roworder	randomize

ROWS

ukAttach1 When someone criticizes Britain, I don't take it as a personal insult.

ukAttach2 I'm not very interested in what others think about Britain.

ukAttach3 When I talk about Britain, I usually say "they" rather than "we."

ukAttach4 Britain's successes are my successes.

ukAttach5 When someone praises Britain, it feels like a personal compliment.

ukAttach6 I act like a British person to a great extent.

- ¹ o True
- <sup>2</sup> o False
- 99 O Don't know

### morenoScot

### morenoScot if country==2

W19

Which of the following statements best describes how you see yourself?

#### **COLUMNS**

- <sup>1</sup> O Only Scottish
- <sup>2</sup> O More Scottish than British
- o Equally Scottish and British
- O More British than Scottish
- <sup>5</sup> Only British
- 99 O Don't know

morenoWelsh

### morenoWelsh if country==3

W19

Which of the following statements best describes how you see yourself?

- <sup>1</sup> O Only Welsh
- <sup>2</sup> o More Welsh than British
- <sup>3</sup> O Equally Welsh and British
- <sup>4</sup> o More British than Welsh
- o Only British
- 99 O Don't know

### morenoEnglish if country==1

W19

Which of the following statements best describes how you see yourself?

#### **COLUMNS**

- <sup>1</sup> O Only English
- <sup>2</sup> O More English than British
- <sup>3</sup> O Equally English and British
- <sup>4</sup> O More British than English
- 5 Only British
- 99 O Don't know

How patriotic are each of these parties?

conPatriotic Conservatives

labPatriotic Labour

1 Not patriotic at all

2 A little patriotic

3 Fairly patriotic

4 Very patriotic

99 Don't know

### values1

# values1 W1W6W7W10W11W12W13W14W15W16W17W DYNAMIC GRID 20W21W22W23W24W25W26W27W29 W8topup

How much do you agree or disagree with the following statements?

roworder	randomize
ROWS	
lr1	Government should redistribute income from the better off to those who are less well off
lr2	Big business takes advantage of ordinary people
lr3	Ordinary working people do not get their fair share of the nation's wealth
lr4	There is one law for the rich and one for the poor
lr5	Management will always try to get the better of employees if it gets the chance
lr3	Ordinary working people do not get their fair share of the nation's wealth  There is one law for the rich and one for the poor

- <sup>1</sup> o Strongly disagree
- o Disagree
- <sup>3</sup> O Neither agree nor disagree
- <sup>4</sup> o Agree
- o Strongly agree
- 99 O Don't know

## values2

o Agree

Strongly agree

o Don't know

# values2 W8W10W11W12W13W14W15W16W17W DYNAMIC GRID W1W7 20W21W22W23W24W25W26W27W29

How much do you agree or disagree with the following statements?

roworder	randomize			
ROWS				
al1	all Young people today don't have enough respect for traditional British values			
al2	For some crimes, the death penalty is the most appropriate sentence			
al3	Schools should teach children to obey authority			
al4	Censorship of films and magazines is necessary to uphold moral standards			
al5	People who break the law should be given stiffer sentences			
COLUMNS				
1 0	Strongly disagree			
2 0	Disagree			
<sup>3</sup> O	Neither agree nor disagree			
4				

culturewars roworder=randomize

W25W26W27

How much do you agree or disagree with the following statements?

roworder randomize

**ROWS** 

cwLanguage Too many people are easily offended these days over the

dyngrid

language that others use

cwStatues Statues of prominent historical figures <i>should not</i>

be taken down, even if they profited from the slave trade

Workplaces should end mandatory diversity training cwTraining

cwAuthors School and university curriculums should include fewer

white male authors and more female and non-white

authors

cwTrans Transgender women (someone who was biologically male

at birth, but now identifies as a woman) <i>should be

allowed</i> to compete in female-sex sport

BBC children's TV shows <i>should</i> portray more cwParents

families with same-sex parents

- Strongly disagree
- Disagree
- Neither agree nor disagree
- o Agree
- Strongly agree
- Don't know

bhpsIdeology		
bill portacology	DYNAMIC GRID	W20

Which answer comes closest to how you feel about each of the following statements?

roworder randomize

**ROWS** 

privateEnterprise Private enterprise is the best way to solve Britain's economic problems

stateOwnership Major public services and industries ought to be in state ownership

jobForAll It is the government's responsibility to provide a job for everyone who

wants one

#### **COLUMNS**

<sup>1</sup> O Strongly disagree

<sup>2</sup> o Disagree

<sup>3</sup> O Neither agree nor disagree

<sup>4</sup> O Agree

5 O Strongly agree

abortionGrid	DYNAMIC GRID		W16	
Do you personally think it is wrong or not wrong for				
ale attendit all Defeat				

abortionBirthDefect a woman to have an abortion if there is a

strong chance of serious defect in the baby?

abortionLowIncome a woman to have an abortion if the family

has a very low income and cannot afford any

more children?

#### **COLUMNS**

<sup>1</sup> O Not wrong at all

<sup>2</sup> O Wrong only sometimes

<sup>3</sup> O Almost always wrong

<sup>4</sup> o Always wrong

## goneTooFarGrid

## goneTooFarGrid

W10W11W12W13W14W15W

DYNAMIC GRID W1W6 16W17W23W27

Please say whether you think these things have gone too far or have not gone far enough in Britain.

roworder randomize

**ROWS** 

blackEquality Attempts to give equal opportunities to ethnic minorities

femaleEquality Attempts to give equal opportunities to women

gayEquality Attempts to give equal opportunities to gays and lesbians

COLUMNS

O Not gone nearly far enough

<sup>2</sup> O Not gone far enough

<sup>3</sup> O About right

<sup>4</sup> O Gone too far

<sup>5</sup> O Gone much too far

## perceptionsOfPoor

## perceptionsOfPoor

W1W2W3W4 W8W10W11TopupW W7 20

DYNAMIC GRID

How much do you agree or disagree with the following statements?

roworder randomize

**ROWS** 

reasonForUnemployment When someone is unemployed, it's usually through no fault of their own

immigrantsWelfareState Immigrants are a burden on the welfare state W8W20

govtHandouts Too many people these days like to rely on government handouts

polForTheRich Politicians only care about people with money

businessBonus In business, bonuses are a fair way to reward hard work W1W2W3W4

benefitsNotDeserved Many people who get benefits don't really deserve help W20

- O Strongly disagree
- <sup>2</sup> o Disagree
- <sup>3</sup> O Neither agree nor disagree
- ⁴ o Agree
- o Strongly agree
- 99 O Don't know

# leftRight

SCALE 5W7 19W20W21W22W23W25W26W27W28W29

In politics people sometimes talk of left and right. Where would you place yourself on the following scale?

max 10 (right)
min 0 (left)
dk 9999

lr

GRID

W2W3W4 W5W7W8W9W10W11W12W15W16W17W18W 20W21W22W23W25W26W27W28

In politics people sometimes talk of left and right. Where would you place the following parties on this scale?

roworder randomize

**ROWS** 

IrCon- required Conservatives

IrLab- required Labour

IrLD- required Liberal Democrats

IrUKIP- required UKIP

IrSNP- Show if country==2 SNP

IrPC- Show if country==3 Plaid Cymru

Irgreens- required Greens

IrTIG Change UK - The Independent Group W15W16

IrBrexit Brexit Party/Reform UK

W16W17W18W20W21W22W23W25W26W27W28

- ° o 0 Left
- 0 1
- <sup>2</sup> 0 2
- 3 0 3
- 4 0 4
- 5 0 5
- <sup>6</sup> 0 6
- <sup>7</sup> o 7
- 8 0 8
- 9 0 9
- o 10 Right
- 9999 o Don't know

298

# participation

participation W8W18W28W MULTIPLE W5W6 29

During the last 7 days, have you done any of the following? (Choose all that apply)

During the recent election campaign, have you done any of the following? \*Choose all that apply\* W19

#### **ROWS**

participation_1	Done any work on behalf of a political party or action group
participation_2	Given any money to a political party, organization or cause
participation_3	Displayed an election poster
participation_4	Listened to or watched a party election broadcast
participation_5	Read a campaign leaflet/letter, text message or email from a political party
participation_6	Tried to persuade somebody which party they should vote for

- o Yes
- ° 0 No
- 99 O Don't know

## **S1**

S1 MULTIPLE W18

Have you watched more than 15 minutes of television programmes about news, politics or current affairs on the following channels during the last 3 days? \*Tick all that apply\*

#### **ROWS**

- o BBC 1
- o BBC 2
- 3 O ITV
- <sup>⁴</sup> o Channel 4
- <sup>⁵</sup> o Channel 5
- <sup>6</sup> O Sky News
- <sup>7</sup> o BBC News 24
- <sup>8</sup> o None of these
- 99 O Don't know

#### satDem

 w1W2W3W4W6
 w8W9W10W11W13W15W16W17W

 GRID
 w7
 19W20W21W23W27W29

On the whole, how satisfied or dissatisfied are you with the way that democracy works in:

#### **ROWS**

satDemUK The UK as a whole

satDemScot- Show if country==2 Scotland (not W20W27)

satDemWales- Show if country==3 Wales (not W20W27)

satDemEng- Show if country==1 England (not W27)

satDemEU The European Union W1W2W3W4W6W7W8W9W10W11W13

#### **COLUMNS**

<sup>1</sup> o Very dissatisfied

<sup>2</sup> o A little dissatisfied

<sup>3</sup> O Fairly satisfied

<sup>⁴</sup> ○ Very satisfied

## approveEU

approveEU SINGLE CHOICE W2W7 W10

Do you approve or disapprove of the political decisions made by the EU over the past 12 months?

- <sup>1</sup> O Approve
- <sup>2</sup> O Disapprove
- 99 O Don't know

# euFinancialHelp

## euFinancialHe lp

SINGLE CHOICE

W2W7

Do you agree or disagree that in times of crisis, the United Kingdom should give financial help to another EU Member State facing severe economic and financial difficulties?

- o Strongly agree
- ⁴ o Agree
- <sup>3</sup> O Neither nor disagree
- <sup>2</sup> o Disagree
- <sup>1</sup> O Strongly disagree
- 99 O Don't know

# page referendumIntro (W3)

Now we would like to ask you a few questions about the recent referendum in Scotland, where Scotland voted to remain in the United Kingdom.

## scotReferendumTurnout

## scotReferendumTurnout- Show if country==2

W3W15W

SINGLE CHOICE

16

Many people don't vote in elections these days. Did you vote in the referendum on Scottish independence that was held on 18<sup>th</sup> September 2014?

- <sup>1</sup> O Yes, I voted
- <sup>2</sup> O No, I did not vote
- <sup>3</sup> O No, I was not eligible to vote
- 99 O Don't know

303

#### scotReferendumVote

# scotReferendumVote- Show if scotReferendumTurnout==1

SINGLE CHOICE W3W15

And how did you vote in the independence referendum?

- <sup>1</sup> O I voted "Yes" (Scotland should be an independent country)
- <sup>o</sup> O I voted "No" (Scotland should not be an independent country)
- 999 O Don't know

Note: Topup information on Scottish referendum recall turnout and vote is tracked in the variables: scotRefTurnout and scotRefVote

## happyScotIndepResultNo

#### happyScotIndepResultNo

SINGLE CHOICE

W3

How happy or how disappointed are you that Scotland voted to remain part of the United Kingdom?

max 10 (Extremely happy)

min 0 (Extremely disappointed)

## certaintyScotUnion

## certaintyScotUnion

SINGLE CHOICE

W3

Now that Scotland has voted to remain in the Union, how sure are you about what will happen to Scotland?

- ¹ I am very unsure what will happen
- <sup>2</sup> O I am quite unsure what will happen
- <sup>3</sup> O I am quite sure what will happen
- <sup>4</sup> O I am very sure what will happen
- 99 O Don't know

#### scotShareBurden

## scotShareBurden- Show if country==2

W1W2

SINGLE CHOICE

W3

Should the cost of paying the government old age pension to people in Scotland come from the taxes collected across the UK as a whole, or from those collected in Scotland only?

- o Taxes collected across the UK as a whole
- <sup>2</sup> O Taxes collected in Scotland only
- <sup>3</sup> O It depends
- 99 O Don't know

# Module: devoRelevant

## approvalRating

## approvalrating

W9W10W11W15W

W1W2W3W4 16W17W21W26W2

GRID W7 7

Do you approve or disapprove of the job that each of the following are doing?

**ROWS** 

approveUKGovt The UK government

W1W2W3W4W7W9W10W11W14W15W16W17W21W26W27

approveScotGovt The Scottish government ==show if country 2

W1W2W3W4W7W9W10W11W14W15W16W17W21W26W27

approveWelshGovt The Welsh government ==show if country 3

W1W2W3W4W7W9W10W11W14W15W16W17W21W26W27

approveLA Your local council W7W21

approveEU The European Union W9

- O Strongly disapprove
- <sup>2</sup> O Disapprove
- <sup>3</sup> O Neither approve nor disapprove
- <sup>4</sup> Approve
- 5 O Strongly approve

#### scotReferendumOutside

# scotReferendumOutside- Show if country in [1,3]

SINGLE CHOICE W1W2W3

As you may know, a referendum on independence will be held in Scotland on 18<sup>th</sup> September 2014. Do you think that Scotland should become an independent country or remain part of the UK?

- Scotland should become an independent country
- <sup>o</sup> O Scotland should remain part of the UK
- 99 O Don't know

## scotReferendumIntention

#### scotReferendumIntention- Show if country==2

SINGLE CHOICE

W1W2

As you may know, a referendum on independence will be held in Scotland on 18<sup>th</sup> September 2014. Voters will be asked, "Should Scotland be an independent country?" Do you think you will vote "Yes" or "No"?

- o Will vote "Yes"
- o Will vote "No"
- o Will not vote
- 99 O Don't know

#### scotReferendumTurnout

## scotReferendumTurnout- Show if country==2

SINGLE CHOICE

W1W2W3

Many people don't vote in elections these days. How likely is it that you will vote in the referendum on Scottish independence that will be held on 18<sup>th</sup> September 2014?

- <sup>5</sup> O Very likely that I will vote
- <sup>4</sup> O Fairly likely
- Neither likely nor unlikely
- <sup>2</sup> o Fairly unlikely
- O Very unlikely that I will vote
- 99 O Don't know

scotIndPref if country in [1,3]

SINGLE CHOICE

W19

Regardless of whether you would be eligible to vote in a referendum on Scottish independence, would you say you are strongly in favour, somewhat in favour, somewhat against or strongly against Scotland becoming an independent country?

- O Strongly in favour
- <sup>3</sup> O Somewhat in favour
- <sup>2</sup> O Somewhat against
- O Strongly against
- 99 O Don't know

#### scotIndPref if country==2

SINGLE CHOICE

W19

Would you say you are strongly in favour, somewhat in favour, somewhat against or strongly against Scotland becoming an independent country?

- O Strongly in favour
- <sup>3</sup> O Somewhat in favour
- <sup>2</sup> O Somewhat against
- o Strongly against
- 99 O Don't know

## happyScotIndepResult

# happyScotIndepResult- Show if country==2

W1W2W3W1

SCALE

1W21

How happy or how disappointed would you be if the "yes" side won the referendum?

How happy or how disappointed would you be if Scotland left the United Kingdom? W21

max 10 Extremely happy

min 0 Extremely disappointed

dk 9999

# happyScotIndepResult

#### happyScotIndepResult

**SCALE** 

W17

How happy or sad would you be if Scotland left the United Kingdom?

max 10 Extremely happy min 0 Extremely sad

## happyNIIndepResult

## happyNIIndepResult

**SCALE** 

W17

How happy or sad would you be if Northern Ireland left the United Kingdom?

max 10 Extremely happy min 0 Extremely sad

dk 9999

## happyWalesIndepResult

## happyWalesIndepResult

SCALE

W17

How happy or sad would you be if Wales left the United Kingdom?

max 10 Extremely happy min 0 Extremely sad

dk 9999

## happy ScotIndep Result No

## happyScotIndepResultNo- Show if country==2

SCALE

W2

And how happy or how disappointed would you be if the "No" side won the referendum?

Max 10 (Extremely happy)

min 0 (Extremely disappointed)

# scotRefExpectation

# scotRefExpectation- Show if country in [2,3]

**RULE** 

W1W2

How likely is it that Scotland will choose to become an independent country?

Left 0 – Scotland will definitely choose to stay in UK

right 100 – Scotland will definitely choose independence

dk 9999

## scot Ref Expectation Turnout

## scotRefExpectationTurnout- Show if country==2

RULE

W1W2

What proportion of people do you think will vote in the Scottish independence referendum?

Left 0% of people will vote

right 100% of people will vote

#### scotDevoMax

## scotDevoMax- Show if country==2

W1W2W3W4W6W7W2

SINGLE CHOICE

1

If Scotland votes to remain part of the United Kingdom, \*should\* the Scottish Parliament have more powers than it does at present, fewer powers, or should the Parliament's powers stay about the same as they are now. (W1W2)

Should the Scottish Parliament have more powers than it does at present, fewer powers, or should the Parliament's powers stay about the same as they are now. (W3W4W6)

If Scotland remains part of the United Kingdom, \*should\* the Scottish Parliament have more powers than it does at present, fewer powers, or should the Parliament's powers stay about the same as they are now? W21

- <sup>5</sup> It should have many more powers
- <sup>4</sup> O It should have some more powers
- o It should have about the same powers as it does now
- o It should have fewer powers than it does now
- o It should have many fewer powers than it does now
- 99 O Don't know

## expectationDevoScot

## expectationDevoScot- Show if country==2

SINGLE

CHOICE W1W2W3W4W6

And if Scotland votes to remain part of the United Kingdom, do you think that the powers devolved to the Scottish parliament \*will\* change? (W1W2)

And do you think that the powers devolved to the Scottish parliament \*will\* change? (W3W4W6)

- <sup>5</sup> It will get many more powers
- <sup>4</sup> o It will get some more powers
- <sup>3</sup> O It will neither gain nor lose any powers
- <sup>2</sup> O It will lose some powers
- o It will lose many powers
- 99 O Don't know

csplScotRef

## expectGoodConductScotRef – Show if country==2

**SCALE** 

W2

How fairly do you expect the Scottish referendum to be conducted?

Max 5

min

dk 9999

1

## expectation DevoWales

# expectationDevoWales- Show if country==3

SINGLE W1W2W3W4W6W7W10W CHOICE 11

How do you think that the powers devolved to the National Assembly for Wales will change over the next few years?

- <sup>5</sup> O It will get many more powers
- <sup>4</sup> O It will get some more powers
- o It will neither gain nor lose any powers
- <sup>2</sup> O It will lose some powers
- <sup>1</sup> O It will lose many powers
- 99 O Don't know

## fairShareGrid

fairShareGrid GRID W1W2W3W4W6W21

Would you say that each of these nations gets more or less its fair share of UK government spending?

Would you say that each of these gets more or less its fair share of UK government spending? W21

**ROWS** 

engFairShare England

scotFairShare Scotland

walesFairShare Wales

localFairShare My local community W21

regionFairShare if country in

[1,4]

&regionText W21

londonFairShare if profile\_GOR London W21

!=7

- o Much less than its fair share
- <sup>2</sup> O A little less than its fair share
- <sup>3</sup> O More or less its fair share
- <sup>⁴</sup> A little more than its fair share
- Much more than its fair share
- 99 O Don't know

# Module: england if country==1

# scotIndepGoodEng

## scotIndepGoodEng

SINGLE CHOICE

W1W2

In general, how good or bad do you think it would be for England if Scotland became an independent country?

- <sup>5</sup> Very good
- 4 O Good
- <sup>3</sup> O Neither good nor bad
- <sup>2</sup> o Bad
- <sup>1</sup> O Very bad
- 99 O Don't know

# scotIndepGoodEng (post-referendum)

## scotIndepGoodEng

SINGLE CHOICE

W3

In general, how good or bad do you think it would be for England if Scotland became an independent country?

- o Very good
- 4 O Good
- <sup>3</sup> O Neither good nor bad
- <sup>2</sup> o Bad
- <sup>1</sup> O Very bad
- 99 O Don't know

# englandGovern

## englandGovern

SINGLE CHOICE

W1W2W3W4W6W7

Some UK laws only affect England because some policies are decided in Scotland and Wales. How do you think laws that only affect England should be made?

- O By the UK Parliament, with all MPs having a vote
- <sup>2</sup> O By the UK Parliament, but with only English MPs having a vote
- By a new, separate parliament for England, but with England remaining part of the UK
- By a new, separate parliament for England, and with England becoming independent from the rest of the UK
- 99 O Don't know

## scotParties

# scotParties if country==2 GRID W6W15W18

How Scottish do you think that each of the following parties are?

roworder randomize

**ROWS** 

scotCon Scottish Conservatives

scotLab Scottish Labour

scotLD Scottish Liberal Democrats W15W18

scotSNP Scottish National Party (SNP)

scotGrn Scottish Greens

scotBrexit Brexit Party/Reform UK W18

- <sup>1</sup> 0 1 Not at all Scottish
- <sup>2</sup> 0 2
- <sup>3</sup> 0 3
- 4 0 4
- <sup>5</sup> o 5
- <sup>6</sup> 0 6
- <sup>7</sup> 7 Very strongly Scottish
- 99 O Don't know

# Module: scotland if country==2

## devoResponsibleScot

## devoResponsibleScot

W1W2W3W4W6W10W11W

**GRID** 

17

Which institution do you think should make most of the important decisions for Scotland about...

roworder

randomize

**ROWS** 

devoResponsibleScotWelfare Welfare benefits

devoResponsibleScotNHS The NHS

devoResponsibleScotSchools Schools

devoResponsibleScotDefence Defence and foreign affairs

devoResponsibleScotPolice The police

#### **COLUMNS**

o The Scottish Parliament

<sup>2</sup> o The UK Parliament

<sup>3</sup> O Other

# knowDevoResp if country==2

GRID W17

And in which of the following areas do you think the Scottish Parliament is currently responsible for making most of the important decisions? \*Tick all that apply\*

roworder randomize

#### **ROWS**

devoResponsibleScotWelfare Welfare benefits

devoResponsibleScotNHS The NHS

devoResponsibleScotSchools Schools

devoResponsibleScotDefence Defence and foreign affairs

devoResponsibleScotPolice The police

**COLUMNS** 

<sup>1</sup> O

2 0

## effectsIndScot

# effectsIndScot W1W2W3W10W11W15W23 DYNAMIC GRID W25

If Scotland becomes independent, how likely is it that...

ROWS

scotIndepEconomy The general economic situation in Scotland would be worse

scotIndepInequality The gap between rich and poor would become smaller W1W2W3

scotIndepVoice Scotland would have a weaker voice in the world W1W2

cooperateRUKGBP Scotland would keep using the pound W1W2

scotIndepJoinEU Scotland would be able to retain membership of the EU on the

same terms as the UK W1W2W3W10W11W15

scotIndepRejoinEU Scotland would be able to rejoin the EU W23WW25

scotIndepMeBetterOff I personally would be better off

- <sup>1</sup> O Very unlikely
- <sup>2</sup> O Fairly unlikely
- <sup>3</sup> O Neither likely nor unlikely
- <sup>4</sup> Fairly likely
- o Very likely
- 99 O Don't know

## effectsUnionScot2

effectsUnionScot2

DYNAMIC GRID

W3

Now that Scotland has voted to stay in the UK, how likely is it that...

**ROWS** 

scotUnionEconomy The general economic situation in Scotland will be worse

scotUnionInequality The gap between rich and poor will become smaller

scotUnionMeBetterOff I personally will be better off

#### **COLUMNS**

o Very unlikely

<sup>2</sup> O Fairly unlikely

<sup>3</sup> O Neither likely nor unlikely

<sup>⁴</sup> ○ Fairly likely

<sup>5</sup> ○ Very likely

## certaintyScotIndepUnion

GRID W1W2

How sure are you about what would happen to Scotland if it became independent or if it stayed in the United Kingdom?

roworder

randomize

**ROWS** 

certaintyScotIndependence

If Scotland became independent

certaintyScotUnion

If Scotland stayed in the UK

#### **COLUMNS**

I am very unsure what would happen

I am quite unsure what would happen

I am quite sure what would happen

o I am very sure what would happen

99 O Don't know

323

#### scotElectionVoteConst

## scotElectionVoteConst

W1W2W3W4W6W7W8W15W 19W21W29

SINGLE CHOICE

If there was a Scottish Parliament election tomorrow, which party would you vote for to represent your local constituency?

In the Scottish Parliament election, you had two votes and two separate ballot papers. One was for an individual member to represent your constituency. The other was to vote for a party list for your region. <<br/>br/>> Thinking first about your vote for your \*\*constituency MSP\*\*, which party's candidate did you vote for? W21

If there were a Scottish Parliament election tomorrow, which party would you vote for to represent your local constituency? W29

- O Scottish Labour
- <sup>2</sup> o Scottish Conservative
- <sup>3</sup> O Scottish Liberal Democrat
- Scottish National Party (SNP)
- 6 O Scottish Green Party
- O United Kingdom Independence Party (UKIP) W1W2W3W4W6W7W8W15W19
- Other (open [scotElectionVoteConstOth])
- O Brexit Party/Reform UK W19
- o I would not vote
- <sup>o</sup> O I did not use my constituency vote
- 99 O Don't know

#### scotElectionVoteList

# scotElectionVoteList W3W7W8W SINGLE CHOICE 19W21W29

And if there was a Scottish Parliament election tomorrow, which party would you vote for with your regional list vote?

And which party did you vote for with your \*\*regional list\*\* vote? W21

And if there were a Scottish Parliament election tomorrow, which party would you vote for with your regional list vote? W29

- <sup>1</sup> O Scottish Labour
- <sup>2</sup> O Scottish Conservative
- o Scottish Liberal Democrat
- o Scottish National Party (SNP)
- 6 O Scottish Green Party
- <sup>7</sup> O United Kingdom Independence Party (UKIP) W3W7W8W19
- Other (open [scotElectionVoteListOth])
- Description of the property of the property
- <sup>13</sup> O Alba Party W21
- <sup>14</sup> O All for Unity W21
- o I would not vote W3W7W8W19
- ° o I did not use my regional list vote W21
- 99 O Don't know

#### sovereigntyScot if country==2

DYNGRID

W19W29

How much do you agree or disagree with the following statements?

sovereignty1 People in Scotland should have the ultimate right to decide

for themselves how they should be governed.

sovereignty2 Because a majority of people in the UK voted to leave the

EU in the 2016 referendum, people in Scotland should

accept that decision.

- <sup>1</sup> O Strongly disagree
- <sup>2</sup> o Disagree
- O Neither agree nor disagree
- ⁴ o Agree
- <sup>5</sup> O Strongly Agree
- 99 O Don't know

#### referendumContact

#### referendumContact- Show if country==2

MULTIPLE CHOICE

W2W3

Have any of the following contacted you about the Scottish Independence Referendum in the previous four weeks? \*Please tick all that apply.\*

referendumContact_1		The Yes Scotland Campaign
referendumContact_2		The Better Together Campaign
referendumContact_3		Scottish National Party
referendumContact_4		Scottish Labour Party
referendumContact_5		Scottish Liberal Democrats
referendumContact_6		Scottish Conservative Party
referendumContact_7		Scottish Green Party
referendumContact_8		Any other organization campaigning *for* independence
referendumContact_9		Any other organization campaigning *against* independence
referendumContact_none		None of these
referendumContact_dk	П	Don't know

#### referendumSettled

# referendumSettled W4W6W W9W10W11W13W14W15W16W SINGLE CHOICE 7 17W19W21W27W29

Do you think that there should be another independence referendum within the next 10 years?

Do you think that there should be another Scottish independence referendum within the next 10 years? W15W16W17W19W27W29

Do you think that there should be another referendum on Scottish independence within the next 10 years? W21

- o Yes
- o No
- 99 O Don't know

#### scotReferendumIntention

# scotReferendumIntentio

SINGL

CE

CHOI W4W6 W9W10W11W12W13W15W16W17W18W W7 19W20W21W22W23W25W26W27W29

If there was another referendum on Scottish independence, how do you think you would vote?

If there were another referendum on Scottish independence, how do you think you would vote? W17W18W19W20W21W22W23W25W26W27W29

- I would vote "Yes" (leave the UK)
- I would vote "No" (stay in the UK)
- Would not vote
- Don't know

scotWordingBasic if scotWordRand ==1

SINGL

CHOI

CE

Imagine there was a referendum on the following question:<br/><br/>'Should Scotland be an independent country?"<br/>br/>How would you vote in such a referendum?

W21

- o Yes
- No
- Wouldn't vote
- o Don't know

#### scotWordingAgree if scotWordRand ==2

SINGL E

CHOI

CE W21

Imagine there was a referendum on the following question:<br/><br/>"Do you agree that Scotland should be an independent country?"<br/>br/>How would you vote in such a referendum?

- <sup>1</sup> o Yes
- o No
- <sup>2</sup> Wouldn't vote
- 99 O Don't know

# scotWordingRemain if scotWordRand ==3

SINGL

Е

CHOI

CE W21

Imagine there was a referendum on the following question:<br/><br/>'Should Scotland remain in the United Kingdom or leave the United Kingdom?"<br/>
'Y-How would you vote in such a referendum?

- o Remain
- <sup>1</sup> O Leave
- <sup>2</sup> Wouldn't vote
- 99 O Don't know

sSqueeze1 if scotWordingBasic in [2,9999] or scotWordingAgree in [2,9999]

SINGL CHOI

CE W21

You have said you \$scotWord1. If you had to \$scotSq1 either 'No' or 'Yes' which would you go for?

- o Yes
- o No
- Wouldn't vote
- 99 O Don't know

sSqueeze2 if scotWordingRemain in [2,9999]

SINGL CHOI

CE W21

You have said you \$scotWord1. If you had to \$scotSq1 either 'Remain' or 'Leave' which would you go for?

- ° o Remain
- o Leave
- Wouldn't vote
- Don't know

331

scotCertain1 if scotWordingBasic in [1,0] or sSqueeze1 in [1,0] or sSqueeze2 in [1,0]

W21

You have said you \$scotWord1. If you had to \$scotSq1 either 'Remain' or 'Leave' which would you go for?

- <sup>0</sup> O Not certain at all
- <sup>7</sup> O Completely certain
- 99 O Don't know

#### welshReferendumIntention

# welsh Referendum Intention

SINGLE CHOICE

W21W22W23W25W26W27

If there were a referendum on Welsh independence, how do you think you would vote?

- o I would vote "Yes" (leave the UK)
- o I would vote "No" (stay in the UK)
- Would not vote
- 99 O Don't know

#### campaignVision

#### campaignVision if country==2

SINGLE CHOICE

W3

Leaving aside how you voted, how successful would you say that each side was in putting forward a clear vision of the Scotland it wants?

#### **ROWS**

campaignVisionYes Yes Scotland

campaignVisionNo Better Together

#### **COLS**

- O Very successful
- o Fairly successful
- <sup>3</sup> O Neither successful or unsuccessful
- o Fairly unsuccessful
- O Very unsuccessful
- 99 O Don't know

#### campaign Assess Post

#### campaignAssessPost if country==2

SINGLE CHOICE

W3

To what extent do you agree or disagree with the following statements?

**ROWS** 

refFairnessW2 Both sides of the referendum debate have had a fair

chance to present their point of view

otherSideW2 Although I was on one side of the debate, I must admit

that the other side had some strong points

#### COLS

o Strongly agree

<sup>2</sup> o Agree

<sup>3</sup> O Neither agree nor disagree

<sup>4</sup> o Disagree

5 O Strongly disagree

#### blameScotUnion

# blameScotUnion- Show if scotReferendumVote==1

MULTIPLE CHOICE

W3

Which of the following people and parties do you think is to blame for Scotland \*not\* becoming an independent country? \*Tick all that apply\*

 $blameScotUnion\_Cameron \quad \ \, \Box \quad David \ Cameron$ 

blameScotUnion\_con 

— The Conservative Party

blameScotUnion\_lab 

Labour Party

 $\verb|blameScotUnion_clegg| \qquad \qquad \square \quad \verb|Nick Clegg|$ 

blameScotUnion\_libDem 

— The Liberal Democrats

blameScotUnion\_salmond 

Alex Salmond

blameScotUnion\_none 

None of these Exclude other

punches

punches

#### csplScotRef

#### goodConductScotRef

SCALE W3

How fairly do you think the Scottish referendum was conducted?

Max 5 (Independence referendum was conducted unfairly)

min 1 (Independence referendum was conducted fairly)

dk 9999

#### refChoiceSure

# refChoiceCertainty – Show if scotReferendumIntention in [1,111]

SCALE W2

Earlier you said that you would be most likely to vote \$scotrefintention in the upcoming referendum. How certain are you that you will vote that way?

Max 7

min 1

dk 1

# Module: wales if country==3

#### scotIndepGoodWales

#### scotIndepGoodWales

SINGLE CHOICE

W1W2

In general, would it be good or bad for Wales if Scotland became an independent country?

- <sup>5</sup> Very good
- 4 O Good
- <sup>3</sup> O Neither good nor bad
- <sup>2</sup> o Bad
- <sup>1</sup> O Very bad
- 99 O Don't know

scotIndepGoodWales (post-referendum)

#### scotIndepGoodWales

SINGLE CHOICE

**W/3** 

In general, how good or bad do you think it is for Wales that Scotland will remain part of the United Kingdom?

- o Very good
- 4 O Good
- <sup>3</sup> O Neither good nor bad
- <sup>2</sup> o Bad
- <sup>1</sup> O Very bad
- 99 O Don't know

#### devoPrefWales

#### devoPrefWales if country==3

W1W2W3W4W6W7W11W1

SINGLE CHOICE

7

Which of these statements comes closest to your view?

- O There should be no devolved government in Wales
- <sup>2</sup> O The National Assembly for Wales should have fewer powers
- <sup>3</sup> We should leave things as they are now
- <sup>4</sup> O The National Assembly for Wales should have more powers
- 5 O Wales should become independent, separate from the UK
- 99 O Don't know

#### devoPrefWales if country==3

SINGLE CHOICE

W21

Which of these statements comes closest to your view?

- <sup>1</sup> O There should be no devolved government in Wales
- <sup>2</sup> The Senedd should have fewer powers
- <sup>3</sup> O We should leave things as they are now
- o The Senedd should have more powers
- Wales should become independent, separate from the UK
- 99 O Don't know

#### devoPrefWales if country==3

SINGLE CHOICE

W27

Which of these statements comes closest to your view?

- <sup>1</sup> O There should be no devolved government in Wales
- <sup>2</sup> O The Welsh Parliament should have fewer powers
- We should leave things as they are now
- <sup>4</sup> O The Welsh Parliament should have more powers
- Wales should become independent, separate from the UK
- 99 O Don't know

338

#### devoResponsibleWales

#### devoResponsibleWales

**GRID** 

W1W2W3W4W6

Which institution do you think should make most of the important decisions for Wales about...

roworder randomize

**ROWS** 

devoResponsibleWalesWelfare Welfare benefits

devoResponsibleWalesNHS The NHS

devoResponsibleWalesSchools Schools

devoResponsibleWalesDefence Defence and foreign affairs

devoResponsibleWalesPolice The police

devoResponsibleWalesJustice Law and justice

#### **COLUMNS**

<sup>1</sup> O The Welsh Assembly

<sup>2</sup> O The UK Parliament

³ ○ Other

99 O Don't know

#### welshElectionVoteConst

#### welsh Election Vote Const

W1W2W3W4W6W7W8W15W 19W21

In elections to the National Assembly for Wales you have two votes. One is for an individual member of the Assembly – or AM – for your constituency. The second is for a party list for your region. If there were a National Assembly for Wales election tomorrow, which party would you vote for in your constituency?

SINGLE CHOICE

In elections to the Senedd (Welsh Parliament) you have two votes. One is for an individual member of the Senedd – or MS – for your constituency. The second is for a party list for your region. Which party's candidate did you vote for in your \*\*constituency\*\*? W21

- <sup>1</sup> O Labour
- <sup>2</sup> o Conservative
- <sup>3</sup> O Liberal Democrat
- <sup>⁴</sup> o Plaid Cymru
- <sup>6</sup> O Green Party
- O United Kingdom Independence Party (UKIP)
- Other party (open [welshElectionVoteConstOth])
- <sup>12</sup> O Brexit Party/Reform UK (W21)
- <sup>14</sup> O Abolish the Welsh Assembly W21
- o I would not vote
- 99 O Don't know

#### welshElectionVoteNew if country==3

SINGLE CHOICE

W29

If there were a Senedd/Welsh Parliament election tomorrow, which party would you vote for in your constituency?

- <sup>1</sup> O Labour
- <sup>2</sup> o Conservative
- <sup>3</sup> O Liberal Democrat
- <sup>4</sup> o Plaid Cymru
- 6 O Green Party
- o Abolish the Assembly Party
- Other party (open [welshElectionVoteNewOth])
- <sup>12</sup> O Brexit Party/Reform UK (W21)
- <sup>14</sup> O Abolish the Welsh Assembly W21
- o I would not vote
- 99 O Don't know

#### welsh Election Vote List

#### welsh Election Vote List

W1W2W3W7W8W15W 19W21

#### SINGLE CHOICE

Now thinking about the regional or party vote for the National Assembly for Wales, which party list would you vote for?

Now thinking about the regional or party vote for the Senedd (Welsh Parliament), which \*\*party list\*\* did you vote for? W21

- o Labour
- o Conservative
- <sup>3</sup> O Liberal Democrat
- o Plaid Cymru
- 6 O Green Party
- O United Kingdom Independence Party (UKIP)
- Other party (open [welshElectionVoteListOth])
- o Brexit Party/Reform UK (W21)
- o Abolish the Welsh Assembly (W21)
- o I would not vote
- 9999 o Don't know

#### welshParties

# welshParties if country==3 GRID W15W18 How Welsh do you think that each of the following parties are?

roworder randomize

ROWS

welshCon Welsh Conservatives

welshLab Welsh Labour

welshLD Welsh Liberal Democrats

welshPC Plaid Cymru

welshGrn Welsh Greens

welshBrexit Brexit Party/Reform UK W18

- <sup>1</sup> O 1 Not at all Welsh
- 2 0 2
- <sup>3</sup> 0 3
- 4 0 4
- 5 0 5
- 6 0 6
- <sup>7</sup> O 7 Very strongly Welsh
- 99 O Don't know

#### FMorPM if country in [2,3]

**SINGLE** 

W19

Which is more important to you?

#### **COLUMNS**

- O Having the First Minister of \$countrytext come from the political party I prefer
- <sup>2</sup> O Having the Prime Minister of the United Kingdom come from the political party I prefer
- 999 O Don't know

#### nonelecParticipation

#### nonelecParticipation

MULTIPLE CHOICE

W6W26

Thinking now about how active you are in politics and community affairs, during the last 12 months, have you done any of the following?

nonelecParticipation_ 1	Contacted a politician, government or local government official?			
nonelecParticipation_ 2	Signed a petition on the Internet?			
nonelecParticipation_ 3	Signed a petition not on the internet?			
nonelecParticipation_ 4	Done any work on behalf of a political party or action group?			
nonelecParticipation_ 5	Given any money to a political party, organization or cause?			
nonelecParticipation_ 6	Taken part in a public demonstration?			
nonelecParticipation_ 7	Bought – or refused to buy – any products for political or ethical reasons?			
nonelecParticipation_ 8	Gone on strike or taken industrial action?			
0	None of these	Exclude other punches		
nonelecParticipation_ 99	Don't know	Exclude other punches		

#### zeroHourContract

#### zeroHourContract

SINGLE CHOICE

W6 W27

Do you think it should be legal for employers to hire workers on contracts that do not give a guarantee a minimum number of paid hours per week (also known as zero-hours contracts)?

- o Should definitely be illegal
- <sup>2</sup> O Should probably be illegal
- <sup>3</sup> Should probably be legal
- <sup>4</sup> Should definitely be legal
- 99 O Don't know

#### ashcroft

ashcroft SINGLE CHOICE W4W5W12

Thinking specifically about your own PARLIAMENTARY constituency at the next General Election and the candidates who are likely to stand FOR ELECTION TO WESTMINSTER there, which party's candidate do you think you will vote for in your own constituency?

- o I would not vote
- <sup>1</sup> O Conservative
- <sup>2</sup> O Labour
- <sup>3</sup> O Liberal Democrat
- Scottish National Party (SNP)
   Show if country==2
- <sup>5</sup> O Plaid Cymru Show if country==3
- <sup>6</sup> O United Kingdom Independence Party (UKIP)
- <sup>7</sup> O Green Party
- 8 O British National Party (BNP)
- o Other (open [generalElectionVoteOth1])
- 99 O Don't know

#### reaskVote if secondVI ==2

SINGLE CHOICE

W12

Thinking about the next General Election, which party's candidate do you think you will vote for?

- o I would not vote
- <sup>1</sup> o Conservative
- <sup>2</sup> o Labour
- <sup>3</sup> O Liberal Democrat
- Scottish National Party (SNP)
   Show if country==2
- 5 O Plaid Cymru Show if country==3
- <sup>6</sup> O United Kingdom Independence Party (UKIP)
- <sup>7</sup> O Green Party
- Other[generalElectionVoteOth1]{open prompt = "please specify"}
- 99 O Don't know

#### **PLAYGROUND ITEMS**

# Module: embes if minority==1

## embesgrid

embesgrid GRID W4

Please tell me how far you agree or disagree with each of the following statements:

roworder randomize

**ROWS** 

embesExpectationsGap There is often a big gap between what people from my ethnic group expect

out of life and what we actually get.

embesDiscrimination Non-White people don't have the same opportunities and chances in life as

White people, as they are held back by prejudice and discrimination

- O Strongly agree
- ⁴ o Agree
- <sup>3</sup> O Neither agree nor disagree
- <sup>2</sup> o Disagree
- O Strongly disagree
- 99 O Don't know

#### mpLikelyToHelp

#### mpLikelyToHelp

**GRID** 

W4

If you were to write to your MP with a problem, how likely do you think they would be to help:

- Very unlikely
- Fairly unlikely
- Neither likely nor unlikely
- o Fairly likely
- Very likely
- Don't know

#### embeshelp

embeshelp

SINGLE CHOICE

W4

Do you think it would make them more likely to help if they were of the same ethnic minority background as yourself?

- O Yes, this would make them more likely to help
- No, this would not make them more likely to help
- Don't know

## Module: expectationsDevoMax if country==2

#### Page: expPartyInd if condition in [2,3,4,5]

Referendum polling has consistently suggested a "no" vote and so attention has turned to what might happen afterwards. According to political expert \$endorsementExpParty from Oxford University, \$expParty look likely to win the most seats in 2015. The key question is how \$expParty will respond to a no vote. Experienced journalist \$endorsementWillWont reports that \$expParty would then \$willwont transfer substantially more powers to Scotland – the so-called "devo-max" option.

#### expectationManipCheck

#### **expectationManipCheck**

SINGLE CHOICE

W1

If there is a "no" vote in 2014, which of the following do you think is the most likely outcome?

- O A major transfer of powers from Westminster to the Scottish Parliament ("devo-max")
- Some powers will be transferred but well short of "devo-max"
- No change to the relationship between Westminster and the Scottish Parliament
- 99 O Don't know

#### expectationDevoDV

#### expectationDevoDV

SCALE

W1

Now, on a scale from 1 (should definitely stay in the union) to 7 (should definitely become independent), which number best reflects your own position on what Scotland should do?

max 7

min 1

dk 9999

**STEMS** 

pocketBookAccurateDV2

## Module: scotWave2Exp if country==2

Page: dummyScotExp

Page: treatment1 if ScotExp randID==1

One topic of the referendum debate has been whether an independent Scotland would be a member of the European Union. According to Alistair Darling from the 'Better Together 'campaign, Scotland would have to leave the EU, reapply for membership and "negotiate its way back in". But Alex Salmond rejects this claim, saying that "Scotland is already a member of the EU and that would continue".

#### manipCheck1

SINGLE CHOICE

W2

Which of these best describes your own view on what would happen to Scotland if there was a 'Yes' vote?

- <sup>1</sup> O Definitely remain a member of the EU
- <sup>2</sup> O Probably remain a member of the EU
- 3 O Not at all sure
- O Probably not remain a member of the EU
- Definitely not remain a member of the EU
- 99 O Don't know

#### Page: treatment2 if ScotExp\_randID==2

One topic of the referendum debate has been the currency that would be used in an independent Scotland. According to Alistair Darling from the 'Better Together 'campaign, "it is now a simple fact that Scotland cannot keep the pound if we leave the UK". But Alex Salmond describes this as a 'scare tactic', saying that Scotland would continue to use sterling which "is as much Scotland's as the rest of the UK's".

#### manipCheck2

SINGLE CHOICE

W2

Which of these best describes your own view on what \*\*would\*\* happen to Scotland if there was a 'Yes' vote?

- <sup>1</sup> O Definitely continue using the pound
- <sup>2</sup> O Probably continue using the pound
- <sup>3</sup> O Not at all sure
- O Probably not continue using the pound
- Definitely not continue using the pound
- 99 O Don't know

#### Page: treatment3 if ScotExp\_randID==3

One topic of the referendum debate has been whether Scottish households would be better or worse off under independence. According to Alistair Darling from the 'Better Together 'campaign, the security and business opportunities offered by the Union makes Scots more prosperous. But Alex Salmond says that Scotland's finances are "healthier than those of the UK as a whole" and so Scots would be better off under independence.

#### manipCheck3

SINGLE CHOICE

W2

Which of these best describes your own view on what would happen to Scottish households if there was a 'Yes' vote?

- Definitely be better off
- <sup>2</sup> O Probably be better off
- 3 O Not at all sure
- O Probably be worse off
- o Definitely be worse better off
- 99 O Don't know

#### dv1w2Q

dv1w2 SCALE W2

Overall, on a scale from 1 (very unsure) to 7 (very sure), how sure are you about what would happen in Scotland if it became independent?

 Max
 7

 min
 1

 dk
 9999

#### dv2w2Q

dv2w2

Now, on a scale from 1 (should definitely stay in the union) to 7 (should definitely become independent), which number best reflects your own position on what Scotland should do?

 Max
 7

 min
 1

dk 9999

## econ Prosp Grid

#### econProspGrid- Show if getsBrandenburg==1

W10W19W 20W21W23

GRID

W1W2W6

W25W29

How do you think the general economic situation in this country and the financial situation of your household will change over the next 12 months?

roworder randomize

**ROWS** 

econPersonalProsp Financial situation of your household

econGenProsp General economic situation in this country

**COLUMNS** 

Get a lot worse

o Get a little worse

o Stay the same

o Get a little better

o Get a lot better

o Don't know

355

# EconSecurityFuture SINGLE CHOICE

W23W25

Do you think your economic circumstances will be better, worse, or about the same \*in the next 10 years\*?

- <sup>1</sup> O A lot better
- <sup>2</sup> o A little better
- <sup>3</sup> O About the same
- o A little worse
- <sup>5</sup> o A lot worse
- 99 O Don't know

## govt Handling Grid

# govtHandlingGrid- Show if getsOldHandling==1

GRID

W1W2W3W4W7W14 W25W26W27

How well do you think the \*present government\* has handled:

roworder randomize

**ROWS** 

govtHandleCostLive The costs of living W24W25

govtHandleEcon The economy W24W25W26W27

govtHandleImmig Immigration

govtHandleNHS The NHS W24W25W26

govtHandleEduc Schools

govtHandleLevelCrime Crime

govtHandlePollution Air and water pollution W25

- o Very badly
- <sup>2</sup> O Fairly badly
- o Neither well nor badly
- <sup>4</sup> Fairly well
- <sup>5</sup> Very well
- 99 O Don't know

#### labHandlingGrid

# labHandlingGrid- Show if getsOldHandling==1

W1W2W3W4W7W GRID 14W25W26W27

How well do you think \*a Labour government\* would handle:

#### **ROWS**

labHandleCostLive The costs of living

labHandleEcon The economy

labHandleImmig Immigration

labHandleNHS The NHS

labHandleEduc Schools

labHandleLevelCrime Crime

labHandlePollution Air and water pollution W25

- <sup>1</sup> O Very badly
- o Fairly badly
- <sup>3</sup> O Neither well nor badly
- <sup>4</sup> Fairly well
- o Very well
- 99 O Don't know

#### classExperiment if getsBrandenburg==1

Suppose you were asked to choose between two local politicians. \$RV1JohnJane Simmons is a \$RV2Class who has lived in your town for 20 years. \$RV1HeShe \$RV3Educ and is a member of the \$RV4Party. Simmons has worked for the local council for the last three years, and has been endorsed by several local political organizations and newspapers. \$RV1HisHer campaign has focused on the problems facing local schools, in particular a shortage of qualified teachers. \$RV5NigelEmma Allen is a \$RV6Class who grew up in your town. \$RV5HeShe \$RV7Educ and is a member of the \$RV8Party. Allen has worked in local government for the last five years, and is widely respected in the community for \$RV5HisHer volunteer work for several prominent local charities. \$RV5HisHer campaign has stressed the importance of improving local waste management services, like sewers and rubbish collection.

classExpGrid	GRID	W2
If you had to say without knowing more, which of th		

#### **ROWS**

dv1ClassExp- required you would be more likely to vote for?

Dv2ClassExp- required is more left-wing?

Dv3ClassExp- required better understands the problems facing people like you?

Dv4ClassExp- required is more qualified for local office?

- o Allen
- <sup>2</sup> O Simmons
- 99 O Don't know

## Module: finlit if getsNewPlayground==1

### Page: implicit\_page\_finlit1

\*\*The next few questions are about financial capability. We are interested in your response so please just select the answer which you think seems most appropriate. If you are unsure, simply select the 'Don't know 'option.\*\*

finlit1 SINGLE CHOICE W2W4

Suppose you have £100 in a savings account with an interest rate of 2% per year. If you never withdrew any money from this account, how much do you think there would be after 5 years?

- o More than £102
- o Exactly £102
- <sup>3</sup> O Less than £102
- 4 o Don't know
- ⁵ o Prefer not to say

#### finlit2

finlit2

SINGLE CHOICE

W2W4

Suppose inflation is 2% per year and you have put money into a savings account with an interest rate of 1% per year.

Assuming that you buy the same things today and in one year's time, do you think you would be able to buy more with the money in this account in one year than today, less in one year than today, or do you think you would be able to buy exactly the same things in one year as today?

- <sup>1</sup> O More than today
- <sup>2</sup> O Exactly the same as today
- <sup>3</sup> O Less than today
- <sup>⁴</sup> Don't know
- o Prefer not to say

finlit3

finlit3

SINGLE CHOICE

W2W4

Which one of the following do you think is the riskier asset to invest in?

- O An individual share in a company
- <sup>2</sup> O A portfolio of different company shares
- <sup>3</sup> O The risk is the same
- <sup>4</sup> Don't know
- <sup>5</sup> O Prefer not to say

# Module: nationalSecurity if getsNewPlayground==1

# natSecuritySpending

#### natSecuritySpending

W4W7W23

SINGLE CHOICE

W25

Do you think the government should spend more on defence, less on defence or about the same?

- <sup>5</sup> O A lot more
- O Somewhat more
- <sup>3</sup> O About the same
- <sup>2</sup> o Somewhat less
- <sup>1</sup> O A lot less
- 99 O Don't know

362

# nuclearGrid

nuclearGrid GRID W4W7W12W23

How much do you agree or disagree with the following statement?

ROWS

keepNukes Britain should keep its submarines with nuclear weapons

- o Strongly disagree
- o Disagree
- <sup>3</sup> O Neither agree nor disagree
- <sup>4</sup> o Agree
- o Strongly agree

  o Stron
- 99 O Don't know

#### prioritisationGrid

dk

Don't know

#### prioritisationGrid- Show if getsTT==1 W20W **GRID-CHECK** W4 28 Which of these issues do you think are most important to each of the following political parties? \*Please tick all the issues that are important to each party\*. colorder randomize **ROWS** conPriorities Conservatives labPriorities Labour **IdPriorities Liberal Democrats** ukipPriorities UKIP W4 Greens W20 greenPriorities **COLUMNS** econ The economy costLive $\square$ Cost of living nhs NHS immig **Immigration** crime Crime School **Schools** natsec National security The environment W20 enviro None of these Not randomized, exclude other punches none

Not randomized, exclude other punches

# govtNatSecuritySuccess

### govtNatSecuritySuccess

SINGLE CHOICE

W4

How successful do you think the government in Britain is nowadays in dealing with threats to Britain's national security?

- Very successful
- Somewhat successful
- o Neither successful or unsuccessful
- Somewhat unsuccessful
- Very unsuccessful
- o Don't know

# natSecurityGrid

#### natSecurityGrid

**GRID** 

W4W7

W10

Some people feel that, in order to fight terrorism, we have to accept infringements on privacy and civil liberties, others feel that privacy and civil liberties are to be protected at all cost. Where would you place yourself and the political parties on this scale?

roworder randomize

**ROWS** 

natSecurityCon Conservatives

natSecurityLab Labour

natSecurityLD Liberal Democrats

natSecurityUKIP UKIP

natSecurityGrn Greens

natSecuritySelf Yourself

- $^{\circ}$  O Fight terrorism
- ¹ 0 1
- <sup>2</sup> 0 2
- <sup>3</sup> 0 3
- 4 0 4
- <sup>5</sup> 0 5
- <sup>6</sup> 0 6
- <sup>7</sup> o 7
- 8 0 8
- 9 0 9
- <sup>10</sup> o 10 Protect civil liberties
- 9999 o Don't know

# Module: mpattributes

#### mpType

mpType SCALE W4

Now, thinking about your local Westminster MP, we're going to show some things people say about MPs, and we'd like you to place your MP on the scale. If you don't know, please tick not sure. How would rate them on these scales?

#### **SCALE**

mpIndependent (1) Independent-minded | (7) Party loyalist

mpLocalNational (1) Focused on national issues | (7) Focused on the constituency

mpRoots (1) Has roots in the constituency | (7) Is an outsider

#### mpParty

mpParty SINGLE CHOICE W4

What is the party of your MP? If you do not know, please tick don't know.

- <sup>1</sup> o Conservative
- <sup>2</sup> O Labour
- <sup>3</sup> O Liberal Democrat
- Scottish National Party (SNP)
   Show if country==2
- O Plaid Cymru Show if country==3
- O United Kingdom Independence Party (UKIP)
- <sup>7</sup> O Green Party
- 8 O British National Party (BNP)
- Other (open [othMpParty])
- 99 O Don't know

# mpName

mpName OPEN TEXTBOX W4

What is the name of your MP? If you do not know, please tick don't know.

# contactMP

contactMP			SINGLE CHOICE	W4
На	ve y	ou contacted your MP, or not, since the last General Electi	on?	
1	0	Yes		
0	0	No		
99 99	0	Don't know		

# contactMPSubject if contactMP==1

contactMPSubject	OPEN TEXTBOX	W4
What did you last contact them about?		

# contactMPSatisfaction

contactMPSatisfaction	SINGLE CHOICE	W4
Were you satisfied, or not, with their response?		

- <sup>5</sup> o Very satisfied
- <sup>4</sup> o Somewhat satisfied
- <sup>3</sup> O Neither satisfied or dissatisfied
- <sup>2</sup> o Somewhat dissatisfied
- <sup>1</sup> O Very dissatisfied
- 99 O Don't know

#### candidateLive

candidateLive	GRID	W4
		V V —

Thinking about the candidates of the major political parties that are standing in your constituency, do any of them live in the constituency?

roworder randomize

**ROWS** 

conLiveConstituency The Conservative candidate

labLiveConstituency The Labour candidate

IdLiveConstituency The Liberal Democrat candidate

ukipLiveConstituency The UKIP candidate

- ° o No
- <sup>1</sup> o Yes
- 9999 o Don't know

# localismImportance

# localismImportance

SINGLE CHOICE

W4

All other things being equal, how important do you think it is that your MP lives in your constituency?

- ° O Not at all important 0
- <sup>1</sup> 0 1
- 2 0 2
- <sup>3</sup> 0 3
- 4 0 4
- 5 5
- 6 6
- 7 7
- 8 8
- 9 9
- Very important 10
- 99 O Don't know

# Module: miiscales if getsHuddy==1 and MII==1

# handleMII

handleMII

GRID

W4W5W6W7W9W

12

Earlier you said that the single most important issue facing the country was:\$MII\_text How well do you think that each of the parties is able to handle that issue?

roworder

randomize

**ROWS** 

handleMIICon Conservatives

handleMIILab Labour

handleMIILD Liberal Democrats

handleMIIUKIP UKIP

handleMIIGrn Greens

handleMIISNP SNP (Scotland only W9)

handleMIIPC Plaid Cymru (Wales only W9)

- o 0 − Very badly
- 0 1
- 2 0 2
- 3 0 3
- 4 0 4
- <sup>5</sup> o 5
- <sup>6</sup> 0 6
- <sup>7</sup> 0 7
- 8 O 8
- 9 0 9
- <sup>10</sup> 0 10 Very well
- 99999 o Don't know

# Module: media

#### infoSources

#### infoSources

GRID

W4W5W6W7W8W12W13W15W17W18W19W 20W27W28W29

During the last seven days, on average how much time (if any) have you spent per day following news about politics or current affairs from each of these sources?

During the General Election campaign, on average how much time (if any) have you spent per day following news about politics or current affairs from each of these sources? W19

roworder randomize

**ROWS** 

infoSourceTV Television

infoSourcePaper Newspaper (including online)

infoSourceRadio Radio

infoSourceInternet Internet (not including online newspapers)

infoSourcePeople Talking to other people W4W5W6W7W8W13

- O None, no time at all
- o Less than ½ hour
- o ½ hour to 1 hour
- 4 0 1 to 2 hours
- <sup>5</sup> O More than 2 hours
- 9999 o Don't know

#### tvWatch

tvWatch grid-open W4W5W8

What are the most important TV programmes you watch for information about politics and the election? List up to three programmes or click next if there are no programmes you can think of

tv1 O First TV programme

tv2 O Second TV programme

tv3 O Third TV programme

#### radioListen

radioListen grid-open W4W5W8

What are the most important Radio programmes you listen to for information about politics and the election? List up to three programmes or click next if there are no programmes you can think of

radio1 O First radio programme

radio2 O Second radio programme

radio3 O Third radio programme

#### paperRead

paperRead grid-open W4W5W8

What are the most important newspapers (not including online) you read for information about politics and the election? List up to three newspapers or click next if there are no newspapers you can think of.

paper1 O First newspaper

paper2 O Second newspaper

paper3 O Third newspaper

#### internetRead

W4W5W8W2

grid-open

What are the most important Internet sources (including online newspapers) you read for information about politics and the election? List up to three websites or click next if there are no websites you can think of.

What were the most important Internet sources (including online newspapers) you read for information about politics and the election during the last 7 days? \*List up to three websites or click next if there are no websites you can think of.\* W28

internet o First website 1 internet O Second website 2

internet o Third website 3

378

#### twitterUse

twitterUse			SINGLE CHOICE	W4W5W6W12W 18
Do	you	ı use Twitter?		
1	0	Yes		
0	0	No		
99 99	0	Don't know		

#### twitterInfo

twitterInfoW4W5W12WMULTIPLE CHOICE18W28

In the last 4 weeks, have you read news or found information about the upcoming general election or politics more generally that was tweeted by any of the following people or organisations? Tick all that apply

In the last 7 days, have you read news or found information about the upcoming general election or politics more generally that was tweeted by any of the following people or organisations? \*Tick all that apply\* W18W28

#### **OPTIONS**

twitterInfo\_1 O Candidates or parties on Twitter

twitterInfo\_2 O Someone you know personally on Twitter

twitterInfo\_3 O Other people on Twitter e.g. commentators, journalists, activists

#### CODING

- 1 o Yes
- ° o No
- Don't follow politics on Twitter
- 99 O Don't know

# fbUse

fbUse	W4W5W6W12W		
	SINGLE CHOICE	18W28	
Do you use Facebook?			

- 1 o Yes
- ° o No
- 99 O Don't know

#### fbInfo

# **fbInfo**W4W5W12W MULTIPLE CHOICE 18W28

In the last 4 weeks, have you read news or found information about the upcoming general election or politics more generally that was posted on Facebook by any of the following people or organisations? Tick all that apply

In the last 7 days, have you read news or found information about the upcoming general election or politics more generally that was posted on Facebook by any of the following people or organisations? \*Tick all that apply\*

#### **OPTIONS**

fbInfo\_1 O Candidates or parties on Facebook

fbInfo\_2 O Someone you know personally on Facebook

fbInfo\_3 Other people on Facebook e.g. commentators, journalists, activists

#### **CODING**

- 1 o Yes
- ° o No
- Don't follow politics on Facebook
- 99 O Don't know

socMedia MULTIPLE CHOICE W28

Do you use any of the following online platforms?

**OPTIONS** 

socMedia\_1 o YouTube

socMedia\_2 o Instagram

socMedia\_3 o TikTok

socMedia\_111 O Noen of these

**CODING** 

1 o Yes

o No

99 O Don't know

#### socMediaInfo if socMedia.has\_any ([1,2,3

**MULTIPLE CHOICE** 

W28

In the last 7 days, have you read news or found information about the upcoming general election or politics more generally that was posted on any of these platforms by any of the following people or organisations? \*Please tick all that apply\*

#### **OPTIONS**

socMediaInfo\_Youtu O YouTube

be if 1 in socMedia

socMediaInfo\_Insta O Instagram

gram if 2 in socMedia

socMediaInfo\_TikTo O Noen of these

k if 3 in socMedia]

#### **CODING**

- 1 O Candidates or parties
- <sup>2</sup> O Someone you know personally
- Other people e.g. commentators, journalists, activists
- 99 O Don't know

SINGLE CHOICE W19

Do you ever use social media?

1 O Yes

0 No

99
99
O Don't know

polSocMedia if socMediaUse==1

SINGLE CHOICE

W19

During the 2019 General Election campaign, have you posted anything political on your social media?

- <sup>1</sup> o Yes
- o No
- 99 O Don't know

avoidSocMedia if socMediaUse==1

SINGLE CHOICE

W19

Are you ever reluctant to post about politics on social media for fear of a negative response?

- <sup>1</sup> o Yes
- <sup>0</sup> O No
- 99 O Don't know

# harassedSocMedia if socMediaUse==1

SINGLE CHOICE

W19

Have you ever been harassed or intimidated in response to something you have posted on social media?

- <sup>1</sup> o Yes
- ° o No
- 99 O Don't know

harassedReason if harassedSocMedia ==1

MULTIPLE

W19

If so, did you feel targeted because of your... \*Tick any that apply\*

- O Gender
   O Ethnicity
   O Sexuality
- 4 o Class
- ⁵ o Age
- o None of these

# visitPartySite

# visitPartySite SINGLE CHOICE W4W5

Other than on Twitter and Facebook, have you visited the website of a candidate or party in the last 4 weeks?

- 1 o Yes
- 99 O Don't know

partySiteName if visitPartySite==1 or 1 in fbInfo or 1 in twitterInfo

#### 386

partySiteN	am	ne	MULTIPLE	W4W5
Which candida weeks?	ate	or party websites, Facebook page or Twi	tter feed did you visit/read in	n the last 4
partySiteCon	0	Conservative party or candidate		
partySiteLab	0	Labour party or candidate		
partySiteLD	0	Liberal Democrat party or candidate		
partySiteSNP	0	SNP party or candidate	Show if country==2	
partySitePC	0	Plaid Cymru party or candidate	Show if country==3	
partySiteUKIP	0	UKIP party or candidate		
partySiteGrn	0	Green party or candidate		
partySiteOth	0	Another party or candidate		
CODING	•····			
1 o Yes				

#### C

- o No
- 99 O Don't know

# sharedContentOnline

#### sharedContentOnline

W4W5W12

MULTIPLE

W28

During the last 4 weeks have you personally posted or shared any political content online e.g. through Facebook, Twitter, email or instant messaging? \*Tick all that apply\*

sharedContentOnline\_1 O Conservative party or candidate

sharedContentOnline\_2 
O Labour party or candidate

 $shared Content On line\_3 \quad \circ \quad Liberal \ Democrat \ party \ or \\$ 

candidate

sharedContentOnline\_4 
O SNP party or candidate 
Show if country==2

sharedContentOnline 5 o Plaid Cymru party or candidate Show if country==3

#### **CODING**

1 o Yes

° o No

99 O Don't know

#### sharedContentOnline

#### sharedContentOnline

W4W5W12W

MULTIPLE

During the last 4 weeks have you personally posted or shared any political content online e.g. through Facebook, Twitter, email or instant messaging? \*Tick all that apply\*

During the last 7 days have you personally posted or shared any political content online e.g. through Facebook, Twitter, email or instant messaging? \*Tick all that apply\* W18

sharedContentOnline\_1 O On Facebook

sharedContentOnline 2 O On Twitter

sharedContentOnline 3 o Through email

sharedContentOnline 4 o Through instant messaging

sharedContentOnline\_5 o Through another

website/online platform

sharedContentOnline\_6 • Yes, on Youtube

sharedContentOnline\_7 
O Yes, on Instagram

sharedContentOnline\_8 o Yes, on TikTok

CODING

1 o Yes

No

Don't know

coveryourseii	cov	er\	<b>l</b> ou	rse	ľ
---------------	-----	-----	-------------	-----	---

SINGLE

W18W28

Has anything happened in the last few days that has changed your view of any of the main political parties?

#### **CODING**

- 1 o Yes
- <sup>0</sup> O No
- 99 o Don't know

#### WeMissedThis if coverYourself==1

SINGLE

W18W28

And, what was that? (Please write in)

open rows=6 cols=60

#### coverYourselfPost

SINGLE

W19W29

Did anything happen during the election campaign that changed your view of any of the main political parties?

#### **CODING**

- 1 o Yes
- ° o No
- 99 O Don't know

# WeMissedThisPost if coverYourselfPost==1 And, what was that? (Please write in) open rows=6 cols=60

# signedUpParty if visitPartySite==1

# SINGLE CHOICE W4W5 Have you signed up or officially registered online to help a party or candidate in their campaign?

- 1 o Yes
- ° 0 No
- 99 O Don't know

# whichPartySigned if signedUpParty==1

W	hic	hPartySigned		SINGLE CHOICE	W4W5
W	hich	party is that?			
1	0	Conservative			
2	0	Labour			
3	0	Liberal Democrat			
4	0	Scottish National Party (SNP)	Show if country	==2	
5	0	Plaid Cymru	Show if country	==3	
6	0	United Kingdom Independence Party (U	KIP)		
7	0	Green Party			
8	0	British National Party (BNP)			
9	0	Other (open [generalElectionVoteOth1])			
99 99	0	Don't know			

# Module: wrightChoiceExp if country == 3 or ScotExp\_randID in [4,5] or getsNewPlayground==1

HOW DO YOU WANT THE GOVERNMENT TO SPEND YOUR MONEY? The government spends public monies on many things in various areas, such as health, pensions, environment, and employment. In order to make sure that government spending is reasonable and provides value for money to society, it is important to understand how the general public feel about government spending on different areas. To do so, for the next part of the survey you will be presented with a number of different areas of government spending. We will then ask you to choose an area that you believe that the government should spend the \*\*most\*\* in and another area that the government should spend the \*\*least\*\* in.

#### wrightGrid1

wrightGrid1 GRID W2W3

In your opinion, which one of the following areas should the government spend the \*most\* in and which area should the government spend the \*least\* in.

#### **ROWS**

spendMost1- required Should spend the \*\*most\*\* in

spendLeast1- required Should spend the \*\*least\*\* in

- o Infrastructure: Roads and Public Transport
- <sup>2</sup> o Health
- 3 O Social Security
- O Research and Development
- <sup>⁵</sup> O Environmental Policy
- <sup>99</sup> O Don't know

# wrightGrid2

# wrightGrid2 GRID W2W3

In your opinion, which one of the following areas should the government spend the \*most\* in and which area should the government spend the \*least\* in.

#### **ROWS**

spendMost2- required Should spend the \*\*most\*\* in

spendLeast2- required Should spend the \*\*least\*\* in

#### **COLUMNS**

o Social Security

<sup>2</sup> O Research and Development

<sup>3</sup> o Pensions

4 o Defence

<sup>5</sup> O Foreign Aid

99 O Don't know

## wrightGrid3

# wrightGrid3 GRID W2W3

In your opinion, which one of the following areas should the government spend the \*most\* in and which area should the government spend the \*least\* in.

#### **ROWS**

spendMost3- required Should spend the \*\*most\*\* in

spendLeast3- required Should spend the \*\*least\*\* in

#### **COLUMNS**

<sup>1</sup> o Health

<sup>2</sup> o Pensions

 Infrastructure: Roads and Public Transport

- <sup>4</sup> O Environmental Policy
- <sup>⁵</sup> o Defence
- 99 O Don't know

## wrightGrid4

# wrightGrid4 GRID W2W3

In your opinion, which one of the following areas should the government spend the \*most\* in and which area should the government spend the \*least\* in.

#### **ROWS**

spendMost4- required Should spend the \*\*most\*\* in

spendLeast4- required Should spend the \*\*least\*\* in

- <sup>1</sup> o Pensions
- <sup>2</sup> O Environmental Policy
- <sup>3</sup> O Foreign Aid
- <sup>4</sup> O Education
- <sup>5</sup> Research and Development
- 99 O Don't know

# wrightGrid5

# wrightGrid5 GRID W2W3

In your opinion, which one of the following areas should the government spend the \*most\* in and which area should the government spend the \*least\* in.

#### **ROWS**

spendMost5- required Should spend the \*\*most\*\* in

spendLeast5- required Should spend the \*\*least\*\* in

#### **COLUMNS**

<sup>1</sup> O Foreign Aid

 O Infrastructure: Roads and Public Transport

- <sup>3</sup> O Research and Development
- ⁴ o Health
- <sup>⁵</sup> o Education
- 99 O Don't know

# wrightGrid6

#### wrightGrid6 GRID W2W3

In your opinion, which one of the following areas should the government spend the \*most\* in and which area should the government spend the \*least\* in.

#### **ROWS**

spendMost6- required Should spend the \*\*most\*\* in

Should spend the \*\*least\*\* in spendLeast6- required

#### **COLUMNS**

Environmental Policy

o Defence

Education

o Pensions

Social Security

Don't know

# Module: welfareRealityAndPerception if getsHuddy==1

Page welfarelevels if getsHuddy==1

### minIncomeWellOff

**OPEN INTEGER TEXTBOX** 

W1W2W3W4W6

What do you think is the minimum monthly income (after taxes) that a family of two parents with two children require in order to be "well off"? Please give an amount per month:

-7: Don't know

### minIncomeGetBy

OPEN INTEGER TEXTBOX

W1W2W3W4W6

What do you think is the minimum monthly income (after taxes) that a family of two parents with two children require in order to "get by"? Please give an amount per month:

-7: Don't know

#### incomeWelfare

**OPEN INTEGER TEXTBOX** 

W1W2W3W4W6

On average, what do you think is the monthly amount that a family of two parents with two children receive from the government, if both parents are out of work? Please give an amount per month:

-7: Don't know

# welfarePreference

Too low

o Much too low

Don't know

welfarePreference			W2W3W4W6W7W11W14W	
			SINGLE CHOICE	17W27
Do	you	ı think that the amount of mone	y families on welfare re	eceive is too high or too low?
1	0	Much too high		
2	0	Too high		
	Ü	100 mgm		
3	0	About right		

NOTE: waves 2-6 are part of a question ordering experiment. Users should be careful in using this item in those waves.

# Module: cspl if getsHuddy==1

# cspl Conduct Public Officials

## csplConductPublicOfficia ls

SINGLE CHOICE

W2

Overall, how would you rate the standards of conduct of public office holders in the United Kingdom?

- o Very low
- <sup>2</sup> O Quite low
- <sup>3</sup> O Neither high nor low
- <sup>⁴</sup> o Quite High
- 5 o Very high
- 9999 O Don't know

# csplStandards

## csplStandards

DYNAMIC GRID

W2W21W23

How confident do you feel that...

#### ROWS

csplImproveStandar authorities in the United Kingdom are committed to improving standards

ds in public life? W2

csplUncoverWrongs authorities will generally uncover wrongdoing by people in public life?

W2W21W23

csplPunishWrongs when people in public life are caught doing wrong, the authorities will

punish them? W2

#### **COLUMNS**

<sup>1</sup> O Not at all confident

- <sup>2</sup> O Not very confident
- <sup>3</sup> O Fairly confident
- <sup>4</sup> O Very confident
- 99 O Don't know

## csplGeneralElec

## **expectGoodConductGeneral**

W2W11W13W17W SCALE 19W27W29

Thinking of the general election for the Westminster Parliament that will take place in May 2015, how fairly do you expect it to be conducted?

Thinking of the General Election for the Westminster Parliament that will take place on December 12th, how fairly do you expect it to be conducted? W17

Thinking of the general election for the Westminster Parliament that took place on December 12th 2019, how fairly do you think it was conducted? W19

Thinking of the General Election for the Westminster Parliament that will take place on July 4th, how fairly do you expect it to be conducted? W28

Thinking of the general election for the Westminster Parliament that took place on July 4th 2024, how fairly do you think it was conducted? W29

 Max
 5

 min
 1

dk 9999

# Module: pidHuddy

## pidGrid1

pidGrid1- Show if (partyld in [1,2,3,4,5,6,7,8,9] or partyldSqueeze in [1,2,3,4,5,6,7,8,9]) and getsHuddy==1

W9W10W11W13W14W15W16W W1W3W4 17W20W21W22W23W25W26W2 GRID W7 7W29

Earlier you said that you tend to identify as \$party. Thinking about this party, how much do you agree with these statements?

#### **ROWS**

pidWeThey When I speak about this party, I usually say "we" instead of "they".

pidInterestedOthers I am interested in what other people think about this party.

pidCriticiseParty When people criticize this party, it feels like a personal insult.

pidCommonParty I have a lot in common with other supporters of this party.

#### **COLUMNS**

- O Strongly disagree
- <sup>2</sup> o Disagree
- 3 O Agree
- <sup>4</sup> o Strongly agree
- 99 O Don't know

## pidGrid2

## pidGrid2

W9W10W11W13W15W16W 17W20W21W22W23W25W2

GRID W1W3W4W7 6W27W29

And thinking about \$partyPlural, how much do you agree with these statements?

**ROWS** 

pidRuinDay If this party does badly in opinion polls, my day is ruined (not after

W20)

pidConnected When I meet someone who supports this party, I feel connected

with this person

pidMyParty When I speak about this party, I refer to them as "my party" (not

after W20)

pidPraiseGood When people praise this party, it makes me feel good

#### **COLUMNS**

O Strongly disagree

<sup>2</sup> o Disagree

<sup>3</sup> O Agree

O Strongly agree

9999 o Don't know

# pidGrid1b

module pidHuddyb if (((partyld1 in [1,2,3,4,5,12,7,6,9] or partyldSqueeze1 in

# [1,2,3,4,5,12,7,6,9])) and getsHuddy==1 and pidtype==2)

# pidGrid1b GRID W21W22W23W25W26W27W29

Earlier you said that you tend to identify as \$party. Thinking about this party, how much do you agree with these statements?

#### **ROWS**

pidWeTheyb When I speak about this party, I usually say "we" instead of "they".

pidInterestedOthersb I am interested in what other people think about this party.

pidCriticisePartyb When people criticize this party, it feels like a personal insult.

pidCommonPartyb I have a lot in common with other supporters of this party.

#### **COLUMNS**

- O Strongly disagree
- o Disagree
- <sup>3</sup> O Agree
- Strongly agree

9999 O Don't know

407

# pidGrid2b if (partyld1 in [1,2,3,4,5,12,7,6,9] or partyldSqueeze1 in [1,2,3,4,5,12,7,6,9])

pidGrid2b GRID W21W22W23W25W26W27W29

And thinking about \$partyPlural, how much do you agree with these statements?

**ROWS** 

pidConnectedb When I meet someone who supports this party, I feel connected

with this person.

pidPraiseGoodb When people praise this party, it makes me feel good.

**COLUMNS** 

O Strongly disagree

<sup>2</sup> o Disagree

<sup>3</sup> o Agree

O Strongly agree

9999 O Don't know

# Module: HudsonResourceGen if getsHuddy==1

# page hudsonIntro

The following questions are about people you know yourself. These people might be family members, friends or acquaintances, but not people you may only have heard of, or do not know personally. The questions will ask if you currently know someone with a particular skill or occupation and how you would be able to reach that person.

#### resourceAccess1

DYNGRI

D W3W20

Do you personally know anyone who knows a lot about the following things and who you could reach on short notice, say within a week? And how would you reach that person, via the internet (such as email, Twitter, Facebook) or in other ways (such as in person or over the phone)? Please answer all these questions, even if you would not need to get someone to do these kinds of things for you. Do you personally know someone who...?

Do you personally know anyone who knows a lot about the following things and who you could reach on short notice, say within a week? <<br/>br/>>Do you personally know someone who...? \*Tick all that apply\* W20

#### **ROWS**

accessReliableTradesman is a reliable tradesman (e.g. plumber, electrician, car-repairman)

accessFluentSpeaker can speak another language fluently

accessFixComputer knows how to fix problems with computers

accessGovtRegulator knows a lot about government regulations

accessMedia has good contacts with the local newspaper radio or TV

accessHealth knows a lot about health and fitness

resourceAccess1\_111 None of these

#### **COLUMNS**

- <sup>1</sup> O No, I do not know any such person
- 2 O Yes, I know such a person and could reach them by the internet
- Yes, I know such a person and could reach them in other ways
- 4 o Yes, I know such a person and could reach them by internet and in other ways
- 99 O Don't know

### resourceAccess2 DYNGRI

D W3W20

Do you personally know anyone with the following occupations that you could reach on short notice, say within a week? And how would you reach that person, via the internet or in any other way? Do you personally know someone who...?

#### **ROWS**

accessCouncilWorker Works for your local council

accessCouncillor Is a local councillor

accessEmployer Is in a position to hire other people

accessProfessional Has a profession such as a lawyer, teacher or accountant?

resourceAccess2\_111 None of these

#### **COLUMNS**

O No, I do not know any such person

- Yes, I know such a person and could reach them by the internet
- <sup>3</sup> Yes, I know such a person and could reach them in other ways
- <sup>4</sup> O Yes, I know such a person and could reach them by internet and in other ways
- 99 O Don't know

#### resourceAccess3

DYNGRI

D W3W20

If you need help on short notice in the following areas, would you personally know someone who would be able to help you out within one week? And how would you reach that person, via the internet or in any other way? Please answer all these questions, even if you have never needed to ask for help in these areas.

Do you personally know someone who would...?

If you needed help on short notice in the following areas, would you personally know someone who would be able to help you out within one week? Do you personally know someone who would...?
\*Tick all that would help you even if you have never needed to ask for help in these areas.\* W20

#### **ROWS**

accessWorkAdvice	give you sound advice on your work (e.g. career, other problems)
accessSmallJobs	help you with small jobs around the house (e.g. DIY, gardening, disposing of bulky items)
accessShoppingHelp	do your shopping if you are ill or look after your home or pets if you go away
accessSmallLoan	lend you money (e.g. to pay a month's rent/mortgage)
accessDiscussPolitics	discuss politics with you
accessLegalAdvice	give you sound advice on legal or money matters
accessJobReference	give you a good reference for a job
accessNewHome	help you to find somewhere to live if you had to move home
resourceAccess3_111	None of these

#### **COLUMNS**

- O No, I do not know any such person
- <sup>2</sup> O Yes, I know such a person and could reach them by the internet
- Yes, I know such a person and could reach them in other ways
- <sup>4</sup> Yes, I know such a person and could reach them by internet and in other ways
- 99 O Don't know

# Module: pledges if getsBrandenburg==1

### promises

### promises- Show if pledgeRand==2

GRID W1

Before the 2010 General Election, the following promises were made by one or both of the parties that afterwards formed the government. For each of these, do you think the promise was fully kept, partially kept, or not kept at all?

#### **ROWS**

promiseHealth A promise to increase health spending in real terms every year

promiseIDCards A promise to scrap ID cards and the next generation of biometric

passports

promiseMigration A promise to reduce net migration to less than 100,000 per year.

promiseRetire A promise to scrap compulsory retirement ages

promiseTaxAllowance A promise to raise the tax-free personal allowance to £10,000 for

the start of the financial year 2011-2012

promiseTuition A promise to scrap University tuition fees

#### **COLUMNS**

° ○ Not kept

o Partially kept

o Fully kept

99 O Don't know

## proposals

## proposals- Show if pledgeRand==1

GRID W1

The following policy proposals were made in 2010. For each of these, do you think the proposal was fully, partially or not adopted at all?

**ROWS** 

proposalHealth A proposal to increase health spending in real terms every year

proposalIDCards A proposal to scrap ID cards and the next generation of biometric

passports

proposal Migration A proposal to reduce net migration to less than 100,000 per year.

proposalRetire A proposal to scrap compulsory retirement ages

proposalTaxAllowance A proposal to raise the tax-free personal allowance to £10,000 for

the start of the financial year 2011-2012

proposalTuition A proposal to scrap University tuition fees

#### **COLUMNS**

O Not adopted

O Partially adopted

<sup>2</sup> o Fully adopted

99 O Don't know

## prioritisationGrid

П

Don't know

dk

#### prioritisationGrid- Show if getsTT==1 W1W2W3W4W6 **GRID-CHECK** W9 Which of these issues do you think are most important to each of the following political parties? \*Please tick all the issues that are important to each party\*. colorder randomize ROWS conPriorities Conservatives labPriorities Labour **IdPriorities** Liberal Democrats ukipPriorities UKIP W1W2W3W4W6W9 brexitPriorities Brexit Party/Reform UK W17 **COLUMNS** econ The economy brexit Brexit W17 П costLive Cost of living nhs NHS immig Immigration crime Crime The environment W17 environme $\sqcap$ nt school Schools W1W2W3W4W6W9 None of these Not randomized, exclude other punches none

Not randomized, exclude other punches

# Module: Hicks if getsTT==1

# bes1a if bessplit==1

bes1a SINGLE CHOICE W2

Now thinking about the British economy...

Over the last year, it is estimated that the incomes of British taxpayers grew by an average of 2%. This means that for every £1000 in income that a person earned a year ago, they are now earning £1020 (after taking inflation into account).

Thinking about how much information regarding the British economy gets out to the public, how aware, if at all, do you think most people are about how incomes have changed in Britain recently?

- O Very aware
- <sup>2</sup> O Fairly aware
- <sup>3</sup> O Not very aware
- O Not aware at all
- 5 O Don't know

416

# bes2a if bessplit==2

#### bes2a W2 SINGLE CHOICE

Now thinking about the British economy...

Over the last year, it is estimated that the incomes of British taxpayers grew by an average of 2%. This means that for every £1000 in income that a person earned a year ago, they are now earning £1020 (after taking inflation into account).

Not everyone in Britain has seen their income grow by the same amount. The graph below shows how incomes have changed for people of different incomes.

The graph divides the population up into four groups based on income. Each group contains one quarter (25%) of the population. In the graph, we can see how much incomes have gone up or down for individuals in the poorest quarter, the lower-middle quarter, the upper-middle quarter, and the richest quarter of the population.

Thinking about how much information regarding the British economy gets out to the public, how aware, if at all, do you think most people are about how incomes have changed in Britain recently?

- Very aware
- Fairly aware
- Not very aware
- Not aware at all
- o Don't know

# bes3a if bessplit==3

# bes3a SINGLE CHOICE W2

Now thinking about the British economy...

Over the last year, it is estimated that the incomes of British taxpayers grew by an average of 2%. This means that for every £1000 in income that a person earned a year ago, they are now earning £1020 (after taking inflation into account).

Not everyone in Britain has seen their income grow by the same amount. The graph below shows how incomes have changed for people of different incomes.

The graph divides the population up into four groups based on income. Each group contains one quarter (25%) of the population. In the graph, we can see how much incomes have gone up or down for individuals in the poorest quarter, the lower-middle quarter, the upper-middle quarter, and the richest quarter of the population. The graph also shows how much money individuals in each group earn.

Thinking about how much information regarding the British economy gets out to the public, how aware, if at all, do you think most people are about how incomes have changed in Britain recently?

- <sup>1</sup> O Very aware
- <sup>2</sup> O Fairly aware
- 3 O Not very aware
- 4 o Not aware at all
- <sup>⁵</sup> O Don't know

## bes4a if bessplit==4

# bes4a SINGLE CHOICE W2

Now thinking about the British economy...

Over the last year, it is estimated that the incomes of British taxpayers grew by an average of 2%. This means that for every £1000 in income that a person earned a year ago, they are now earning £1020 (after taking inflation into account).

Not everyone in Britain has seen their income grow by the same amount. The graph below shows how incomes have changed for people of different incomes.

The graph divides the population up into four groups based on income. Each group contains one quarter (25%) of the population. In the graph, we can see how much incomes have gone up or down for individuals in the poorest quarter, the lower-middle quarter, the upper-middle quarter, and the richest quarter of the population. The graph also shows how much money individuals in each group earn.

Please tell us which of the groups in this graph you are in. If you are unsure, please just make your best guess.

- O Poorest quarter (personal income less than £15,200 per year)
- Lower-middle quarter (personal income £15,200 to £22,200 per year)
- Upper-middle quarter (personal income £22,200 to £34,500 per year)
- <sup>4</sup> O Richest quarter (personal income more than £34,500 per year)

# bes4b if bessplit==4

# bes4b SINGLE CHOICE W2

Thinking about how much information regarding the British economy gets out to the public, how aware, if at all, do you think most people are about how incomes have changed in Britain recently?

- <sup>1</sup> O Very aware
- <sup>2</sup> o Fairly aware
- <sup>3</sup> O Not very aware
- 4 O Not aware at all
- 5 Don't know

# Module: reintroductions if country in [1,3]

## partyContact1new

## partyContact1new

SINGLE W1W2W3W4W5W6W7W8W11W12W13W14W16W17W18W CHOICE 19W21W23W25W26W27W28W29

Have any of the political parties contacted you during the past four weeks?

Did any of the political parties contact you during the European Parliament election campaign? W16

Have any of the political parties contacted you during the past seven days? W18

Have any of the political parties contacted you during the recent General Election campaign? W19

Have any of the political parties contacted you during the past seven days? W28

Have any of the political parties contacted you during the recent General Election campaign? W29

- <sup>1</sup> O Yes, they have
- ° o No, they have not
- 99 O Don't know

## partyContact2new

# partyContact2newShow if partyContact1new==1

**MULTIP** 

LE W1W2W3W4W5W6W7W8W11W12W13W14W16W17W18W
CHOICE 19W21W23W25W26W27W28W29

Please indicate all the political parties that have contacted you during the past four weeks.

Please indicate all the political parties that have contacted you during the European Parliament election campaign. \*Please tick all that apply.\* W16

Please indicate all the political parties that have contacted you during the past seven days. \*Please tick all that apply.\* W18

Please indicate all the political parties that contacted you during the General Election campaign. \*Please tick all that apply.\* W19

Please indicate all the political parties that have contacted you during the past seven days. \*Please tick all that apply.\* W28

Please indicate all the political parties that contacted you during the General Election campaign.

\*Please tick all that apply.\* W29

<sup>\*</sup>Please tick all that apply.\*

partyContactCon	Conservative	
partyContactLab	Labour	
partyContactLD	Liberal Democrat	
partyContactSNP	Scottish National Party (SNP)	Show if country==2
partyContactPC	Plaid Cymru	Show if country==3
partyContactUKIP	United Kingdom Independence Party (UKIP)	
partyContactTIG	Change UK – The Independent Group W16	
partyContactBrexit	Brexit Party/Reform UK W16W17W18W19	
partyContactBrexit	Reform UK W21W23W25	
indContact	An independent candidate W17W18W19	
othContact	Someone from another party W17W18W19	
partyContactOtherPar ty	Someone for another party (open [othContact])	
partyContactStrongerI n	Stronger in W7W8	
partyContactVoteLeav e	Vote Leave W7W8	
partyContactOthLeave	Another organisation campaigning to leave the EU	W7W8
partyContactOthRema in	Another organisation campaigning to remain in the	e EU W7W8
partyContactNone	Nobody from a political party has contacted me	Exclude other punches
partyContactDK	Don't know	Exclude other punches

# partyContact3new if partyContact2new.has\_any([1,

CHECK

W1W2W3W4W5W6W7W8W11W12W13W14 GRID- W16W17W18W19W21W23W25W26W27W28

Please indicate all the ways you have been contacted. \*Please select all that apply.\*

colorder randomize

roworder randomize

#### **ROWS**

partyContactCon- Show if 1 in partyContact2new Conservative partyContactLab- Show if 2 in partyContact2new Labour partyContactLD- Show if 3 in partyContact2new Liberal Democrat partyContactSNP- Show if 4 in partyContact2new **SNP** partyContactPC- Show if 5 in partyContact2new Plaid Cymru partyContactUKIP- Show if 6 in partyContact2new **UKIP** partyContactGreen- Show if 9 in partyContact2new Green partyContactTIG- Show if 11 in partyContact2new Change UK W16 partyContactBrexit- Show if 12 in partyContact2new Brexit Party/Reform UK W16W17W18W19 partyContactBrexit- Show if 12 in partyContact2new Reform UK W21W23W25W26W27W28 partyContactInd if 13 in partyContact2new Independent Candidate W17W18W19 partyContactOther- Show if 7 in partyContact2new Someone for another party

#### **COLUMNS**

1	Telephone call	
2	A leaflet/letter delivered to your home	
3	A visit to your home	
4	Contact in the street	
5	Email	
6	Text message (SMS) (W1-W8)	
	Social media (e.g. Facebook, Twitter) (W11-)	
7	Other ways	Not randomized
99	Don't know	Not randomized

	O	44	
ran	l an	i de l'ai i	Freq
COII	CUL	tact	

GRID

W21

How many times, if any, has the \*\*Conservative Party\*\* contacted you in the last 4 weeks, in each of the following ways?

KUV	15		
СО	ntac	rtConF2F	Face-to-face (e.g. at your home, in the street)
СО	ntac	tConPhone	By phone or in writing (including election leaflets & letters)
СО	ntac	tConElectronic	By social media, email or text
0		None	
1		1	
2		2	
3		3	
4		4 or more	
99 99		Don't know	

labContactFreq		
	GRID	W2

How many times, if any, has the \*\*Labour Party\*\* contacted you in the last 4 weeks, in each of the following ways?

ROV	VS		
contactLabF2F			Face-to-face (e.g. at your home, in the street)
CC	ontac	tLabPhone	By phone or in writing (including election leaflets & letters)
CC	ntac	tLabElectronic	By social media, email or text
0		None	
1		1	
2		2	
3		3	
4		4 or more	
99 99		Don't know	

ldContactFreq		
	GRID	W2

How many times, if any, has the \*\*Liberal Democrats\*\* contacted you in the last 4 weeks, in each of the following ways?

ROW	'S		
contactLDF2F			Face-to-face (e.g. at your home, in the street)
cor	ntac	tLDPhone	By phone or in writing (including election leaflets & letters)
cor	ntac	tLDElectronic	By social media, email or text
0		None	
1		1	
2		2	
3		3	
4		4 or more	
99 99		Don't know	

grnContactFreq	GRID	\\/2
	כוואני	VVZ

How many times, if any, has the \*\*Green Party\*\* contacted you in the last 4 weeks, in each of the following ways?

ROV	٧S		
CC	ntac	rtGrnF2F	Face-to-face (e.g. at your home, in the street)
CC	ntac	tGrnPhone	By phone or in writing (including election leaflets & letters)
CC	ntac	tGrnElectronic	By social media, email or text
0		None	
1		1	
2		2	
3		3	
4		4 or more	
99 99		Don't know	

# partyContact4Con if getsTT==1 & 1 in partyContact2new

W26W27W28W29

How often did the Conservatives contact you in each of the following ways in the past 4 weeks?

#### **ROWS**

partyContactConFreq1 if 1 in partyContactCon

A leaflet/letter delivered to your home

partyContactConFreq3 if 3 in partyContactCon

A visit to your home

partyContactConFreq4 if 4 in partyContactCon

Contact in the street

partyContactConFreq5 if 5 in partyContactCon

Email

partyContactConFreq6 if 6 in partyContactCon

Social media (e.g. Facebook, Twitter)

partyContactConFreq7 if 7 in partyContactCon

Other ways

#### **COLUMNS**

- o Never
- ¹ 0 1
- <sup>2</sup> 0 2
- <sup>3</sup> 0 3
- 4 0 4
- <sup>5</sup> 0 5
- <sup>6</sup> 0 6
- <sup>7</sup> o 7
- <sup>8</sup> 0 8
- <sup>9</sup> o 9
- <sup>10</sup> O 10 or more times
- 99 O Don't know

#### partyContact4Lab if getsTT==1 & 2 in partyContact2new GRID

W26W27W28W29

How often did Labour contact you in each of the following ways in the past 4 weeks?

#### ROWS

partyContactLabFreq1 if 1 in partyContactLab	Telephone call
partyContactLabFreq2 if 2 in partyContactLab	A leaflet/letter delivered to your home
partyContactLabFreq3 if 3 in partyContactLab	A visit to your home
partyContactLabFreq4 if 4 in partyContactLab	Contact in the street
partyContactLabFreq5 if 5 in partyContactLab	Email
partyContactLabFreq6 if 6 in partyContactLab	Social media (e.g. Facebook, Twitter)
partyContactLabFreq7 if 7 in partyContactLab	Other ways

- o Never
- ¹ 0 1
- <sup>2</sup> 0 2
- <sup>3</sup> 0 3
- 4 0 4
- <sup>5</sup> 0 5
- <sup>6</sup> 0 6
- <sup>7</sup> o 7
- <sup>8</sup> 0 8
- <sup>9</sup> o 9
- <sup>10</sup> O 10 or more times
- 99 O Don't know

# partyContact4SNP if getsTT==1 & 4 in partyContact2new

W26W27W28W29

How often did the SNP contact you in each of the following ways in the past 4 weeks?

#### ROWS

partyContactSNPFreq1 if 1 in partyContactSNP	Telephone call
partyContactSNPFreq2 if 2 in partyContactSNP	A leaflet/letter delivered to your home
partyContactSNPFreq3 if 3 in partyContactSNP	A visit to your home
partyContactSNPFreq4 if 4 in partyContactSNP	Contact in the street
partyContactSNPFreq5 if 5 in partyContactSNP	Email
partyContactSNPFreq6 if 6 in partyContactSNP	Social media (e.g. Facebook, Twitter)
partyContactSNPFreq7 if 7 in partyContactSNP	Other ways

- o Never
- ¹ 0 1
- <sup>2</sup> 0 2
- <sup>3</sup> 0 3
- <sup>4</sup> 0 4
- <sup>5</sup> 0 5
- <sup>6</sup> 0 6
- <sup>7</sup> o 7
- <sup>8</sup> 0 8
- <sup>9</sup> o 9
- <sup>10</sup> O 10 or more times
- 99 O Don't know

# partyContact4LD if getsTT==1 & 3 in partyContact2new

W26W27W28W29

How often did the Liberal Democrats contact you in each of the following ways in the past 4 weeks?

#### ROWS

partyContactLDFreq1 if 1 in partyContactLD	Telephone call
partyContactLDFreq2 if 2 in partyContactLD	A leaflet/letter delivered to your home
partyContactLDFreq3 if 3 in partyContactLD	A visit to your home
partyContactLDFreq4 if 4 in partyContactLD	Contact in the street
partyContactLDFreq5 if 5 in partyContactLD	Email
partyContactLDFreq6 if 6 in partyContactLD	Social media (e.g. Facebook, Twitter)
partyContactLDFreq7 if 7 in partyContactLD	Other ways

- o Never
- ¹ 0 1
- <sup>2</sup> 0 2
- <sup>3</sup> 0 3
- <sup>4</sup> o 4
- <sup>5</sup> 0 5
- <sup>6</sup> 0 6
- <sup>7</sup> o 7
- <sup>8</sup> 0 8
- <sup>9</sup> o 9
- <sup>10</sup> O 10 or more times
- 99 O Don't know

# partyContact4PC if getsTT==1 & 5 in partyContact2new

W26W27W28W29

How often did the Plaid Cymru contact you in each of the following ways in the past 4 weeks?

#### ROWS

partyContactPCFreq1 if 1 in partyContactPC	Telephone call
partyContactPCFreq2 if 2 in partyContactPC	A leaflet/letter delivered to your home
partyContactPCFreq3 if 3 in partyContactPC	A visit to your home
partyContactPCFreq4 if 4 in partyContactPC	Contact in the street
partyContactPCFreq5 if 5 in partyContactPC	Email
partyContactPCFreq6 if 6 in partyContactPC	Social media (e.g. Facebook, Twitter)
partyContactPCFreq7 if 7 in partyContactPC	Other ways

- o Never
- ¹ 0 1
- <sup>2</sup> 0 2
- <sup>3</sup> 0 3
- 4 0 4
- <sup>5</sup> 0 5
- <sup>6</sup> 0 6
- <sup>7</sup> o 7
- <sup>8</sup> 0 8
- <sup>9</sup> o 9
- <sup>10</sup> O 10 or more times
- 99 O Don't know

440

#### partyContact4Gree n if getsTT==1 & 9 in partyContact2new

ID W26W27W28W29

How often did the Green Party contact you in each of the following ways in the past 4 weeks?

#### ROWS

partyContactGreenFreq1 partyContactGreen	if	1	in Telephone call
partyContactGreenFreq2 partyContactGreen	if	2	in A leaflet/letter delivered to your home
partyContactGreenFreq3 partyContactGreen	if	3	in A visit to your home
partyContactGreenFreq4 partyContactGreen	if	4	in Contact in the street
partyContactGreenFreq5 partyContactGreen	if	5	in Email
partyContactGreenFreq6 partyContactGreen	if	6	in Social media (e.g. Facebook, Twitter)
partyContactGreenFreq7 partyContactGreen	if	7	in Other ways

- o Never
- ¹ 0 1
- <sup>2</sup> 0 2
- <sup>3</sup> 0 3
- <sup>4</sup> 0 4
- <sup>5</sup> 0 5
- <sup>6</sup> 0 6
- <sup>7</sup> o 7
- <sup>8</sup> 0 8
- <sup>9</sup> o 9
- <sup>10</sup> O 10 or more times
- 99 O Don't know

442

#### partyContact4Brexi t if getsTT==1 & 9 in partyContact2new

IID W26W27W28W29

How often did Reform UK contact you in each of the following ways in the past 4 weeks?

#### ROWS

partyContactBrexitFreq1 partyContactBrexit	if	1	in Telephone call	
partyContactBrexitFreq2 partyContactBrexit	if	2	in A leaflet/letter delivered to you home	ur
partyContactBrexitFreq3 partyContactBrexit	if	3	in A visit to your home	
partyContactBrexitFreq4 partyContactBrexit	if	4	in Contact in the street	
partyContactBrexitFreq5 partyContactBrexit	if	5	in Email	
partyContactBrexitFreq6 partyContactBrexit	if	6	in Social media (e.g. Facebook, Twitte	er)
partyContactBrexitFreq7 partyContactBrexit	if	7	in Other ways	

- o Never
- ¹ 0 1
- <sup>2</sup> 0 2
- ³ о 3
- <sup>4</sup> 0 4
- <sup>5</sup> 0 5
- <sup>6</sup> 0 6
- <sup>7</sup> o 7
- <sup>8</sup> 0 8
- <sup>9</sup> o 9
- <sup>10</sup> O 10 or more times
- 99 O Don't know

# partyContact4Ind if getsTT==1 & 13 in partyContact2new

W26W27W28W29

How often did an independent candidate contact you in each of the following ways in the past 4 weeks?

#### ROWS

partyContactIndFreq1 if 1 in partyContactInd	Telephone call
partyContactIndFreq2 if 2 in partyContactInd	A leaflet/letter delivered to your home
partyContactIndFreq3 if 3 in partyContactInd	A visit to your home
partyContactIndFreq4 if 4 in partyContactInd	Contact in the street
partyContactIndFreq5 if 5 in partyContactInd	Email
partyContactIndFreq6 if 6 in partyContactInd	Social media (e.g. Facebook, Twitter)
partyContactIndFreq7 if 7 in partyContactInd	Other ways

0	0	Never
1	0	1
2	0	2
3	0	3
4	0	4
5	0	5
6	0	6
7	0	7
8	0	8
9	0	9
10	0	10 or more times
99	0	Don't know

#### pContactEday

# pContactEday if partyContact2new.has\_any([1,2,3,4,5,6,7,9]

MULTIP

W13W19

Thinking about those parties that contacted you, did any of them do so on the day of the election? \*Please tick all the parties that contacted you on election day.\*

#### **ROWS**

pContactEday_1 - Show if 1 in partyContact2new	Conservative
pContactEday_2 - Show if 2 in partyContact2new	Labour
pContactEday_3 - Show if 3 in partyContact2new	Liberal Democrat
pContactEday_4 - Show if 4 in partyContact2new	Scottish National Party (SNP)
pContactEday_5 - Show if 5 in partyContact2new	Plaid Cymru
pContactEday_6 - Show if 6 in partyContact2new	United Kingdom Independence Party (UKIP)
pContactEday_9 - Show if 9 in partyContact2new	Green Party
pContactEday_12 - Show if 12 in partyContact2new	Brexit Party/Reform UK W19
pContactEday_13 - Show if 13 in partyContact2new	An independent candidate W19
pContactEday_7 - Show if 7 in partyContact2new	Someone for another party
pContactEday_10 - Show if 0 in partyContact2new	None of these parties contacted me on election day

SINGLE

W18W28

Have you read any newspaper (including online) in the last three days?

ROWS

COLUMNS

<sup>0</sup> □ No

¹ □ Yes

99 Don't know

Not randomized

## papersLastThree\_multiple if paperLastThreeDays==1

MULTIPLE

W18W28

Which newspaper have you read (including online) in the past three days? \*Tick all that apply\*

1	The Express
2	Daily Mail/Sunday Mail
3	The Mirror/Daily Record
4	If country==2 Daily Record/Sunday Mail
5	The Daily Star
6	The Sun
7	If profile_GOR==7 Evening Standard
8	The Daily Telegraph
9	The Financial Times
10	Guardian/Observer
11	The i
12	Independent
13	The Times
14	The Metro
15	If country==2 The Scotsman
16	If country==2 The Herald (Glasgow)
17	If country==3 The Western Mail/Wales on Sunday
18	Other local daily morning newspaper
19	Other Newspaper
20	None

99 □ Don't know

paperDays if papersLastThree\_multiple.has\_any ([1,2,3,4,5,6,7,8,9,10,11,12,13,14,15,16,17,18,19])

W

18

**MULTIPLE** 

On which days did you read these newspapers \*Please select all that apply.\*

paperDays 1 if 1 in papersLastThree multiple The Express paperDays 2 if 2 in papersLastThree multiple Daily Mail/Sunday Mail paperDays 3 if 3 in papersLastThree multiple The Mirror/Daily Record paperDays\_4 if 4 in papersLastThree\_multiple Daily Record/Sunday Mail paperDays 5 if 5 in papersLastThree multiple The Daily Star paperDays 6 if 6 in papersLastThree multiple The Sun paperDays 7 if 7 in papersLastThree multiple Evening Standard paperDays 8 if 8 in papersLastThree multiple The Daily Telegraph paperDays 9 if 9 in papersLastThree multiple The Financial Times paperDays 10 if 10 in papersLastThree multiple Guardian/Observer paperDays 11 if 11 in papersLastThree multiple The i paperDays 12 if 12 in papersLastThree multiple Independent paperDays 13 if 13 in papersLastThree multiple The Times paperDays 14 if 14 in papersLastThree multiple The Metro paperDays 15 if 15 in papersLastThree multiple The Scotsman paperDays 16 if 16 in papersLastThree multiple The Herald (Glasgow) paperDays 17 if 17 in papersLastThree multiple The Western Mail/Wales on Sunday paperDays\_18 if 18 in papersLastThree\_multiple Other local daily morning newspaper

#### paperDays\_19 if 19 in papersLastThree\_multiple Other Newspaper

1	Today
2	Yesterday
3	Day Before Yesterday
0	None of these
999 9	Don't know

#### unitedGrid

unitedGrid-Show if country in [1,3]

W1W2W3W4W6W7W8W9W10W11W12W13W14W15W16W17W18 GRID W20W21W22W23W25W26W27W28

How united or divided are each of these parties?

**ROWS** 

conUnited Conservatives W20W21W22W23W25W26W27W28

labUnited Labour W20W21W22W23W25W26W27W28

IdUnited Liberal Democrats

snpUnited – Show if country==2 SNP W20W21W22W23W25W26W27W28

pcUnited- Show if country==3 Plaid Cymru W28

ukipUnited UKIP

tigUnited Change UK - The Independent Group W15W16

grnUnited Greens

W4W6W7W8W9W10W11W12W13W14W15W16W

17W18W27

brexitUnited Brexit Party/Reform UK W16W17W18 W27

COLUMNS

o Very divided

o Fairly divided

<sup>3</sup> O Neither united nor divided

<sup>4</sup> ○ Fairly united

<sup>⁵</sup> ○ Very united

99 O Don't know

policySupport	DYNGRID	W17W19
	DINGKID	VV 1 / VV 1 J

How much would you support or oppose the following policies?

fourDayWeek Introducing a four day working week W17

abolishPrivateSchool Getting rid of private education W17

votesAt16 Lowering the voting age to 16 for all UK elections

W19

#### **COLUMNS**

o Strongly oppose

o Oppose

<sup>3</sup> O Neither support nor oppose

<sup>4</sup> O Support

<sup>5</sup> ○ Strongly support

99 O Don't know

#### statusTopBottom

SINGLE

W21

In our society there are groups which tend to be towards the top and groups which tend to be towards the bottom. Below is a scale that runs from top to bottom. Where would you put yourself on this scale?

- <sup>10</sup> O 10 Top
- 9 0 9
- 8 0 8
- <sup>7</sup> o 7
- <sup>6</sup> 0 6
- <sup>5</sup> 0 5
- 4 0 4
- <sup>3</sup> 0 3
- <sup>2</sup> 0 2
- o 1 Bottom
- 99 O Don't know

st	atu	sGrid	DYNGRID	W21			
How much would you support or oppose the following policies?							
rov	word	der=randomize					
sta	ıtus∖	Vealth	Wealth				
statusEducation		Education	Education				
statusEarnings		Earnings	Earnings				
sta	statusJobRespect		Respect towards your job				
statusRespect		Respect	Respect from other people				
1	0	1 Bottom					
2	0	2					
3	0	3					
4	0	4					
5	0	5					
6	0	6					
7	0	7					
8	0	8					
9	0	9					
10	0	10 Тор					

99 O Don't know

#### **DEMOGRAPHIC AND BACKGROUND ITEMS**

#### currentUnionMember

currentUnionMemb er

SINGLE W2W3W4W7W9W10W11W12W15W16W17W19W CHOICE 20W21W22W23W25W26W29 Topup

Are you a member of a trade union?

- <sup>1</sup> o Yes
- ° o No
- 99 O Don't know

#### everUnionMember

everUnionMember-Show if

currentUnionMember in [0,9999]

SINGLE CHOICE W2W3W4W7W9W10W11W 12 TopupW15W16W17W19W 20W21W22W23W25W26 W29

Have you \*ever\* been a member of a trade union?

- ¹ o Yes
- 99 O Don't know

#### subjClass

subjClass

SINGLE CHOICE

#### W2W9W10W11W12W15W16W17W19W 20W21W22W23W25W26W27W29

Topup

Do you ever think of yourself as belonging to any particular class?

- <sup>1</sup> O Yes, middle class
- <sup>2</sup> O Yes, working class
- <sup>3</sup> O Yes, other (open [othSubjClass])
- o No
- 99 O Don't know

#### subjClassSqueeze if subjClass in [3,4,9999]

SINGLE CHOICE W19W21W22W23W25W26W27W29

Topup

Most people say they belong either to the middle class or to the working class. If you had to make a choice, would you call yourself middle class or working class?

- o Middle class
- O Working class
- 99 O Don't know

### Module: politicalKnowledge

#### knowMP

knowMP

SINGLE CHOICE

W1W2W3

Which of the following people is the MP in your UK parliamentary constituency?

order

randomize

- o John Robertson
- <sup>2</sup> o Mary Davies
- <sup>3</sup> O Susan Stewart
- <sup>4</sup> O David Johnston
- <sup>5</sup> [respondent's MP name inserted here]
- <sup>6</sup> O Salaam Fadhil
- Other (open [knowMPOth])

Not randomized

99 O Don't know

Not randomized

#### polKnow

polKnow

DYNAMIC GRID

W8W9W1

OTopup

Please match the following people to their jobs

colorder randomize

roworder randomize

**ROWS** 

polKnowMiliband Ed Miliband

polKnowClegg Nick Clegg

polKnowOsborne George Osborne

polKnowMay Theresa May

polKnowBercow John Bercow

- <sup>1</sup> O Chancellor of the Exchequer
- <sup>2</sup> O Deputy Prime Minister
- <sup>3</sup> O Leader of the Labour Party
- O Home secretary
- 5 O Speaker of the House of Commons
- 99 O Don't know Not randomized

#### polKnow

polKnow DYNAMIC GRID W22

Please match the following people to their jobs

colorder randomize

roworder randomize

**ROWS** 

polKnowStarmer Keir Starmer

polKnowRaab Dominic Raab

polKnowSunak Rishi Sunak

polKnowPatel Priti Patel

polKnowHoyle Lindsay Hoyle

#### **COLUMNS**

- Chancellor of the Exchequer
- O Deputy Prime Minister
- <sup>3</sup> O Leader of the Labour Party
- o Home secretary
- Speaker of the House of Commons

9999 O Don't know Not randomized

#### polKnowPage1

polKnowForeign1	DYNAMIC GRID	W2W9W10	Topup
Please match the following people to their jobs			

colorder randomize roworder randomize

ROWS

polKnowKerry

polKnowHollande

pol Know Netanyahu

#### **COLUMNS**

- O United States Secretary of State
- o President of France
- <sup>3</sup> O Prime Minister of Israel
- Secretary General of the United Nations
- o Prime Minister of Canada

9999 O Don't know Not randomized

#### polKnowPage2

polKnowForeig	n2	DYNAMIC GRID	W2W5W9W10	Topup
Please match the fo	llowing people to their jobs			
colorder	randomize			
roworder	randomize			
ROWS				
polKnowPutin				
polKnowMerkel				
polKnowAssad				

- <sup>1</sup> o President of Russia
- <sup>2</sup> o Chancellor of Germany
- <sup>3</sup> o Prime Minister of Italy
- <sup>4</sup> o President of Syria
- <sup>5</sup> O President of Turkey
- 99 O Don't know Not randomized

#### registered

## registered- Show if postcode\_hidden

SINGLE CHOICE

W8W11W13W17W W2W3W4W6 19W22W23W25W2 W7 6W27W28W29

As far as you know, is your name on the electoral register, that is, the official list of people entitled to vote, either at this address or somewhere else?

- o Yes at \$postcode\_hidden
- <sup>2</sup> o Yes another address
- 0 No
- 99 O Don't know

#### registeredOther

registeredOther- Show if registered == 2

W2W3W4
OPEN TEXTBOX

8

Where is the other address where your name is on the electoral register? Please enter the postcode.

#### registered Up To Date

registeredUpToDate- Show if registered==2 and registeredOther !="\_\_DK\_\_"

SINGLE W2W3W4W6W7W

Is \$registeredOther the postcode of your current address?

- <sup>1</sup> o Yes
- o No
- 99 o Don't know

#### reason Not Registered

## reasonNotRegistered- Show if registered==0

MULTIPLE CHOICE

W2W3W4W6W7 W8

What are the main reasons you are not on the electoral register? \*Please tick all that apply.\*

reasonNotRegistered_1	I"m not entitled to vote	
reasonNotRegistered_2	I got left off by mistake	
reasonNotRegistered_3	I didn't know how to register	
reasonNotRegistered_4	I didn't want other people knowing my details	
reasonNotRegistered_5	I'm not interested in elections	
reasonNotRegistered_6	I never received the application form	
reasonNotRegistered_7	I have recently moved	
reasonNotRegistered_8	I just couldn't be bothered	
reasonNotRegistered_none	None of these reasons	Exclude other punches
reasonNotRegistered_dk	Don't know	Exclude other punches

## mpBackgrounds if getsBrandenburg==1

DYNAMIC GRID

W6

To what extent do you believe that more or fewer MPs in Parliament should come from the following backgrounds? To what extent do you believe that Parliament should have more or fewer MPs with the following background?

#### **ROWS**

preferMPLocal People who come from the area they represent

preferMPWorkClass Working-class people

preferMPWomen Women

preferMPDisabled People with disabilities

preferMPYoung Young people

preferMPEthnic Ethnic minorities

preferMPChrist Christians

preferMPLGBT Gay, lesbian, bisexual or, transgender people

preferMPMuslim Muslims

preferMPDegree People with university degrees

#### **COLUMNS**

- 5 o A lot more
- o Slightly more
- 3 O Same as currently
- <sup>2</sup> O Slightly fewer
- o A lot fewer

99 O Don't know Not randomized

#### allSourceIncome

allSourceIncome	MULTIPLE CHOICE	W6W11

Do you get income from any of these sources (and your wife / husband / partner) at present? \*Tick all that apply\*

allSourceIncome_1	Earnings from employment (own or spouse / par	tner's)
allSourceIncome_2	Occupational pension(s) – from previous employ	er(s)
allSourceIncome_3	State retirement or widow's pension(s)	
allSourceIncome_4	Jobseeker's Allowance / Unemployment benefit	
allSourceIncome_5	Income Support or family credit	
allSourceIncome_6	Invalidity, sickness or disabled pension or benefit	t(s)
allSourceIncome_7	Other state benefit	
allSourceIncome_8	Interest from savings or investments	
allSourceIncome_9	Student grant or loan	
allSourceIncome_10	Dependent on parents/other relatives	
allSourceIncome_11	Other source	
allSourceIncome_99	Don't know	Exclude other punches

#### partyHelp

# During the election campaign, did you help any of the political parties with their campaigning activities? 1 O Yes 0 No 9999 O Don't know

#### whichPartiesHelped

whichPartiesHelpe	d if	partyHelp==1	MULTIPLE CHOICE	W6
Which political party(ies)	did	you assist *tick all that apply*		
whichPartiesHelped_1		Conservative Party		
whichPartiesHelped_2		Labour Party		
whichPartiesHelped_3		Liberal Democrats		
whichPartiesHelped_4		Scottish national Party		
whichPartiesHelped_5		Plaid Cymru		
whichPartiesHelped_6		UKIP		
whichPartiesHelped_7		The Green Party		
whichPartiesHelped_8		Other party [whichPartiesHelpOth]		
0		None of these	Exclude other pun	ches
whichPartiesHelped_99		Don't know	Exclude other pun	ches

#### partyHelpMethod

part	yHelpMethod if	pa	rtyHelp==1	MULTIPLE CHO	CE W6
Which	political party(ies)	did y	you assist *tick all that apply*		
partyH	lelpMethod_1		Delivering Leaflets		
partyH	lelpMethod_2		Telephoning Electors		
partyH	lelpMethod_3		Taking Numbers at Polling Station	S	
partyH	lelpMethod_4		Doorstep Canvassing		
partyH	lelpMethod_5		Helping Out at the Campaign Office	ce	
0			None of these	E	xclude other punches
partyH	lelpMethod_99		Don't know	E	xclude other punches
blnf	of2f				
fblní	of2f			SINGLE CHO	DICE W6
During	g the election campa	aign	, did you get news about politics an	d the election th	
<sup>1</sup> O	Yes				
0 0	No				
99 99 O	Don't know				

#### twitterInfof2f

twitterInfof2f SINGLE CHOICE W6

During the election campaign, did you get news about politics and the election through twitter?

- <sup>1</sup> o Yes
- <sup>0</sup> O No
- 99 O Don't know

#### partyMember

# SINGLE CHOICE W8W10W11W12W13W14W W6 T5 Are you, or have you ever been, a member of any Political party?

- <sup>1</sup> O Yes, I am a member of a party
- <sup>2</sup> O I am not a member now but I used to be
- <sup>0</sup> No, I have never been a member
- 99 O Don't know

#### partyMemberOrSupporter

SINGLE CHOICE

W16W17W27

Are you a member or registered supporter of any political party?

- Yes, I am a member of a party
- <sup>2</sup> Yes, I am a registered supporter of a party
- No, I am not a member or registered supporter of any party
- 999 O Don't know

## registeredSupporterNow if partyMemberOrSupporter==2

SINGLE CHOICE

W16W17W27

Which party are you a registered supporter of?

- o Conservative
- <sup>2</sup> O Labour
- <sup>3</sup> O Liberal Democrat
- Scottish National Party (SNP)

Show if country==2

<sup>⁵</sup> o Plaid Cymru

Show if country==3

- <sup>6</sup> O United Kingdom Independence Party (UKIP)
- <sup>7</sup> O Green Party
- O Change UK The Independent Group
- <sup>12</sup> O Brexit Party/Reform UK
- Other (open [registeredSupporterNowOth])
- 999 O Don't know

#### partyMemberPast

partyMemberPast if partyMember==2	SINGLE CHOICE	W6	W8W10W11W12W13W14W 15
Which party were you most recently a member of?			

- <sup>1</sup> O Conservative
- <sup>2</sup> O Labour
- <sup>3</sup> O Liberal Democrat
- Scottish national Party (SNP)
- <sup>5</sup> Plaid Cymru
- <sup>6</sup> United Kingdom Independence Party (UKIP)
- <sup>7</sup> Green Party
- 8 British National Party (BNP)
- Other [partyMemberPastOth]
- 99 O Don't know

#### partyMemberNow

# partyMemberNow if partyMember==1

SINGLE CHOICE

\M6

W8W10W11W12W13W14W15W16W 17W27

Which party are you a member of?

- <sup>1</sup> O Conservative
- <sup>2</sup> o Labour
- <sup>3</sup> O Liberal Democrat
- O Scottish national Party (SNP)
- <sup>5</sup> O Plaid Cymru
- O United Kingdom Independence Party (UKIP)
- o Green Party
- 8 O British National Party (BNP)
- Other [partyMemberNowOth]
- <sup>11</sup> O Change UK The Independent Group W17
- <sup>12</sup> O Brexit Party/Reform UK W17
- 99 O Don't know

#### registerChange

#### registerChange

SINGLE CHOICE

W3

The way we register for elections is changing. Electors will be registered individually rather than by household. Some electors have already received a letter about these changes. How about you? Have you received a letter yourself about this?

- <sup>1</sup> O Yes, I was told I have to re-register
- <sup>2</sup> Yes, I was told I do not have to do anything
- <sup>0</sup> O No, I haven't received any letter
- 99 O Don't know

regSatisfaction

#### regSatisfaction

SINGLE CHOICE

W2W4W6 W8

How satisfied or dissatisfied are you with the system of registering to vote in Britain?

- O Very satisfied
- <sup>2</sup> o Satisfied
- o Neither satisfied nor dissatisfied
- O Dissatisfied
- 5 O Very dissatisfied
- 9999 O Don't know

#### <u>howDidYouFillRegForm</u>

#### howDidYouFillRegForm- Show if registered in [1,2] SINGLE CHOICE

W2W4W6

Did you fill in the form yourself or did someone fill it in on your behalf?

- o Yes filled it in myself
- O No someone else filled it in on my behalf
- O I am not aware of a registration form
- Don't know

476

#### socialDes

socialDes	W8 W9
MULTIPLE CHOICE W1	topu p
Which of these statements apply to you? *Please tick all that apply.*	

order	randomize	
socialDes_1	I always smile at people every time I meet them	
socialDes_2	I always practice what I preach	
socialDes_3	If I say to people that I will do something, I always keep my promise no matter how inconvenient it might be	
socialDes_4	I would never lie to people	
socialDes_none	None of these statements apply to me	Not randomized, exclude other punches
socialDes_dk	Don't know	Not randomized, exclude other punches

NOTE: The social desirability scale is based on this article. Initial analyses by the BES team suggest that it has limited power to detect respondents' giving misleading or false responses. We recommend undertaking a proper validation exercise before relying on it for any substantive purpose. https://ejop.psychopen.eu/index.php/ejop/article/view/417/html

#### riskTaking

riskTaking	SINGLE CHOICE	W1W7	W8Topup
Generally speaking, how willing are you to take risks	?		

- <sup>4</sup> O Very willing to take risks
- <sup>3</sup> O Somewhat willing to take risks
- <sup>2</sup> o Somewhat unwilling to take risks
- <sup>1</sup> O Very unwilling to take risks

#### country Of Birth

countryOfBirth	W	1W15W16W	
	SINGLE CHOICE	17W27	Topup
Where were you born?			

- <sup>1</sup> O England
- <sup>2</sup> O Scotland
- <sup>3</sup> o Wales
- <sup>4</sup> O Northern Ireland
- <sup>⁵</sup> Republic of Ireland
- Other: Commonwealth member country
- O Other: European Union member country
- <sup>8</sup> O Other: Rest of world
- <sup>99</sup> O Prefer not to answer

#### workingStatus

workingStatus

SINGLE W1W9W10W11W12W14W15W16W17W18W19W CHOICE 20W21W22W23W25W26W27W29

Topup

Which of these best describes what you were doing last week?

- Working full time (30 or more hours per week)
- <sup>2</sup> O Working part time (8-29 hours a week)
- <sup>3</sup> O Working part time (less than 8 hours a week)
- O Unemployed and looking for work
- 5 O Full time university student
- <sup>6</sup> O Other full time student
- <sup>7</sup> o Retired
- 8 O Not in paid work for any other reason
- <sup>9</sup> O Other
- <sup>10</sup> O Furloughed W20W21

# workingStatusPartner if marital in [1,2,3,4,5]

W20W25W26 SINGLE CHOICE W27

Which of these best describes what your partner was doing last week?

- Working full time (30 or more hours per week)
- <sup>2</sup> O Working part time (8-29 hours a week)
- <sup>3</sup> O Working part time (less than 8 hours a week)
- O Unemployed and looking for work
- 5 O Full time university student
- <sup>6</sup> O Other full time student
- <sup>7</sup> O Retired
- <sup>8</sup> O Not in paid work for any other reason
- <sup>9</sup> O Other
- <sup>10</sup> O Furloughed

prevJobPartner if workingStatusPartner in [4,7,8,9]		W20 W21
<u> </u>		W25
		W26
	SINGLE CHOICE	W27
Have they worked in a paid job in the past?		

- Yes, they have done paid work in the past
- O No, they have never done paid work
- 99 O Don't know

partnerOccStatus		W20	
•		W25	
		W26	
	SINGLE CHOICE	W27	
Are they an employee or self-employed/an independent contractor?			

- <sup>1</sup> O An employee
- O Self-employed/an independent contractor
- 99 O Don't know

partnerOccSupervise if		W20
partnerOccStatus==1		W25
partifel Occ3tatas==1		W26
	SINGLE CHOICE	W27

Do they supervise or are they responsible for the work of any other people?

- o Yes
- <sup>0</sup> O No
- 99 O Don't know

# partnerOccOrgSize if partnerOccStatus==1 W20 W25 W26 SINGLE CHOICE W27 How many people work for their employer at the place where they work?

- o 1 to 24 employees
- <sup>2</sup> o 25 to 499 employees
- <sup>3</sup> o 500 or more employees
- 99 O Don't know

partnerOccEmployees if partnerOccStatus==0	SINGLE CHOICE	W20 W25 W26 W27
Do they work on their own or do they have employees?		

- <sup>1</sup> O They have employees
- ° o They do not have employees
- 99 O Don't know

partnerNumEmployees if partnerOccEmployees==1		W20 W25
		W26
	SINGLE CHOICE	W27
How many people do they employ at the place they work?		

- o 1 to 24 employees
- o 25 to 499 employees
- o 500 or more employees
- 99 O Don't know

{module lastOccupationPartner if prevJobPartner==1}

partnerOccStatusLast		W20
•		W25
		W26
	SINGLE CHOICE	W27
Were they an employee or self-employed/an independ	ent contractor?	

- <sup>1</sup> O An employee
- O Self-employed/an independent contractor
- 99 O Don't know

# partnerOccSuperviseLast if partnerOccStatusLast==1 W20 W25 W25 SINGLE CHOICE W27

Did they supervise or were they responsible for the work of any other people?

- <sup>1</sup> o Yes
- <sup>0</sup> O No
- 99 O Don't know

partnerOccOrgSizeLast if	W20
partnerOccStatusLast==1	W25
	W26
SINGLE CHOICE	W27

How many people worked for their employer at the place where they worked most recently?

- o 1 to 24 employees
- o 25 to 499 employees
- 500 or more employees
- 99 O Don't know

partnerOccEmployeesLast if		W20
partnerOccStatusLast=0		W25
partifer occ3tatusLast=0		W26
	SINGLE CHOICE	W27
Did they work on their own or did they have employees?		

- o They have employees
- o They do not have employees
- 99 O Don't know

partnerNumEmployeesLast if partnerOccEmployeesLast==1	SINGLE CHOICE	W20 W25 W26 W27
How many people did they employ at the place they worked?	SINGLE CHOICE	VVZ/

- o 1 to 24 employees
- o 25 to 499 employees
- <sup>3</sup> o 500 or more employees
- 99 O Don't know

#### **ParentOccStatus**

W22W23 SINGLE CHOICE W26W29

Was your \$parenttitle an employee or self-employed/an independent contractor?

- o An employee
- o Self-employed/an independent contractor
- Don't know

#### ParentOccSupervise if ParentOccStatus==1

W22W23 SINGLE CHOICE W26W29

Did your \$parenttitle supervise or was \$parentpronoun responsible for the work of any other people?

- Yes
- o No
- Don't know

#### ParentOccOrgSize if ParentOccStatus==1

W22W23

SINGLE CHOICE W26W29

About how many people worked for \$parentposessive employer at the place where \$parentpronoun worked?

- 1 to 24 employees
- o 25 to 499 employees
- o 500 or more employees
- Don't know

#### ParentOccEmployees if ParentOccStatus==111

W22W23W SINGLE CHOICE 26W29

Did \$parentpronoun work on \$parentposessive own or did \$parentpronoun have employees?

- <sup>1</sup> O They have employees
- O They do not have employees
- 99 O Don't know

#### ParentNumEmployees if ParentOccEmployees==1

SINGLE CHOICE

W22W23W 26W29

How many people did \$parentpronoun employ at the place \$parentpronoun worked?

- 1 0 1 to 24 employees
- <sup>2</sup> o 25 to 499 employees
- <sup>3</sup> o 500 or more employees
- 99 O Don't know

#### prevJob

prevJob- Show if workingStatus in [4,7,8,9]

SINGLE W W8W9W10W11W12W14TopupW15W16W17W18W19W CHOICE 1 20W21W22W23W25W26W27W29

Have you worked in a paid job in the past?

- O Yes, I have done paid work in the past
- <sup>o</sup> O No, I have never done paid work
- 99 O Don't know

incomeFilter2 SINGLE CHOICE W27

A HOUSEHOLD income is the combined income of all earners in a household received from all sources before tax - including wages, salaries, rents, investment earnings and benefits. Which of the following do you know best?

- o Your household's weekly income
- <sup>2</sup> O Your household's monthly income
- <sup>3</sup> O Your household's annual income
- 9999 o Don't know

#### incomeHousehold\_Weekly if incomeFilter2 == 1

SINGLE CHOICE

W27

A household income is the combined income of all earners in a household received from all sources before tax - including wages, salaries, rents, investment earnings and benefits. What is your \*\*approximate\*\* total HOUSEHOLD income per week?<br/>
be anonymous and will not be shared with anyone in a way that can identify you.

- o Under £50 per week
- <sup>2</sup> o £50 £99 per week
- o £100 £199 per week
- <sup>4</sup> o £200 £299 per week
- <sup>5</sup> o £300 − £399 per week
- 6 o £400 £499 per week
- <sup>7</sup> o £500 £599 per week
- <sup>8</sup> o £600 £699 per week
- <sup>9</sup> o £700 £799 per week
- o £800 £899 per week
- o £900 £999 per week
- o £1,000 £1,439 per week
- o £1,440 £1,899 per week
- o £1,900 £2,899 per week
- o £2,900 or more per week
- 9999 O Don't know

### incomeHousehold\_Monthly if incomeFilter2 in [2,99]

SINGLE CHOICE

W27

A household income is the combined income of all earners in a household received from all sources before tax - including wages, salaries, rents, investment earnings and benefits. What is your \*\*approximate\*\* total HOUSEHOLD income per month?<br/>
\*\*br/><br/>
All the data you provide continues to be anonymous and will not be shared with anyone in a way that can identify you.

- <sup>1</sup> O Under £217 per month
- <sup>2</sup> o £217 £434 per month
- <sup>3</sup> o £435 £866 per month
- <sup>4</sup> £867 £1,299 per month
- <sup>5</sup> o £1,300 £1,732 per month
- <sup>6</sup> o £1,733 £2,166 per month
- o £2,167 £2,599 per month
- <sup>8</sup> o £2,600 £3,032 per month
- <sup>9</sup> o £3,033 £3,466 per month
- o £3,467 £3,899 per month
- o £3,900 £4,332 per month
- o £4,333 £6,249 per month
- o £6,250 £8,299 per month
- o £8,300 £12,499 per month
- <sup>15</sup> o £12,500 per month
- 9999 O Don't know

#### incomeHousehold\_Annual if incomeFilter2 == 3

SINGLE CHOICE

W27

A household income is the combined income of all earners in a household received from all sources before tax - including wages, salaries, rents, investment earnings and benefits. What is your \*\*approximate\*\* total HOUSEHOLD income per year?<br/>
be anonymous and will not be shared with anyone in a way that can identify you.

- O Under £2,600 per year
- o £2,600 £5,199 per year
- <sup>3</sup> o £5,200 £10,399 per year
- o £10,400 £15,599 per year
- <sup>5</sup> o £15,600 £20,799 per year
- 6 o £20,800 £25,999 per year
- o £26,000 £31,199 per year
- 8 0 £31,200 £36,399 per year
- <sup>9</sup> o £36,400 £41,599 per year
- o £41,600 £46,799 per year
- <sup>11</sup> o £46,800 £51,999 per year
- o £52,000 £74,999 per year
- <sup>13</sup> o £75,000 £99,999 per year
- o £100,000 £149,999 per year
- o £150,000 or more per year
- 9999 O Don't know

## Module: currentOccupation if workingStatus in [1,2,3]

#### SelfOcc

Please tell us about your current job. \*Please give **W1W10W** enough information to give a clear picture of what 20W21W2 OPEN 2W23W26 you do.selfOcc TEXTBOX W27W29 topup What is your job title?

cols 50 dk 1 1

#### selfOrg

rows

selfOrg W1W20W21W26 **OPEN TEXTBOX** W27W28 topup What does the firm or organisation you work at mainly make or do?

cols 50 dk 1 1 rows

#### selfOccStatus

SINGLE CHOICE

W1W9W10W11W12W15W16W17W18W19W
20W21W22W23W25W26W27W29 topup

W7 Are you an employee or self-employed/an independent contractor?

O An employee

Self-employed/an independent contractor

Don't know

Please tell us about their current job. \*Please give enough information to give a clear picture of what they do.\*

PartnerOcc

What is their job title?

cols 50
dk 1
rows 1

OPEN TEXTBOX W20

What does the firm or organisation they work at mainly make or do?

cols 50 dk 1 rows 1

Please tell us about their last job. \*Please give enough information to give a clear picture of what they did.\*

partnerOccLast

OPEN TEXTBOX

20

What was their job title?

cols 50

dk 1

rows 1

partnerOrgLast

**OPEN TEXTBOX** 

W20

What did the firm or organisation they worked at mainly make or do?

cols 50

dk 1

rows 1

#### selfOccSupervise

#### selfOccSupervise- Show if selfOccStatus==1

CHOICE

SINGLE W1W9W10W11W12W15W16W17W18W19W 20W21W22W23W25W26W27W29 topup

Do you supervise or are you responsible for the work of any other people?

- Yes
- No
- Don't know

#### selfOccOrgSize

selfOccOrgSize- Show if selfOccSupervise==1

SINGLE W1W9W10W11W12W15W16W17W18W19W CHOICE 20W21W22W23W25W26W27W29

How many people work for your employer at the place where you work?

- o 1 to 24 employees
- o 25 to 499 employees
- o 500 or more employees
- o Don't know

#### selfOccEmployees

selfOccEmployees- Show if selfOccStatus==0

SINGLE W1W9W10W11W12W15W16W17W18W19W to CHOICE 20W21W22W23W25W26W27W29

Do you work on your own or do you have employees?

- <sup>o</sup> O I do not have employees
- <sup>1</sup> O I have employees
- 99 O Don't know

selfNumEmployees

selfNumEmployees-Show if selfOccEmployees==1

SINGLE W W8W9W10W11W12topupW15W16W17W18W19W CHOICE 1 20W21W22W23W25W26W27W29

How many people do you employ at the place you work?

- <sup>1</sup> 0 1 to 24 employees
- <sup>2</sup> o 25 to 499 employees
- <sup>3</sup> o 500 or more employees
- 99 O Don't know

## occCheck if (workingStatus in [1,2,3] or prevJob==1) and not 1 in Occupation\_dk

W16W17W18W 20W21W22W23 W25W26W27W

SINGLE CHOICE

CHOICE 2

How well do you think that job you chose in the previous question describes what you do?

- <sup>1</sup> O Very badly
- o Fairly badly
- <sup>3</sup> O Neither well nor badly
- <sup>4</sup> Fairly well
- <sup>5</sup> o Very well
- 99 O Don't know

# occCheckPartner if (workingStatusPartner in [1,2,3,10] or prevJobPartner==1) and not 1 in Occupation\_dkPartner

W20 W25

SINGLE CHOICE

W26

How well do you think that the job you chose in the previous question describes what your partner does, or most recently did?

- <sup>1</sup> O Very badly
- <sup>2</sup> O Fairly badly
- Neither well nor badly
- <sup>⁴</sup> o Fairly well
- <sup>5</sup> Very well
- 99 O Don't know

# occCheckParent if (headHouseholdPast in [1,2]) and not 1 in Occupation\_dkParent

SINGLE CHOICE

W22W23W25W2 6W29

How well do you think that the job you chose in the previous question describes what your \$parenttitle did?

- o Very badly
- <sup>2</sup> O Fairly badly
- <sup>3</sup> O Neither well nor badly
- <sup>⁴</sup> o Fairly well
- <sup>5</sup> o Very well
- 99 O Don't know

#### Module: lastOccupation if prevJob==1

#### Page: lastOccSelf\_page

Please tell us about your last job.

#### selfOccLast

selfOccLast		W1W17W18W19W 20W21W22W23W2	
	OPEN TEXTBOX	5W26W27	topup
What was your job title?			

cols 50

dk 1

rows 1

#### selfOrgLast

selfOrgLast		W1W17W18W19W20 W21W22W23W25W2	
	OPEN TEXTBOX	6W27	topup
What did the firm or organisation you we	orked at mainly make or do?		

cols 50

dk 1

rows 1

<sup>\*</sup>Please give enough information to give a clear picture of what you did.\*

#### selfOccStatusLast

#### selfOccStatusLast

W1W10W11W12W15W16W17W18W19W SINGLE CHOICE 20W21W22W23W25W26W27W9

topup

Were you an employee or self-employed/an independent contractor?

- o An employee
- Self-employed/an independent contractor
- 99 O Don't know

#### selfOccSuperviseLast

selfOccSuperviseLast- Show if selfOccStatusLast==1

SINGLE W1W10W11W12W15W16W17W18W19W topu CHOICE 20W21W22W23W25W26W27W29 p

Did you supervise or were you responsible for the work of any other people?

- <sup>1</sup> o Yes
- o No
- 99 O Don't know

sector W19W20W21W26
SINGLE CHOICE W27W29 (top-up)

Which of the types of organisation do you work or did you work for in your current or most recent job?

- Private sector firm of company \*including, for example, limited companies and PLCS\*
- Nationalised industry or public corporation \*including, for example, the Post Office and the BBC\*
- Other public sector employer \*Incl eg: Central govt/ Civil Service/ Govt Agency Local authority/ Local Educ Auth/schools- Universities Health Authority / NHS hospitals / NHS Trusts/ GP surgeries Police / Armed forces\*
- 4 \*Charity/voluntary sector\* Including, for example, charitable companies, churches, trade unions
- 5 O Other [othersector]{open prompt= "please specify"}
- 8 o Self-employed
- 9 O Own your own business / company

999 o 9

sectorPartner if (workingStatusPartner in [1,2,3,10] or prevJobPartner==1)

SINGLE CHOICE

W20W25W27

Which of the types of organisation do they work or did they work for in their current or most recent job?

- Private sector firm of company \*including, for example, limited companies and PLCS\*
- Nationalised industry or public corporation \*including, for example, the Post Office and the BBC\*
- Other public sector employer \*Incl eg: Central govt/ Civil Service/ Govt Agency Local authority/ Local Educ Auth/schools- Universities Health Authority / NHS hospitals / NHS Trusts/ GP surgeries Police / Armed forces\*
- 4 o \*Charity/voluntary sector\* Including, for example, charitable companies, churches, trade unions
- Other [othersector] open prompt= "please specify"}
- 8 o Self-employed
- 9 Own your own business / company

999 o

## sectorParent if headHouseholdPast in [1,2]

SINGLE CHOICE

W22W23W25W26

Which of the types of organisation did your \$parenttitle work for when you were 14?

- Private sector firm of company \*including, for example, limited companies and PLCS\*
- Nationalised industry or public corporation \*including, for example, the Post Office and the BBC\*
- Other public sector employer \*Incl eg: Central govt/ Civil Service/ Govt Agency Local authority/ Local Educ Auth/schools- Universities Health Authority / NHS hospitals / NHS Trusts/ GP surgeries Police / Armed forces\*
- 4 o \*Charity/voluntary sector\* Including, for example, charitable companies, churches, trade unions
- 5 O Other [othersector]{open prompt= "please specify"}
- 8 o Self-employed
- 9 Own your own business / company

999 o

9

## selfOccOrgSizeLast

# selfOccOrgSizeLast- Show if selfOccSuperviseLast==1

SINGLE W1W10W11W12W15W16W17W18W19W top CHOICE 20W21W25W26

How many people worked for your employer at the place where you worked most recently?

- 1 0 1 to 24 employees
- <sup>2</sup> o 25 to 499 employees
- <sup>3</sup> o 500 or more employees
- 99 O Don't know

## selfOccEmployeesLast

selfOccEmployeesLast- Show if selfOccStatusLast==0

SINGLE W1W10W11W12W15W16W17W18W19W topu CHOICE 20W21W25W26 p

Did you work on your own or did you have employees?

- O I did not have employees
- o I had employees
- 99 O Don't know

#### self Num Employees Last

selfNumEmployeesLast-Show if selfOccEmployeesLast==1

SINGLE W1W10W11W12W15W16W17W18W19W topu CHOICE 20W21W25W26W27W29

How many people did you employ at the place you worked?

- <sup>1</sup> 0 1 to 24 employees
- <sup>2</sup> o 25 to 499 employees
- <sup>3</sup> o 500 or more employees
- 99 O Don't know

headHouseholdPast

#### headHouseholdPast

W8W9W10W11W13topup W15W16W22W23W25W2

SINGLE CHOICE

W1

6

Thinking back to when you were about 14, who was the main wage earner in your household?

- O My father
- <sup>2</sup> O My mother
- <sup>3</sup> O Someone else
- O No one in my house worked
- 99 O Don't know

# parentOcc

parentOcc	OPEN TEXTBOX	W1	topup
What job did your parent have? What wa	s the name or title of his job?		

cols 50

dk 1

rows 1

## parentOrg

parentOrg

OPEN TEXTBOX
W1 topup

What did the firm or organisation your parent worked at when you were 14 mainly make or do?

cols 50

dk 1

rows 1

# parentOccStatus

#### parentOccStatus SINGLE CHOICE W1 topup Was your parent an employee or self-employed/an independent contractor? o An employee o Self-employed/an independent contractor o Don't know

# p

		tOccSupervise- Show if			
pa	aren	tOccStatus==1	SINGLE CHOICE	W1	topup
Di	d you	r parent supervise or was he responsible for the work of any	other people?		
1	0	Yes			
0	0	No			
99 99	0	Don't know			

#### parentOccOrgSize

# parentOccOrgSize- Show if parentOccSupervise==1

SINGLE CHOICE W1 topup

About how many people worked for your parent's employer at the place where he worked?

- o 1 to 24 employees
- <sup>2</sup> o 25 to 499 employees
- <sup>3</sup> o 500 or more employees
- 99 O Don't know

# parentOccEmployees

parentOccEmployees- Show if parentOccStatus==0

SINGLE CHOICE W1 topup

Did your parent work on his own or did he have employees?

- O He did not have employees
- O He had employees
- 999 O Don't know

# parentNumEmployees

# parentNumEmployees- Show if parentOccEmployees==1

SINGLE W1W8 CHOICE W9 W10W11W13TopupW15 W16W25

How many people did he employ at the place he worked?

- o 1 to 24 employees
- <sup>2</sup> o 25 to 499 employees
- <sup>3</sup> o 500 or more employees
- 99 O Don't know

payRise if workingStatus in [1, 2, 3]]

SINGLE CHOICE

W25

Thinking about your main job, have you had a pay rise in the last 12 months? Please don't include changes in pay that were due only to a change in the hours you worked

- ¹ o Yes
- ° o No
- 99 O Don't know

#### payRiseAmount if payRise==1

SINGLE CHOICE

W25

And roughly what percentage increase did you get?

- o Less than 2%
- <sup>2</sup> o Between 2% and 5%
- O Between 6 and 10%
- <sup>4</sup> O Over 10%
- 99 O Don't know

# Demographics

# RprivSchnew

RprivSchnew			W8w9W	
	M	ULTIPLE CHOICE	W1	Topup
Did you ever go to a private, fee-paying pri *Please tick all that apply*	imary c	r secondary school in I	Britain?	
privPrimSchlW1_W4W7W9_W12W14W1 5		Yes – primary or mid	dle level	
privScndSchlW1_W4W7W9_W12W14W1 5		Yes – secondary level		
neverPrivSchlW1_W4W7W9_W12W14W 15		No – I never went to private school	a	Exclude other punches
prvSchDKW1_W4W7W9_W12W14W15		Don't know		Exclude other punches
	•••••		-	

# RprivSchnew

RprivSchnew		MULTIPLE CHOICE	W20W21W22W23W25W 26
Did you ever go to a private, fee-payin *Please tick all that apply*	ng prima	ry or secondary school in Brita	in?
privPrimSchl		Yes – primary or middle level	
privScndSchl		Yes – secondary level	
neverPrivSchl		No – I never went to a private school	e Exclude other punches
prvSchDK		Don't know	Exclude other punches

#### subjectHE

#### subjectHE- Show if eduChoice==1

W8w9TopupW15W

SINGLE CHOICE

W1

16

What subject area did you study in your most recent degree/diploma (at university etc) or what subject area are you studying now (if you are still studying)?

- I never attended higher education (university etc)
- O Engineering, Mathematics or Natural sciences
- Humanities, social sciences, psychology or education
- <sup>3</sup> o Medicine
- ⁴ o Law
- <sup>5</sup> O Economics or business
- <sup>7</sup> o Other
- 99 O Don't know
- <sup>99</sup> Skipped
- 99 Not Asked

# subjectHECurrent

# subjectHECurrent- Show if eduChoice==2

W8W9TopupW15W

SINGLE CHOICE W1

16

You mentioned earlier that you are a full time university student, what subject area are you mainly studying?

- O Engineering, Mathematics or Natural sciences
- Humanities, social sciences, psychology or education
- <sup>3</sup> o Medicine
- <sup>4</sup> o Law
- o Economics or business
- <sup>7</sup> o Other
- 99 O Don't know

# dependents

## dependents

W8W9W10W14Topup W19W20W21W22W23

MULTIPLE CHOICE W1 W25W26W29

Do you have day-to-day caring responsibilities for any of the following in your family? \*Please tick all that apply.\*

preschoolChildrenInHousehold	Pre-school aged children	
schoolChildrenInHousehold	School aged children	
sickOrElderlyInHousehold	Sick, disabled or elderly adults	
no Dependents In Household	None of the above	Exclude other punches

Do you have apply.*	o you have significant caring or financial responsibilities for any of the following? *Please tick all that oply.*						
careDuty_1			Adult children or step-children, aged 18 and over				
careDuty_2			Children or step-children, aged 17 and under				
careDuty_3			Parents or grandparents				
1 🗆	No – None						
2 🗆	Yes – caring responsibilities						

Grid-check W1 W28

marital W21W25W26W27

What is your current marital or relationship status?

Yes – financial responsibilities

careDuty

3 □

- <sup>1</sup> o Married
- <sup>2</sup> o In a civil partnership
- Separated but still legally married or in a civil partnership
- Living with a partner but neither married nor in a civil partnership
- <sup>⁵</sup> o In a relationship, but not living together
- Single
- <sup>7</sup> O Divorced
  - Widowed

marriageLength if marital in [1,2,3,4,5]

W21

How many years ago did you first start your relationship with your partner?

Less than a year ago
1 1-2 years ago
2 2-3 years ago
3 3-4 years ago
4 0 4-5 years ago
5 0 5-6 years ago
6 0 6-7 years ago
7 0 7-8 years ago
8 0 8-9 years ago
9 0 9-10 years ago
9 More than 10 years ago
9 0 Don't know

# euRefPartner if marital in [1,2,3,4,5]

W21

#### How did your partner vote in the EU referendum in 2016?

<sup>1</sup> o Leave

9

- <sup>2</sup> O Remain
- <sup>3</sup> O They did not vote
- They were not eligible to vote
- 9 0
- 9 Don't know
- 9
- 9

# vote2019Partner if marital in [1,2,3,4,5]

W21

And how about in the 2019 UK General Election, do you know which party your partner voted for or did they not vote?

1	0	Conservative
2	0	Labour
3	0	Liberal Democrat
4	0	if country==2> Scottish National Party (SNP)
5	0	if country==3> Plaid Cymru
12	0	Brexit Party/Reform UK
7	0	Green Party
6	0	United Kingdom Independence Party
9	0	Other
1 3	0	An independent candidate
9 9 9 8	0	They were not eligible to vote
9 9 9	0	Don't know
	•	

# speakWelsh

# speakWelsh- Show if country==3 SINGLE W1W8W9W10W11W12W15W16W20 CHOICE topup W21W22W23W25W26W27 W17 Can you speak Welsh?

- <sup>2</sup> O Yes, fluently
- <sup>1</sup> O Yes, but not fluently
- ° o No
- 99 O Don't know

# EU referendum vote intention

#### Note on the EU referendum questions:

During waves 7 and 8, respondents were asked which way they intended to vote in the EU referendum and then respondents who said don't know were asked a follow-up squeeze question. In wave 8 respondents were also asked about whether they had applied for a postal vote and whether they had voted with it.

euRefVote- Combines the squeezed and unsqueezed responses and postal votes where applicable euRefVoteUnsqueeze- Just the unsqueezed responses (excluding postal votes) euSqueeze- Just the squeezed responses

euRefVotePost- just the postal vote responses

#### euExpRef

euExpRef SINGLE CHOICE W7

In this upcoming referendum on Britain's membership of the European Union, voters will be asked "Should the United Kingdom remain a member of the European Union or leave the European Union?" How do you think you will vote?

- 1 O To remain a member of the European Union
- 2 o To leave the European Union
- 3 o I would not vote
- o Don't know

521

# happyLeave

ha	арр	yLeave	SINGLE CHOICE	W7
Но	)W W	vill you feel if Britain votes to leave the EU?		
4	0	Very unhappy		
<del>1</del>	0	Somewhat unhappy		
3	0	A little unhappy		
4	0	Indifferent		
- - 5	0	A little happy		
6	0	Somewhat happy		
7	0	Very happy		
99 99	0	Don't know		

#### euRefTurnout

euRefTurnout SINGLE CHOICE W7 W9

Many people don't vote in elections these days. How likely is it that you will vote in the referendum on Britain's membership of the European Union on June 23<sup>rd</sup>?

- O Very likely that I would vote
- <sup>4</sup> o Fairly likely
- <sup>3</sup> O Neither likely nor unlikely
- <sup>2</sup> o Fairly unlikely
- O Very unlikely that I would vote
- 🥯 o Don't know

## postalapply

#### postalapply

SINGLE CHOICE

W8

It is possible to vote by post in the EU referendum that will be held on June 23<sup>rd</sup>. Have you applied for a postal vote?

- θ ο Νο
- <sup>1</sup> o Yes
- 9 O Don't know


9

# postalTurnout

ро	sta	Turnout if postalapply==1	SINGLE CHOICE	W
And	d ha	ve you already voted (by post)?		
θ	0	No		
1	0	Yes		
9 9 9	0	Don't know		

# euRefVote

euRefVote	SINGLE CHOICE	W7	W8W9W10W11W12W13W14W15W16W 17W18W19			
If you do vote in the refere you will vote? W7W8	ndum on Britain's	s mem	bership of the European Union, how do you think			
Which way did you vote in the EU referendum? W9						
If there was another referendum on EU membership, how do you think you would vote? W10W11W12W13W14W15W16W17W18W19W21W22W23						



#### euRefVote

#### euRefVote

W1W2W3W4W

SINGLE CHOICE

6

If there was a referendum on Britain's membership of the European Union\$turnoutText, how do you think you would vote?

- ° o Stay in the EU
- o Leave the EU
- o I would not vote
- 99 O Don't know

#### euRefVoteAfter

#### euRefVote

W20

W21W22W23W24W25W26 W27W29

SINGLE CHOICE

If there were another referendum on EU membership, how do you think you would vote?

- o Rejoin the EU
- <sup>1</sup> O Stay out of the EU
- o I would not vote
- 99 O Don't know

#### happyEULeaveResultSc alePost

SINGLE CHOICE

How happy or sad are you that the United Kingdom has left the EU?

- o Extremely sad
- <sup>10</sup> O Extremely happy
- 99 O Don't know

#### euRefVotePost

euRefVotePost if postalTurnout==1	SINGLE CHOICE	W8
Which way did you vote?		

- <sup>θ</sup> O Remain in the EU
- <sup>1</sup> O Leave the EU
- 9 O Don't know

9

#### euSqueeze

euSqueeze if euRefVote == 9999

SINGLE CHOICE W7 W8

Are you leaning more towards one side or another in the EU Referendum?

- o Will not vote
- o Yes-Leave
- o Yes-Remain
- 99 O No-not decided

#### euRefInterest

euRefInterest

SINGLE W7W8

How interested are you in the EU referendum that will be held on June 23<sup>rd</sup>?

O Very interested

- <sup>3</sup> o Somewhat interested
- O Not very interested
- O Not at all interested
- 99 O Don't know

-2-

# euRefFinal

euRefFinal		W	
		8	
		W	
	SINGLE	W7 9	
[If the UK votes to leave the EU, do you think to referendum?	the decision will be final or might	there be a se	cond

- <sup>1</sup> O The decision will be final
- <sup>2</sup> O There might be a second referendum
- 99 O Don't know

#### MIIEU

MIIEU		W 8 W		
	SINGLE	W7 5		
What matters most to you when deciding how to vote in the EU referendum?				
If there was another EU referendum, what would matter most to you when deciding how to vote? (W15)				

- <sup>1</sup> o Please write in
- 99 O Don't know

#### 15 category coding of open-ended MIIEU responses

- 1 o Immigration
- 2 o Economy
- 3 o Foreign policy
- 4 o British/English identity
- 5 o Protection of rights
- 6 O Sovereignty/EU bureaucracy
- 7 Cosmopolitanism
- 8 Campaign/outcome fairness
- 9 O Social identity/partisanship
- 10 ° EU integration/stability
- 11 ° Family
- 12 ° EU spending/regulations/cost
- 13 Other stability or uncertainty
- 97 On content to reason
- 98 <sup>O</sup> Other

54 category coding of open-ended MIIEU responses

- 2 British identity
- 3 British influence in the world
- 4 bureaucracy
- 5 debt
- 6 democratic deficit
- 7 don't know
- 8 economic stability
- 9 economy general
- 10 economy personal
- 11 emotional
- 12 English identity
- 13 environment
- 14 equality
- 15 EU accountability
- 16 EU identity/cosmopolitan
- 17 EU spending
- 18 EU spending-neg
- 19 EU spending-pos

20	EU stability
21	family
22	fiscal
23	fishing
24	freedom of movement
25	further integration
27	general concerns
28	human rights
29	immigration
30	influence over EU
31	international cooperation
32	judicial
33	living standards
34	NHS
35	other
36	partisan-neg
37	partisan-pos
38	peace
39	red tape

refugees

41 scotland 42 security 43 social cohesion 44 social identity sovereignty 45 46 trade 47 truth 48 turkey 49 uncertainty unemployment 50 51 worker rights election/campaign fairness 54 respecting result 55 EU reform 56 british greatness 57 58 stability in general

## SecondRef

dealVnodeal

SINGLE

W

W15 6

If there were a referendum where the options were the government's withdrawal deal or to leave the EU without a deal, which would you vote for? W15

If there was a referendum where the options were the government's withdrawal deal or to leave the EU without a deal, what would you vote for? W16

- <sup>1</sup> o The government's withdrawal deal
- <sup>2</sup> O Leave without a deal
- <sup>3</sup> O I would not vote
- 99 O Don't know

dealVremain W16W SINGLE W15 17W18

If there were a referendum where the options were the government's withdrawal deal or remaining in the EU, which would you vote for? W15W17

If there was a referendum where the options were the government's withdrawal deal or remain in the EU, what would you vote for? W16

- <sup>1</sup> O The government's withdrawal deal
- <sup>2</sup> O Remain in the EU
- <sup>3</sup> O I would not vote
- 99 O Don't know

#### remainVnodeal

SINGLE W15 W16W17

If there were a referendum where the options were to leave the EU without a deal or remaining in the EU, which would you vote for? W15W17

If there was a referendum where the options were to leave the EU without a deal or remain in the EU, what would you vote for? W16

- <sup>1</sup> O Leave without a deal
- <sup>2</sup> O Remain in the EU
- ³ I would not vote
- 99 O Don't know

#### partyIdEU

[partyldEU if (partyld1 in [1,2,3,4,5,6,7,8,9] or partyldSqueeze1 in [1,2,3,4,5,6,7,8,9])]{

SINGLE

W7 W8

Do you think that other people who are close to \$partyPlural mainly want to remain in the EU or leave the EU?

- o Mainly leave
- <sup>2</sup> O Mainly remain
- Fairly evenly split
- 99 O Don't know

[partyldEUretro if (partyld1 in [1,2,3,4,5,6,7,8,9] or partyldSqueeze1 in [1,2,3,4,5,6,7,8,9])]

SINGLE

W9

How do you think that other people who are close to \$partyPlural voted in the referendum?

- <sup>1</sup> O Mainly leave
- <sup>2</sup> O Mainly remain
- Fairly evenly split
- 99 O Don't know

## euRefExpectation

Don't know

euRefExpectation

SCALE W7 W8

How likely do you think it is that the UK will vote to leave the EU?

UK will definitely vote to remain in the EU

UK will definitely vote to leave the EU

# Ethnocentrism

#### ethnoGrid

ethnoGrid		W9
		W1
DYNAMIC GRID	W7	0
How much do you agree or disagree with the following statements?		

roworder randomize

ROWS

ethno1 Britain has a lot to learn from other countries in running its affairs

ethno2 I would rather be a citizen of Britain than of any other country in

the world

ethno3 There are some things about Britain today that make me ashamed

to be British

ethno4 People in Britain are too ready to criticise their country

ethno5 The world would be a better place if people from other countries

were more like the British

ethno6 I am often less proud of Britain than I would like to be

**COLUMNS** 

O Strongly disagree

<sup>2</sup> o Disagree

<sup>3</sup> O Neither agree nor disagree

⁴ o Agree

<sup>5</sup> ○ Strongly agree

99 O Don't know

# Change preferences

# prefChangeGrid

prefChangeGrid	DYNAMIC GRID	W7	W10W11W25 W27
How much do you agree or dis	agree with the following statements?		

roworder randomize

**ROWS** 

radical We need to fundamentally change the way society works in Britain

harkBack Things in Britain were better in the past

#### **COLUMNS**

- <sup>1</sup> O Strongly disagree
- o Disagree
- <sup>3</sup> O Neither agree nor disagree
- <sup>4</sup> o Agree
- o Strongly agree
- 99 O Don't know

# Referendum leader likes

#### euLeaderLike

#### euLeaderLike

**DYNAMIC GRID** 

W7W8W9W11W13 W15W19

How much do you like or dislike each of the following political figures?

How much do you like or dislike each of the following political figures? \*If you haven't heard of the politician choose don't know\*

roworder randomize

**ROWS** 

likeJohnson Boris Johnson W7W8W9W13W14W15W17W18W19

LikeGove Michael Gove (in partyleaderlike grid in W9) W7W8W9W14

LikeOsborne George Osborne W7W8W9

LikeAlanJohnson Alan Johnson W7W8

likeMogg Jacob Rees-Mogg W14W15

likeHunt Jeremy Hunt W14

likeJavid Sajid Javid W14

likeUmunna Chuka Umunna W15

likeBerger Luciana Berger W15

likeSoubry Anna Soubry W15

likeStarmer W19

likeLongBailey Rebecca Long-Bailey W19

likeRayner Angela Rayner W19

likePhillips Jess Phillips W19

likeDavey Ed Davey W19

likeMoran Layla Moran W19

COLUMNS

- O O Strongly dislike
- <sup>1</sup> 0 1
- <sup>2</sup> 0 2
- <sup>3</sup> 0 3
- 4 0 4
- 5 0 5
- 6 0 6
- <sup>7</sup> o 7
- 8 0 8
- 9 0 9
- <sup>10</sup> o 10 Strongly like
- 99 O Don't know

**Best Prime Minister** 

#### bestPm

bestPM W7W8W10W11W12W17W SINGLE 18
Who would make the best Prime Minister?

- David Cameron W7W8 / Theresa May W10W11W12 /Boris Johnson W17W18 / Rishi Sunak W27W28
- o Jeremy Corbyn / Keir Starmer W27W28
- <sup>3</sup> O Neither
- 99 O Don't know

## Police and Crime Commissioner elections

### crimeLocal

crimeLocal SINGLE W7

Do you think that the level of crime \*\*in your local area\*\* is getting higher, getting lower or staying about the same?

- O Getting a lot lower
- <sup>2</sup> O Getting a little lower
- <sup>3</sup> O Staying about the same
- Getting a little higher
- <sup>5</sup> Getting a lot higher
- 99 O Don't know

### pccTurnout

pccTurnout SINGLE CHOICE W8W21

There were also Police and Crime Commissioner elections in your area. Did you vote in these elections?

- <sup>1</sup> O Yes, voted
- ° O No, did not vote
- 99 O Don't know

## pccVote if gor!= 7 & gor!=11

GRID W7 W8W21

Elections for Police and Crime Commissioners are also taking place on May 5th. If you do vote in the \*PCC elections\*, which candidate for Police and Crime Commissioner will you vote for as your first and second choices?

Which candidate for Police and Crime Commissioner did you vote for as first and second choices? W21

#### **ROWS**

pccVote1 First choice

pccVote2 Second choice

#### **COLUMNS**

o Will not vote

- o Did not state a preference W21
- o The Conservative candidate
- o The Labour candidate
- <sup>3</sup> O The Liberal Democrat candidate
- The Plaid Cymru candidate if country==3
- 6 O The UKIP candidate
- <sup>7</sup> o The Green candidate
- <sup>12</sup> O The Reform UK candidate W21
- 9 O Any other candidate
- <sup>10</sup> O Will not state a choice
- 99 O Don't know

## Local elections

## localTurnout

# localTurnout if localElection==1 SINGLE W7 How likely is it that you will vote in the local elections on May 5th?

5 O Very likely that I will vote
4 O Fairly likely
3 O Neither likely nor unlikely
2 O Fairly unlikely
1 O Very unlikely that I will vote
9999 O Don't know

# localTurnoutRetro if localElection==1 and country in [1,4]

SINGLE W21

Many areas of England held local and/or Mayoral elections on May 6th. Did you vote in your local election?

- O No, I did not vote
- o Yes, I voted
- 3 O There wasn't a local election in my area
- 9999 O Don't know

## localElectionVote if localTurnoutRetro==1

SINGLE

W21

Which party did you vote for in the local elections?

- O Conservative
- <sup>2</sup> O Labour
- <sup>3</sup> O Liberal Democrat
- Scottish National Party (SNP) if country==2
- O Plaid Cymru if country==3
- O United Kingdom Independence Party (UKIP)
- o Green Party
- Other (please specify)
- o Reform UK
- 99999 O Don't know

## [localVote if localElection==1 and localTurnout!=111]

SINGLE W7

And if you do vote in the \*local elections\*, which party will you vote for?

- o I will not vote
- <sup>1</sup> O Conservative
- o Labour
- <sup>3</sup> O Liberal Democrat
- O United Kingdom Independence Party (UKIP)
- <sup>7</sup> O Green Party
- <sup>9</sup> O Other (please specify)
- 99999 o Don't know

## Devolved elections

### welshTurnout

welshTurnout if country == 3

SINGLE

W7W8W21

How likely is it that you will vote in the Welsh Assembly elections on May 5th?

- 5 O Very likely that I will vote
- 4 O Fairly likely
- 3 O Neither likely nor unlikely
- 2 O Fairly unlikely
- o Very unlikely that I will vote
- 9999 O Don't know

#### welshTurnout if country == 3

SINGLE W21

Many people have told us that they didn't manage to vote in the election for the Senedd (Welsh Parliament). How about you, did you manage to vote in the election?

- o Yes, voted
- o No, did note vote
- 9999 O Don't know

#### scotTurnout

## scotTurnout if country == 2

SINGLE

W7W8

How likely is it that you will vote in the Scottish Parliament elections on May 5th?

- o Very likely that I will vote
- 4 O Fairly likely
- Neither likely nor unlikely
- 2 O Fairly unlikely
- o Very unlikely that I will vote
- 9999 O Don't know

#### scotTurnout if country == 2

SINGLE W21

Talking to people about the election to the Scottish Parliament on 6th May, we have found that a lot of people \*didn't\* manage to vote. How about you, did you manage to vote in the Scottish Parliament election?

- o Yes, voted
- O No, did note vote
- 9999 O Don't know

#### IondonTurnout

londonTurnout SINGLE W7W8

How likely is it that you will vote in the London Mayoral and Assembly elections on May 5th?

- 5 O Very likely that I will vote
- 4 O Fairly likely
- 3 O Neither likely nor unlikely
- 2 O Fairly unlikely
- O Very unlikely that I will vote
- 9999 O Don't know

londonTurnout SINGLE W21W26

Talking to people about the London elections on the 6th May, we have found that a lot of people \*didn't\* manage to vote. Did you vote in the London elections? (W21)

Talking to people about the London elections on the 2nd May, we have found that a lot of people \*didn't\* manage to vote. Did you vote in the London elections? (W26)

- o Yes, voted
- 2 O No, did not vote
- o I don't live in London
- 9999 O Don't know

#### londonMayorVote

RANK

W7W8W21

If you do vote, which candidates will you choose for your first and second preference in the London Mayoral Election?: (W7)

If you do vote, which candidates will you choose for your first and second preference in the London Mayoral Election?: (W8)

Which candidates did you choose for your first and second preference in the London Mayoral Election? (W21)

#### **ROWS**

londonFirst W7 First choice

londonSecond W7 Second choice

IondonFirstPost W8 First choice

londonSecondPost W8 Second choice

londonFirstChoice W21 First choice

IondonSecondChoice W21 Second choice

- <sup>1</sup> O Zac Goldsmith (Conservative) W7W8
- o Shaun Bailey (Conservative) W21
- o Sadiq Khan (Labour) W7W8W21
- O Caroline Pidgeon (Liberal Democrat)
  W7W8
- <sup>3</sup> O Luisa Porritt (Liberal Democrat) W21
- Peter Whittle (UKIP) W7W8
- <sup>7</sup> O Sian Berry (Green Party) W7W8W21
- George Galloway (Respect) W7W8
- o Any other candidate W7W8
- 9 Other W21
- o Will not vote W7W8
- o Will not choose a candidate W7W8
- 9999 o Don't know W7W8

## I on don Assembly Constituency

### [londonAssemblyConstituency]

SINGLE W7W8W21W26

In the London Assembly Election you will receive two ballots papers: a constituency member ballot and an assembly-wide ballot. If you do vote, which party's candidate will you vote for to be your Assembly \*constituency\* Member? W7W8

In the London Assembly Election you received two ballots papers: a constituency member ballot and an assembly-wide ballot. Which party's candidate did you vote for to be your Assembly \*constituency\* Member? W21W26

0	0	I will not vote W7W8
0	0	Did not state a preference W21
1	0	The Conservative candidate
2	0	The Labour candidate
3	0	The Liberal Democrat candidate
6	0	The UKIP candidate W7W8
7	0	The Green candidate
9	0	Any other candidate
9999	0	Don't know

## I on don Assembly Wide

## [londonAssemblyWide]

SINGLE W7W8W21W26

And which party or independent candidate will you vote for to be your \*Assembly-wide\* member? W7W8

And which party's candidate did you vote for to be your Assembly-wide member? W21W26

0	0	I will not vote W7W8

- **0** O Did not state a preference W21
- **1** O Conservative
- 2 O Labour
- **3** O Liberal Democrat
- 6 O UKIP W7W8
- **7** O Green
- 12 O Reform UK
- **9** O Any other party or candidate
- **9999** O Don't know

## **Immigration**

## immigGrid

immigGrid

W8W9W10W11W12W13W14W15W16W 17W20W21W22W23W25W26W27W28W

GRID W7 29

Some people think that the UK should allow \*many more\* immigrants to come to the UK to live and others think that the UK should allow \*many fewer\* immigrants. Where would you place yourself and the parties on this scale?

ROWS

immigself Yourself

immigCon Conservative

immigLab Labour

immigLD Liberal Democrats

immigSNP SNP (if country==2)

immigPC Plaid (if country==3)

immigUKIP UKIP (not W20 onwards)

immigGreen Greens

immigTIG The Independent Group

W15W16

immigBrexit The Brexit Party/Reform UK

W15W16W17W20W21W22W

23W25W27

- o O Many fewer
- <sup>1</sup> 0 1
- <sup>2</sup> 0 2
- <sup>3</sup> 0 3
- <sup>4</sup> o 4
- <sup>5</sup> 0 5
- <sup>6</sup> 0 6
- <sup>7</sup> o 7
- 8 0 8
- <sup>9</sup> o 9
- <sup>10</sup> o 10 Many more
- 99 O Don't know

## Types of immigrants

## immigTypes

immigTypes			W8W13W20W
9. <b>/  </b>	GRID	W7	25W26

Do you think that Britain should allow more or fewer of the following kinds of people to come and live in Britain?

ROWS			
As	sylun	nMore	Asylum Seekers
euMore		re	Workers from other EU countries
noneuMore studentsMore familiesMore		More	Workers from outside the EU
		itsMore	Foreign students
		esMore	Families of people who already live here
COL	UMN	NS	
0	0	0 Many fewer	
1	0	1	
2	0	2	
3	0	3	
4	0	4	
5	0	5	
6	0	6	
7	0	7	
8	0	8	
9	0	Q	

<sup>10</sup> o 10 Many more

99 O Don't know

## **EU** attitudes

### betterDealEU

betterDealEU SINGLE W7 W8

[betterDealEU]{single} If Britain chooses to remain in the EU, do you think Britain will have a better or worse deal as a result of recent government negotiations over Britain's relationship with the EU?

- o I don't know what was negotiated
- <sup>1</sup> o Much worse
- <sup>2</sup> o Worse
- o Slightly worse
- <sup>4</sup> O About the same
- o Slightly better

  o
- <sup>6</sup> o Better
- O Much better
- 99 O No-no decided

### childBenefitsRepatriate

#### childBenefitsRepatriate

SINGLE

W7 W8

[childBenefitsRepatriate] Should EU citizens who work in Britain be allowed to claim child-benefits for their children who live elsewhere?

- Yes, the same amount as UK citizens
- Yes, but pegged to the cost of living where their children live
- No, not at any level
- 99 O Don't know

## benefits To Migrants

#### benefitsToMigrants

SINGLE

W7

W8

[benefitsToMigrants] Thinking of people coming to live in Great Britain, when do you think they should obtain the same rights to social benefits and services as citizens already living here?

- O Immediately on arrival
- After living in Great Britain for a year, whether or not they have worked
- O After they have worked and paid taxes for at least four years
- Only after they become a British citizen
- o They should never get the same rights
- 99 O Don't know

## ukCooperatePref

#### ukCooperatePre f

W8W10W1

W7 5

DYNAMIC GRID

Is this good or bad for Britain:

roworder randomize

**ROWS** 

ukCoopTrade Free trade with Europe

ukCoopWorkers Europe-wide rules for worker protection W7W8W15

ukCoopCAP A Common European Agricultural Policy (farming subsidies)

W7W8W10

ukCoopMovement Allowing the free movement of workers within Europe W7W8W15

ukCoopEuro Joining a single European currency I am often less proud of Britain

than I would like to be W7W8

#### **COLUMNS**

o Good for Britain

<sup>2</sup> O Neither good nor bad for Britain

<sup>3</sup> O Bad for Britain

99 O Don't know

560

#### effectsEU1

W7W8W10W11W13W14W15W

16

**DYNAMIC GRID** 

Do you think the following would be higher, lower or about the same if the UK leaves the European Union?

Do you think the following will be higher, lower or about the same after the UK leaves the European Union? W15W16W17

roworder

randomize

#### **ROWS**

effectsEUUnemployment

Unemployment

effectsEUTrade

International trade

effectsEUImmigration

Immigration to the UK

effectsEUTerror

The risk of terrorism

euLeaveVoice

Britain's influence in the world

- <sup>1</sup> O Much lower
- <sup>2</sup> o Lower
- <sup>3</sup> O About the same
- ⁴ o Higher
- <sup>5</sup> Much higher
- 99 O Don't know

#### effectsEU2

W8W10W11W13W14W15W16W

W7

17

Do you think the following would be better, worse or about the same if the UK leaves the European Union?

Do you think the following will be better, worse or about the same after the UK leaves the European Union? W15W16W17

roworder

randomize

**DYNAMIC GRID** 

**ROWS** 

effectsEUWorkers Working conditions for British workers

effectsEUEcon The general economic situation in the UK

effectsEUFinance My personal financial situation

effectsEUNHS The NHS

effectsEUEconScot if country==2 The general economic situation in Scotland

W11W13W15W16W17

effectsEUEconWales if country==3 The general economic situation in Wales

W11W13W15W16W17

- <sup>1</sup> O Much worse
- <sup>2</sup> o Worse
- <sup>3</sup> O About the same
- ⁴ o Better
- <sup>⁵</sup> o Much better
- 99 O Don't know

effectsEU3

W8W10W11W13W14W15W16W

W7 17

DYNAMIC GRID

As a result of the UK \*leaving\* the European Union, how much more likely is it that... W15W16W17

roworder

randomize

**ROWS** 

euLeaveBigBusiness Big companies would leave the UK

If the UK \*leaves\* the European Union, how much more likely is it that...

euLeaveScotIndep Scotland would leave the UK

UKsovereigntyPost The UK parliament will have more power

#### **COLUMNS**

o Much less likely

<sup>2</sup> o Less likely

3 O About as likely

o More likely

Much more likely

99 O Don't know

DYNAMIC GRID

W21W22W23

Do you think the following would be better, worse or about the same \*if Britain had remained in the European Union\*?

roworder randomize

**ROWS** 

effectsRemainTrade International trade (W21)

effectsRemainEcon The general economic situation in the UK (W21W22W23)

effectsRemainFinance My personal financial situation (W21W22W23)

effectsRemainVaccine Vaccine distribution in the UK (W21)

- o Much worse
- <sup>2</sup> o Worse
- <sup>3</sup> O About the same
- ⁴ o Better
- <sup>⁵</sup> o Much better
- 99 O Don't know

	effectsEU3	DYNAMIC GRID	W21
	Do you think the follo European Union*?	wing would be higher or lower or about the sa	ame *if Britain had remained in the
r	oworder	randomize	
R	ROWS		

effectsRemainCovidDeaths COVID-19 deaths in the UK

- <sup>1</sup> O Much lower
- <sup>2</sup> o Lower
- <sup>3</sup> O About the same
- <sup>4</sup> o Higher
- <sup>5</sup> O Much higher
- 99 O Don't know

dealGoodBad W15W16W17

Do you think the deal the British government negotiated with the EU is good or bad for Britain?

#### **COLUMNS**

- <sup>1</sup> O Very bad
- <sup>2</sup> o Bad
- <sup>3</sup> O Neither good nor bad
- 4 O Good
- <sup>5</sup> o Very good
- 99 O Don't know

leaveHandle W15W16

How well do you think the process of leaving the EU is going?

- <sup>1</sup> O Very badly
- <sup>2</sup> o Badly
- <sup>3</sup> o Neither well nor badly
- 4 o Well
- ⁵ o Very well
- 99 O Don't know

## leaveResponsibl

W15W16

Who do you think is responsible for the process of leaving the EU going  $\ensuremath{\$}$  leaving rating text?  $\ensuremath{\$}$  Tick all that apply  $\ensuremath{\$}$ 

1	0	leaveResponsible_1	Theresa May
2	0	leaveResponsible_2	Conservative party MPs
3	0	leaveResponsible_3	Jeremy Corbyn
4	0	leaveResponsible_4	Labour party MPs
5	0	leaveResponsible_5	The Democratic Unionist Party (DUP)
6	0	leaveResponsible_6	The European Union (EU)
7	0	leaveResponsible_7	Parliament as a whole
8	0	leaveResponsible_8	Other
11 1	0	leaveResponsible_111	None of these
99 99	0		Don't know

## noDealProspects

GRID

W15W16W 19

Would leaving the EU \*\*without agreeing a deal\*\* be good or bad for Britain?

shortTermNoDeal Over the next six

months

longTermNoDeal Over the next 10 years

- ° o 0- Extremely bad
- ¹ 0 1
- <sup>2</sup> 0 2
- <sup>3</sup> 0 3
- 4 0 4
- <sup>5</sup> o 5
- <sup>6</sup> 0 6
- <sup>7</sup> o 7
- 8 0 8
- 9 0 9
- <sup>10</sup> O 10 Extremely good
- 99 O Don't know

#### mpBrexitView

SINGLE

W11W12W15 W16W17W18

Thinking about your local MP, do you think they support or oppose Brexit?

#### **COLUMNS**

- <sup>1</sup> O Strongly oppose
- <sup>2</sup> o Oppose
- Neither support nor oppose
- <sup>4</sup> Support
- <sup>5</sup> Strongly support
- 99 O Don't know

### delayOrNoDeal

SINGLE

W15

As you may be aware, the government has had difficulty getting its Brexit deal through parliament. What do you think the government should do if these are the available options?

- O Leave with no deal
- Delay Brexit until parliament can agree a deal
- 99 O Don't know

## $certainty {\sf EUEffect}$

## certaintyEUEffec

DYNAMIC GRID W7 W8

How sure are you about what would happen to the UK if it left the EU or if it remained in the EU?

roworder randomize

ROWS

certaintyUKLeave If the UK \*\*leaves\*\* the EU

certaintyUKRemain If the UK \*\*remains\*\* in the EU

#### **COLUMNS**

<sup>1</sup> O Very unsure

<sup>2</sup> O Quite unsure

<sup>3</sup> O Quite sure

<sup>4</sup> o Very sure

99 O Don't know

## groupsSupportEU

## groupsSupportE

DYNAMIC GRID W7 W8

Which side in the referendum do you think these groups support?

roworder randomize

**ROWS** 

businessSupport Business and industry

tuSupport Trade unions

labSupport Labour MPs

conSupport Conservative MPs

ldSupport Liberal Democrat MPs

snpSupport Show if country==2 SNP MPs

plaidSupport Show if country==3 Plaid Cymru MPs

parliamentSupport Parliament as a whole

cabinetSupport The Cabinet

- O Mainly remain
- <sup>2</sup> O Fairly evenly divided
- <sup>3</sup> O Mainly leave
- 99 O Don't know

### fairShare

fairShare DYNAMIC GRID W7 W8

Would you say that each of these countries gets more or less than its fair share of EU spending?

roworder randomize

ROWS

franceFairShare France

britainFairShare Britain

germanyFairShare Germany

#### **COLUMNS**

<sup>1</sup> O Much \*less\* than its fair share

o A little \*less\* than its fair share

<sup>3</sup> O About its fair share

<sup>4</sup> O A little \*more\* than its fair share

o Much \*more\* than its fair share

99 O Don't know

#### euRetro

euRetro DYNAMIC GRID W7 W8

How much do you agree or disagree that the EU has...

roworder randomize

**ROWS** 

euPreventWar Helped to prevent war in Europe

euUKRich Made Britain more prosperous

euCloser Brought people from different EU countries closer together

UKsovereignty Undermined the powers of the UK Parliament

euRedTape Created more red tape for business euMemberJoin Allowed too many countries to join.

- O Strongly disagree
- <sup>2</sup> O Disagree
- <sup>3</sup> O Neither agree nor disagree
- <sup>4</sup> O Agree
- <sup>5</sup> Strongly agree
- 99 O Don't know

turkey SCALE W7 W8

Would the EU be better or worse if it allowed Turkey to join as a member state?

- <sup>⁵</sup> Much better
- 4 o Better
- <sup>3</sup> O About the same
- <sup>2</sup> o Worse
- <sup>1</sup> O Much worse
- 99 O Don't know

## euAgreeDisagree

## euAgreeDisagre

DYNAMIC GRID W7 W8

How much do you agree or disagree with the following statements?

roworder randomize

ROWS

euParlOverRide The British Parliament should be able to override all EU laws

euLawsLevel Some laws are better made at the European level

echr European courts should be able to make decisions about human

rights cases in Britain W15

cancelBrexit Parliament should cancel Brexit without a second referendum

W15W16W17

- <sup>1</sup> O Strongly disagree
- <sup>2</sup> o Disagree
- <sup>3</sup> O Neither agree nor disagree
- ⁴ o Agree
- o Strongly agree
- 99 O Don't know

likelyBrexit SINGLE W19

How likely do you think it is it that Brexit will happen within the next 12 months?

#### **COLUMNS**

- <sup>1</sup> O Very unlikely
- <sup>2</sup> o Fairly unlikely
- <sup>3</sup> O Neither likely nor unlikely
- <sup>4</sup> Fairly likely
- <sup>⁵</sup> o Very likely
- 99 O Don't know

## socialIdentityGlobal

#### socialIdentityGlobal

W8W9W10W

GRID W7 15W19

How much do you have in common with the following groups (apart from what they think about Europe)?

#### **ROWS**

socialidentityGlobalLeave People who want to leave the EU

socialidentityGlobalRemain People who want to remain in the EU

- ° o O Nothing in common
- ¹ 0 1
- <sup>2</sup> 0 2
- ³ о 3
- <sup>4</sup> 0 4
- <sup>5</sup> o 5
- <sup>6</sup> o 6
- <sup>7</sup> o 7
- 8 0 8
- <sup>9</sup> o 9
- <sup>10</sup> O 10 A great deal in common
- 99 O Don't know

# unicornGrid if getsNewPlayground==1 or country==2

DYNGRID

W15

Do you think it is possible that the EU would agree to a withdrawal deal that...

#### **ROWS**

possibleTradeNI Allows Britain to make its own trade deals with other countries

AND keeps an open border between Northern Ireland and the rest

of the UK

possibleImmigNI Allows Britain to control immigration from EU countries AND keeps

an open border between Northern Ireland and the rest of the UK

possibleMarketsImmig Maintains Britain's free access to EU markets AND allows Britain to

control immigration from EU countries

possibleMarketsTrade Maintains Britain's level of access to EU markets AND allows Britain

to make its own trade deals with other countries

possibleImmigTrade Allows Britain to control immigration from EU countries AND allows

Britain to make its own trade deals with other countries

possibleMarketsNI Maintains Britain's free access to EU markets AND keeps an open

border between Northern Ireland and the rest of the UK

#### **COLUMNS**

O Not Possible

<sup>1</sup> o Possible

99 O Don't know

noDealResults if getsNewPlayground==1 or		W
country==2		1
	MULTIPLE	5
If Britain leaves the EU **without** a deal, which of the apply*	nese do you think would happe	n? *Tick all that

#### ROWS

noDealResults_1	British firms would keep their access to EU markets
noDealResults_2	The border between Northern Ireland and the rest of the UK would remain open
noDealResults_3	The border between Northern Ireland and Ireland would remain open
noDealResults_4	Britain would be able to make its own trade deals with other countries
noDealResults_5	Britain would still have to follow rules and regulations set by the EU
noDealResults_6	Britain would be able to control EU immigration
noDealResults_111	None of these

- ¹ o Yes
- <sup>2</sup> O No
- 99 O Don't know

module freespeech order=randomize if	
getsNewPlayground==1 and country in [1,3]}	
	DYNGRID

Consider a person who believe that whites are racially superior to all other races. Do you think such a person should be allowed to . .

#### **ROWS**

freeSpeechRacistSpeech Make a speech in your community

freeSpeechRacistElection stand as a candidate in elections

freeSpeechRacistTV give interviews on television to put their

case

freeSpeechRacistTeach teach 15 year olds in schools

- <sup>1</sup> O Definitely Not
- <sup>2</sup> o Probably Not
- <sup>3</sup> O Probably
- O Definitely
- 99 O Don't know

nonDemocraticFreeSpeech		W
		1
	DYNGRID	5

Consider a person who advocates doing away with elections and letting the military run the country. Do you think such a person people should be allowed to . .

#### **ROWS**

freeSpeechMilitarySpeech Make a speech in your community

freeSpeechMilitaryElection stand as a candidate in elections

freeSpeechMilitaryTV give interviews on television to put their

case

freeSpeechMilitaryTeach teach 15 year olds in schools

#### **COLUMNS**

o Definitely Not

<sup>2</sup> O Probably Not

<sup>3</sup> O Probably

<sup>⁴</sup> o Definitely

99 O Don't know

islamistFreeSpeech	DVNGRID	\\/15

Consider a Muslim clergyman who preaches hatred of the West. Do you think such a person should be allowed to . .

#### **ROWS**

freeSpeechIslamistSpeech Make a speech in your community

freeSpeechIslamistElection stand as a candidate in elections

freeSpeechIslamistTV give interviews on television to put their

case

freeSpeechIslamistTeach teach 15 year olds in schools

#### **COLUMNS**

o Definitely Not

<sup>2</sup> O Probably Not

<sup>3</sup> O Probably

<sup>4</sup> o Definitely

99 O Don't know

### euScepticism

**euScepticism** SINGLE W7

What do you think Britain's long-term policy towards EU membership should be?

- <sup>1</sup> O To leave the European Union
- <sup>2</sup> O To stay in the EU and try to reduce the EU's powers
- <sup>3</sup> O To leave things as they are
- To stay in the EU and try to increase the EU's powers
- To work for the formation of a single European government
- 99 O Don't know

### euAgreeDisagree2

# euAgreeDisagree

W8W15W16
DYNAMIC GRID W7 W25

How much do you agree or disagree with the following statements?

roworder randomize

**ROWS** 

normEU Most people I know will vote to remain in the European Union W15

willOfPeople Britain should leave the EU because that is what people voted for

W15W16

euUndermineIdentity Being a member of the European Union undermines Britain's

distinctive identity

britishPride I feel proud to be British W15W16W17W25W27

- O Strongly disagree
- <sup>2</sup> o Disagree
- O Neither agree nor disagree
- <sup>4</sup> O Agree
- o Strongly agree
- 99 O Don't know

# EU referendum campaign

#### **EUContactRemain**

[EUContactRemain if partyContact2new.has\_any([1,2,3,4,5,6,7,9])]{multip le}

MULTIPLE CHOICE

W7

And which (if any) of those parties contacted you to convince you to \*remain\* in the European Union? \*Please tick all that apply.\*

EUContactRemainCon 

Conservative

EUContactRemainLD

EUContactRemainSNP 

Scottish National Party (SNP)

Labour

2

 ${\sf EUContactRemainPC} \quad \Box \quad {\sf Plaid\ Cymru}$ 

EUContactRemainUKI □ United Kingdom Independence Party (UKIP)

Liberal Democrat

Р

Green party

 ${\sf EUContactRemainGre}$ 

en

EUContactRemainOth 

Someone for another party (open [othContact])

EUContactRemainNon 

None of these parties contacted me about

е

remaining in the EU

EUContactRemainDK 

Don't know

#### EUContactLeave

# EUContactLeave if partyContact2new.has\_any([1,2,3,4,5,6,7,9])]{multip le} }

MULTIPLE CHOICE

W7W8

And which (if any) of those parties contacted you to try to convince you to \*leave\* the European Union? \*Please tick all that apply.\*

EUContactLeaveCon	Conservative	
EUContactLeaveLab	Labour	
EUContactLeaveLD	Liberal Democrat	
EUContactLeaveSNP	Scottish National Party (SNP)	2
EUContactLeavePC	Plaid Cymru	
EUContactLeaveUKIP EUContactLeaveGRN	United Kingdom Independence Party (UKIP)  Green party	
LOCOMACLEAVEONN	Green party	
EUContactLeaveOtherPar ty	Someone for another party (open [othContact])	
EUContactLeaveNone	None of these parties contacted me about remaining in the EU	
EUContactLeaveDK	Don't know	

#### leaveTone

leaveTone

GRID

W7 W8

Do you think that the \*\*leave\*\* campaign has focused more on fear or hope?

#### **COLUMNS**

- <sup>1</sup> o 1 Fear
- 2 0 2
- <sup>3</sup> 0 3
- 4 0 4
- <sup>⁵</sup> o 5 Hope
- 99 O Don't know

#### remainTone

remainTone

GRID W7 W8

Do you think that the \*\*remain\*\* campaign has focused more on fear or hope?

- <sup>1</sup> o 1 Fear
- 2 0 2
- <sup>3</sup> 0 3
- 4 0 4
- ⁵ o 5 Hope
- 99 O Don't know

#### happyEULeave

happyEULeave W10W11W13W14W

SCALE W9 17

How happy or how disappointed are you that the UK voted to leave the EU?

How happy or sad would you be if the United Kingdom left the EU? W17

Max 10 - Extremely happy

Min 0 – Extremely disappointed / sad (W17)

dk 9999

#### csplEURef

expectGoodConductEURef W7W10W11W

SCALE 15

How fairly do you expect the EU referendum to be conducted?

If there was another EU referendum, how fairly do you expect it would be conducted? W15

Max 5 - Conducted unfairly
Min 1 - Conducted fairly

dk 9999

# csplEURef

### goodConductEURef

**SCALE** 

W9

How fairly do you think the EU referendum was conducted?

Max 5 - Conducted unfairly
Min 1 - Conducted fairly

dk 9999

travelEU

SINGLE CHOICE

W9

Have you travelled to another European country during the previous 12 months?

- o Yes
- o No
- 99 O Don't know

# partyLeaderLike

### partyLeaderLike

GRID

How much do you like or dislike each of the following party leaders?

roworder randomize

ROWS

likeJarvis Dan Jarvis W9

likeWatson Tom Watson W9

likeMcDonnell John McDonnell W9

likeDavis David Davis W13

likeRudd Amber Rudd W13W14

- ° o 0- Strongly dislike
- 1 0 1
- 2 0 2
- <sup>3</sup> 0 3
- 4 O 4
- <sup>5</sup> 0 5
- <sup>6</sup> 0 6
- <sup>7</sup> o 7
- 8 0 8
- 9 0 0
- <sup>10</sup> O 10 Strongly like
- 99 O Don't know

# partyLeaderLike

# leaderLikeScot if country==2

**GRID** 

And how much do you like or dislike each of the following party leaders?

roworder randomize

ROWS

likeDavidson Ruth Davidson W14

likeLeonard Richard Leonard W14

likeHarvie Patrick Harvie W14 W23

W25W26W27W28W29

likeSlater Lorna Slater W23

W25W26W27W28W29

likeRennie Willie Rennie W14

- <sup>0</sup> O O- Strongly dislike
- 0 1
- <sup>2</sup> 0 2
- <sup>3</sup> 0 3
- 4 0 4
- <sup>5</sup> 0 5
- 6 0 6
- <sup>7</sup> 0 7
- 8 0 8
- <sup>9</sup> o 9
- <sup>10</sup> 10 Strongly like
- 99 O Don't know

negotiationSpecifics

nogotiationS	pocifics
negotiationS	pecilics

W10W11W13W14W

MULTIPLE

W9

15

When Britain negotiates leaving terms with the EU, what will it take for the UK government to get unrestricted access to EU markets for British business? *Tick all that apply* 

#### Options

negotiationSpecifics\_1 It will require us to continue paying money to the EU

negotiationSpecifics\_2 It will require accepting free movement of labour with

**EU** countries

negotiationSpecifics\_3 It will require accepting EU regulations about the

negotiationSpecifics\_3 single market

#### Responses

0	0	No
1	0	Yes
99 99	0	Don't know

#### passports

passports

MULTIPLE

W9

Do you hold a current passport? please tick all that apply

Options

passportUK Yes, a UK passport

passportOther Yes, a passport from another county

passportExpired No, I do not have a current passport but I have had

one in the past

passportNever No, I have never had a passport

Responses

0 o No

1 o Yes

99 O Don't know

#### blameLeave

#### blameLeave Show if euRefVote==0

**MULTIPLE CHOICE** 

W9

Which of the following people and parties (if any) do you think are to blame for Britain voting to leave the EU? *Tick all that apply* 

The Conservatives	
Jeremy Corbyn	
Labour	
Nigel Farage	
UKIP	
The SNP	
Boris Johnson	
None of these	Exclude other punches
Don't know	Exclude other punches
	Jeremy Corbyn  Labour  Nigel Farage  UKIP  The SNP  Boris Johnson  None of these

#### creditLeave

#### creditLeave Show if euRefVote==1

**MULTIPLE CHOICE** 

W9

Which of the following people and parties (if any) do you think deserve credit for Britain voting to leave the EU? *Tick all that apply* 

creditLeave_1	David Cameron
creditLeave_2	The Conservatives
creditLeave_3	Jeremy Corbyn
creditLeave_4	Labour
creditLeave_5	Nigel Farage
creditLeave_6	UKIP
creditLeave_7	The SNP

creditLeave\_8 

Boris Johnson

punches

□ Don't know Exclude other

punches

# Corbyn predictors

#### corbynPredictors

corbynPredictor

W8W10W11W

DYNAMIC GRID W7 13

How much do you agree or disagree with the following statements?

roworder randomize

**ROWS** 

prefTradeoff The party I support shouldn't compromise on its values just to get

more votes

beliefTradeoff Parties are more likely to win elections when they stick to their

principles

- O Strongly disagree
- <sup>2</sup> o Disagree
- Neither agree nor disagree
- <sup>⁴</sup> o Agree
- o Strongly agree
- 99 O Don't know

# Active open mindedness

# activeOpenMinded

activeOpenMinded	GRID	W7	
Do you agree or disagree with the following stateme	ents?		

**ROWS** Allowing oneself to be convinced by an opposing argument is a sign of aom1 good character aom2 People should take into consideration evidence that goes against their beliefs People should revise their beliefs in response to new information or aom3 evidence Changing your mind is a sign of weakness aom4 aom5 Intuition is the best guide in making decisions It is important to persevere in your beliefs even when evidence is brought to bear against them aom6 One should disregard evidence that conflicts with one's established beliefs aom7 **COLUMNS** o Strongly disagree o Disagree Neither agree nor disagree o Agree

99 o Don't know

Strongly agree

# genElecTurnoutRetro

#### genElecTurnoutRetro

SINGLE CHOICE

W6W13W19W29

[genElecTurnoutRetro]{single} Thinking back to the last UK General Election on May 7th 2015, a lot of people didn't manage to vote. How about you – did you manage to vote in the General Election in 2015?

Talking to people about the General Election on December 12th, we have found that a lot of people didn't manage to vote. How about you? Did you manage to vote in the General Election? W19

Talking to people about the General Election on July 4th, we have found that a lot of people didn't manage to vote. How about you? Did you manage to vote in the General Election? W29

- <sup>1</sup> O Yes, voted
- <sup>2</sup> O No, did not vote
- 99 O Don't know

#### genElectionVoteRetro

# generalElectionVoteRetro if genElecTurnoutRetro==1

SINGLE CHOICE

W7W15W19W29

#### Which party did you vote for?

- <sup>1</sup> O Conservative
- <sup>2</sup> o Labour
- <sup>3</sup> O Liberal Democrat
- Scottish National Party (SNP)
   Show if country==2
- <sup>5</sup> O Plaid Cymru Show if country==3
- O United Kingdom Independence Party (UKIP)
- <sup>7</sup> O Green Party
- <sup>11</sup> O The Independent Group W15
- <sup>8</sup> O Other (please specify)
- O Brexit Party/Reform UK W19
- O An independent candidate W19
- 9999 o Don't know

# generalElectionVoteNonVoter if genElecTurnoutRetro in [2,99]

SINGLE CHOICE

W19W29

Which party would you have voted for if you had voted?

- O Conservative
- <sup>2</sup> o Labour
- <sup>3</sup> O Liberal Democrat
- Scottish National Party (SNP)
   Show if country==2
- <sup>5</sup> Plaid Cymru Show if country==3
- <sup>7</sup> O Green Party
- <sup>8</sup> O Other (please specify)
- o Brexit Party/Reform UK
- o An independent candidate
- 9999 o Don't know

### 2017 vote recall

#### genElecTurnoutRetro2017

# genElecTurnoutRetro if getsHuddy==1

SINGLE CHOICE

W18

Thinking back to the 2017 General Election on June 8th, a lot of people didn't manage to vote. How about you? Did you manage to vote in the General Election?

- o Yes, voted
- <sup>2</sup> O No, did not vote
- 99 O Don't know

#### genElectionVoteRetro

# generalElectionVoteRetro2017 if genElecTurnoutRetro2017==1

SINGLE CHOICE

W18

Which party did you vote for in the 2017 General Election?

- <sup>1</sup> o Conservative
- <sup>2</sup> o Labour
- <sup>3</sup> O Liberal Democrat
- Scottish National Party (SNP)
   Show if country==2
- 5 O Plaid Cymru Show if country==3
- O United Kingdom Independence Party (UKIP)
- O Green Party
- <sup>8</sup> O Other (please specify)
- 9999 o Don't know

# University

SINGLE W9W10W11W12W13W14W15W16W19W CHOICE W7 20W21W22W23W25W26W27W29

Have you ever attended a University or other higher education institution?

- No, I have never attended higher education
- Yes, I am currently enrolled in higher education
- Yes, but I didn't complete higher education
- Yes, I graduated from higher education
- 99 O Don't know

# **CSPL**

### cspl1

cspl1 SCALE W7

How often do you think politicians do special favours for people and organisations who give very large contributions to their party?

- 4 o Very often
- 3 o Sometimes
- 2 o Rarely
- 1 o Never
- 9999 o Don't know

#### cspl2

cspl2 SINGLE CHOICE W7

When politicians do special favours for contributors, do you think that this is:

- O Completely acceptable
- 3 O Usually acceptable
- <sup>2</sup> O Rarely acceptable
- <sup>1</sup> O Never acceptable
- 99 O Don't know

#### cspl3

cspl3 SINGLE CHOICE W7

What legal limit, if any, should be placed on donations to a political party?

- o No limit at all
- <sup>1</sup> o £7,500
- o £20,000
- ° £50,000
- 4 o £100,000
- <sup>5</sup> o £500,000
- 99 O Don't know

# cspl4

cspl4 SINGLE CHOICE W7

How often do you think Members of Parliament decide what to do based on what their financial donors want, rather than on what they really believe:

- <sup>4</sup> O Very often
- <sup>3</sup> O Sometimes
- <sup>2</sup> o Rarely
- <sup>1</sup> O Never
- 99 O Don't know

# csplRank

CS	plR	ank	RANK	W7
			sons for people to make very large donations (say in common (first) to least common (last)	excess of £100,000
owo	orde	r randomi	ze	
ROW	/S			
Th	ey b	elieve in what that party	y stands for	
Th	ey h	ope to have more acces	s to and influence over that party	
Th	ey h	ope to be given some fa	vours or special treatment	
COLU	JMN	IS		
1	0	Ranked first		
2	0	Ranked second		
3	0	Ranked third		

#### cspl5

cspl5 SINGLE CHOICE W7

How important is the issue of how political parties are funded in the UK?

- 4 o Of great importance
- <sup>3</sup> O Of some importance
- o Of little importance
- <sup>1</sup> O Of no importance at all
- 99999 o Don't know

#### cspl6

cspl6 SINGLE CHOICE W7

And what legal limit, if any, should be placed on donations to groups campaigning in referendums?

- O No limit at all
- <sup>1</sup> o £7,500
- <sup>2</sup> o £20,000
- <sup>3</sup> o £50,000
- 4 o £100,000
- <sup>5</sup> o £500,000
- 99 O Don't know

# Authoritarianism

#### auth1

auth1 W10W11W14W SINGLE CHOICE W7 19

Please tell me which one you think is more important for a child to have:

- <sup>1</sup> O Independence
- <sup>2</sup> O Respect for elders
- 99 O Don't know

#### auth2

auth2 SINGLE CHOICE W7 W10W11W19

Please tell me which one you think is more important for a child to have:

- <sup>1</sup> O Obedience
- o Self-reliance
- 99 O Don't know

#### auth3

auth3 SINGLE CHOICE W7 W10W11

Please tell me which one you think is more important for a child to have:

- <sup>1</sup> o To be considerate
- <sup>2</sup> o To be well-behaved
- 99 O Don't know

#### auth4

auth4 SINGLE CHOICE W7 W10W11W19

Please tell me which one you think is more important for a child to have:

- <sup>1</sup> O Curiosity
- <sup>2</sup> O Good manners
- 99 O Don't know

auth5 SINGLE CHOICE W19

Please tell me which one you think is more important for a child to have:

- <sup>1</sup> O Orderly
- <sup>2</sup> O Imaginative
- 99 O Don't know

# Competitiveness

# Competitiveness1 SINGLE CHOICE W19 Which trait is more important for a child to be?

- <sup>1</sup> O Kind
- <sup>2</sup> O Tough
- 99 O Don't know

competitiveness2	SINGLE CHOICE	W19
Which trait is more important for a child to be?		

- <sup>1</sup> O Compromising
- <sup>2</sup> O Aggressive
- 99 O Don't know

competitiveness3	SINGLE CHOICE	W19
Which trait is more important for a child to be?		

- <sup>1</sup> O Strong-willed
- o Good-natured
- 99 O Don't know

#### competitiveness4

SINGLE CHOICE

W19

Which trait is more important for a child to be?

- <sup>1</sup> o Forceful
- <sup>2</sup> o Empathetic
- 99 O Don't know

How much do you agree or disagree with the following statements?

ROW	/S		
nfo	1	I would prefer complex to simple problems	
nfo	2	I like to have the responsibility of handling a situation that requires a lot of thinking	
nfo	:3	Thinking is not my idea of fun	
nfo	c4	I would rather do something that requires little thought than something that is sure to challenge my thinking abilities	
nfo	:5	I really enjoy a task that involves coming up with new solutions to problems	
		I would prefer a task that is intellectual, difficult, and important to one that is somewhat important but does not require much thought	
1		Strongly disagree	
2		Disagree	
3		Neither agree nor disagree	
4		Agree	
5		Strongly agree	
99 99		Don't know	

# Populism

# populism

Populism	W7W10W11W15W17W20W21W26		
•	DYNAMIC GRID	W27	topup
Do you agree or disagree with the following statements?			

roworder randomize

**ROWS** 

populism1 The politicians in the UK Parliament need to follow the will of the

people

populism2 The people, and not politicians, should make our most important

policy decisions.

populism4 I would rather be represented by a citizen than by a specialized

politician

populism5 Elected officials talk too much and take too little action

populism6 What people call "compromise" in politics is really just selling out

on one's principles

populism7 The differences between the politicians and the people are larger

than the differences among the people

#### **COLUMNS**

O Strongly disagree

<sup>2</sup> o Disagree

Neither agree nor disagree

⁴ o Agree

o Strongly agree

99 O Don't know

socLib if authversion==1: Unprompted

GRID W15

Sometimes people talk about being 'socially liberal' or 'socially conservative'. Where would you place yourself and the parties on this scale?

 ROWS

 socLibSelf
 Yourself

 socLibCon
 Conservatives

 socLibLab
 Labour

 socLibLD
 Liberal Democrats

socLibUKIP UKIP

randomize

socLibSNP if country==2 Scottish National Party (SNP)

socLibPC if country==3 Plaid Cymru

socLibGreen Greens

socLibTIG The Independent Group

#### COLUMNS

roworder

- o 0 − Socially Liberal
- 0 1
- 2 0 2
- <sup>3</sup> 0 3
- 4 0 4
- <sup>5</sup> 0 5
- 6 0 6
- <sup>7</sup> o 7
- 8 0 8
- 9 0 9
- <sup>10</sup> O 10 Socially Conservative
- 9999 O Don't know

# page soclibtext1 if authversion==1}

W15

What sorts of issues do you think of when we say 'socially liberal' and 'socially conservative'.

roworder randomize

**ROWS** 

socLib\_text When you say 'socially liberal' I think of things like...

socCon\_text When you say 'socially conservative' I think of things like...

socLib2 if authversion==2: Prompted GRID W15

Sometimes people talk about being socially liberal - by which they mean we should change society to deal with issues like gender and racial equality - and sometimes they talk about being socially conservative - by which they mean we should protect traditional values. Where would you place yourself and the parties on this scale?

roworder randomize

ROWS

socLib2Self Yourself

socLib2Con Conservatives

socLib2Lab Labour

socLib2LD Liberal Democrats

socLib2UKIP UKIP

socLib2SNP if country==2 Scottish National Party (SNP)

socLib2PC if country==3 Plaid Cymru

socLib2Green Greens

socLib2TIG The Independent Group

- o 0 − Socially Liberal
- 1 0 1
- 2 0 2
- <sup>3</sup> 0 3
- 4 O 4
- <sup>5</sup> 0 5
- 6 O 6
- <sup>7</sup> 0 7
- 8 0 8
- <sup>9</sup> 0 9
- o 10 − Socially Conservative
- 9999 o Don't know

# page soclibtext2 if authversion==2}

W15

What sorts of issues do you think of when we say 'socially liberal' and 'socially conservative'.

roworder randomize

**ROWS** 

socLib2\_text When you say 'socially liberal' I think of things like...

socCon2\_text When you say 'socially conservative' I think of things like...

traditionalism if authversion==3

GRID

W15

Some people think that everyone should be allowed to live however they want, even if that means some traditional values have to be abandoned. Other people think that we should preserve traditional values, even if that means some people cannot live how they want to. Where would you place yourself and the parties on this scale?

roworder randomize

ROWS

tradSelf Yourself

tradCon Conservatives

tradLab Labour

tradLD Liberal Democrats

tradUKIP UKIP

tradSNP if country==2 Scottish National Party (SNP)

tradPC if country==3 Plaid Cymru

tradGreen Greens

tradTIG The Independent Group

o O - People should live how they want

o 1

o 2

o 3

o 3

o 4

o 5

o 6

o 7

o 7

s 8

o 8

o 9

o 10 - Traditional values should be

tradtext if authversion==3

9999

preserved

Don't know

W15

What sorts of issues do you think of when we say 'people should live how they want' and 'traditional values should be preserved'.

roworder

ROWS

tradLib2\_text

When you say 'people should live how they want' I think of things like...

tradCon2\_text

When you say 'traditional values' I think of things like...

respectAuth if	
authversion==4	

GRID

W15

Some people think that society would be a better place if people had more respect for authority. Other people think society would be a better place if people questioned authority more often. Where would you place yourself and the parties on this scale?

roworder randomize

ROWS

respectAuthSelf Yourself

respectAuthCon Conservatives

respectAuthLab Labour

respectAuthLD Liberal Democrats

respectAuthUKIP UKIP

respectAuthSNP if country==2 Scottish National Party (SNP)

respectAuthPC if country==3 Plaid Cymru

respectAuthGreen Greens

respectAuthTIG The Independent Group

- o 0 − Respect authority
- 1 0 1
- 2 0 2
- <sup>3</sup> 0 3
- 4 O 4
- 5 0 5
- 6 0 6
- <sup>7</sup> 0 7
- 8 0 8
- 9 0 9
- o 10 − Question authority
- 99999 o Don't know

respectText if authversion==4

W15

What sorts of issues do you think of when we say 'respect authority' and 'question authority'.

roworder

randomize

**ROWS** 

respectAuth\_text

When you say 'respect authority' I think of things like...

questionAuth \_text

When you say 'question authority' I think of things like...

pcGoneMad - polCorrect if

SCALE

W15

getsNewPlayground==1
and country in [1,3]]

Some people think that the way people talk needs to be more sensitive to people from different backgrounds. Others think that many people are just too easily offended. Where would you place yourself on this scale?

- $^{\circ}$  o  $^{\circ}$  O People too easily offended
- <sup>1</sup> 0 1
- <sup>2</sup> 0 2
- 3 0 3
- <sup>4</sup> 0 4
- <sup>5</sup> 0 5
- <sup>6</sup> 0 6
- $^{7}$  0 7 Need to change the way people talk
- 9999 o Don't know

### ambivalentSexism

#### ambivalentSexis m1

DYNAMIC GRID W19W27

How much do you agree or disagree with the following statements?

roworder randomize

**ROWS** 

hostileSexism1 Most women fail to appreciate fully all that men do for them

hostileSexism2 Women seek to gain power by getting control over men

hostileSexism3 Most women interpret innocent remarks or acts as being sexist

benevolentSexism1 Women should be cherished and protected by men

benevolentSexism2 Many women have a quality of purity that few men possess

benevolentSexism3 A good woman should be set on a pedestal by her man

- <sup>1</sup> O Strongly disagree
- <sup>2</sup> o Disagree
- <sup>3</sup> O Neither agree nor disagree
- ⁴ o Agree
- o Strongly agree
- 99 O Don't know

### ambivalentSexis m2

DYNAMIC GRID W19W27

How much do you agree or disagree with the following statements?

roworder randomize

**ROWS** 

hostileSexismM1 Most men fail to appreciate fully all that women do for them

hostileSexismM2 Men seek to gain power by getting control over men

#### **COLUMNS**

<sup>1</sup> O Strongly disagree

<sup>2</sup> O Disagree

<sup>3</sup> O Neither agree nor disagree

<sup>4</sup> o Agree

<sup>5</sup> ○ Strongly agree

99 O Don't know

# Climate change

### climateChange

### climateChange

SINGLE CHOICE

W7W10W11W16W17W26

On the subject of climate change do you think...

- The world's climate is changing due to human activity
- The world's climate is changing but not due to human activity
- <sup>3</sup> O The world's climate is not changing
- 99 O Don't know

### handleGazaGov

SINGLE CHOICE

W26

How well do you think the \*\*UK Government\*\* has handled Britain's response to the conflict in Gaza?

- <sup>1</sup> O Very badly
- <sup>2</sup> O Fairly badly
- 3 O Neither well nor badly
- <sup>4</sup> Fairly well
- <sup>5</sup> Very well
- 99 O Don't Know

And how well do you think the \*\*Labour Party\*\* has responded to the conflict in Gaza?

- o Very badly
- <sup>2</sup> O Fairly badly
- <sup>3</sup> O Neither well nor badly
- <sup>4</sup> Fairly well
- <sup>5</sup> o Very well
- 99 O Don't Know

Which side in the Israeli-Palestinian conflict, if any, do you sympathise with more?

- Much more with the Israeli side
- o A little more with the Israeli side
- <sup>3</sup> o Neither side or both sides equally
- o A little more with the Palestinian side
- <sup>5</sup> O Much more with the Palestinian side
- 99 O Don't know

# debtMoral if getsHuddy==1

Imagine a situation where the UK government has to borrow money as its income for the year does not cover its spending. \$debtMoralText

#### debtMoralExp

SINGLE CHOICE

W17

How appropriate do you think it is for the UK Government to spend more than its income in any given year?

- Never appropriate
- Rarely appropriate
- Sometimes appropriate
- Often appropriate
- Always appropriate
- o Don't know

631

### Social distance

### socialDistParty

[socialDistParty	DYNAMIC GRID	W7W15W19	topup

How would you feel if you had a son or daughter who married someone who votes for...

roworder randomize

**ROWS** 

socialDistCon the Conservatives W15W19

socialDistLab Labour W15W19

socialDistLD the Liberal Democrats not W19

socialDistUKIP UKIP W15

socialDistSNP Show if country==2 the Scottish National Party (SNP) W15W19

socialDistPlaid Show if country==3 Plaid Cymru W15

socialDistGreen the Green Party

socialDistBrexit Brexit Party/Reform UK W19

socialDistLeave Leave W15W19

socialDistRemain Remain W15W19

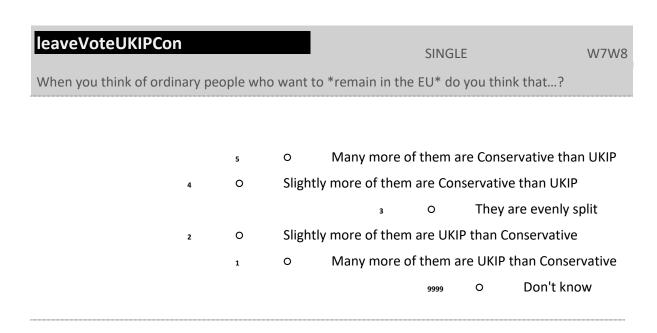
- <sup>1</sup> O Very unhappy
- <sup>2</sup> O Somewhat unhappy
- Neither happy nor unhappy
- Somewhat happy
- <sup>⁵</sup> O Very happy
- 99 O Don't know

# EU Referendum social identity

### remainVoteConLab

remainVoteConLab  When you think of ordinary	people wh	SINGLE W7W8 no want to *remain in the EU* do you think that?
5	0	Many more of them are Conservative than Labour
4	0	Slightly more of them are Conservative than Labour
		3 O They are evenly split
2	0	Slightly more of them are Labour than Conservative
1	0	Many more of them are Labour than Conservative
		o Don't know

#### leaveVoteUKIPCon



#### euID

### eulD

W7W8W9W10W11W12W13W14W15W16W17W19 W20W21W22W23W24W25W27

In the EU referendum debate, do you think of yourself as closer to either the 'Leave' or 'Remain' side? If yes, which one?

Thinking about the EU referendum, do you think of yourself as closer to either the "Leave" or "Remain" side? If yes, which one? W15W16W17W19W20W21W22W23W24W25W27

SINGLE

- 1 O The remain side
- 2 O The leave side
  - 3 O Neither
- 9999 O Don't know

### euIDGrid

[euIDGrid
if euID in
[1,2]]

DYNAMIC GRID W8W9W10W11W12W13W14W15W16W17W1 W7 9W20W21W22W23W24W25W27

You said that you feel closer to the \$campText side. Thinking about this side, how much do you agree with these statements?

roworder	randomize
ROWS	
eulD1	When I speak about the \$campText side, I usually say "we" instead of "they".
eulD2	I am interested in what other people think about the \$campText side.
eulD3	When people criticize the \$campText side, it feels like a personal insult.
eulD4	I have a lot in common with other supporters of the \$campText side
eulD5	If the \$campText side does badly in opinion polls, my day is ruined W7W8W9
	When I meet someone who supports the \$campText side, I feel connected with this
eulD6	person.
euID7	When people praise the \$campText side, it makes me feel good.

- <sup>1</sup> O Strongly disagree
- o Disagree
- <sup>3</sup> o Agree
- o Strongly agree
- 99 O Don't know

euIDStrength	SIN	IGLE	W15W16
Would you call yourself very strong, fairly stro	ng, or not very strong	\$campText	?
	1	0	Very strong
	2	0	Fairly strong
	3	0	Not very strong
	999	0	Don't know

# Country thermometer

### countryThermometer

# countryThermometer if getsHuddy==1

**PLACEMENT** 

W7

Please rate your feelings towards people from various countries, with one hundred meaning a very warm, favourable feeling, zero meaning a very cold, unfavourable feeling, and fifty meaning not particularly warm or cold.

#### **ROWS**

warmDenmark Denmark

warmFrance France

warmPoland Poland

warmRomania Romania

warmGreece Greece warmSpain Spain

warmUK Great Britain

#### **COLUMNS**

o Very cold

<sup>10</sup> O Very warm

99 O Don't know

# Social Capital

### resourceAccess1

#### resourceAccess1

MULTIPLE CHOICE

W7

Do you personally know anyone who knows a lot about the following things and who you could reach on short notice, say within a week? <<br/>br/>>Do you personally know someone who...? *Tick all that apply* 

resourceAccess1_ 1	0	Is a reliable tradesman (e.g. plumber, electrician, car-repairman)
resourceAccess1_ 2	0	Can speak another language fluently
resourceAccess1_ 3	0	Knows how to fix problems with computers
resourceAccess1_ 4	0	Knows a lot about government regulations
resourceAccess1_ 5	0	Has good contacts with the local newspaper, radio or TV
resourceAccess1_ 6	0	Knows a lot about health and fitness
resourceAccess1_ 111	0	None of these
resourceAccess1_ 99	0	Don't know

### resourceAccess2

#### resourceAccess2

MULTIPLE CHOICE

W7

Do you personally know anyone who knows a lot about the following things and who you could reach on short notice, say within a week? <<br/>br/>>Do you personally know someone who...? *Tick all that apply* 

resourceAccess2_ 1	0	Works for your local council
resourceAccess2_ 2	0	Is a local councillor
resourceAccess2_ 3	0	Is in a position to hire other people
resourceAccess2_ 4	0	Has a profession such as a lawyer, teacher or accountant?
resourceAccess2_ 111	0	None of these
resourceAccess2_ 99	0	Don't know

#### resourceAccess3

MULTIPLE CHOICE

W7

Do you personally know anyone who knows a lot about the following things and who you could reach on short notice, say within a week? <<br/>br/>>Do you personally know someone who...? *Tick all that apply* 

resourceAccess3_ 1	0	Give you sound advice on your work (e.g. career, other problems)
resourceAccess3_ 2	0	Help you with small jobs around the house (e.g. DIY, gardening, disposing of bulky items)
resourceAccess3_ 3	0	Do your shopping if you are ill or look after your home or pets if you go away
resourceAccess3_ 4	0	Lend you money (e.g. to pay a month's rent/mortgage)
resourceAccess3_ 5	0	Discuss politics with you
resourceAccess3_ 6	0	Give you sound advice on legal or money matters
resourceAccess3_ 7	0	Give you a good reference for a job
resourceAccess3_ 8	0	Help you to find somewhere to live if you had to move home
resourceAccess1_ 111	0	None of these
resourceAccess1_ 99	0	Don't know

### genTrust

genTrust W15W17W19W SINGLE CHOICE W7 20W21W23W27

Generally speaking, would you say that most people can be trusted, or that you can't be too careful in dealing with people?

- o Most people can be trusted
- o Can't be too careful
- 99 O Don't know

### howLongLivedHere

SINGLE CHOICE

W19

How many years have you lived in your local community?

- <sup>1</sup> O Less than one year
- <sup>2</sup> O One to five years
- <sup>3</sup> O Six to ten years
- O Eleven to twenty years
- More than twenty years
- 6 O All my life
- 99 O Don't know

# localAreaGrid if getsNewPlayground == 1

grid roworder=randomize

W25

Thinking about your local area, how much do you disagree or agree with the following statements? If you have more than one home, please refer to your main residence.

statusAreaEdu	The less	Lochoolo	provide	high	au ality	oducation
StatusAreaeuu	THE IUCa	1 20110012	provide a	HIGH	quanty	education

statusAreaSpaces Buildings and public spaces are well-maintained

statusAreaShops There are interesting restaurants, bars, and shops

statusAreaCrime There is a high level of crime

statusAreaSpirit There is a lack of community spirit

- <sup>1</sup> O Strongly disagree
- <sup>2</sup> o Disagree
- <sup>3</sup> O Neither agree nor disagree
- ⁴ o Agree
- 5 O Strongly Agree
- 99 O Don't know

### statusHasGarden if getsNewPlayground == 1

single

W25

Do you have access to a private or communal garden?

- <sup>1</sup> o Yes
- 0 o No
- 99 O Prefer not to say

statusGardenSize if

statusHasGarden==1 and getsNewPlayground == 1

single

W25

How would you describe the size of your garden? If you have more than one home with a garden, please refer to your main residence.

- O A balcony garden only
- Less than half a tennis court (less than 125 sqm)
- o Half to 1 tennis court (125 sqm 250 sqm)
- 1-2 tennis courts (250 sqm 500 sqm)
- 2-4 tennis courts (500 sqm 1,000 sqm)
- Larger than 4 tennis courts (Over 1,000 sqm)
- o Prefer not to say
- 9999 o Don't know

### statusBedrooms if getsNewPlayground == 1

single

W25

How many bedrooms does your primary residence have in total?

- o One bedroom
- o Two bedrooms
- o Three bedrooms
- o Four bedrooms
- <sup>5</sup> O Five bedrooms
- O Six or more bedrooms
- o Prefer not to say

644

#### statusSupermarket if getsNewPlayground == 1

Prefer not to say

single order=randomize

W25

In which one of the following supermarkets do you do MOST of your food/grocery shopping? If it is more than one store, please choose the one at which you feel you have spent the most money in the last 6 months, based on your best estimate. If you are not responsible for your household's grocery shopping, please indicate the supermarket used by the person who is.

o Aldi o Asda o Co-op o Iceland o Lidl o Morrisons o Sainsburys o Tesco o Waitrose o Marks & Spencer 11 Some other supermarket 9998

### statusActivities1 if getsNewPlayground == 1

#### multiple order=randomize

W25

Which of the following activities, if any, have you participated in over the past 12 months? Please tick all that apply.

statusActivities1_1	Visiting stately homes
statusActivities1_2	Going to classical music concerts
statusActivities1_3	Horse riding
statusActivities1_4	Going for country walks
statusActivities1_5	Going to watch modern dance
statusActivities1_6	Fine dining
statusActivities1_7	Sailing
statusActivities1_8	Playing rugby
statusActivities1_9	Eating at gastropubs
statusActivities1_10	Playing football
statusActivities1_11	Going to the bookies
statusActivities1_12	Going on Facebook
statusActivities1_13	Going to the pub
statusActivities1_14	Online betting
statusActivities1_15	Going to gigs
statusActivities1_16	Going to bingo
statusActivities1_17	Watching greyhound racing
statusActivities1_18	Reading horoscopes
statusActivities1_19	Eating at McDonalds
statusActivities1_111	None of these

•		No
1	0	Yes
9999	0	Don't know

### statusActivities2 if getsNewPlayground == 1

#### multiple order=randomize

W25

Likewise, which of the following additional activities, if any, have you participated in over the past 12 months? Please tick all that apply.

statusActivities2_1	Watching BBC news
statusActivities2_2	Going to the gym
statusActivities2_3	Reading books
statusActivities2_4	Reading about celebrities
statusActivities2_5	Visiting heritage sites
statusActivities2_6	Playing tennis
statusActivities2_7	Skiing
statusActivities2_8	Watching reality TV
statusActivities2_9	Playing darts
statusActivities2_10	Going to watch ballet
statusActivities2_11	Going to the theatre
statusActivities2_12	Going to the opera
statusActivities2_13	Gardening
statusActivities2_14	Going to art galleries
statusActivities2_15	Playing video games
statusActivities2_16	Going to rugby union matches
statusActivities2_17	DIY
statusActivities2_18	Going to football matches
statusActivities2_19	Going to museums
statusActivities2_111	None of these

•		No
1	0	Yes
		Don't know

voterID MULTIPLE W21W22

Which, if any, of the following forms of photo ID do you currently hold? \*tick all that apply\*

- <sup>1</sup> O UK Passport
- <sup>2</sup> O Photographic driving licence
- <sup>3</sup> O Proof of Age Standards scheme (PASS) card
- Military identification card
- o Police identification card
- <sup>6</sup> o Firearms licence
- O Travelcard (e.g. Freedom Pass, Oyster Photocard)
- o None of these
- 99 O Don't know

voterIDpage1		W25W26W
1 3	MULTIPLE	27

Which, if any, of the following forms of photographic identification do you currently hold? \*Please tick all that apply\*

	vot	erlDpage1_1	Passport issued by the UK, any of the Channel Islands, the Isle of Man, a British Overseas Territory, an EEA state or a Commonwealth country
voterIDpage1_2		erlDpage1_2	Photographic driving licence issued by the UK, any of the Channel Islands, the Isle of Man, or an EEA state (this includes a provisional driving licence)
	voterIDpage1_3		A Blue Badge
	vot	erlDpage1_111	None of these
L	0	Yes	
)	0	No	
99 99	0	Don't know	

voterIDpage2 if voterIDpage1.has\_any([1 11, 99])

W25W26W MULTIPLE 27

Which, if any, of the following forms of photographic identification do you currently hold? \*Please tick all that apply\*

	voterIDpage2_1		Older Person's Bus Pass funded by the Government of the United Kingdom***
voterIDpage2_3		erlDpage2_3	Disabled Person's Bus Pass funded by the Government of the United Kingdom
	voterIDpage2_4		Oyster 60+ Card funded by the Government of the United Kingdom
	voterIDpage2_5		Freedom Pass
	voterIDpage2_6		Scottish National Entitlement Card
	vot	erlDpage2_111	None of these
1	0	Yes	
0	0	No	
99 99	0	Don't know	

<sup>\*\*\*</sup>this question was presented to respondents twice. The responses to both items have been combined.

voterIDpage3 if voterIDpage2.has\_any([1 11, 99])

W25W26W MULTIPLE 27

Which, if any, of the following forms of photographic identification do you currently hold? \*Please tick all that apply\*

voterIDpage3_1	60 and Over Welsh Concessionary Travel Card
voterIDpage3_2	Disabled Person's Welsh Concessionary Travel Card
voterIDpage3_3	Senior SmartPass issued in Northern Ireland
voterIDpage3_4	Registered Blind SmartPass or Blind Person's SmartPass issued in Northern Ireland
voterIDpage3_5	War Disablement SmartPass issued in Northern Ireland
voterIDpage3_6	60+ SmartPass issued in Northern Ireland
voterIDpage3_7	Half Fare SmartPass issued in Northern Ireland
voterIDpage3_111	None of these
o Yes	
o No	
O Don't know	

voterIDpage4 if voterIDpage3.has\_any([1 11, 99]

W25W26W MULTIPLE 27

Which, if any, of the following forms of photographic identification do you currently hold? \*Please tick all that apply\*

voterIDpage4_1		erIDpage4_1	Identity card bearing the Proof of Age Standards Scheme hologram (a PASS card)
	vot	erIDpage4_2	Biometric immigration document
	vot	erIDpage4_3	Ministry of Defence Form 90 (Defence Identity Card)
	voterIDpage4_4		National identity card issued by an EEA state
	voterIDpage4_5		Electoral Identity Card issued in Northern Ireland
	voterIDpage4_6		Voter Authority Certificate or Anonymous Elector's Document
	vot	erIDpage4_111	None of these
1	0	Yes	
0	0	No	
99 99	0	Don't know	
		•	

levelGovtValue SINGLE CHOICE W19

Do you feel you get better value for money from...

- <sup>1</sup> O Your local council
- <sup>2</sup> o If country==2 The Scottish Government
- <sup>3</sup> O If country==3 The Welsh Government
- <sup>4</sup> O The UK Government (Westminster)
- 99 O Don't know

recallVote15

recallVote15

SINGLE CHOICE W8W12W13

Which party did you vote for?

1	0	Conservative
	()	Conservative

- <sup>2</sup> O Labour
- <sup>3</sup> O Liberal Democrat
- Scottish National Party (SNP)

Show if country==2

<sup>5</sup> ○ Plaid Cymru

Show if country==3

- <sup>6</sup> O United Kingdom Independence Party (UKIP)
- o Green Party
- 8 O British National Party (BNP)
- Other (open [generalElectionVoteOth1])
- 99 O Don't know

### euRefTurnoutRetro

SINGLE

W9W15W16

Talking to people about the EU referendum on June 23rd 2016, we have found that a lot of people didn't manage to vote. How about you - did you manage to vote in the EU referendum?

- o Yes, voted
- <sup>2</sup> O No, did not vote
- 99 O Don't know

### euRefpastVote if euRefTurnoutRetro==1

**SINGLE** 

W15W16

Which way did you vote in the EU referendum?

- <sup>1</sup> O Leave the EU
- <sup>2</sup> O Remain in the EU
- 99 O Don't know

# referendumrecall if profile\_GOR==11 and not pdl.p\_scotref

SINGLE W15W16

Thinking about the referendum on Scottish independence in September 2014, did you vote YES or NO to Scottish independence, or did you not vote at all?

- <sup>1</sup> O Voted Yes
- <sup>2</sup> o Voted No
- <sup>3</sup> O Did not vote
- <sup>4</sup> o Can't remember
- 99 O Don't know

# al\_scale

# Al\_scale

W1W6W9W10W13W14W16 W17W20W21W22W23W24W27W29 Derived variable

0-10 scale derived from adding and scaling variables al1, al2, al3, al4, and al5. 0 is libertarian, 10 is authoritarian

# Ir\_scale

# lr\_scale

W1W6W9W10W13W14W16 W17W20W21W22W23W24W27W2

9

Derived variable

0-10 scale derived from adding and scaling variables Ir1, Ir2, Ir3, Ir4, and Ir5. 0 is left and 10 is right.

# authLong1

authLong1 DYNGRID W10
How much do you agree or disagree with the following statement?

Roworder randomize

ROWS

authLong1 It is more important for a child to have independence than respect for elders.

**COLUMNS** 

o Strongly disagree

<sup>2</sup> o Disagree

<sup>3</sup> O Neither agree nor disagree

4 o Agree

5 O Strongly agree

# authLong2

authLong2

DYNGRID W10

How much do you agree or disagree with the following statement?

Roworder randomize

**ROWS** 

authLong2 It is more important for a child to have obedience than self-reliance.

#### **COLUMNS**

- o Strongly disagree
- o Disagree
- <sup>3</sup> O Neither agree nor disagree
- 4 o Agree
- 5 O Strongly agree
- 9999 o Don't know

# authLong3

authLong3 DYNGRID W10

How much do you agree or disagree with the following statement?

Roworder randomize

ROWS

authLong3 It is more important for a child to be considerate than well-behaved.

- o Strongly disagree
- o Disagree
- Neither agree nor disagree
- <sup>4</sup> o Agree
- o Strongly agree
- 9999 o Don't know

# authLong4

authLong4

DYNGRID

W10

How much do you agree or disagree with the following statement?

Roworder randomize

ROWS

authLong4 It is more important for a child to have curiosity than good manners.

- o Strongly disagree
- <sup>2</sup> o Disagree
- <sup>3</sup> O Neither agree nor disagree
- 4 o Agree
- 5 O Strongly agree
- 9999 O Don't know

# competent

### competent

GRID

W10W13W15W 19W22W23W25 W26W27W28

How much competence do you think each of the following party leaders demonstrates?

roworder rand	lomize
---------------	--------

### ROWS

ROWS				
competentMay	Theresa May	W10W13W15		
competentCorbyn	Jeremy Corbyn	W10W13W15W19		
competentFarron	Tim Farron	W10W13		
competentJohnson	Boris Johnson	W19W22W23		
competentSunak	Rishi Sunak	W25W26W27W28		
competentStarmer	Keir Starmer	W22W23W25W26W27 W28		
competentSturgeon Show if country==2	Nicola Sturgeon	W10W13		
competentWood Show if country==3	Leanne Wood	W10W13		
competentFarage	Nigel Farage	W10W13		
competentLucas	Caroline Lucas	W10W13		

- $^{\rm o}$   $\,$  o  $\,$  0- No competence at all
- ¹ 0 1
- <sup>2</sup> o 2
- <sup>3</sup> 0 3
- 4 0 4
- <sup>5</sup> o 5
- <sup>6</sup> 0 6
- <sup>7</sup> o 7
- 8 0 8
- 9 0 0
- $^{10}$  O 10-A great deal of competence
- 99 O Don't know

664

integrity

W10W13W15W19 W22W23W25W26

**GRID** 

W27W28

How much personal integrity do you think each of the following party leaders has?

roworder randomize

**ROWS** 

Theresa May integrityMay W10W13W15

integrityCorbyn Jeremy Corbyn W10W13W15W19

integrityFarron Tim Farron W10

integrityJohnson Boris Johnson W19W22W23

integritySunak Rishi Sunak W25W26W27W28

integrityStarmer Keir Starmer W22W23W25W26W27W

28

integritySturgeon Show if

country==2

W10 Nicola Sturgeon

integrityWood Show if country==3 Leanne Wood W10

integrityFarage Nigel Farage W10

Caroline Lucas integrityLucas W10

- ° o O- No integrity at all
- ¹ 0 1
- <sup>2</sup> o 2
- <sup>3</sup> 0 3
- 4 0 4
- <sup>5</sup> 0 5
- <sup>6</sup> 0 6
- <sup>7</sup> o 7
- 8 0 8
- 9 0 0
- $^{10}$  O 10-A great deal of integrity
- 99 O Don't know

666

# starmerLikeOpen if getsHuddy==1

SINGLE CHOICE W26

Is there anything in particular that you like about Keir Starmer? What is that?

- o (open [starmerLikeOpen\_text1])
- <sup>2</sup> O No
- 99 O Don't Know

sunakLikeOpen if getsHuddy==1

SINGLE CHOICE

W26

Is there anything in particular that you like about Rishi Sunak? What is that?

- o (open [sunakLikeOpen\_text1])
- <sup>2</sup> O No
- 99 O Don't Know

667

# starmerDislikeOpen if getsHuddy==1

SINGLE CHOICE W26

Is there anything in particular that you don't like about Keir Starmer? What is that?

- o (open [starmerDislikeOpen\_text1])
- <sup>2</sup> O No
- 99 O Don't Know

# sunakDislikeOpen if getsHuddy==1

SINGLE CHOICE

W26

Is there anything in particular that you don't like about Rishi Sunak? What is that?

- o (open [sunakDislikeOpen\_text1])
- <sup>2</sup> O No
- 99 O Don't Know

### **Taxation**

### taxIncomePref

DYNGRID

W15

Generally, how would you describe the level of taxes in Britain today? (We mean all taxes together, including national insurance, income tax, VAT and all the rest).

roworder

randomize

**ROWS** 

taxHighIncome First, for those with high incomes, are taxes ...

taxMiddleIncome Next, for those with middle incomes, are taxes...

taxLowIncome Lastly, for those with low incomes, are taxes ..."

- <sup>1</sup> 0 1 Much too low
- <sup>2</sup> o 2 Too low
- <sup>3</sup> O 3 About right
- <sup>⁴</sup> o 4 Too high
- <sup>5</sup> 5 Much too high
- 99 O Don't know

spendPrefs DYNGRID W15

Listed below are various areas of government spending. Please show whether you would like to see more or less government spending in each area. Remember that if you say "much more", it might require a tax increase to pay for it.

roworder randomize

**ROWS** 

spendHealth Government should spend money: Health

spendPensions Government should spend money: Old age pensions

spendUnemp Government should spend money: Unemployment

benefits."

- <sup>1</sup> O 1 Spend much less
- o 2 Spend less
- <sup>3</sup> O 3 Spend the same as now
- <sup>⁴</sup> o 4 Spend more
- <sup>5</sup> 5 Spend much more
- 99 O Don't know

### conLookAfter

### conLookAfter

W10W12W19W20W21 W22W23W24W25W26 W27W28W29

**GRID** 

Some people say that all political parties look after certain groups and are not so concerned about others. How closely do you think the \*\*Conservative Party\*\* looks after the interests of...

conLookAfterBA Black and Asian people (not W28)

conLookAfterWhite White British people W22W23W25

conLookAfterMC Middle class people

conLookAfterWC Working class people (not W28)

conLookAfterUnemp People who are unemployed or on benefits (not W24W25)

conLookAfterLocal People in your local area W20W21W22W23

1 O Not at all closely

Not very closely

3 O Fairly closely

4 O Very closely

9999 O Don't know

671

# conLookAfter2

# conLookAfter2

GRID W22W23W25W28W29

Some people say that all political parties look after certain groups and are not so concerned about others. How closely do you think the \*\*Conservative Party\*\* looks after the interests of...

conLookAfterLondon	People in London W22W23
conLookAfterPrivate	People working in the private sector W25
conLookAfterPublic	People working in the public sector W25
conLookAfterYoung	Young people
conLookAfterRetired	Retired people
conLookAfterEducated	People who went to university or college
conLookAfterNoEducated	People who didn't go to university or college
conLookAfterWomen if getsNewPlayground==1	Women W23
conLookAfterMen if getsNewPlayground==1	Men W23

- O Not at all closely
- 2 O Not very closely
- ₃ o Fairly closely
- 4 O Very closely
- 9999 O Don't know

### labLookAfter

### labLookAfter

W10W12W19W20W21 W22W23W24W25W26 W27W28W29

**GRID** 

Some people say that all political parties look after certain groups and are not so concerned about others. How closely do you think the \*\*Labour Party\*\* looks after the interests of...

labLookAfterBA Black and Asian people (not W28)

labLookAfterWhite White British people W22W23W25

labLookAfterMC Middle class people

labLookAfterWC Working class people

labLookAfterUnemp People who are unemployed or on benefits (not W24W25)

labLookAfterLocal People in your local area W20W21W22W23

o Not at all closely

Not very closely

3 O Fairly closely

4 O Very closely

9999 O Don't know

673

#### labLookAfter2

### labLookAfter2

GRID W22W23W25W28W29

Some people say that all political parties look after certain groups and are not so concerned about others. How closely do you think the \*\*Labour Party\*\* looks after the interests of...

labLookAfterLondon People in London W22W23

labLookAfterPrivate People working in the private sector W25

labLookAfterPublic People working in the public sector W25

labLookAfterYoung Young people

labLookAfterRetired Retired people

labLookAfterEducated People who went to university or college (not W28)

labLookAfterNoEducated People who didn't go to university or college (not W28)

labLookAfterWomen if getsNewPlayground==1

Women W23

labLookAfterMen if getsNewPlayground==1

Men W23

- o Not at all closely
- 2 O Not very closely
- ₃ o Fairly closely
- 4 O Very closely
- 9999 O Don't know

# brexitLookAfter GRID W19W29

How closely do you think the \*\*Brexit Party/Reform UK\*\* looks after the interests of...

brexitLookAfterBA Black and Asian people

brexitLookAfterMC Middle class people

brexitLookAfterMC Working class people

brexitLookAfterYoung Young people W29

brexitLookAfterRetired Retired people W29

brexitLookAfterUnemp People who are unemployed or on benefits W19

Not at all closely

2 O Not very closely

3 O Fairly closely

4 O Very closely

brxLookAfter2 GRID W23

Some people say that all political parties look after certain groups and are not so concerned about others. How closely do you think \*\*Reform UK\*\* looks after the interests of...

brxLookAfterLocal People in your local area

brxLookAfterLondon People in London

brxLookAfterYoung Young people

brxLookAfterRetired Retired people

brxLookAfterEducated People who went to university or college

brxLookAfterNoEducated People who didn't go to university or college

Not at all closely

2 O Not very closely

₃ ○ Fairly closely

4 O Very closely

# snpLookAfter if country==2

W10W12W19W20W21 GRID W23W25W26W29

How closely do you think the \*\*SNP\*\* looks after the interests of...

snpLookAfterBA Black and Asian people

snpLookAfterWhite White British people W25

snpLookAfterMC Middle class people

snpLookAfterMC Working class people

snpLookAfterYoung Young people

snpLookAfterRetired Retired people

snpLookAfterUnemp People who are unemployed or on benefits (notW23W25)

snpLookAfterLocal People in your local area W21W23

o Not at all closely

2 O Not very closely

3 O Fairly closely

4 O Very closely

# snpLookAfter2 if country==2

GRID W23W25

Some people say that all political parties look after certain groups and are not so concerned about others. How closely do you think the \*\*SNP\*\* looks after the interests of...

snpLookAfterYoung Young people

snpLookAfterPrivate People working in the private sector W25

snpLookAfterPublic People working in the public sector W25

snpLookAfterRetired Retired people

snpLookAfterEducated People who went to university or college

snpLookAfterNoEducated People who didn't go to university or college

Not at all closely

2 O Not very closely

₃ ○ Fairly closely

4 O Very closely

# pcLookAfter if country==3

GRID W10W19W26W29

How closely do you think the \*\*Plaid Cymru\*\* looks after the interests of...

pcLookAfterBA Black and Asian people

pcLookAfterMC Middle class people

pcLookAfterYoung Young people

pcLookAfterRetired Retired people

pcLookAfterMC Working class people

pcLookAfterUnemp People who are unemployed or on benefits

o Not at all closely

2 O Not very closely

3 O Fairly closely

4 O Very closely

ldLookAfter GRID W10W19W29

How closely do you think the \*\*Liberal Democrats\*\* looks after the interests of...

ldLookAfterBA Black and Asian people

ldLookAfterMC Middle class people

ldLookAfterYoung Young people

IdLookAfterRetired Retired people

IdLookAfterMC Working class people

IdLookAfterUnemp People who are unemployed or on benefits

Not at all closely

2 O Not very closely

3 O Fairly closely

4 O Very closely

ldLookAfter2 GRID W23

Some people say that all political parties look after certain groups and are not so concerned about others. How closely do you think the \*\*Liberal Democrats\*\* look after the interests of...

IdLookAfterLocal People in your local area

ldLookAfterLondon People in London

ldLookAfterYoung Young people

ldLookAfterRetired Retired people

IdLookAfterEducated People who went to university or college

IdLookAfterNoEducated People who didn't go to university or college

Not at all closely

2 O Not very closely

₃ ○ Fairly closely

4 O Very closely

grnLookAfter GRID W10W19W29

How closely do you think the \*\*Green Party\*\* looks after the interests of...

grnLookAfterBA Black and Asian people

grnLookAfterMC Middle class people

grnLookAfterYoung Young people

grnLookAfterRetired Retired people

grnLookAfterWC Working class people

grnLookAfterUnemp People who are unemployed or on benefits

Not at all closely

2 O Not very closely

3 O Fairly closely

4 O Very closely

grnLookAfter2 GRID W23

Some people say that all political parties look after certain groups and are not so concerned about others. How closely do you think the \*\*Green Party\*\* looks after the interests of...

grnLookAfterLocal People in your local area

grnLookAfterLondon People in London

grnLookAfterYoung Young people

grnLookAfterRetired Retired people

grnLookAfterEducated People who went to university or college

grnLookAfterNoEducated People who didn't go to university or college

Not at all closely

2 O Not very closely

3 O Fairly closely

4 O Very closely

conLookAfter GRID W15W26

Some people say that all political parties look after certain groups and are not so concerned about others. How closely do you think the \*\*Conservative Party\*\* looks after the interests of...

roworder randomize

**ROWS** 

conLookAfterMuslims Muslims

conLookAfterJews Jews

conLookAfterChristChristians

conLook After AtheistAtheist

#### **COLUMNS**

Not at all closely 0

Not very closely 0

Fairly closely 0

Very closely 0

Don't know 9999 0

684

labLookAfter GRID W15W26

How closely do you think the \*\*Labour Party\*\* looks after the interests of...

roworder randomize

**ROWS** 

labLookAfterMuslims Muslims

labLookAfterJews Jews

labLookAfterChrist Christians

labLookAfterAtheist Atheist

#### **COLUMNS**

Not at all closely

2 O Not very closely

₃ o Fairly closely

4 O Very closely

## tigLooksAfter

GRID

W15

How closely do you think the \*\*The Independent Group\*\* looks after the interests of...

roworder randomize

**ROWS** 

tig Look After MuslimsMuslims

tigLook After JewsJews

tigLook After ChristChristians

tigLook After AtheistAtheist

#### **COLUMNS**

Not at all closely 0

Not very closely 0

Fairly closely 0

Very closely 0

Don't know 0 9999

686

# Module hetherington if getsNewPlayground==1 Community

Community

SINGLE W19

Which description comes closest to describing your ideal community?

1 O Having neighbours who have a lot in common with each other

2 O Having neighbours who are different in interesting ways

99 O Don't know

Community2

SINGLE W19

Which statement comes closer to your own views – even if neither is exactly right?

- o It is \*\*important\*\* to me that people in my community speak English well.
- <sup>2</sup> O It is \*\*not important\*\* to me that people in my community speak English well.
- 99 O Don't know

## community3 SINGLE W19

Which statement comes closer to your own views – even if neither is exactly right?

- <sup>1</sup> O I'm \*\*bothered\*\* when I see people in my community wearing clothing customary in other countries
- 2 O I'm \*\*not bothered\*\* when I see people in my community wearing clothing customary in other countries
- 99 o Don't know

community4 SINGLE W19

Which statement comes closer to your own views – even if neither is exactly right?

- Strong communities that emphasize strong marriages and families make real freedom possible.
- Real freedom is when people can make their own choices without family or community trying to restrain them.
- 99 O Don't know

#### Incrementalism

incremental1 SINGLE W19

Which statement comes closer to your own views – even if neither is exactly right?

- <sup>1</sup> O To understand the world, people must free their minds from established traditions.
- 2 o Established traditions provide the wisdom necessary to understand the world.
- 99 O Don't know

Incremental2 SINGLE W19

Which statement comes closer to your own views – even if neither is exactly right?

- <sup>1</sup> O If ideas have been around for a long time, they probably need to be updated.
- <sup>2</sup> O If ideas have been around for a long time, they probably have wisdom in them
- 99 O Don't know

Incremental3

SINGLE

W19

Which statement comes closer to your own views – even if neither is exactly right?

- The world is always changing, so we \*\*should adjust\*\* our view of moral behavior to those changes
- <sup>2</sup> Even though the world is always changing, we \*\*should not adjust\*\* our view of moral behavior to those changes.
- 99 O Don't know

Incremental4 SINGLE W19

Which statement comes closer to your own views – even if neither is exactly right?

- <sup>1</sup> O It is better to \*\*stick with established ideas\*\* that have proven their value
- <sup>2</sup> O It is better to \*\*search for new ways\*\* of doing things that might be better.
- 99 O Don't know

## discrim

discrim

W10W
14W25

GRID

W27

How much discrimination is there for or against the following groups?

roworder randomize

**ROWS** 

discrimBME Black and Asian people

discrimWhite White British people

discrimWomen Women

discrimMen Men

discrimMuslims Muslims W10W14

discrimChristians Christians W10W14

discrimGay Gay and lesbian people

discrimTrans Transgender people

#### **COLUMNS**

- <sup>o</sup> o 0- A lot of discrimination in favour
- ¹ 0 1
- <sup>2</sup> 0 2
- <sup>3</sup> 0 3
- 4 0 4
- <sup>5</sup> o 5
- <sup>6</sup> 0 6
- <sup>7</sup> o 7
- <sup>8</sup> 0 8
- <sup>9</sup> o 9
- $^{10}$  O 10-A lot of discrimination against
- 99 O Don't know

691

## euPriorityBalance

#### euPriorityBalance

W10W11W12W13W14W15W16W17W

SINGLE CHOICE

20

Brexit priority: access to single market versus controlling immigration?

When Britain negotiates to leave the EU is it more important for the UK government to protect Britain's access to the single market or to gain full control of immigration? W15W16W17

As Britain negotiates its future relationship with the EU, is it more important for the UK government to protect Britain's access to the single market or to gain full control of immigration? W20

- o O − Access to the single market
- 0 1
- <sup>2</sup> 0 2
- <sup>3</sup> 0 3
- 4 0 4
- 5 0 5
- 6 0 6
- <sup>7</sup> o 7
- 8 0 8
- 9 0 9
- <sup>10</sup> O 10 Control immigration
- 99 O Don't know

## euRefDoOver

e	uRe	fDoOver	SINGLE CHOICE	W10	W11W13W14W15W16W17W18W 19W29
W	ould	I you be in favour of having and	other referendum on U	JK men	bership of the UK?
0	0	No			
1	0	Yes			
99 99	0	Don't know			

## expectAccess

## **expectAccess**W10W11W13W14W SINGLE CHOICE 15

Do you think that British businesses will keep the same level of access to European markets?

And do you think that British businesses will keep the same level of access to EU markets after Britain leaves the EU? (W15)

- <sup>0</sup> No
- o Yes
- 99 O Don't know

## gayMarriage

gayMarriage	DYNGRID	W10
How much do you agree or disagree with the follo	owing statement?	

Roworder randomize

ROWS

gayMarriage Gay or lesbian couples should have the right to marry one another if they want

#### **COLUMNS**

- o Strongly disagree
- o Disagree
- Neither agree nor disagree
- 4 o Agree
- 5 O Strongly agree
- 9999 o Don't know

## genderRoles

genderRoles	DYNGRID	W10

How much do you agree or disagree with the following statement?

Roworder

randomize

**ROWS** 

genderRoles

A man's job is to earn money, a woman's job is to look after the home and family

#### **COLUMNS**

- o Strongly disagree
- o Disagree
- <sup>3</sup> O Neither agree nor disagree
- o Agree
- 5 O Strongly agree
- 9999 o Don't know

## generalElectionCertainty

<sup>7</sup> o 7 – Completely certain

		ralElectionCertainty	SINGLE	W1W2W3W4W5W6 W7W8W9W10
Ce	ertai	nty of vote in general election		
1	0	1 – Not at all certain		
2	0	2		
3	0	3		
4	0	4		
5	0	5		
6	0	6		

## grammar

grammar

SINGLE W10W11

Would you support or oppose re-introducing grammar schools?

- O Strongly oppose
- o Oppose
- <sup>3</sup> O Neither support nor oppose
- <sup>⁴</sup> o Support
- o Strongly support

  output

  outpu
- 99 O Don't know

grnUnited

grnUnited	SINGLE	W4W6W7W8W9W10W11W12W13W15W 16
Is the Green Party united or divided?		

- <sup>1</sup> O Very divided
- <sup>2</sup> O Fairly divided
- <sup>3</sup> O Neither united or divided
- <sup>⁴</sup> o Fairly united
- o Very united

  o
- 99 O Don't know

handleEUNegotiate

## handleEUNEgotiate

W10W11W12W13W14W15W16W17W 18

**SINGLE** 

How well do you think the UK government is handling the process of Britain's exit from the EU?

- o Very badly
- Fairly badly
- Neither well nor badly
- o Fairly well
- o Very well
- Don't know

## $hand le {\sf EUNegotiateLab}$

#### handleEUNEgotiateLab

**SINGLE** W14W15W16W17

How well do you think a Labour Government would handle the process of Britain's exit from the European Union?

- Very badly
- Fairly badly
- Neither well nor badly
- o Fairly well
- o Very well
- Don't know

## happyTrump

## happyTrump SINGLE CHOICE

Do you feel disappointed or happy that Donald Trump was elected US president?

- o 0 − Extremely disappointed
- <sup>1</sup> 0 1
- 2 0 2
- <sup>3</sup> 0 3
- 4 0 4
- <sup>5</sup> 0 5
- <sup>6</sup> 0 6
- <sup>7</sup> o 7
- 8 0 8
- 9 0 9
- o 10 − Extremely happy
- 99 O Don't know

## groupThermometer1

W11

W10

Please rate your feelings towards people from different groups \*\*born in Britain\*\*, with one hundred meaning a very warm, favourable feeling, zero meaning a very cold, unfavourable feeling, and fifty meaning not particularly warm or cold.

roworder randomize

ROWS

warmWhite White people

warmAsian Asian people

warmBlack Black people

#### COLUMNS

o Very cold (min 0)

o Very warm (max 100)

## groupThermometer2

W11

And please rate your feelings towards people from different groups \*\*of immigrants coming to Britain\*\*

roworder randomize

**ROWS** 

warmEastern Eastern European immigrants

warmSyrians Syrian immigrants

warmIndian Indian immigrants

**COLUMNS** 

o Very cold (min 0)

o Very warm (max 100)

## groupThermometer3

W11

And please rate your feelings towards people from different groups in Britain.

roworder randomize

**ROWS** 

warmWC Working class people

warmMC Middle class people

warmBenefits People on benefits

warmPoor Poor people

warmRich Rich people

#### **COLUMNS**

o Very cold (min 0)

o Very warm (max 100)

## groupThermometer4

W11W15W26

Finally, please rate your feelings towards people from different religious groups in Britain.

roworder randomize

**ROWS** 

warmMuslim Muslims

warmJewish Jews

warmChristian Christians

warmAtheist Non-religious people

**COLUMNS** 

o Very cold (min 0)

o Very warm (max 100)

9999 O Don't know

.....

whatIsBritish dyngrid W11

Some people say that the following things are important for being truly British. Others say they are not important. How important do you think each of the following is?

roworder

randomize

**ROWS** 

britSpeakEnglish To be able to speak English

britCustoms To share customs and traditions

britBornHere To have been born in Britain

britFeelBritish To feel British

britCitizen To have British citizenship

britLiveHere To have lived in Britain for most of one's life

britRespectLaw To respect British institutions and laws

britChristian To be a Christian

Not at all important

Not very important

Somewhat important

4 0 Very important

9999 O Don't know

\_\_\_\_

#### strongestConnection

SINGLE CHOICE

W11

Do you feel a strong connection with any of the following? If more than one please tick the one you feel the strongest connection to.

- <sup>0</sup> O None of the above
- <sup>1</sup> O A sports team
- <sup>2</sup> O A musician or band
- <sup>3</sup> O A town or city
- <sup>4</sup> O A film star or famous celebrity
- <sup>5</sup> A social club or community group
- 6 O A charity
- <sup>7</sup> O A local church or religious group
- <sup>8</sup> O A School, college or university
- 9 O A film/TV series
- 99 O Don't know

# sdoGrid if getsBrandenburg==1 and country in [1,3]

DYNGRID

W15

Show how much you favor or oppose each idea below by selecting a number from 1 to 7 on the scale below. You can work quickly; your first feeling is generally best.

roworder randomize

**ROWS** 

sdodominance1 An ideal society requires some groups to be on top and others

to be on the bottom.

sdodominance2 Some groups of people are simply inferior to other groups.

sdodominance3 No one group should dominate in society.

sdodominance4 Groups at the bottom are just as deserving as groups at the

top.

sdoantiegal1 Group equality should not be our primary goal.

sdoantiegal2 It is unjust to try to make groups equal.

sdoantiegal3 We should do what we can to equalize conditions for

different groups.

sdoantiegal4 We should work to give all groups an equal chance to

succeed.

#### COLUMNS

o Strongly oppose

2 O Somewhat oppose

3 ○ Slightly oppose

4 O Neutral

5 O Slightly favour

6 O Somewhat favour

o Strongly favour

# econSituationGroups if getsBrandenburg==1 and country in [1,3

DYNGRID W15W21W23

Giving your best guess, how do you think the financial situation of each of the following compares with what it was 12 months ago?

roworder randomize

**ROWS** 

regionEcon People in \$regionText W11W15W21W23

londonEcon if profile\_GOR !=7
People living in London W11W15W21W23

emEcon Ethnic minority immigrants W11W15W21W23

wbEcon White British people W11W15W21W23

mcEcon Middle class people W11W15W21W23

wcEcon Working class people W11W15W21W23

localEcon People in my local community W11W15W21W23

richEcon Rich people W15

poorEcon Poor people W15

selfEcon Yourself W11W15W21W23

#### **COLUMNS**

o 1 - Got a lot worse

2 O 2 - Got a little worse

3 - Stayed the same

4 O 4 - Got a little better

5 O 5 - Got a lot better

9999 O Don't know

#### localEconNow if getsNewPlayground==1

GRID

W16

Thinking about the local area where you live at the moment, how is the economic situation \*now\* and how was it \*15 or 20 years ago\*?

localEconNowa Now

localEcon1520Yr 15 or 20 years ago

#### COLUMNS

5 O 5 – Very good

4 O 4 – Quite good

3 O 3 – Neither good nor bad

2 O 2 – Quite bad

o 1 – Very bad

belongGroup		MULTIPLE	W11W26
Do you feel a sense of belonging	g to any of the following	? *Please tick all t	hat apply.*
belongGroup_1	\$regionText		
belongGroup_2	Your local community		
belongGroup_3	The middle class	Not W26	
belongGroup_4	The working class	Not W26	
belongGroup_5	Your ethnic group.	Not W26	
belongGroup_6	England	Not W11	
belongGroup_111	None of the above		

o O No

o Yes

#### partyBrexitGrid if getsNewPlayground==1

#### W8W9W10W11W12W13W14W

GRID W7 15W16

Some people want to leave the European Union immediately without a deal. Other people would like to cancel Brexit and remain in the EU. Where would you place yourself and the political parties on this scale?

#### **ROWS**

brexitself Yourself

brexitCon Conservative

brexitLab Labour

brexitLD Liberal Democrats

brexitSNP SNP (if country==2)

brexitPC Plaid (if country==3)

brexitUKIP UKIP
brexitGreen Greens

brexitTIG Change UK - The Independent

Group W15W16

brexitBrexit The Brexit Party/Reform UK

W15W16

#### **COLUMNS**

- ° O Leave the EU without a deal
- ¹ 0 1
- <sup>2</sup> 0 2
- <sup>3</sup> 0 3
- 4 0 4
- <sup>5</sup> o 5
- <sup>6</sup> o 6
- <sup>7</sup> o 7
- <sup>8</sup> 0 8
- <sup>9</sup> o 9
- ° 10 Remain in the EU
- 99 O Don't know

## preschoolKidsInHouse

## neverPrivSchool

ne	eve	rPrivSchool	SINGLE CHOICE	W10 W12W15
Is	it tru	ue that you never went to private school?		
0	0	No		
1	0	Yes		
99 99	0	Don't know		

## privPrimSchool

## privPrimSchool W10W11W15W17W20W21 SINGLE CHOICE W22W23

Is it true that you went to a private primary/middle school?

- ° o No
- <sup>1</sup> o Yes
- 99 O Don't know

## privScndSchool

# privScndSchool SINGLE CHOICE W10W11W15W17W20W21 W10W11W15W17W20W21 W22W23 Is it true that you went to a private secondary school?

- ° o No
- <sup>1</sup> O Yes
- 99 O Don't know

## refAreGood

refAreGood	DYNGRID	W10W15W16W17
How much do you agree or disagree with the follo	owing statement?	

Roworder

randomize

ROWS

refAreGood

Referendums are a good way to make important political decisions

#### **COLUMNS**

- o Strongly disagree
- o Disagree
- Neither agree nor disagree
- 4 o Agree
- 5 O Strongly agree
- 9999 o Don't know

## renationaliseRail

Strongly agree

Don't know

9999

0

## 

# renationaliseRail if getsBrandenburg==1

**DYNGRID** 

single

To what extent do you agree or disagree with the following statement...<br/>
Britain should renationalise the railways

- o Strongly disagree
- <sup>2</sup> o Disagree
- Neither agree nor disagree
- 4 o Agree
- 5 O Strongly agree
- 9999 o Don't know

#### nationalizeServicesgrid

grid

roworder=randomize

W25W26

Which of the following services do you think should be provided by the public sector, the private sector, or equally by both? \*Choose all that apply\*

#### **ROWS**

nationalizeTrains Train services

nationalizeHospitals Hospitals

nationalizeUtilities Domestic utilities (gas, electricity, water)

nationalizeSchools Schools

#### **COLUMNS**

<sup>1</sup> O Entirely by the public sector

<sup>2</sup> O Mostly by the public sector

<sup>3</sup> • Equally by the public and private sector

<sup>4</sup> O Mostly by the private sector

<sup>5</sup> O Entirely by the private sector

#### pubPrivEfficient

single

W25W26

When talking about public versus private ownership of \*\*domestic utilities\*\* such as water, electricity and gas, some people argue that \*\*the private sector offers better value because it is more efficient\*\*. Others argue that \*\*the public sector offers better value because private companies make too much profit\*\*. Overall, do you think the private sector or public sector offers better value to consumers?

1	0	The private sector offers better value
2	0	
3	0	
4	0	
5	0	
6	0	
7	0	
8	0	
9	0	
10	0	The public sector offers better value
9999	0	Don't know

DYNAMIC GRID W26

#### How much do you agree or disagree with the following statements?

roworder randomize

**ROWS** 

privateHospAfford Private healthcare is unfair

because only rich people can

afford it

privateHospChoice People should have the choice to

access healthcare more quickly if

they pay privately

privateHospTax Private healthcare benefits

everyone because it reduces the

burden on taxpayers

privateHospEfficient Private companies provide

healthcare more efficiently than

the NHS

#### **COLUMNS**

- O Strongly disagree
- o Disagree
- <sup>3</sup> O Neither agree nor disagree
- ⁴ o Agree
- o Strongly agree
- 99 O Don't know

## overseasAid

overseasAid		W10W11W12W14W17
	DYNGRID	W27
How much do you agree or disagree with the follo	owing statement?	

Roworder randomize

**ROWS** 

overseasAid Britain should stop all government spending on overseas aid

#### COLUMNS

<sup>1</sup> o Strongly disagree

o Disagree

<sup>3</sup> O Neither agree nor disagree

<sup>4</sup> o Agree

5 O Strongly agree

#### scotRefID

SINGLE CHOICE W10W15 2W23W27

Thinking about the Scottish independence debate, do you think of yourself as closer to the Yes side or the No side?

Thinking about the Scottish independence debate, do you think of yourself as closer to either the "Yes" (pro-independence) or "No" (anti-independence) side? If yes, which one? W15W17W21W27

- <sup>1</sup> O The Yes side
- <sup>2</sup> O The No side
- <sup>3</sup> O Neither
- 99 O Don't know

## scotRefID

scotRefID		W10W11W15W17W21
	DYNGRID	W22W23W27

How much do you agree or disagree with the following statements?

You said that you feel closer to the [referendum side]. Thinking about this side, how much do you agree with these statements? W15W17W21W23W27

scotF	RefID1		When I talk about the [referendum side] side, I usually say "we" instead of "they"
scotF	RefID2		I am interested in what other people think about the [referendum side] side
scotF	RefID3		When people criticise the [referendum side] side, it feels like a personal insult
scotF	RefID4		I have a lot in common with other supporters of the [referendum side] side
scotF	RefID6		When I meet someone who supports the [referendum side] side, I feel connected
scotF	RefID7		When people praise the [referendum side] side, it makes me feel good
1	0	Strongly disagree	
2	0	Disagree	
3	0	Agree	
4	0	Strongly agree	
9999	0	Don't know	

## snpUnited

snpUnited	SINGLE	W7W8W9W10W11W12W13W15W 16
Is the Scottish Nationalist Party united or divided?		

- <sup>1</sup> O Very divided
- <sup>2</sup> O Fairly divided
- <sup>3</sup> O Neither united or divided
- <sup>4</sup> O Fairly united
- <sup>5</sup> O Very united
- 99 O Don't know

## strongLeader

## strongLeader W10W11W14W15W16W17W DYNGRID 20W27

How much do you agree or disagree with the following statement?

#### ROWS

strongLeader The best way to run the country would be to have a strong leader who does not

have to bother with parliament or elections

#### **COLUMNS**

o Strongly disagree

o Disagree

Neither agree nor disagree

4 o Agree

5 O Strongly agree

9999 O Don't know

## ukipLookAfterBA

ukipLookAfterBA	SINGLE	W10 W12
How closely do UKIP look after blacks/Asians?		

- o Not at all closely
- o Not very closely
- 3 O Fairly closely
- 4 O Very closely
- 9999 O Don't know

## ukipLookAfterMC

ukipLookAfterMC	SINGLE	W10 W12
How closely do UKIP look after the middle class?		

- Not at all closely
- 2 O Not very closely
- ₃ o Fairly closely
- 4 O Very closely
- 9999 O Don't know

## ukipLookAfterWC

ukipLookAfterWC	SINGLE	W10 W12	
How closely do UKIP look after the working class	?		

- O Not at all closely
- 2 O Not very closely
- 3 O Fairly closely
- 4 O Very closely
- 9999 O Don't know

## ukipLook After Unemp

ukip	LookA	AfterUnemp	SINGLE	W10 W12	
How	closely o	do UKIP look after the unemployed?			
1	0	Not at all closely			
2	0	Not very closely			
3	0	Fairly closely			
4	0	Very closely			
9999	0	Don't know			

## ${\sf UKsovereigntyPost}$

## UKsovereigntyPost

DYNGRID W10W11W13W14W15

How much do you agree or disagree with the following statement?

Roworder randomize

ROWS

UKsovereigntyPost The EU has undermined the powers of the UK parliament

#### **COLUMNS**

o Strongly disagree

<sup>2</sup> o Disagree

<sup>3</sup> O Neither agree nor disagree

<sup>4</sup> o Agree

o Strongly agree

9999 O Don't know

#### womenJobs

womenJobs	DYNGRID	W10
How much do you agree or disagree with the follo	owing statement?	

Roworder randomize

ROWS

womenJobs Nowadays, women are given unfair advantages over men when applying for jobs

#### **COLUMNS**

- o Strongly disagree
- o Disagree
- <sup>3</sup> O Neither agree nor disagree
- 4 o Agree
- 5 O Strongly agree
- 99999 o Don't know

## motherVote W3W14\_W17W20W22 SINGLE W23W25W26

Thinking back to when you were growing up. Do you know what party your mother usually voted for if she voted?

- <sup>1</sup> Labour
- <sup>2</sup> Conservatives
- Liberal Democrats/Liberals/SDP/Alliance
- Scottish National Party (SNP)
- <sup>5</sup> Plaid Cymru
- <sup>6</sup> United Kingdom Independence Party (UKIP)
- 12 Reform UK/Brexit Party
- <sup>9</sup> Other
- Had no usual party
- Did not vote
- 97 Mother could not vote in UK elections
- <sup>98</sup> Didn't know mother growing up
- 9999 Don't know

#### fatherVote

SINGLE

W3W14\_W17W20W22 W23W25W26

And what about your father? What party did your father vote for if he voted?

- 1 Labour
- <sup>2</sup> Conservatives
- Liberal Democrats/Liberals/SDP/Alliance
- Scottish National Party (SNP)
- <sup>5</sup> Plaid Cymru
- United Kingdom Independence Party (UKIP)
- 12 Reform UK/Brexit Party
- <sup>9</sup> Other
- 10 Had no usual party
- Did not vote
- Father could not vote in UK elections
- Didn't know mother growing up
- 9999 Don't know

## churchAttendance

W15W16W17W 20W21W22W23 W27

#### SINGLE CHOICE

Apart from such special occasions such as weddings, funerals and baptisms, how often do you attend services or meetings connected with your religion?

- <sup>1</sup> O Never or practically never
- O Less often than once a year
- Less often but at least once a year
- <sup>3</sup> O Less often but at least twice a year
- <sup>4</sup> O Less often but at least once a month
- <sup>5</sup> O Less often but at least once in two weeks
- <sup>6</sup> O Once a week or more
- 99 O Varies too much to say
- 99 O I am not religious
- 99 O Don't know

impReligion

SINGLE CHOICE W15

How important is your religion to you?

- <sup>1</sup> O Not important at all
- <sup>2</sup> O Not very important
- <sup>3</sup> O Somewhat important
- <sup>⁴</sup> Very important
- <sup>⁵</sup> o Extremely important
- 99 O Don't know

\_\_\_\_\_

## religImportant

SINGLE CHOICE

W23

How much difference would you say spiritual beliefs make to your life?

- o No difference
- <sup>2</sup> O A little difference
- <sup>3</sup> O Some difference
- 4 O A great difference
- 99 O Don't know

## mpVotePartySelf

SINGLE CHOICE

W15W17

How should an MP vote if their opinion is not the same as the position of their party?

- <sup>1</sup> O MP should vote according to their own opinion
- <sup>2</sup> O MP should vote according to their party's opinion
- 99 O Don't know

## mpVoteConstSelf

SINGLE CHOICE

W15W17

How should an MP vote if their opinion is not the same as the views of voters in their constituency?

- O MP should vote according to their own opinion
- O MP should vote according to the opinion of voters in their constituency
- 99 O Don't know

733

## cornLaws if getsHuddy==1 and country in [1,3]]{

SINGLE CHOICE

W15

Do you think that free trade with other countries mostly helps British consumers or mostly hurts British consumers or does it have no effect on consumers?

- o Helps a great deal
- <sup>2</sup> O Helps a little
- No effect either way
- Hurts a little
- Hurts a great deal
- 99 O Don't know

734

# noDealEmotions if getsHuddy==1 and country in [1,3]]

MULTIPL

W15

How does the prospect of leaving the EU \*\*without a deal\*\* make you feel? \*Tick all that apply\*

#### ROWS

noDealEmotions\_1 Angry

noDealEmotions\_2 Happy

noDealEmotions\_3 Disgusted

noDealEmotions\_4 Hopeful

noDealEmotions\_5 Uneasy

noDealEmotions\_6 Confident

noDealEmotions\_7 Afraid

noDealEmotions\_8 Proud

noDealEmotions\_9 Relieved

noDealEmotions\_10 No feelings

Don't know

#### ns sec

#### ns\_sec

Multiwave: W1W2W3W4W5 & W6W7W8W9 W19 W20 W21 W22 W23W26

(See introduction for details about the multiwave top up variable wave suffix coding)

National Statistics Socio-economic classification operational categories based on Standard Occupational Classifications 2010 (SOC2010)

- <sup>10</sup> O Employers in large establishments
- <sup>20</sup> O Higher managerial and administrative occupations
- O L3.1 Traditional employees
- <sup>32</sup> O L3.2 New employees
- <sup>33</sup> O L3.3 Traditional self-employed
- O L3.4 New self-employed
- <sup>41</sup> O L4.1 Traditional employees
- <sup>42</sup> O L4.2 New employees
- L4.3 Traditional self-employed
- <sup>44</sup> O L4.4 New self-employed
- <sup>50</sup> O Lower managerial and administrative occupations
- <sup>60</sup> O Higher supervisory occupations
- <sup>71</sup> O L7.1 Intermediate clerical and administrative occupations
- <sup>72</sup> O L7.2 Intermediate sales and service occupations
- <sup>73</sup> O L7.3 Intermediate technical and auxiliary occupations
- <sup>74</sup> O L7.4 Intermediate engineering occupations
- 80 O Employers in small organisations
- <sup>81</sup> O L8.1 Employers in small establishments in industry, commerce, services etc.
- <sup>82</sup> O L8.2 Employers in small establishments in agriculture
- 90 Own account workers
- <sup>91</sup> O L9.1 Own account workers (non-professional)
- 92 Own account workers (agriculture)

- O Lower supervisory occupations
- O L11.1 Lower technical craft occupations
- <sup>112</sup> O L11.2 Lower technical process operative occupations
- O L12.1 Semi-routine sales occupations
- O L12.2 Semi-routine service occupations
- <sup>123</sup> O L12.3 Semi-routine technical occupations
- <sup>124</sup> O L12.4 Semi-routine operative occupations
- <sup>125</sup> O L12.5 Semi-routine agricultural occupations
- <sup>126</sup> O L12.6 Semi-routine clerical occupations
- <sup>127</sup> O L12.7 Semi routine childcare occupations
- <sup>131</sup> O L13.1 Routine sales and service occupations
- O L13.2 Routine production occupations
- O L13.3 Routine technical occupations
- <sup>134</sup> O L13.4 Routine operative occupations
- O L13.5 Routine agricultural occupations

## ns sec analytic

#### ns\_sec\_ analytic

Multiwave: W1W2W3W4W5 & W6W7W8W9 W19 W20 W21 W22 W23W26 (See introduction for details about the multiwave

top up variable wave suffix coding)

National Statistics Socio-economic classification analytic classes based on Standard Occupational Classifications 2010 (SOC2010)

- Employers in large organisations and higher managerial
- <sup>12</sup> O Higher professional occupations

- <sup>20</sup> O Lower professional and managerial and higher supervisory
- 30 O Intermediate occupations
- <sup>40</sup> O Employers in small organisations and own account workers
- <sup>50</sup> O Lower supervisory and technical occupations
- 60 O Semi-routine occupations
- <sup>70</sup> Routine occupations

#### ns sec parent

#### ns\_sec\_parent

W22W26

National Statistics Socio-economic classification operational categories based on Standard Occupational Classifications 2010 (SOC2010)

- <sup>10</sup> O Employers in large establishments
- <sup>20</sup> O Higher managerial and administrative occupations
- O L3.1 Traditional employees
- <sup>32</sup> O L3.2 New employees
- O L3.3 Traditional self-employed
- <sup>34</sup> O L3.4 New self-employed
- <sup>41</sup> O L4.1 Traditional employees
- <sup>42</sup> O L4.2 New employees
- O L4.3 Traditional self-employed
- <sup>44</sup> O L4.4 New self-employed
- 50 O Lower managerial and administrative occupations
- <sup>60</sup> O Higher supervisory occupations
- <sup>71</sup> O L7.1 Intermediate clerical and administrative occupations
- <sup>72</sup> O L7.2 Intermediate sales and service occupations
- <sup>73</sup> O L7.3 Intermediate technical and auxiliary occupations
- <sup>74</sup> O L7.4 Intermediate engineering occupations
- <sup>80</sup> C Employers in small organisations
- 81 O L8.1 Employers in small establishments in industry, commerce, services etc.
- <sup>82</sup> O L8.2 Employers in small establishments in agriculture
- 90 Own account workers
- <sup>91</sup> O L9.1 Own account workers (non-professional)
- <sup>92</sup> O L9.2 Own account workers (agriculture)
- O Lower supervisory occupations

- <sup>111</sup> O L11.1 Lower technical craft occupations
- O L11.2 Lower technical process operative occupations
- O L12.1 Semi-routine sales occupations
- <sup>122</sup> O L12.2 Semi-routine service occupations
- <sup>123</sup> O L12.3 Semi-routine technical occupations
- O L12.4 Semi-routine operative occupations
- <sup>125</sup> O L12.5 Semi-routine agricultural occupations
- <sup>126</sup> O L12.6 Semi-routine clerical occupations
- <sup>127</sup> O L12.7 Semi routine childcare occupations
- <sup>131</sup> O L13.1 Routine sales and service occupations
- <sup>132</sup> O L13.2 Routine production occupations
- O L13.3 Routine technical occupations
- O L13.4 Routine operative occupations
- <sup>135</sup> O L13.5 Routine agricultural occupations

### ns sec analytic parent

#### ns\_sec\_ analytic\_parent

#### W22W26

National Statistics Socio-economic classification analytic classes based on Standard Occupational Classifications 2010 (SOC2010)

- <sup>11</sup> O Employers in large organisations and higher managerial
- <sup>12</sup> O Higher professional occupations
- <sup>20</sup> O Lower professional and managerial and higher supervisory
- 30 O Intermediate occupations
- <sup>40</sup> Employers in small organisations and own account workers
- 50 O Lower supervisory and technical occupations
- <sup>60</sup> Semi-routine occupations
- <sup>70</sup> O Routine occupations

#### ns\_sec\_partner

#### W20W26

National Statistics Socio-economic classification analytic classes based on Standard Occupational Classifications 2010 (SOC2010)

- <sup>10</sup> C Employers in large establishments
- <sup>20</sup> O Higher managerial and administrative occupations
- O L3.1 Traditional employees
- <sup>32</sup> O L3.2 New employees
- <sup>33</sup> O L3.3 Traditional self-employed
- <sup>34</sup> O L3.4 New self-employed
- <sup>41</sup> O L4.1 Traditional employees
- <sup>42</sup> O L4.2 New employees

- <sup>43</sup> O L4.3 Traditional self-employed
- <sup>44</sup> O L4.4 New self-employed
- <sup>50</sup> O Lower managerial and administrative occupations
- <sup>60</sup> O Higher supervisory occupations
- <sup>71</sup> O L7.1 Intermediate clerical and administrative occupations
- <sup>72</sup> O L7.2 Intermediate sales and service occupations
- <sup>73</sup> O L7.3 Intermediate technical and auxiliary occupations
- <sup>74</sup> O L7.4 Intermediate engineering occupations
- 80 O Employers in small organisations
- <sup>81</sup> O L8.1 Employers in small establishments in industry, commerce, services etc.
- <sup>82</sup> O L8.2 Employers in small establishments in agriculture
- 90 Own account workers
- <sup>91</sup> O L9.1 Own account workers (non-professional)
- 92 O L9.2 Own account workers (agriculture)
- O Lower supervisory occupations
- O L11.1 Lower technical craft occupations
- <sup>112</sup> O L11.2 Lower technical process operative occupations
- <sup>121</sup> O L12.1 Semi-routine sales occupations
- O L12.2 Semi-routine service occupations
- <sup>123</sup> O L12.3 Semi-routine technical occupations
- <sup>124</sup> O L12.4 Semi-routine operative occupations
- <sup>125</sup> O L12.5 Semi-routine agricultural occupations
- <sup>126</sup> O L12.6 Semi-routine clerical occupations
- <sup>127</sup> O L12.7 Semi routine childcare occupations
- <sup>131</sup> O L13.1 Routine sales and service occupations
- O L13.2 Routine production occupations
- O L13.3 Routine technical occupations
- O L13.4 Routine operative occupations
- <sup>135</sup> O L13.5 Routine agricultural occupations

## onscode

# onscode W15W16 Office for National Statistics parliamentary constituency identifier

## respdate

respdate	W5W8W12W19
Response date (for rolling waves)	

## CampaignDay

#### CampaignDay

W5W8W12W19

Numeric campaign response day (for rolling waves)

#### riskScale

riskScale W8W20

We will now ask you to imagine four different situations. Each time we will ask you to choose between a guaranteed payment and an even (50-50) chance of getting £300 or getting nothing.

Please imagine the following situation. You can choose between a guaranteed payment of...., or having an even (50-50) chance of getting £300 or getting nothing.

(The first round is a choice between a 50/50 chance of £300 or a guaranteed payment of £160. Subsequent rounds are determined by choices made in the previous rounds. The routing of the rounds and the final score as coded in the riskScale variable is shown below, higher scores mean more risk taking)

Round A	Round B	Round C	Round D	riskScale
			300	16
			300	15
		300		
		280		
			300	14
			260	13
	300			
	240			
			300	12
			220	11

300 200

300 10

180 9 300 160

300 8 140 7

300 120

300 6 100 5

300 80

300 4 60 3

300 40

300 2 20 1

## changeView

## changeView W12W13

W12: Has anything happened in the last few days that has changed your view of any of the main political parties?

W13: Did anything happen during the election campaign that changed your view of any of the main political parties?

- ° o No
- <sup>1</sup> o Yes
- 99 O Don't know

## changeViewDetail

## changeViewDetail

W12W13

And, what was that? (Please write in)

### taxSpend

 taxSpend
 GRID
 W14
 W15W18W20W2

 2W23W26W27W

28

Using the 0 to 10 scale below, where the end marked 0 means that government should *cut taxes a lot and spend much less on health and social services*, and the end marked 10 means that government should *raise taxes a lot and spend much more on health and social services*, where would you place yourself and the other parties on this scale?

Using the 0 to 10 scale below, where the end marked 0 means that government should <i>cut taxes a lot and spend much less on health and social services</i>, and the end marked 10 means that government should <i>raise taxes a lot and spend much more on health and social services</i>, where would you place <i>yourself</i> on this scale? W15W18W20W21

taxSpendSelf Yourself W15W18W20W22W23W25W26W27W28

taxSpendCon Conservatives W15W18W20W21W23W25W26W27W28

taxSpendLab Labour W15W18W20W21W23W25W26W27W28

taxSpendLD Liberal Democrats

taxSpendUKIP UKIP

taxSpendSNP if country==2 SNP

taxSpendPC if country==3 Plaid Cymru

taxSpendGreen Greens

**COLUMNS** 

0	0	0 – Government should cut taxes a lot and spend much less on health and social services
1	0	1
2	0	2
3	0	3
4	0	4
5	0	5
6	0	6
7	0	7
8	0	8
9	0	9
10	0	10 – Government should increase taxes a lot and spend much more on health and social services
9999	0	Don't know

## overseasAid

nhsEU

DYNGRID W14

The government will spend £350 million more every week on the NHS as a result of Brexit

Roworder randomize ROWS Britain should stop all government spending on overseas aid nhsEU o Strongly disagree o Disagree O Neither agree nor disagree Д

o Strongly agree

9999

O Don't know

## homeOwn

## homeOwn

homeOwn	SINGLE CHOICE	W14
Which of these applies to your home?		

ity
lord
sociation

homeOwn2	SINGLE CHOICE	W23W25W2 6W27
Which of these applies to your home?		

6	0	I live rent free in a family member or friend's home
1	0	I own it outright
2	0	I own it with a mortgage
3	0	I rent it from a local authority
4	0	I rent it from a private landlord
5	0	I rent it from a Housing Association
9999	0	Don't know

## homeamtb

## homeAmtb if homeOwn==1 or homeOwn==2

SINGLE CHOICE

W14W23W25W 26W27

Please pick the approximate value of your home:

1	0	£0-£49,999
2	0	£50,000-£99,999
3	0	£100,000-£149,999
4	0	£150,000-£199,999
5	0	£200,000-£249,999
6	0	£250,000-£299,999
7	0	£300,000-£399,999
8	0	£400,000-£499,999
9	0	£500,000-£599,999
10	0	£600,000-£699,999
11	0	£700,000-£799,999
12	0	£800,000-£899,999
13	0	£900,000-£999,999
14	0	£1 million or above
9999	0	Don't know / Prefer not to say

## buyHouseYear if (homeOwn2==1 or homeOwn2==2) and getsNewPlayground==1

{open-intrange 1900 2022 rows=1 cols=20 left="" dk =

W23

In what year did you first own a home?

homeFinance SINGLE CHOICE W23W25W26

If you needed it, how much money could someone in your family either lend or give you for a major purchase such as a house?

- 1 O No one in my family could lend me money
- 2 o Less than £5,000
- 3 o £5,000-£9,999
- 4 o £10,000-24,999
- 5 o £25,000-£49,999
- 6 o £50,000-£74,999
- 7 o £75,000-£99,999
- 8 o £100,000-£149,999
- 9 o £150,000-£199,999
- 10 o £200,000 or above
- 9999 O Don't know / Prefer not to say

inheritMoney SINGLE CHOICE W23W25W26

Are you likely to inherit any money or property in the future?

1 o Yes

0 o No

9999 o Don't know

## inheritChangeCircs if inheritMoney==1

SINGLE CHOICE W23W25W26

Will the inheritance be a major change to your financial circumstances?

Yes 0

0

Don't know 9999

No

## mortgagePayment

#### mortgagePayment if homeOwn==2

**OPEN TEXTBOX** 

W14

Please estimate the proportion (%) of household income, after tax, spent on your mortgage per month:

#### secondHome

### secondHome if homeOwn==1 or homeOwn==2

SINGLE CHOICE

W14

Do you and/or your partner (if applicable) own any other property?

No, I/we do not own another property

2 Yes: I/we own another property with a mortgage

3 Yes: I/we own another property outright (without a mortgage)

Don't know 9999

### secondHomeAmtb

## secondHomeAmtb if secondHome==2 or secondHome==3

SINGLE CHOICE W14

Please pick the approximate value of your second home:

1	0	£0-£49,999
2	0	£50,000-£99,999
3	0	£100,000-£149,999
4	0	£150,000-£199,999
5	0	£200,000-£249,999
6	0	£250,000-£299,999
7	0	£300,000-£399,999
8	0	£400,000-£499,999
9	0	£500,000-£599,999
10	0	£600,000-£699,999
11	0	£700,000-£799,999
12	0	£800,000-£899,999
13	0	£900,000-£999,999
14	0	£1 million or above
9999	0	Don't know / Prefer not to say

## rentPayment

rentPayment if homeOwn==3 or homeOwn==5

**OPEN TEXTBOX** 

W14

Please estimate the proportion (%) of your household income, after tax, spent on your rent per month:

## buyHomeFuture

buyHomeFuture if homeOwn==3 or homeOwn==5

SINGLE CHOICE

W14W23W25 W26

Do you expect to be able to purchase a home in the next 5 to 10 years?

1	0	I do not want to purchase a home
2	0	No, I will not be able to purchase a home
3	0	Yes, I will be able to buy with a mortgage
4	0	Yes, I will be able to buy a home outright
5	0	Other
9999	0	Don't know / Prefer not to say

## savings

savings	SINGLE CHOICE	W14W23W25W 26W27
Do you and/or your partner (if applicable) have any savings?		

9999 O Don't know / Prefer not to say

## savings Amtb

# secondHomeAmtb if savings==1 SINGLE CHOICE W14W23W25W 26W27 Please pick the approximate value of your household savings:

1 0 £0-£99 2 £100-£499 3 0 £500-£999 £1,000-£1,999 4 £2,000-£2,999 5 £3,000-£4,999 6 0 £5,000-£9,999 7 £10,000-£14,999 8 9 £15,000-£19,999 0 £20,000-£29,999 10 0 £30,000-£39,999 11 0 £40,000-£49,999 12

Don't know / Prefer not to say

debt

9999

0

debt SINGLE CHOICE W14

Do you and/or your partner (as applicable) have any debts, not including a mortgage or student loans?

- 1 o Yes
- 0 o No
- 9999 O Don't know / Prefer not to say

#### debtAmtb

#### debtAmtb if debt==1 SINGLE CHOICE W14

Please pick the approximate value of your household savings:

- 1 o £0-£99
- 2 o £100-£499
- 3 o £500-£999
- 4 o £1,000-£1,999
- 5 o £2,000-£2,999
- 6 o £3,000-£4,999
- 7 o £5,000-£9,999
- 8 o £10,000-£14,999
- 9 o £15,000-£19,999
- 10 o £20,000-£29,999
- 11 o £30,000-£39,999
- 12 o £40,000-£49,999
- 13 o £50,000-£74,999
- 14 o £75,000-£999,999
- 15 o £100,000-£149,999

- 16 o £150-000-£199,999
- 17 o £200,000 or above
- 9999 O Don't know / Prefer not to say

## studentloan

studentloan SINGLE CHOICE W14

Do you currently have a student loan?

- 1 o Yes
- 0 o No
- 9999 O Don't know / Prefer not to say

#### borrowEssentials

# **borrowEssentials**W14W23W25W SINGLE CHOICE 26W27

Have you needed to borrow money in the last year to pay for household bills, groceries, or other essential day-to-day items?

- 1 o Yes
- 0 o No
- 9999 O Don't know / Prefer not to say

## smallEmergency

# smallEmergency W14W2 MULTIPLE CHOICE 7

Suppose that you have an emergency expense that costs £300. Based on your current financial situation, how would you pay for this expense? \*Please select all that apply\*

- 1 O Use savings / current account
- 2 o Take out a loan
- 3 o Sell something
- 4 o Borrow from friends or family
- 5 O I could not come up with £300 right now
- 9999 o Don't know

# smallEmergency2

# smallEmergency2

MULTIPLE CHOICE W23W25W26

Suppose that you have an emergency expense that costs £300. Based on your current financial situation, how would you pay for this expense? \*Please select all that apply\*

1	0	Use savings / current account
6	0	Put it on a credit card and pay it off over time
2	0	Take out a loan
3	0	Sell something
4	0	Borrow from friends or family
5	0	I could not come up with £300 right now
9999	0	Don't know

# numChildren

numChildren	SINGLE CHOICE	W14	
How many children do you have (including adult children)?			

# youngestChild

youngestChild if numChildren = 1,2,3,4,5,6	OPEN TEXTBOX	W14
What is the age of your youngest child?		

# oldestChild

oldestChild if numChildren = 2,3,4,5,6	OPEN TEXTBOX W14
What is the age of your oldest child?	

# worryEconSecurity

# worryEconSecurity

SINGLE CHOICE W2

W14W23W24 W25W26W27

How worried are you about your and your family's economic security?

0	0	0 – Not worried at all
1	0	1
2	0	2
3	0	3
4	0	4
5	0	5
6	0	6
7	0	7
8	0	8
9	0	9
10	0	10 – Very worried
9999	0	Don't know

#### moreParl

moreParl MULTIPLE W14

From which of the following groups, if any, would you most like to see more MPs in Parliament be drawn? *Please select up to two*.

#### **ROWS**

	moreParl 1	People who come from the area they represent
--	------------	----------------------------------------------

moreParl\_2 Working-class people

moreParl\_3 Women

moreParl\_4 People with disabilities

moreParl\_5 Young people under 30

moreParl\_6 Ethnic minorities

moreParl\_7 Christians

moreParl\_8 Gay, lesbian, bisexual or, transgender people (LGBT)

moreParl\_9 Muslims

moreParl\_10 People with university degrees

moreParl\_111 None of these

#### COLUMNS

<sup>1</sup> o Yes

° o No

99 O Don't know

# propMP1

propMP1 PLACEMENT W14

Roughly what proportion of MPs in the Westminster Parliament do you think are the following?

**ROWS** 

propMPLocal From the area they represent

propMPWC Working-class

propMPFemale Female

propMPDisab Disabled

propMPYoung Under 30

**COLUMNS** 

o O- None of them

o 100- All of them

99 O Don't know

# propMP2

propMP2	PLACEMENT	W14
And roughly what proportion of Westm	ninster MPs do you think are the following?	

**ROWS** 

propMPRace Ethnic minority

propMPChrist Christian

propMPLGBT LGBT

propMPMuslim Muslim

propMPDegree University educated

COLUMNS

° o 0- None of them

 $_{0}^{10}$   $\circ$  100- All of them

99 O Don't know

# impSelfGrid

# impSelfGrid DYNAMIC GRID W14

How important are the following to your sense of who you are?

#### **ROWS**

impOcc Your occupation

impRace Your ethnic or racial background

impRelig Your religion

impLocal Your local area

impGender Your gender

impAge Your age and life stage

impEd Your level of education

impGay Your sexual orientation

#### COLUMNS

- <sup>1</sup> O Not at all important
- <sup>2</sup> O Not very important
- <sup>3</sup> O Important
- <sup>4</sup> Very important
- 99 O Don't know

# groupempathy

#### 766

gran	nem	pathy
ISIUU		pacity

#### DYNAMIC GRID

W14

We are interested in how you feel about people from other groups in our society. How well do the following phrases describe you?

#### **ROWS**

groupempathy1	I sometimes try to better understand people of other racial or ethnic groups by imagining how things look from their perspective.
groupempathy2	Before criticizing somebody from another racial or ethnic group, I try to imagine how I would feel if I were in their place.
groupempathy3	I often have tender, concerned feelings for people from another racial or ethnic group who are less fortunate than me.
groupempathy4	When I see someone being taken advantage of due to their race or ethnicity, I feel protective towards them.

#### **COLUMNS**

- <sup>1</sup> O Does not describe me well at all
- o Describes me slightly well
- <sup>3</sup> O Describes me moderately well
- O Describes me very well
- <sup>5</sup> Describes me extremely well

# basicEmpathy

basicEmpathy		
	DYNAMIC GRID	W14W20

How much do you agree or disagree with the following statement?

R	$\cap$	V	V	5

empathy1 I can usually figure out when my friends are scared

empathy2 I can usually realize quickly when a friend is angry

empathy3 I can usually figure out when people are cheerful

empathy4 I am not usually aware of my friends' feelings

empathy5 When someone is feeling 'down' I can usually understand how they

feel

empathy6 After being with a friend who is sad about something, I usually feel

sad

empathy7 My friends' unhappiness doesn't make me feel anything

empathy8 Other people's feelings don't bother me at all

empathy9 I don't become sad when I see other people crying

empathy10 My friends' emotions don't affect me much

#### **COLUMNS**

- o Strongly disagree
- <sup>2</sup> o Disagree
- ³ o Agree
- o Strongly agree
- 99 O Don't know

## childvalues

childvalues		
onnia varaco	MIIITIDIF	\\/1/1

Here is a list of qualities that children can be encouraged to learn at home. Which, if any, do you consider to be especially important? *Please choose up to five* 

#### ROWS

childvalues_1	Independence
childvalues_2	Hard work
childvalues_3	Feeling of responsibility
childvalues_4	Imagination
childvalues_5	Tolerance and respect for other people
childvalues_6	Thrift, saving money and things
childvalues_7	Determination, perseverance
childvalues_8	Relgious faith
childvalues 9	Unselfishness

#### **COLUMNS**

o Yes

childvalues\_10

Obedience

- <sup>0</sup> o No
- 99 O Don't know

#### zeroSum

zeroSum	DYNAMIC GRID	W14

How much do you agree or disagree with the following statement?

**ROWS** 

zeroSum7 The only way to make someone better off is to make someone else

worse off

zeroSum11 Everyone can be a winner at the same time

zeroSum 5 Life isn't about winners and losers, everyone can do well

zeroSum9 There are ways to make everyone better off without anyone losing

out

zeroSum1 One person's loss is another person's gain

zeroSum4 There's only so much to go around. Life is about how big a slice of

the pie you can get.

#### **COLUMNS**

- O Strongly disagree
- <sup>2</sup> o Disagree
- <sup>3</sup> O Neither agree nor disagree
- ⁴ o Agree
- 5 O Strongly agree
- 99 O Don't know

## forcedSubjClass

forcedSubjClass	SINGLE CHOICE	W14
If you had to choose, would you say your are		

- <sup>1</sup> o Middle class
- o Working class

#### KnowGridF2F

knowf2fGrid		
	DYNAMIC GRID	W11 W12W14W15W17W27
	DINAMIC UND	// TT // TC

Please tell me if you think that the following statements are true or false. If you don't know, just say so and skip to the next one.

#### **ROWS**

knowf2f1	Polling stations close at 10.00pm on election day.

knowf2f2 No-one may stand for parliament unless they pay a deposit.

knowf2f3 Only taxpayers are allowed to vote in a general election.

knowf2f4 The Liberal Democrats favour a system of proportional

representation for Westminster elections.

knowf2f5 MPs from different parties are on parliamentary committees.

knowf2f6 The number of members of parliament is about 100

#### **COLUMNS**

- o False
- <sup>1</sup> O True
- 99 O Don't know

handleCorona	SINGLE	
Transactor on a		W20W21W22W23

How well do you think the UK Government has handled the coronavirus outbreak in Britain?

- <sup>1</sup> O Very badly
- <sup>2</sup> O Fairly badly
- <sup>3</sup> O Neither well nor badly
- <sup>4</sup> O Fairly well
- <sup>5</sup> o Very well
- 99 O Don't Know

#### handleCoronaLab

**SINGLE** 

W20W21W22W23

How well do you think a Labour Government would have handled the coronavirus outbreak in Britain?

- <sup>1</sup> O Very badly
- <sup>2</sup> O Fairly badly
- <sup>3</sup> O Neither well nor badly
- <sup>⁴</sup> o Fairly well
- <sup>⁵</sup> o Very well
- 99 O Don't Know

coronaMeasures

**MULTIPLE** 

W20W21

Which of these measures, if any, do you think Britain should currently be taking to tackle coronavirus? \*Please tick all that apply\*

#### ORDER = RANDOMIZE

coronaMeasures_1	Encouraging people to wash their hands more often
coronaMeasures_2	Recommending people keep more than two metres away from other people
coronaMeasures_3	Only allowing essential shops (e.g. supermarkets, pharmacies, post offices etc) to stay open
coronaMeasures_4	Banning people from leaving their homes except for essential work, grocery shopping and accessing medical care
coronaMeasures_5	Banning gatherings of more than two people
coronaMeasures_none	None of these
0 0	Yes
<sup>1</sup> O	No
99 99 O	Don't Know

coronaMeasures2

MULTIPLE

W20W21W22

And which of these measures, if any, do you think Britain should currently be taking to tackle coronavirus? \*Please tick all that apply\*

# ORDER = RANDOMIZE coronaMeasures2\_1 Imprisoning people who do not follow the coronavirus rules coronaMeasures2\_2 Fining people who do not follow the coronavirus rules coronaMeasures2\_3 Closing schools coronaMeasures2\_4 Requiring people to wear masks in public coronaMeasures2\_5 Asking people to download an app to track who they have been in contact with coronaMeasures2\_none None of these

Yes

No

Don't Know

# coronaMeasures3 MULTIPLE W22

And which of these measures, if any, do you think Britain should currently be taking to tackle coronavirus? \*Please tick all that apply\*

#### ORDER = RANDOMIZE

coronaMeasures3_1	Requiring proof of vaccination ('vaccine passports') to attend pubs, restaurants and entertainment venues
coronaMeasures3_2	Requiring frontline NHS staff to get vaccinated
coronaMeasures3_3	Requiring children to wear masks in schools
corona Measures 3_4	Encouraging people to work from home where possible
coronaMeasures3_5	Banning non-essential international travel
coronaMeasures3_none	None of these
0 0	Yes
<sup>1</sup> O	No
99 99 O	Don't Know

## govtHandlingGrid

DYNAMIC GRID Roworder = randomize

W20W21W22

How well do you think the UK government has handled:

govt Handle lock down

W20W21W22

The coronavirus lockdown

govtHandlePPE W20W21W22

The provision of Personal Protective Equipment (PPE) for health

workers

govtHandleTesting

W20W21W22

The testing of the population for coronavirus

govtHandleTrace W21W22

Tracing the contacts of people testing positive for coronavirus

govtHandleVaccine W21W22

The roll out of the coronavirus vaccines

- <sup>1</sup> O Very badly
- <sup>2</sup> O Fairly badly
- <sup>3</sup> O Neither well nor badly
- <sup>⁴</sup> o Fairly well
- <sup>5</sup> o Very well
- 99 O Don't Know

776

#### ukCOVIDPerform

SINGLE

W21

How well has the UK performed overall in dealing with the coronavirus crisis?

- O Very badly
- <sup>2</sup> O Quite badly
- <sup>3</sup> O Neither well nor badly
- <sup>⁴</sup> Quite well
- <sup>5</sup> Very well
- 99 O Don't Know

#### greenBMarkDV

GRID

Roworder = randomize

W21

To what extent are the following the result of decisions taken by the UK government?

#### **ROWS**

deathTollGovFaultDV The coronavirus lockdown

vaccineGovFaultDV The provision of Personal Protective Equipment (PPE) for health

workers

covidalIDV The testing of the population for coronavirus

- Not at all due to government decisions
- <sup>10</sup> Entirely due to government decisions
- Neither well nor badly
- 99 O Don't Know

## brexitExpVaccine if brexitExp ==1

#### SINGLE Roworder = randomize

W21

- O Mainly bad
- <sup>2</sup> o Slightly more bad than good
- <sup>3</sup> O Equally good and bad
- <sup>4</sup> o Slightly more good than bad
- o Mainly good
- 99 O Don't Know

brexitExpTrade if brexitExp
==2

SINGLE Roworder = randomize

W21

It is now more than a year since the UK left the European Union. Some people have argued that being outside of the EU has harmed the British economy. In January 2021, exports of goods to the EU fell by £5.6 billion (40.7%). <br/>
>Regardless of how you voted in the 2016 referendum, do you think Brexit has been good or bad for Britain?

- O Mainly bad
- O Slightly more bad than good
- 3 O Equally good and bad
- <sup>4</sup> o Slightly more good than bad
- O Mainly good
- 99 O Don't Know

#### handleCoronavirusRetro

SINGLE

W21

W21

Thinking back to \*this time last year\*, how well do you think the UK Government had handled the coronavirus outbreak in Britain?

- 5 o Very well
- <sup>4</sup> O Fairly well
- <sup>3</sup> O Neither well nor badly
- <sup>2</sup> O Fairly badly
- <sup>1</sup> O Very badly
- 99 O Don't Know

strainHandle SINGLE

Some scientists think that alternative strains of the coronavirus may be partially resistant to the vaccine, and additional measures may be required to control the virus. How well do you think the UK government would handle new strains of coronavirus?

- 5 o Very well
- <sup>4</sup> Fairly well
- <sup>3</sup> O Neither well nor badly
- <sup>2</sup> O Fairly badly
- <sup>1</sup> O Very badly
- 99 O Don't Know

## handle Coronavirus Retro

SINGLE

W21

Thinking back to \*this time last year\*, how well do you think the UK Government had handled the coronavirus outbreak in Britain?

- 0 O Not at all due to government decisions
- Entirely due to government decisions
- Neither well nor badly
- o Don't Know

# scotGovtHandle if country==2

DYNAMIC GRID Roworder = randomize

W20W21W22

How well do you think the \*\*Scottish government\*\* has handled:

D	$\cap$	W	10
П	U	V١	13

scotgovtHandlelockdown

W20W21W22

The coronavirus lockdown

scotgovt Handle PPE

W20W21W22

The provision of Personal Protective Equipment (PPE) for health

workers

scotgovtHandleTesting

W20W21W22

The testing of the population for coronavirus

scotgovtHandleTrace W21W22

Tracing the contacts of people testing positive for coronavirus

scotgovtHandleVaccine

W21W22

The roll out of the coronavirus vaccines

- <sup>1</sup> O Very badly
- <sup>2</sup> O Fairly badly
- <sup>3</sup> O Neither well nor badly
- <sup>4</sup> Fairly well
- <sup>5</sup> Very well
- 99 O Don't Know

59

# welshGovtHandle if country==3

DYNAMIC GRID Roworder = randomize

W20W21

How well do you think the \*\*Welsh government\*\* has handled:

Π.	$\sim$	A A	ıc
ĸ	U	V١	15

welshgovtHandlelockdown

W20W21

The coronavirus lockdown

welshgovtHandlePPE W20W21

The provision of Personal Protective Equipment (PPE) for health

workers

welshgovtHandleTesting

W20W21

The testing of the population for coronavirus

welshgovtHandleTrace W21

Tracing the contacts of people testing positive for coronavirus

welshgovtHandleVaccine W21

The roll out of the coronavirus vaccines

- <sup>1</sup> O Very badly
- <sup>2</sup> O Fairly badly
- <sup>3</sup> O Neither well nor badly
- <sup>⁴</sup> o Fairly well
- <sup>5</sup> o Very well
- 99 O Don't Know

worriedCoronaGrid

**GRID** 

W20

How worried are you about....

#### **ROWS**

worryCoronaHealth You, or someone you are close to, catching coronavirus

worryCoronaEcon The impact of coronavirus on the economy

worryCoronaPub The impact of coronavirus on your way of life

- o 0: Not at all worried
- 0 1
- <sup>2</sup> 0 2
- <sup>3</sup> 0 3
- 4 0 4
- 5 0 5
- <sup>6</sup> 0 6
- <sup>7</sup> o 7
- 8 0 8
- 9 0 9
- <sup>10</sup> O 10: Extremely worried
- 99 O Don't Know

cvEcon GRID W20W21W22W23

Some people think that the government should do everything it can to \*\*reduce the number of coronavirus infections\*\*, even if it greatly damages the economy. Others think that the government should try to \*\*save the economy\*\*, even if it increases the number of coronavirus infections. Where would you place yourself and the parties on this scale?

ROWS	0.15	V 16	
cvEcor	15611	Yourself	
cvEcor	nCon	Conservatives	
cvEcor	nLab	Labour	
cvEcor	nLD	Liberal Democrats (not W23)	
cvEcor	nSNP if country==2	SNP	
cvEcor	nPC if country==3	Plaid Cymru (not W23)	
cvEcor	nGreen	Greens (not W23)	
cvEcor	nBrexit	Reform UK W21W22	
0 0	0: Reduce infections even	if it damages the economy	
<sup>1</sup> 0	1		
<sup>2</sup> O	2		
<sup>3</sup> O	3		
4 0	4		
<sup>5</sup> O	5		
6 O	6		
<sup>7</sup> O	7		
8 O	8		
9 0	0		

o 10: Save the economy even if it increases infections

Don't Know

cvFreedom	GRID	\\/20
	שואט	VVZU

Some people think that the government should do everything it can to reduce the number of coronavirus infections, even if it means placing \*\*restrictions on personal freedom\*\*. Others think that \*\*personal freedom should be protected\*\*, even if it increases the number of coronavirus infections. Where would you place yourself on this scale?

#### **ROWS**

cvFreedomyourself Yourself

O O: Restrict personal freedom to reduce infections

1 O 1

2 O 2

3 O 3

4 O 4

5 O 5

6 O 6

7 O 7

8 O 8

9 O 9

10 Protect personal freedom even if it increases infections

# runningTheCountry

W20

It is every citizen's duty to follow the coronavirus rules

$D \cap M$	ODDED	_ D A A		1175
KU VV	ORDER	= KAN	אוטטוע	HZE

dutyCorona

It is every citizen's duty to follow the coronavirus rules

**DYNGRID** 

- o Strongly disagree
- o Disagree
- <sup>3</sup> O Neither agree nor disagree
- <sup>4</sup> O Agree
- o Strongly agree

  o Stron
- 99 O Don't Know

moreChildcare

MULTIPLE

W21

Have you provided additional childcare because of school or nursery closures due to the coronavirus pandemic?

- 1 Yes, a lot more
- 2 Yes, a bit more
- 3 No more than usual

9999 Don't know

# dependentsCoronavirus if not [None of the above] in dependents

SINGLE W20

Are you spending more time caring for them since the coronavirus outbreak started?

<sup>1</sup> o Yes

9999 o Don't know

# workHomeCoronaSelf if workingStatus in [1,2,3,9]

SINGLE

W20

Have you started working from home as a result of the coronavirus outbreak?

0 O No

<sup>1</sup> o Yes

o I already regularly worked at home

9999 o Don't know

# workHomeCoronaPartner if workingStatusPartner in [1,2,3,9]

SINGLE W20

Have they started working from home as a result of the coronavirus outbreak?

- 0 No
- <sup>1</sup> o Yes
- <sup>3</sup> O They already regularly worked at home
- 9999 o Don't know

#### hhIncomeCorona

SINGLE

W20

Has your household monthly income changed since the coronavirus outbreak?

- o It is less than half of what it was
- o It has decreased by between a quarter and a half
- o It has decreased by less than a quarter
- 4 O It hasn't changed
- <sup>5</sup> o It has increase
- 9999 o Don't know

covidLifeQual SINGLE W21

Overall, would you say that your quality of life during the coronavirus crisis in 2020 was higher or lower than normal?

- o Higher than normal times
- <sup>2</sup> O About the same
- o Lower than normal times
- 9999 O Don't know/prefer not to say

stoppedWork

**MULTIPLE** 

W20

Has your household monthly income changed since the coronavirus outbreak?

stoppedWork\_1 You personally

stoppedWork\_2 Someone in your household

stoppedWork\_1 Neither of these

11

o Yes

1 O No

9999 o Don't know

# stoppedWorkPaySelf if 1 in stoppedWork

MULTIPLE W20

Did you continue receiving some pay for that job while you stopped working?

1	0	Received	full	pay
---	---	----------	------	-----

o Received some pay

o Did not receive any pay

9999 o Don't know

# stoppedWorkPayHH if 2 in stoppedWork

MULTIPLE

W20

You said that other members of your household were told to stop working. Did they continue receiving some pay for their job while they stopped working? \*Tick all that apply\*

stoppedWorkPayHH _1	Received full pay
stoppedWorkPayHH _2	Received some pay
stoppedWorkPayHH _3	Did not receive any pay

# income Guarantee Personal

**GRID-check** 

W20

Have you personally or has someone else in your household received any of the following forms of government financial support \*as a result of the coronavirus outbreak\*?

#### **ROWS**

incomeGuaranteePersona	l_1	Coronavirus Job	Retention	Scheme	(for fu	urloughed	employe	es)

incomeGuaranteePersonal\_2 Coronavirus Self Employment Income Support Scheme

incomeGuaranteePersonal\_3 Universal credit

incomeGuaranteePersonal\_4 Other state benefits

incomeGuaranteePersonal\_111 No, none of these

° o No

<sup>1</sup> o Yes

99 O Don't Know

#### incomeGuaranteeHH

GRID-check

W20

Have you personally or has someone else in your household received any of the following forms of government financial support \*as a result of the coronavirus outbreak\*?

#### **ROWS**

incomeGuaranteeHH\_1 Coronavirus Job Retention Scheme (for furloughed employees)

incomeGuaranteeHH \_2 Coronavirus Self Employment Income Support Scheme

incomeGuaranteeHH \_3 Universal credit

incomeGuaranteeHH \_4 Other state benefits

incomeGuaranteeHH \_111 No, none of these

° 0 No

<sup>1</sup> o Yes

99 O Don't Know

### CVsuspect MULTIPLE W20W21W22W23

Regardless of whether they have been tested, do you think that any of the following have probably had coronavirus? \*Tick all that apply\*

### **ROWS**

CVsuspect _1 You	Į.
------------------	----

CVsuspect \_2 Close family members (parent, grandparent, brother, sister, child,

or partner)

CVsuspect \_3 Anyone else you are very close to

° o No

<sup>1</sup> o Yes

99 O Don't Know

# cvSeveritySelf if 1 in CVsuspect

SINGLE

W20W21W22W23

How badly were you affected?

- <sup>1</sup> O Could still do all daily activities
- $^{2}$  O Had to stop some daily activities
- <sup>3</sup> O Most daily activities were not possible
- <sup>4</sup> O Required hospitalisatio
- <sup>5</sup> O Required ventilation
- 99 O Don't Know

# cvSeverityFamily if CVsuspect.has\_any([2])

SINGLE W20W21

You said that a close family member probably had coronavirus. How badly were they affected? \*If more than one person falls into the categories, pick the option that applies to the most seriously affected person\*

- <sup>1</sup> O Could still do all daily activities
- O Had to stop some daily activities
- <sup>3</sup> O Most daily activities were not possible
- <sup>4</sup> O Required hospitalisatio
- <sup>5</sup> O Required ventilation
- <sup>6</sup> O They passed away
- 99 O Don't Know

# cvSeverityClose if CVsuspect.has\_any([3])

SINGLE W20W21

You said that someone else close to you probably had coronavirus. How badly were they affected? \*If more than one person falls into the categories, pick the option that applies to the most seriously affected person\*

#### **ROWS**

- O Could still do all daily activities
- O Had to stop some daily activities
- <sup>3</sup> O Most daily activities were not possible
- <sup>4</sup> O Required hospitalisatio
- 5 O Required ventilation
- 6 O They passed away
- 99 O Don't Know

# coronaDied if cvSeverityFamily!=6 and cvSeverityClose!=6

SINGLE

W20W21

Has someone you personally know died as a result of coronavirus?

- 0 No
- <sup>1</sup> o Yes
- 99 O Don't Know

### coronaDied2 SINGLE W22W23 Has someone you personally know died as a result of coronavirus? ROWS

- ° o No
- <sup>1</sup> o Yes
- 99 O Don't Know

vaccinated SINGLE W21

Have you received at least one dose of a coronavirus vaccine or booked a vaccination appointment?

- 0 0 No
- Yes, received a dose
- Yes, booked an appointment
- 99 99 O Don't Know

vaccinated2	SINGLE	W22
Have you received any coronavirus vaccine?		

### **ROWS**

- <sup>1</sup> O Yes, one dose
- <sup>2</sup> o Yes, two doses
- <sup>3</sup> O Yes, three doses (a booster)
- <sup>4</sup> o I haven't received any coronavirus vaccine dose
- 99 O Don't Know

vaccinated3	SINGLE	W23
Have you received any coronavirus vaccine?		

- <sup>1</sup> o Yes, one dose
- <sup>2</sup> O Yes, two doses
- <sup>3</sup> O Yes, three or more doses (a booster/additional dose)
- <sup>4</sup> o I haven't received any coronavirus vaccine dose
- 99 O Don't Know

### vaccineHesitant if vaccinated==3

SINGLE

W21

Would you take a coronavirus vaccine if it is offered to you?

### **ROWS**

- o No
- <sup>1</sup> o Yes
- 99 O Don't Know

# hesitantReason if vaccineHesitant==2

MULTIPLE

W21W22

Which, if any, of the following reasons explain why you wouldn't take a vaccine for COVID-19 if it was offered to you? \*tick all that apply\*

- Official advice (from the government or my doctor) says it may not be safe for me to take it
- <sup>2</sup> o I do not think it is safe
- <sup>3</sup> O I do not think it will work
- 4 O I am against vaccines in general
- 5 O I don't think I need it
- 6 O Other
- o None of these
- 99 O Don't Know

### highRiskMedical

MULTIPLE

W20W21

As far as you know, do any of the following conditions apply to you, close family members (parent, grandparent, brother, sister, child, or partner) or someone else you are very close to? <<br/>><br/>>> Moderate to severe asthma<<br/>>> Chronic lung disease<<br/>>> Serious heart condition<<br/>br/>> Any condition which weakens your immune system<br/>>> Receiving treatment which weakens your immune system<<br/>br/>> Diabetes<br/>> Renal failure<<br/>br/>> Liver disease<<br/>> Any other serious condition which is not well controlled<<br/>>>

#### **ROWS**

highRiskMedical \_1 You

highRiskMedical \_2 Close family member(s)

highRiskMedical\_3 Someone else you are very close to

highRiskMedical \_111 None of these

° o No

<sup>1</sup> o Yes

99 O Don't Know/Prefer not to say

### highRiskLetter

MULTIPLE

W20

And have you, close family members (parent, grandparent, brother, sister, child, or partner) or anyone else you are very close to received a letter from the NHS telling them they were \*\*at high risk from coronavirus\*\*?

### ROWS

highRiskLetter \_1 You

highRiskLetter \_2 Close family member(s)

highRiskLetter \_3 Someone else you are very close to

highRiskLetter \_111 None of these

° o No

<sup>1</sup> o Yes

99 O Don't Know/Prefer not to say

### govtCorpSupport

W20

Some people feel the government should provide all the financial support large companies need to survive the coronavirus crisis. Other people feel the government should let large companies deal with the crisis on their own. Where would you place yourself on this scale?

- O Government should leave large companies to deal with the crisis on their own
- <sup>2</sup> O
- <sup>2</sup> 0
- <sup>3</sup> O
- 4 0
- <sup>5</sup> O
- 6 O
- 7
- 8
- 9 0
- o Government should provide all the financial support large companies need to survive the crisis
- 99 O Don't Know

### lockdownApproval

W20

In March, the government ordered a "lockdown" requiring people to stay at home most of the time to help reduce the spread of the coronavirus. A lockdown like this substantially reduces economic activity. How strongly do you support or oppose a lockdown being in place at this time?

0	0	Strongly oppose lockdown
2	0	
2	0	
3	0	
4	0	
5	0	
6	0	
7	0	
8	0	
9	0	
10	0	Strongly support lockdown
99 99	0	Don't Know

# benchmarkCorona if getsBrandenburg==1

PLACEMENT

W20W21W22

How do you rate each of these countries' responses to the coronavirus outbreak?

order=randomize dk=1

benchCoronaUK UK

benchCoronaSweden Sweden

benchCoronaKorea South Korea

benchCoronaGermany Germany

benchCoronaChina China

benchCoronaltaly Italy

benchCoronaUSA USA

0 Very bad

100 Very good

9999 o Don't know

# benchmarkCoronaExp if benchmarkExp==1

PLACEMENT W21

According to World Health organisation data, COVID-19 has caused 127,500 deaths in the UK. How well do you think the UK has handled the coronavirus outbreak?

benchCor	onaExpUK1	UK
0	0	Very poorly
100	0	Very well
9999	0	Don't know

# benchmarkCoronaExp2 if benchmarkExp==2

PLACEMENT

W21

According to World Health organisation data, COVID-19 has caused 127,500 deaths in the UK, and 572,000 deaths in the USA. How well do you think the UK and USA have handled the coronavirus outbreak?

9999 0	Don't know	
100 0	Very well	
0 0	Very poorly	
benchCoronaExpUS	SA2 USA	
benchCoronaExpUK	C2 UK	

# benchmarkCoronaExp3 if benchmarkExp==3

PLACEMENT

W21

According to World Health Organisation data, COVID-19 has caused 1,900 deaths per million people in the UK. How well do you think the UK has handled the coronavirus outbreak?

benchCor	ronaExpUK3	UK
0	0	Very poorly
100	0	Very well
9999	0	Don't know

# benchmarkCoronaExp4 if benchmarkExp==4

PLACEMENT

W21

According to World Health Organisation data, COVID-19 has caused 1,900 deaths per million people in the UK and 1,700 deaths per million people in the USA. How well do you think the UK and USA have handled the coronavirus outbreak?

benchCord	naExpUK4	UK
benchCord	naExpUSA4	USA
0	0	Very poorly
100	0	Very well
9999	0	Don't know

# benchmarkVaccineExp1 if benchmarkExp==5

PLACEMENT

W21

According to official data, 51% of the UK population have received at least one dose of a COVID-19 vaccine. How well do you think the UK has handled the rollout of coronavirus vaccines?

benchVac	ccineExpUK1	UK
0	0	Very poorly
100	0	Very well
9999	0	Don't know

# benchmarkVaccineExp2 if benchmarkExp==6

PLACEMENT

W21

According to official data, 51% of the UK population have received at least one dose of a COVID-19 vaccine, whilst 44% of the US population have received at least one dose of a COVID-19 vaccine. How well do you think the UK and USA have handled the rollout of coronavirus vaccines?

benchVaccineExpUK2		UK
benchVac	cineExpUSA2	USA
0	0	Very poorly
100	0	Very well
9999	0	Don't know

# benchmarkVaccineExp3 if benchmarkExp==7

PLACEMENT

W21

According to official data, 23% of the UK population have been fully vaccinated against COVID-19. How well do you think the UK has handled the rollout of coronavirus vaccines?

benchVa	ccineExpUK3	UK
0	0	Very poorly
100	0	Very well
9999	0	Don't know

# benchmarkVaccineExp4 if benchmarkExp==8

PLACEMENT

W21

According to official data, 23% of the UK population have been fully vaccinated against COVID-19, whilst 32% of the US population have been fully vaccinated against COVID-19. How well do you think the UK and USA have handled the rollout of coronavirus vaccines?

benchVaccineExpUK4		UK
benchVac	cineExpUSA4	USA
0	0	Very poorly
100	0	Very well
9999	0	Don't know

shortages MULTIPLE W22W23W25

In the past two weeks, which of these things, if any, have you not been able to buy because they were not available? \*Please tick all that apply\*

### ORDER = RANDOMIZE

shortages_1	Essential food items that you need on a regular basis		
shortages_2	Other food items		
shortages_3	Medicine		
shortages_4	Fuel		
shortages_5 Other			
shortages_none	Everything I need has been available		
0 0	Yes		
<sup>1</sup> O	No		
99 99 O	Don't Know		

handleUkraine SINGLE W23W25W26

How well do you think the \*\*UK Government\*\* has handled Britain's response to the Russian invasion of Ukraine?

	1	0	Verv	badly
--	---	---	------	-------

- <sup>2</sup> O Fairly badly
- <sup>3</sup> O Neither well nor badly
- <sup>⁴</sup> o Fairly well
- <sup>5</sup> o Very well
- 99 O Don't Know

### handleUkraineLab

SINGLE

W23W25

How well do you think a \*\*Labour Government\*\* would have handled Britain's response to the Russian invasion of Ukraine?

- <sup>1</sup> O Very badly
- <sup>2</sup> O Fairly badly
- <sup>3</sup> O Neither well nor badly
- <sup>4</sup> O Fairly well
- <sup>⁵</sup> o Very well
- 99 O Don't Know

### globalGoodOverall

SINGLE

W20W21

Do you think globalisation is a good or a bad thing?

- <sup>1</sup> O Mainly bad
- <sup>2</sup> o Slightly more bad than good
- <sup>3</sup> O Equally good and bad
- <sup>4</sup> o Slightly more good than bad
- <sup>⁵</sup> o Mainly good
- 99 O Don't Know

### globalGrid if getsNewPlayground==1

DYNGRID

W20W21

On balance, do you think the growth in the following things over the last few decades has been mainly good or bad?

Roworder randomize

**ROWS** 

globalTrade International trade

globalBanks International banking and finance

globalMigration International migration

globalTourism Global tourism

globalPlanes International air travel

globalFilms Access to films, TV, music and sport from other countries

globalBrands Multinational brands on high streets across the world (e.g. McDonalds, IKEA)

globalTalk Fast and cheap communication with people overseas

globalOrgs The influence of international organisations (e.g. the United Nations)

#### **COLUMNS**

- O Mainly bad
- Slightly more bad than good
- Equally good and bad
- Slightly more good than bad
- o Mainly good
- 9999 O Don't Know

policySupport

DYNAMIC GRID W17W19W27W28

How much would you support or oppose the following policies?

\*Note: W28 questions were ran with reverse coding, and then recoded to the below coding for consistency.

abolishPrivSchool Getting rid of private education W17W27

fourDayWeek Introducing a four day working W17

week

votesAt16 Lowering the voting age to 16 for W19W28

all UK elections

banSmoke Banning smoking for people born W27

after 2009

rwandaFlights Sending some asylum seekers to W27

Rwanda

govtEnergy Creating a government-owned W27

renewable energy company

newTown Building new towns to provide W27

more houses

militaryService Require all 18 year olds to serve in W28

the military or in their local community for a period of one

year

breakfastClub Introduce free breakfast clubs for W28

all primary school children in

England

inheritanceTax Abolish inheritance tax W28

**COLUMNS** 

- <sup>1</sup> o Strongly oppose
- o Oppose
- <sup>3</sup> o Neither support nor oppose
- 4 o Support
- <sup>⁵</sup> o Strongly support
- 99 O Don't know

### effectsEURetro

**DYNAMIC GRID** 

W27

Do you think the following are higher, lower or about the same because the UK left the European Union?

roworder

randomize

**ROWS** 

effectsEUUnemploymentRe Unemployment

effectsEUTradeRetro

International trade

effectsEUImmigrationRetro Immigration to the UK

euLeaveVoiceRetro

Britain's influence in the world

#### **COLUMNS**

- 0 Much lower
- Lower
- o About the same
- o Higher
- Much higher
- Don't know

815

effectsEU2Retro

**DYNAMIC GRID** W27

Do you think the following have got better, worse or stayed about the same because the UK left the European Union?

roworder randomize

**ROWS** 

effectsEUWorkersRetro Working conditions for British

workers

effectsEUEconRetro The general economic situation in

the UK

effectsEUFinanceRetro My personal financial situation

effectsNHSRetro The NHS

country == 2

effectsEUEconScotRetro if The general economic situation in

Scotland

country == 3

effectsEUEconWalesRetro if The general economic situation in Wales

**COLUMNS** 

Much worse

Worse

o About the same

Better

Much better

Don't know

### effectsEU2Retro

**GRID** W27

Do you think the following have got better, worse or stayed about the same because the UK left the European Union?

roworder randomize

**ROWS** 

effectsEUWorkersRetro Working conditions for British

workers

effectsEUEconRetro The general economic situation in

the UK

effectsEUFinanceRetro My personal financial situation

effectsNHSRetro The NHS

country == 2

effectsEUEconScotRetro if The general economic situation in

Scotland

country == 3

effectsEUEconWalesRetro if The general economic situation in

Wales

#### **COLUMNS**

Much worse

o Worse

o About the same

o Better

Much better

Don't know

817

achieveReduceNHS

SINGLE

CHOICE

W27W28W29

Would any of the following political parties be successful - if they were in government - in reducing NHS waiting lists?

achieveReduceNHSCon Conservative

achieveReduceNHSLab Labour

achieveReduceNHSLD Liberal Democrat

achieveReduceNHSSNP Scottish National Party (SNP) if country==2

achieveReduceNHSPC Plaid Cymru if country==3

achieveReduceNHSGrn Green Party

achieveReduceNHSBrexit Reform UK

achieveReduceNHSNone None of these

### **RESPONSES**

° ○ No

<sup>1</sup> O Yes

99 O Don't know

achieveReduceInflation

SINGLE

CHOICE

W27W28W29

Would any of the following political parties be successful - if they were in government - in reducing inflation?

achieveReduceInflationCon Conservative

achieveReduceInflationLab Labour

achieveReduceInflationLD Liberal Democrat

achieveReduceInflationSNP Scottish National Party (SNP) if country==2

achieveReduceInflationPC Plaid Cymru if country==3

achieveReduceInflationGrn Green Party

achieveReduceInflationBrexit Reform UK

achieveReduceInflationNone None of these

- <sup>1</sup> O Yes
- 99 O Don't know

achieveReduceCarbon

SINGLE

CHOICE

W27W28W29

Would any of the following political parties be successful - if they were in government - in reducing carbon emissions?

achieveReduceCarbonCon Conservative

achieveReduceCarbonLab Labour

achieveReduceCarbonLD Liberal Democrat

achieveReduceCarbonSNP Scottish National Party (SNP) if country==2

achieveReduceCarbonPC Plaid Cymru if country==3

achieveReduceCarbonGrn Green Party

achieveReduceCarbonBrexit Reform UK

achieveReduceCarbonNone None of these

- o Yes
- 99 O Don't know

### achieveReducePoverty

SINGLE

CHOICE

W27W28W29

Would any of the following political parties be successful - if they were in government - in reducing poverty?

achieveReducePovertyCon Conservative

achieveReducePovertyLab Labour

achieveReducePovertyLD Liberal Democrat

achieveReducePovertySNP Scottish National Party (SNP) if country==2

achieveReducePovertyPC Plaid Cymru if country==3

achieveReducePovertyGrn Green Party

achieveReducePovertyBrexit Reform UK

achieveReducePovertyNone None of these

- <sup>1</sup> O Yes
- 99 O Don't know

achieveIncreaseGrowth

SINGLE

CHOICE

W27W28W29

Would any of the following political parties be successful - if they were in government - in increasing Britain's economic growth?

achieveIncreaseGrowthCon Conservative

achieveIncreaseGrowthLab Labour

achieveIncreaseGrowthLD Liberal Democrat

achieveIncreaseGrowthSNP Scottish National Party (SNP) if country==2

achieveIncreaseGrowthPC Plaid Cymru if country==3

achieveIncreaseGrowthGrn Green Party

achieveIncreaseGrowthBrexit Reform UK

achieveIncreaseGrowthNone None of these

#### **RESPONSES**

o No

<sup>1</sup> O Yes

99 O Don't know

### referendumLikely

SINGLE

CHOICE

W27W28

How likely or unlikely is it that there will be another Scottish independence referendum within the next 10 years?

### **RESPONSES**

- <sup>1</sup> O Very unlikely
- <sup>2</sup> O Fairly unlikely
- <sup>3</sup> O Neither likely nor unlikely
- <sup>⁴</sup> Fairly likely
- o Very likely

  o
- 99 O Don't know

823

**DYNAMIC GRID** W28 How much do you agree or disagree with the following statements? roworder randomize **ROWS** tripleLock Pensions should increase even if average wages and prices aren't going up privVAT Private school fees should remain tax free **COLUMNS**  Strongly disagree o Disagree Neither agree nor disagree o Agree

morelssues

o Strongly agree

Don't know

### outOfIdeas if getsTT==1

GRID W29

Regardless of whether you agree or disagree with them, how much would you say that each of these parties are full of ideas or out of ideas?

con\_ideas Conservative

lab\_ideas Labour

Id\_ideas Liberal Democrat

snp\_ideas Scottish National Party (SNP) if country==2

pc\_ideas Plaid Cymru if country==3

grn\_ideas Green Party

brexit\_ideas Reform UK

- ° o 0 Out of Ideas
- ¹ 0 1
- <sup>2</sup> 0 2
- <sup>3</sup> 0 3
- <sup>4</sup> o 4
- <sup>5</sup> o 5
- <sup>6</sup> 0 6
- <sup>7</sup> o 7
- <sup>8</sup> 0 8
- <sup>9</sup> o 9
- <sup>10</sup> O 10 Full of ideas
- 99 O Don't know

# disapprovalVote if getsTT==1

SINGLE CHOICE W29

Imagine that you had a vote against – instead of for – a party at the General Election on July 4th. Which of the following parties would you have voted against in your constituency?

- <sup>1</sup> O Conservative
- <sup>2</sup> O Labour
- <sup>3</sup> O Liberal Democrat
- O Scottish National Party (SNP) if country==2
- <sup>5</sup> O Plaid Cymru if country==3
- <sup>12</sup> O Reform UK
- <sup>7</sup> O Green Party
- 9 Other
- 99 O Don't Know

trustParty if getsTT==1

GRID W29

Do you think politicians from these parties are trustworthy or not?

conTrust Conservative

labTrust Labour

ldTrust Liberal Democrat

snpTrust Scottish National Party (SNP) if country==2

pcTrust Plaid Cymru if country==3

grnTrust Green Party

brexitTrust Reform UK

#### **RESPONSES**

- o 0 − Almost none are trustworthy
- ¹ 0 1
- <sup>2</sup> 0 2
- <sup>3</sup> 0 3
- <sup>4</sup> o 4
- <sup>5</sup> o 5
- <sup>6</sup> 0 6
- <sup>7</sup> o 7
- <sup>8</sup> 0 8
- <sup>9</sup> o 9
- <sup>10</sup> o 10 Almost all are trustworthy
- 99 O Don't know

# competentParty if getsTT==1

GRID W29

Do you think politicians from these parties are competent or not?

conCompetent Conservative

labCompetent Labour

IdCompetent Liberal Democrat

snpCompetent Scottish National Party (SNP) if country==2

pcCompetent Plaid Cymru if country==3

grnCompetent Green Party

brexitCompetent Reform UK

#### **RESPONSES**

- $^{0}$  O Almost none are competent
- ¹ 0 1
- <sup>2</sup> 0 2
- <sup>3</sup> 0 3
- <sup>4</sup> o 4
- <sup>5</sup> 0 5
- <sup>6</sup> 0 6
- <sup>7</sup> o 7
- <sup>8</sup> 0 8
- <sup>9</sup> o 9
- <sup>10</sup> o 10 Almost all are competent
- 99 O Don't know

#### disabilityCensus

SINGLE

CHOICE

W26 W29

Do you have any physical or mental health conditions or illnesses lasting or expected to last 12 months or more?

#### **RESPONSES**

- ¹ o Yes
- <sup>2</sup> O No
- <sup>98</sup> o Prefer not to say

disabilityCensusImpact if
disabilityCensus == 1

SINGLE

CHOICE

W26 W29

Do any of your conditions or illnesses reduce your ability to carry out day-to-day activities?

#### **RESPONSES**

- <sup>1</sup> O Yes, a lot
- <sup>2</sup> O Yes, a little
- <sup>3</sup> O Not at all
- <sup>98</sup> O Prefer not to say

disabilityChild if dependents in [1, 2]

SINGLE

CHOICE

W26 W29

Do any of your children have any physical or mental health conditions or illnesses lasting or expected to last 12 months or more?

#### **RESPONSES**

- ¹ o Yes
- <sup>2</sup> O No
- <sup>98</sup> o Prefer not to say

careAdult if dependents in [1, 2]

MULTIPLE

CHOICE W26 W29

Which of these categories apply to the adults for whom you have day-to-day caring responsibilities?

#### **RESPONSES**

- <sup>1</sup> O Sick
- <sup>2</sup> o Elderly
- <sup>3</sup> O Disabled
- <sup>98</sup> o Prefer not to say

W28

Did you see or hear all or part of any of the following nationally televised debates?

#### **ROWS**

debateOneWatch Between Rishi Sunak and Keir

Starmer, 4th June on ITV

debateTwoWatch Between Penny Mordaunt, Angela

Rayner, Daisy Cooper, Stephen Flynn, Rhun ap Iorwerth, Nigel Farage and Carla Denyer, 7th June

on the BBC

debateThreeWatch

country==2

if Between Douglas Ross, Anas

Sawar, Alex Cole-Hamilton, John Swinney and Lorna Slater, 11th

June on the BBC

debateFourWatch Between Rishi Sunak and Keir

Starmer, 12th June on Sky

debateFiveWatch Between Penny Mordaunt, Angela

Rayner, Daisy Cooper, Stephen Flynn, Rhun ap Iorwerth, Nigel Farage and Carla Denyer, 13th

June on ITV

debateSixWatch The Question Time Leaders Special

debate between Rishi Sunak, Keir Starmer, Ed Davey and John Swinney, 20th June on the BBC

debateSevenWatch

country==3

if Between Andrew Davies, Vaughan Gething and Rhun ap Iorwerth,

21st June on the BBC

debateEightWatch Between Rishi Sunak and Keir

Starmer, 26th June on the BBC

**COLUMNS** 

o No

¹ o Yes

99 O Don't know

lifeSat SCALE W20W21W23

Overall, how satisfied are you with your life nowadays?

max 10: Completely satisfied min 0: Not at all satisfied

dk 9999

lifeWorthwhile SCALE W20W21W23

Overall, to what extent do you feel that the things you do in your life are worthwhile?

max 10: Completely worthwhile min 0: Not at all worthwhile

dk 9999

lifeHappy SCALE W20W21W23

Overall, how happy did you feel yesterday?

max 10: Completely happy min 0: Not at all happy

dk 9999

# lifeAnxiety SCALE W20W21W23

Overall, how anxious did you feel yesterday?

max 10: Completely anxious min 0: Not at all anxious

dk 9999

eq5d1 SINGLE W21

Please choose the option that best describes your health \*\*today\*\* in terms of \*\*mobility\*\*

- O I have no problems in walking about
- o I have slight problems in walking about
- o I have moderate problems in walking about
- <sup>4</sup> O I have severe problems in walking about
- o I am unable to walk about
- o Don't know/prefer not to say

eq5d2 SINGLE W21

Please choose the option that best describes your health \*\*today\*\* in terms of \*\*self-care\*\*

- O I have no problems washing or dressing myself
- <sup>2</sup> O I have slight problems washing or dressing myself
- o I have moderate problems washing or dressing myself
- O I have severe problems washing or dressing myself
- o I am unable to wash or dress myself
- o Don't know/prefer not to say

eq5d3 SINGLE W21

Please choose the option that best describes your health \*\*today\*\* in terms of \*\*usual activities\*\* (e.g. work, study, housework, family or leisure activities).

- o I have no problems doing my usual activities
- <sup>2</sup> O I have slight problems doing my usual activities
- <sup>3</sup> O I have moderate problems doing my usual activities
- o I have severe problems doing my usual activities
- <sup>5</sup> O I am unable to do my usual activities
- 9999 O Don't know/prefer not to say

eq5d4 SINGLE W21

Please choose the option that best describes your health \*\*today\*\* in terms of \*\*pain/discomfort\*\*

- o I have no pain or discomfort
- o I have slight pain or discomfort
- <sup>3</sup> O I have moderate pain or discomfort
- <sup>4</sup> O I have severe pain or discomfort
- 5 O I have extreme pain or discomfort
- o Don't know/prefer not to say

eq5d5 SINGLE W21

Please choose the option that best describes your health \*\*today\*\* in terms of \*\*anxiety/depression\*\*

- o I am not anxious or depressed
- <sup>2</sup> O I am slightly anxious or depressed
- <sup>3</sup> O I am moderately anxious or depressed
- o I am severely anxious or depressed
- o I am extremely anxious or depressed
- o Don't know/prefer not to say

# partygateGrid

**DYNGRID** 

W23

How much do you agree or disagree with the following statements?

ROW ORDER = RANDOMIZE

partygateAnger The parties held at Downing Street during lockdown make me very angry

partygateCare Despite all the press coverage, the parties held at Downing Street during

lockdown really aren't that important

- <sup>1</sup> O Strongly disagree
- o Disagree
- <sup>3</sup> O Neither agree nor disagree
- ⁴ o Agree
- o Strongly agree

  o Stron
- 99 O Don't Know

How much do you agree or disagree with the following statements?

homenorm

To be considered a success in life, a person needs to own their own home by the age of 40

Strongly disagree

Disagree

Neither agree nor disagree

Agree

Strongly agree

o Don't Know

#### **Profile data**

### p\_disability

Profile ALL WAVES

Are your day-to-day activities limited because of a health problem or disability which has lasted, or is expected to last, at least 12 months?

- <sup>1</sup> O Yes, limited a lot
- <sup>2</sup> O Yes, limited a little
- <sup>3</sup> O No

# p\_education\_age

Profile ALL WAVES

At what age did you finish full-time education?

- <sup>1</sup> o 15 or under
- <sup>2</sup> 0 16
- <sup>3</sup> 0 17-18
- 4 0 19
- <sup>5</sup> 20+
- Still at school/Full time student
- <sup>7</sup> O Can't remember
- <sup>97</sup> O Not Applicable

...

p\_education Profile ALL WAVES

#### What is the highest educational or work-related qualification you have?

- No formal qualifications
- <sup>2</sup> O Youth training certificate/skillseekers
- Recognised trade apprenticeship completed
- Clerical and commercial
- 5 O City & Guilds certificate
- City & Guilds certificate advanced
- <sup>7</sup> O ONC
- <sup>8</sup> O CSE grades 2-5
- ° CSE grade 1, GCE O level, GCSE, School Certificate
- <sup>10</sup> O Scottish Ordinary/ Lower Certificate
- <sup>11</sup> O GCE A level or Higher Certificate
- <sup>12</sup> O Scottish Higher Certificate
- Nursing qualification (e.g. SEN, SRN, SCM, RGN)
- <sup>14</sup> O Teaching qualification (not degree)
- <sup>15</sup> O University diploma
- University or CNAA first degree (e.g. BA, B.Sc, B.Ed)
- University or CNAA higher degree (e.g. M.Sc, Ph.D)

- Other technical, professional or higher qualification
- <sup>19</sup> O Don't know
- <sup>20</sup> O Prefer not to say

p\_edlevel

Profile ALL WAVES

Recoded from p\_education

1	No formal qualifications	1: No qualifications
2	Youth training certificate/skillseekers	2: Below GCSE
3	Recognised trade apprenticeship completed	3: GCSE
4	Clerical and commercial	2: Below GCSE
5	City & Guilds certificate	3. GCSE
6	City & Guilds certificate - advanced	4. A-Level
7	ONC	4. A-Level
8	CSE grades 2-5	2. Below GCSE
9	CSE grade 1, GCE O level, GCSE, School Certificate	3. GCSE
10	Scottish Ordinary/ Lower Certificate	3. GCSE
11	GCE A level or Higher Certificate	4. A-Level
12	Scottish Higher Certificate	4. A-Level
13	Nursing qualification (e.g. SEN, SRN, SCM, RGN)	5. Undergraduate
14	Teaching qualification (not degree)	5. Undergraduate
15	University diploma	5. Undergraduate
16	University or CNAA first degree (e.g. BA, B.Sc, B.Ed)	5. Undergraduate
17	University or CNAA higher degree (e.g. M.Sc, Ph.D)	6. Postgrad
18	Other technical, professional or higher qualification	. Missing
19	Don't know	. Missing
20	Prefer not to say	. Missing

p\_edlevelUni

Profile W7 onwards

Recoded from p\_education, using information from anyUni to disaggregate the "Other technical, professional or higher qualification" category

- <sup>1</sup> O No qualifications
- <sup>2</sup> O Below GCSE
- <sup>3</sup> O GCSE
- <sup>4</sup> o A-Level
- <sup>5</sup> Undergraduate
- <sup>6</sup> O Postgraduate

# partnereducation if marital in [1,2,3,4,5]

W20

#### What is your partner's highest level of education?

- No formal qualifications
- <sup>2</sup> O Youth training certificate/skillseekers
- Recognised trade apprenticeship completed
- Clerical and commercial
- <sup>5</sup> City & Guilds certificate
- O City & Guilds certificate advanced
- <sup>7</sup> ONC
- <sup>8</sup> O CSE grades 2-5
- CSE grade 1, GCE O level, GCSE, School Certificate
- <sup>10</sup> O Scottish Ordinary/ Lower Certificate
- <sup>11</sup> O GCE A level or Higher Certificate
- <sup>12</sup> O Scottish Higher Certificate
- Nursing qualification (e.g. SEN, SRN, SCM, RGN)
- 14 O Teaching qualification (not degree)
- <sup>15</sup> O University diploma
- University or CNAA first degree (e.g. BA, B.Sc, B.Ed)

- University or CNAA higher degree (e.g. M.Sc, Ph.D)
- Other technical, professional or higher qualification
- <sup>19</sup> O Don't know
- <sup>20</sup> O Prefer not to say

#### ParentEducation

W22 W23W25W26

#### What was the highest level of education that your \$parenttitle got?

- No formal qualifications
- <sup>2</sup> O Youth training certificate/skillseekers
- Recognised trade apprenticeship completed
- Clerical and commercial
- <sup>5</sup> City & Guilds certificate
- City & Guilds certificate advanced
- <sup>7</sup> ONC
- <sup>8</sup> O CSE grades 2-5
- CSE grade 1, GCE O level, GCSE, School Certificate
- O Scottish Ordinary/ Lower Certificate
- <sup>11</sup> O GCE A level or Higher Certificate
- O Scottish Higher Certificate
- Nursing qualification (e.g. SEN, SRN, SCM, RGN)
- <sup>14</sup> O Teaching qualification (not degree)
- <sup>15</sup> O University diploma
- University or CNAA first degree (e.g. BA, B.Sc, B.Ed)

- University or CNAA higher degree (e.g. M.Sc, Ph.D)
- Other technical, professional or higher qualification
- 19 O Don't know
- <sup>20</sup> O Prefer not to say

p\_ethnicity

Profile ALL WAVES

#### To which of these groups do you consider you belong?

1	$\circ$	\M/hita	British
	O	vviiiie	וואוווח

- <sup>2</sup> O Any other white background
- <sup>3</sup> O White and Black Caribbean
- <sup>4</sup> O White and Black African
- <sup>5</sup> White and Asian
- <sup>6</sup> O Any other mixed background
- <sup>7</sup> O Indian
- <sup>8</sup> O Pakistani
- 9 O Bangladeshi
- <sup>10</sup> O Any other Asian background
- <sup>11</sup> O Black Caribbean
- <sup>12</sup> O Black African
- O Any other black background
- <sup>14</sup> O Chinese
- Other ethnic group
- <sup>16</sup> O Prefer not to say

#### p\_gross\_household

Profile ALL WAVES

Gross HOUSEHOLD income is the combined income of all those earners in a household from all sources, including wages, salaries, or rents and before tax deductions. What is your gross household income?

- o under £5,000 per year
- <sup>2</sup> o £5,000 to £9,999 per year
- <sup>3</sup> £10,000 to £14,999 per year
- £15,000 to £19,999 per year
- £20,000 to £24,999 per year
- £25,000 to £29,999 per year
- <sup>7</sup> £30,000 to £34,999 per year
- <sup>8</sup> o £35,000 to £39,999 per year
- £40,000 to £44,999 per year
- <sup>10</sup> o £45,000 to £49,999 per year
- 11 0 £50,000 to £59,999 per year
- <sup>12</sup> o £60,000 to £69,999 per year
- <sup>13</sup> £70,000 to £99,999 per year
- o £100,000 to £149,999 per year
- <sup>15</sup> o £150,000 and over
- <sup>16</sup> O Don't know
- <sup>17</sup> O Prefer not to answer

## p\_gross\_personal

Profile ALL WAVES

Gross PERSONAL income is an individual's total income received from all sources, including wages, salaries, or rents and before tax deductions...What is your gross personal income?

- o under £5,000 per year
- <sup>2</sup> o £5,000 to £9,999 per year
- £10,000 to £14,999 per year
- £15,000 to £19,999 per year
- <sup>2</sup> o £20,000 to £24,999 per year
- 6 o £25,000 to £29,999 per year
- <sup>7</sup> o £30,000 to £34,999 per year
- <sup>8</sup> o £35,000 to £39,999 per year
- £40,000 to £44,999 per year
- <sup>10</sup> O £45,000 to £49,999 per year
- <sup>11</sup> o £50,000 to £59,999 per year
- <sup>12</sup> o £60,000 to £69,999 per year
- <sup>13</sup> £70,000 to £99,999 per year
- <sup>14</sup> O £100,000 and over
- <sup>15</sup> O Don't know
- <sup>16</sup> O Prefer not to say

# p\_hh\_size

Profile ALL WAVES

How many people, including yourself, are there in your household? Please include both adults and children.

- ¹ 0 **1**
- <sup>2</sup> 0 2
- 3 0 3
- 4 0 4
- <sup>5</sup> 0 5
- <sup>6</sup> 0 6
- <sup>7</sup> 0 7
- 8 o 8 or more
- 9 O Don't know
- <sup>10</sup> O Prefer not to say

# p\_hh\_children

Profile ALL WAVES

How many of the people in your household are under 18?

- ¹ 0 0
- <sup>2</sup> 0 1
- <sup>3</sup> 0 2
- 4 0 3
- <sup>5</sup> 0 4
- <sup>6</sup> o 5 or more
- <sup>7</sup> o 6 or more
- 8 O Don't know
- <sup>9</sup> O Prefer not to say

# p\_housing

Profile ALL WAVES

Do you own or rent the home in which you live?

- o Own − outright
- <sup>2</sup> Own with a mortgage
- Own (part-own) through shared ownership scheme (i.e. pay part mortgage, part rent)
- Rent from a private landlord
- Rent from my local authority
- Rent from a housing association
- Neither I live with my parents, family or friends but pay some rent to them
- 8 O Neither I live rent-free with my parents, family or friends
- 9 Other

p\_marital

Profile ALL WAVES

#### What is your current marital or relationship status?

- <sup>1</sup> O Married
- <sup>2</sup> o In a civil partnership
- Separated but still legally married or in a civil partnership
- Living with a partner but neither married nor in a civil partnership
- <sup>⁵</sup> o In a relationship, but not living together
- <sup>6</sup> Single
- <sup>7</sup> O Divorced
- 8 O Widowed

#### Which daily newspaper do you read most often?

- o The Express
- <sup>2</sup> O The Daily Mail / The Scottish Daily Mail
- The Mirror / Daily Record
- The Daily Star / The Daily Star of Scotland
- ⁵ The Sun
- 6 O The Daily Telegraph
- <sup>7</sup> O The Financial Times
- 8 O The Guardian
- <sup>9</sup> O The Independent
- <sup>10</sup> O The Times
- <sup>11</sup> O The Scotsman
- <sup>12</sup> O The Herald (Glasgow)
- <sup>13</sup> O The Western Mail
- Other local daily morning newspaper
- <sup>15</sup> O Other Newspaper
- <sup>16</sup> O None

# p\_religion

Profile ALL WAVES

Do you regard yourself as belonging to any particular religion, and if so, to which of these do you belong?

- <sup>1</sup> No, I do not regard myself as belonging to any particular religion.
- Yes Church of England/Anglican/Episcopal
- <sup>3</sup> O Yes Roman Catholic
- <sup>4</sup> O Yes Presbyterian/Church of Scotland
- 5 O Yes Methodist
- 6 O Yes Baptist
- Yes United Reformed Church
- Yes Free Presbyterian
- 9 Yes Brethren
- <sup>10</sup> O Yes Judaism
- <sup>11</sup> O Yes Hinduism
- <sup>12</sup> O Yes Islam
- <sup>13</sup> O Yes Sikhism
- o Yes Buddhism
- <sup>15</sup> O Yes Other
- <sup>16</sup> O Prefer not to say
- <sup>17</sup> O Yes Orthodox Christian
- Yes Pentecostal (e.g. Assemblies of God, Elim Pentecostal Church, New Testament Church of God, Redeemed Christian Church of God)
- Yes Evangelical independent/non-denominational (e.g. FIEC, Pioneer, Vineyard, Newfrontiers)

# p\_sexuality Which of the following best describes your sexuality? Heterosexual Gay or lesbian Bisexual Other Profile ALL WAVES

p	soc	cgrade	Profile ALL WAVES					
So	Social Grade							
1	0	Α						
2	0	В						
3	0	C1						
4	0	C2						
5	0	D						
6	0	E						
7	0	Refused						
8	0	Unknown						

# p\_work\_stat

Profile ALL WAVES

#### Which of these applies to you?

- Working full time (30 or more hours per week)
- O Working part time (8-29 hours a week)
- Working part time (Less than 8 hours a week)
- <sup>4</sup> o Full time student
- <sup>5</sup> Retired
- 6 O Unemployed
- O Not working
- 8 O Other

# p\_parent

Profile W8W9W10W11W12W13W14W15 W16W17W18W19W20W21W22W23

#### Are you a parent or guardian?

- <sup>1</sup> O Yes
- <sup>2</sup> O No
- <sup>3</sup> O Prefer not to say/ Don't know

Profile

Thinking back to the General Election in May 2005, do you remember which party you voted for then - or perhaps you didn't vote?

- 1 o Conservative Party
- <sup>2</sup> O Labour Party
- 3 O Liberal Democrats
- Scottish National Party
- <sup>5</sup> Plaid Cymru
- O United Kingdom Independence Party (UKIP)
- <sup>7</sup> O Green Party
- 8 O British National Party (BNP)
- 9 Other
- 99 O Don't know

Profile

Thinking back to the General Election in May 2010, do you remember which party you voted for then - or perhaps you didn't vote?

- <sup>1</sup> O Conservative Party
- <sup>2</sup> O Labour Party
- Liberal Democrats
- Scottish National Party
- <sup>5</sup> Plaid Cymru
- <sup>6</sup> O United Kingdom Independence Party (UKIP)
- <sup>7</sup> Green Party
- 8 O British National Party (BNP)
- 9 Other
- 99 O Don't know

Profile

#### Which party did you vote for?

- <sup>1</sup> O Conservative
- <sup>2</sup> O Labour
- 3 O Liberal Democrat
- Scottish National Party (SNP)
- <sup>5</sup> Plaid Cymru
- <sup>6</sup> O United Kingdom Independence Party (UKIP)
- <sup>7</sup> O Green Party
- <sup>8</sup> O British National Party (BNP)
- 9 Other
- 99 O Don't know

Profile

#### Which party did you vote for in 2017?

- Conservative
- <sup>2</sup> O Labour
- 3 O Liberal Democrat
- Scottish National Party (SNP)
- <sup>5</sup> Plaid Cymru
- O UK Independence Party (UKIP)
- <sup>7</sup> O Green Party
- 8 O British National Party (BNP)
- 9 Other
- 99 O Don't know

Profile

Which party did you vote for at the General Election in December 2019?

- Conservative
- <sup>2</sup> O Labour
- <sup>3</sup> O Liberal Democrat
- Scottish National Party (SNP)
- <sup>5</sup> Plaid Cymru
- <sup>7</sup> O Green
- <sup>9</sup> Other
- <sup>12</sup> O Brexit Party/Reform UK
- 99 O Don't know

## p\_turnout\_2005

Profile

Talking to people about the General Election, on May 5th 2005, we have found that a lot of people didn't manage to vote. How about you – did you manage to vote in the General Election?

- ° O No, did not vote
- Yes, voted
- 99 O Don't know

### p\_turnout\_2010

Profile

Talking to people about the General Election, on May 6th 2010, we have found that a lot of people didn't manage to vote. How about you — did you manage to vote in the General Election?

- O No, did not vote
- <sup>1</sup> O Yes, voted
- 99 O Don't know

#### p\_turnout\_2015

Profile

Talking to people about the General Election, on May 7th 2015, we have found that a lot of people didn't manage to vote. How about you — did you manage to vote in the General Election?

- O No, did not vote
- Yes, voted
- 99 O Don't know

#### p\_turnout\_2017

Profile

Talking to people about the General Election in June 2017, we have found that a lot of people didn't manage to vote. How about you – did you manage to vote in the General Election?

- ° O No, did not vote
- Yes, voted
- 99 O Don't know

### p\_turnout\_2019

Profile

Talking to people about the General Election in December 2019, we have found that a lot of people didn't manage to vote. How about you – did you manage to vote in the General Election?

- O No, did not vote
- Yes, voted
- 99 O Don't know

### p\_scot\_const\_vote\_2011

Profile

Thinking about the constituency vote to the Scottish Parliament in 2011, how did you vote?

- O I would/did not vote
- <sup>1</sup> O Conservative
- <sup>2</sup> O Labour
- <sup>3</sup> O Liberal Democrat
- Scottish National Party
- Other

## p\_scot\_list\_vote\_2011

Profile

And thinking about the regional vote to the Scottish Parliament, how did you vote?

- ° I would/did not vote
- Conservative
- <sup>2</sup> O Labour
- <sup>3</sup> O Liberal Democrat
- Scottish National Party
- <sup>7</sup> O Green Party
- 9 Other

### p\_scot\_const\_vote\_2016

Profile

Scottish constituency vote in 2016

- o I would/did not vote
- <sup>1</sup> O Conservative
- <sup>2</sup> O Labour
- 3 O Liberal Democrat
- Scottish National Party
- 9 Other

# p\_scot\_list\_vote\_2016

Profile

#### Scottish list vote in 2016

- <sup>0</sup> I would/did not vote
- <sup>1</sup> O Conservative
- <sup>2</sup> O Labour
- <sup>3</sup> O Liberal Democrat
- Scottish National Party
- O United Kingdom Independence Party (UKIP)
- <sup>7</sup> Green Party
- <sup>9</sup> Other

p\_welsh\_const\_vote\_20 16

Profile

#### Welsh constituency vote in 2016

- o I would/did not vote
- Oconservative
- <sup>2</sup> O Labour
- <sup>3</sup> O Liberal Democrat
- <sup>5</sup> Plaid Cymru
- United Kingdom Independence Party (UKIP)
- 9 Other

## p\_welsh\_list\_vote\_2016

Profile

Welsh list vote in 2016

- O I would/did not vote
- Oconservative
- <sup>2</sup> O Labour
- 3 O Liberal Democrat
- <sup>5</sup> Plaid Cymru
- O United Kingdom Independence Party (UKIP)
- <sup>7</sup> O Green Party
- 9 Other

### p\_eurefvote

Profile

In the Referendum in 2016 on whether Britain should remain in or leave the European Union, which way did you vote, or did you not vote?

- O I voted to Remain
- 1 O I voted to Leave
- 99 O Don't know

# p\_vote\_scot\_ref

Profile

Scottish independence referendum vote 2014

- <sup>1</sup> O Voted Yes
- <sup>2</sup> O Voted No
- <sup>3</sup> O Did not vote
- <sup>4</sup> O Can't remember

gender

Profile

Are you...?

- ¹ o Male
- <sup>2</sup> o Female

oslaua

Profile ALL WAVES

Local authority / District / Unitary Authority routed from postcode.

- 1 O City of London
- 2 O Barking and Dagenham
- 3 o Barnet
- 4 o Bexley
- 5 o Brent
- 6 o Bromley
- 7 o Camden
- 8 o Croydon
- 9 o Ealing
- 10 O Enfield
- 11 O Greenwich
- 12 O Hackney
- 13 O Hammersmith and Fulham
- 14 O Haringey
- 15 O Harrow
- 16 O Havering

- 17 O Hillingdon
- 18 O Hounslow
- 19 O Islington
- 20 O Kensington and Chelsea
- 21 O Kingston upon Thames
- 22 O Lambeth
- 23 O Lewisham
- 24 O Merton
- 25 O Newham
- 26 O Redbridge
- 27 O Richmond upon Thames
- 28 O Southwark
- 29 O Sutton
- 30 O Tower Hamlets
- 31 O Waltham Forest
- 32 O Wandsworth
- 33 O Westminster
- 34 O Bolton
- 35 O Bury
- 36 O Manchester

- 37 Oldham
- 38 O Rochdale
- 39 O Salford
- 40 O Stockport
- 41 O Tameside
- 42 O Trafford
- 43 O Wigan
- 44 O Knowsley
- 45 O Liverpool
- 46 O St. Helens
- 47 O Sefton
- 48 O Wirral
- 49 O Barnsley
- 50 O Doncaster
- 51 O Rotherham
- 52 O Sheffield
- 53 O Gateshead
- O Newcastle upon Tyne
- 55 O North Tyneside
- <sup>O</sup> South Tyneside

- 57 O Sunderland
- 58 O Birmingham
- 59 O Coventry
- 60 O Dudley
- 61 O Sandwell
- 62 O Solihull
- 63 O Walsall
- 64 O Wolverhampton
- 65 O Bradford
- 66 O Calderdale
- 67 O Kirklees
- 68 O Leeds
- 69 O Wakefield
- 70 O Hartlepool
- 71 O Middlesbrough
- 72 O Redcar and Cleveland
- 73 O Stockton-on-Tees
- 74 O Darlington
- 75 O County Durham
- 76 O Northumberland

- 77 O Cheshire East
- 78 O Halton
- 79 O Warrington
- 80 Cheshire West and Chester
- 81 O Blackburn with Darwen
- 82 O Blackpool
- 83 O Kingston upon Hull, City of
- 84 O East Riding of Yorkshire
- 85 O North East Lincolnshire
- 86 O North Lincolnshire
- 87 O York
- 88 O Derby
- 89 O Leicester
- 90 O Rutland
- 91 O Nottingham
- 92 O Herefordshire, County of
- 93 O Telford and Wrekin
- 94 O Shropshire
- 95 O Stoke-on-Trent
- 96 O Bath and North East Somerset

- 97 O Bristol, City of
- 98 O North Somerset
- 99 O South Gloucestershire
- 100 Cornwall
- 101 Sles of Scilly
- 102 Plymouth
- 103 Torbay
- 104 Bournemouth
- 105 Poole
- 106 Swindon
- 107 Wiltshire
- 108 Peterborough
- 109 Luton
- o Bedford
- 111 Central Bedfordshire

Southend-on-Sea 112 Thurrock 113 Medway 114 **Bracknell Forest** 115 West Berkshire 116 Reading 117 118 Slough 119 Windsor and Maidenhead Wokingham 120 Milton Keynes 121 Brighton and Hove 122 Portsmouth 123 Southampton 124

Isle of Wight

- Isle of Anglesey 126 Gwynedd 127 Conwy 128 Denbighshire 129 Flintshire 130 131 Wrexham 132 Powys Ceredigion 133 Pembrokeshire 134
- o 136 Swansea

135

Neath Port Talbot

Carmarthenshire

- 138 O Bridgend
- 139 The Vale of Glamorgan

- 140 Rhondda, Cynon, Taff
- 141 Merthyr Tydfil
- 142 Caerphilly
- 143 Blaenau Gwent
- 144 Torfaen
- Monmouthshire
- 146 Newport
- 147 Cardiff
- 148 Aberdeen City
- 149 O Aberdeenshire
- 150 Angus
- 151 Argyll & Bute
- Scottish Borders
- 153 Clackmannanshire

- 154 West Dunbartonshire
- 155 Dumfries & Galloway
- 156 Dundee City
- 157 East Ayrshire
- 158 East Dunbartonshire
- 159 East Lothian
- 160 East Renfrewshire
- 161 Edinburgh, City of
- 162 Falkirk
- 163 Fife
- 164 Glasgow City
- 165 Highland
- 166 Inverclyde
- 167 Midlothian

- 168 Moray
- North Ayrshire
- 170 North Lanarkshire
- 171 Orkney Islands
- 172 Perth & Kinross
- 173 Renfrewshire
- 174 Shetland Islands
- South Ayrshire
- 176 South Lanarkshire
- 177 Stirling
- 178 West Lothian
- 179 Eilean Siar
- 180 Aylesbury Vale
- 181 Chiltern

- South Bucks 182 Wycombe 183 Cambridge 184 East Cambridgeshire 185 Fenland 186 Huntingdonshire 187 188 South Cambridgeshire Allerdale 189 Barrow-in-Furness 190
- 192 Copeland

Carlisle

193 Eden

- 194 South Lakeland
- 195 Amber Valley

- 196 Bolsover
- 197 Chesterfield
- 198 Derbyshire Dales
- 199 Erewash
- 200 High Peak
- North East Derbyshire
- 202 South Derbyshire
- 203 East Devon
- 204 Exeter
- 205 O Mid Devon
- 206 North Devon
- 207 South Hams
- 208 Teignbridge
- 209 Torridge

- 210 West Devon
- 211 Christchurch
- 212 East Dorset
- North Dorset
- 214 Purbeck
- 215 West Dorset
- 216 Weymouth and Portland
- 217 C Eastbourne
- 218 Hastings
- 219 Lewes
- 220 Rother
- 221 Wealden
- 222 Basildon
- 223 Braintree

- 224 Brentwood
- 225 Castle Point
- 226 Chelmsford
- 227 Colchester
- 228 Epping Forest
- 229 Harlow
- 230 Maldon
- 231 Rochford
- 232 Tendring
- 233 OUttlesford
- 234 Cheltenham
- 235 Cotswold
- 236 Forest of Dean
- 237 Gloucester

- 238 Stroud
- 239 Tewkesbury
- 240 Basingstoke and Deane
- 241 East Hampshire
- 242 Eastleigh
- 243 C Fareham
- 244 Gosport
- 245 Hart
- 246 O Havant
- New Forest
- 248 Rushmoor
- 249 Test Valley
- 250 Winchester
- 251 Broxbourne

- 252 Dacorum
- 253 East Hertfordshire
- 254 Hertsmere
- North Hertfordshire
- 256 St Albans
- 257 Stevenage
- 258 Three Rivers
- 259 Watford
- 260 Welwyn Hatfield
- 261 Ashford
- 262 Canterbury
- 263 Dartford
- 264 ODover
- 265 Gravesham

- 266 Maidstone
- 267 Sevenoaks
- 268 Shepway
- 269 Swale
- 270 Thanet
- 271 Tonbridge and Malling
- 272 O Tunbridge Wells
- 273 O Burnley
- 274 Chorley
- 275 Fylde
- 276 Hyndburn
- 277 Cancaster
- 278 Pendle
- 279 Preston

- Ribble Valley 280 Rossendale 281 South Ribble 282 West Lancashire 283 284 Wyre 285 Blaby 286 Charnwood 287 Harborough Hinckley and Bosworth 288 Melton 289
- 291 O Oadby and Wigston

  292 Boston

East Lindsey

290

293

North West Leicestershire

- 294 Lincoln
- 295 North Kesteven
- 296 South Holland
- 297 South Kesteven
- 298 West Lindsey
- 299 Breckland
- 300 Broadland
- 301 Great Yarmouth
- 302 King's Lynn and West Norfolk
- 303 North Norfolk
- 304 Norwich
- 305 South Norfolk
- 306 Corby
- 307 Daventry

East Northamptonshire 308 Kettering 309 Northampton 310 South Northamptonshire 311 Wellingborough 312 Craven 313 314 Hambleton Harrogate 315 Richmondshire 316 Ryedale 317 Scarborough 318 Selby 319 Ashfield 320

Bassetlaw

322 Broxtowe Gedling 323 Mansfield 324 Newark and Sherwood 325 Rushcliffe 326 327 Cherwell 328 Oxford 329 South Oxfordshire Vale of White Horse 330 West Oxfordshire 331 Mendip 332 Sedgemoor 333 South Somerset 334

Taunton Deane

West Somerset 336 Cannock Chase 337 East Staffordshire 338 Lichfield 339 Newcastle-under-Lyme 340 South Staffordshire 341 342 Stafford 343 Staffordshire Moorlands Tamworth 344 Babergh 345 Forest Heath 346 Ipswich 347 Mid Suffolk 348

St Edmundsbury

Suffolk Coastal 350 351 Waveney Elmbridge 352 Epsom and Ewell 353 Guildford 354 355 Mole Valley 356 Reigate and Banstead 357 Runnymede Spelthorne 358 Surrey Heath 359 Tandridge 360 Waverley 361 Woking 362

North Warwickshire

Nuneaton and Bedworth 364 Rugby 365 Stratford-on-Avon 366 367 Warwick Adur 368 369 Arun 370 Chichester Crawley 371 Horsham 372 Mid Sussex 373 Worthing 374 Bromsgrove 375 Malvern Hills 376

377

Redditch

- 378 Worcester
- Wychavon
- 380 Wyre Forest
- 381 O Derry City
- 382 Limavady
- 383 Coleraine
- 384 Ballymoney
- 385 Moyle
- 386 Larne
- 387 Ballymena
- 388 Magherafelt
- 389 Cookstown
- 390 Strabane
- 391 Omagh

- 392 Fermanagh
- 393 Dungannon
- 394 Craigavon
- 395 Armagh
- 396 Newry and Mourne
- 397 Banbridge
- 398 Down
- 399 Lisburn
- 400 Antrim
- 401 Newtownabbey
- 402 Carrickfergus
- 403 North Down
- 404 O Ards
- 405 Castlereagh

406	0	Belfast
407 if 0	0	not used
408 if 0	0	not used
409 if 0	0	not used
410 if 0	0	not used
411	0	Antrim and Newtownabbey
412	0	
		Armagh, Banbridge and Craigavon
413	0	Armagh, Banbridge and Craigavon Belfast
413 414	0	
		Belfast
414	0	Belfast  Causeway Coast and Glens

Mid and East Antrim 418 Mid Ulster 419 Newry, Mourne and Down 420 O North Down and Ards 421 0 422 if not used 0 423 if not used 0 424 if not used 425 if not used 0 426 if not used 0 0 427 if

not used

o 428 if 0 not used

O 429 if o not used

430 if 0 not used

431 if 0 not used

O 432 if o not used

O 433 if 0 not used

434 if 0 not used

0 if 0 None

440 ° Fife

441 O Perth and Kinross

Glasgow City

Ad3 O North Lanarkshire

Ad4 O Bournemouth, Christchurch and Poole

Ad5 O Dorset

Ad6 O East Suffolk

Ad7 O West Suffolk

Ad8 O Somerset West and Taunton

pcon

Profile

Parliamentary Constituency (Westminster) 2010 boundaries routed from postcode.

0	0	NOT in a 2010 Parliamentary
		Constituency

- 1 o Aldershot
- 2 O Aldridge-Brownhills
- 3 O Altrincham and Sale West
- 4 o Amber Valley
- 5 O Arundel and South Downs
- 6 o Ashfield
- 7 o Ashford
- 8 o Ashton-under-Lyne
- 9 o Aylesbury
- 10 O Banbury
- 11 O Barking
- 12 O Barnsley Central
- 13 O Barnsley East
- 14 O Barrow and Furness

- 15 O Basildon and Billericay
- 16 O Basingstoke
- 17 O Bassetlaw
- 18 O Bath
- 19 O Batley and Spen
- 20 O Battersea
- 21 O Beaconsfield
- 22 O Beckenham
- 23 O Bedford
- 24 Bermondsey and Old Southwark
- 25 Berwick-upon-Tweed
- 26 Bethnal Green and Bow
- 27 O Beverley and Holderness
- 28 O Bexhill and Battle
- 29 O Bexleyheath and Crayford
- 30 O Birkenhead
- 31 O Birmingham, Edgbaston
- 32 O Birmingham, Erdington
- 33 O Birmingham, Hall Green
- 34 O Birmingham, Hodge Hill

- 35 O Birmingham, Ladywood
- 36 O Birmingham, Northfield
- 37 O Birmingham, Perry Barr
- 38 O Birmingham, Selly Oak
- 39 O Birmingham, Yardley
- 40 O Bishop Auckland
- 41 O Blackburn
- 42 O Blackley and Broughton
- 43 O Blackpool North and Cleveleys
- 44 O Blackpool South
- 45 O Blaydon
- 46 O Blyth Valley
- 47 O Bognor Regis and Littlehampton
- 48 O Bolsover
- 49 O Bolton North East
- 50 O Bolton South East
- 51 O Bolton West
- 52 O Bootle
- 53 O Boston and Skegness
- 54 O Bosworth

- 55 O Bournemouth East
- 56 O Bournemouth West
- 57 O Bracknell
- 58 O Bradford East
- 59 O Bradford South
- 60 O Bradford West
- 61 O Braintree
- 62 O Brent Central
- 63 O Brent North
- 64 O Brentford and Isleworth
- 65 O Brentwood and Ongar
- 66 O Bridgwater and West Somerset
- 67 O Brigg and Goole
- 68 O Brighton, Kemptown
- 69 O Brighton, Pavilion
- 70 O Bristol East
- 71 O Bristol North West
- 72 O Bristol South
- 73 O Bristol West
- 74 O Broadland

- 75 O Bromley and Chislehurst
- 76 O Bromsgrove
- 77 O Broxbourne
- 78 O Broxtowe
- 79 O Buckingham
- 80 O Burnley
- 81 O Burton
- 82 O Bury North
- 83 O Bury South
- 84 O Bury St Edmunds
- 85 Calder Valley
- 86 O Camberwell and Peckham
- 87 Camborne and Redruth
- 88 O Cambridge
- 89 Cannock Chase
- 90 Canterbury
- 91 O Carlisle
- 92 O Carshalton and Wallington
- 93 O Castle Point
- 94 O Central Devon

- Central Suffolk and North Ipswich Charnwood Chatham and Aylesford Cheadle Chelmsford Chelsea and Fulham Cheltenham Chesham and Amersham Chesterfield Chichester Chingford and Woodford Green Chippenham **Chipping Barnet** Chorley
- 110 Cities of London and Westminster

Christchurch

- 111 City of Chester
- 112 City of Durham
- 113 Clacton
- 114 Cleethorpes
- 115 Colchester
- 116 Colne Valley
- 117 Congleton
- 118 Copeland
- 119 Corby
- 120 Coventry North East
- 121 Coventry North West
- 122 Coventry South
- 123 Crawley
- 124 Crewe and Nantwich

- 125 Croydon Central
- 126 Croydon North
- 127 Croydon South
- 128 Dagenham and Rainham
- O 129 Darlington
- 130 Dartford
- 131 Daventry
- Denton and Reddish
- 133 Derby North
- Derby South
- 135 Derbyshire Dales
- 136 Devizes
- Dewsbury
- 138 Don Valley

- 139 Doncaster Central
- 140 Doncaster North
- 141 Dover
- 142 Dudley North
- 143 Dudley South
- 144 Dulwich and West Norwood
- 145 Ealing Central and Acton
- 146 Ealing North
- 147 Ealing, Southall
- 148 Easington
- 149 East Devon
- 150 East Ham
- 151 Cast Hampshire
- 152 East Surrey

- 153 East Worthing and Shoreham
- 154 East Yorkshire
- 155 Eastbourne
- 156 Eastleigh
- 157 Eddisbury
- 158 Edmonton
- 159 Ellesmere Port and Neston
- 160 Elmet and Rothwell
- 161 Eltham
- 162 Enfield North
- 163 Enfield, Southgate
- 164 Epping Forest
- 165 Epsom and Ewell
- 166 Erewash

- 167 Erith and Thamesmead
- 168 Esher and Walton
- 169 Exeter
- 170 Fareham
- 171 Faversham and Mid Kent
- 172 Feltham and Heston
- 173 Filton and Bradley Stoke
- 174 Finchley and Golders Green
- 175 Folkestone and Hythe
- Forest of Dean
- 177 Fylde
- 178 Gainsborough
- 179 Garston and Halewood
- 180 Gateshead

Gedling Gillingham and Rainham Gloucester Gosport Grantham and Stamford Gravesham **Great Grimsby Great Yarmouth** Greenwich and Woolwich Guildford Hackney North and Stoke Newington Hackney South and Shoreditch Halesowen and Rowley Regis 

Halifax

195 Haltemprice and Howden 196 Halton 197 Hammersmith 0 Hampstead and Kilburn 198 0 Harborough 199 200 Harlow 201 Harrogate and Knaresborough 202 Harrow East 203 Harrow West 0 204 Hartlepool 0 205 Harwich and North Essex Hastings and Rye 206

207

208

Havant

Hayes and Harlington

- 209 Hazel Grove
- 210 Hemel Hempstead
- 211 Hemsworth
- 212 Hendon
- 213 Henley
- 214 Hereford and South Herefordshire
- 215 Hertford and Stortford
- 216 Hertsmere
- 217 Hexham
- 218 Heywood and Middleton
- 219 High Peak
- 220 Hitchin and Harpenden
- Holborn and St Pancras
- Hornchurch and Upminster

- Hornsey and Wood Green
- O Horsham
- 225 Houghton and Sunderland South
- 226 Hove
- 227 Huddersfield
- 228 Huntingdon
- 229 Hyndburn
- 230 O Ilford North
- 231 Ilford South
- 232 Ipswich
- 233 Isle of Wight
- 234 Islington North
- 235 Islington South and Finsbury
- o 236 Jarrow

- Keighley 237 0 238 Kenilworth and Southam Kensington 239 0 Kettering 240 0 241 Kingston and Surbiton 242 Kingston upon Hull East 243 Kingston upon Hull North Kingston upon Hull West and 244 Hessle
- o 246 Knowsley

245

247 C Lancaster and Fleetwood

Kingswood

- 248 Leeds Central
- 249 Leeds East
- 250 Leeds North East

- 251 Leeds North West
- 252 Leeds West
- 253 Leicester East
- 254 Leicester South
- 255 Leicester West
- 256 Ceigh
- 257 Lewes
- 258 Lewisham East
- 259 Lewisham West and Penge
- 260 Lewisham, Deptford
- 261 Leyton and Wanstead
- 262 Lichfield
- 263 Cincoln
- 264 Liverpool, Riverside

- 265 Liverpool, Walton
- 266 Liverpool, Wavertree
- 267 Liverpool, West Derby
- 268 Loughborough
- 269 Couth and Horncastle
- 270 Ludlow
- 271 Luton North
- 272 Luton South
- O Macclesfield
- 274 Maidenhead
- 275 Maidstone and The Weald
- 276 Makerfield
- 277 Maldon
- 278 Manchester Central

279 Manchester, Gorton 0 280 Manchester, Withington 281 Mansfield 0 Meon Valley 282 0 283 Meriden 284 Mid Bedfordshire Mid Derbyshire 285 286 Mid Dorset and North Poole 287 Mid Norfolk 0 288 Mid Sussex 0 289 Mid Worcestershire Middles brough290 Middlesbrough South and East 291 Cleveland

Milton Keynes North

0

293 Milton Keynes South 0 294 Mitcham and Morden Mole Valley 295 0 296 Morecambe and Lunesdale Morley and Outwood 297 298 New Forest East 299 **New Forest West** 300 Newark 301 Newbury 0 302 Newcastle upon Tyne Central 0 Newcastle upon Tyne East 303 304 Newcastle upon Tyne North 305 Newcastle-under-Lyme

0

306

**Newton Abbot** 

Normanton, Pontefract and 307 Castleford 308 North Cornwall 309 North Devon 0 310 **North Dorset** 0 311 North Durham 312 North East Bedfordshire North East Cambridgeshire 313 North East Derbyshire 314 315 North East Hampshire 0 316 North East Hertfordshire 0 317 North East Somerset 318 North Herefordshire North Norfolk 319

North Shropshire

**North Somerset** North Swindon North Thanet North Tyneside North Warwickshire North West Cambridgeshire North West Durham North West Hampshire North West Leicestershire North West Norfolk North Wiltshire Northampton North Northampton South 

Norwich North

Norwich South Nottingham East Nottingham North Nottingham South Nuneaton Old Bexley and Sidcup Oldham East and Saddleworth Oldham West and Royton Orpington Oxford East Oxford West and Abingdon 

Pendle

Penistone and Stocksbridge

Penrith and The Border

Peterborough 349 350 Plymouth, Moor View Plymouth, Sutton and Devonport 351 0 Poole 352 353 Poplar and Limehouse 354 Portsmouth North 355 Portsmouth South 356 Preston 357 Pudsey 358 Putney Rayleigh and Wickford 359 360 **Reading East** Reading West 361

362

Redcar

Redditch 363 364 Reigate Ribble Valley 365 0 Richmond (Yorks) 366 0 367 Richmond Park 368 Rochdale 369 **Rochester and Strood** 370 **Rochford and Southend East** 371 Romford 372 Romsey and Southampton North 373 Rossendale and Darwen 374 **Rother Valley** 375 Rotherham

376

Rugby

377 Ruislip, Northwood and Pinner Runnymede and Weybridge 378 379 Rushcliffe 0 Rutland and Melton 380 0 Saffron Walden 381 382 Salford and Eccles Salisbury 383 384 Scarborough and Whitby 385 Scunthorpe 0 386 Sedgefield 0 Sefton Central 387 Selby and Ainsty 388 Sevenoaks 389

0

**Sheffield Central** 

**Sheffield South East** Sheffield, Brightside and Hillsborough Sheffield, Hallam Sheffield, Heeley Sherwood Shipley **Shrewsbury and Atcham** Sittingbourne and Sheppey Skipton and Ripon Sleaford and North Hykeham Slough Solihull Somerton and Frome

South Basildon and East Thurrock

405 South Cambridgeshire 0 406 South Derbyshire 407 **South Dorset** 0 South East Cambridgeshire 408 0 409 South East Cornwall 410 South Holland and The Deepings 411 South Leicestershire South Norfolk 412 South Northamptonshire 413 0 414 South Ribble 0 415 **South Shields** 416 South Staffordshire

South Suffolk

South Swindon

417

418

0

- 419 South Thanet
- 420 South West Bedfordshire
- 421 South West Devon
- 422 South West Hertfordshire
- 423 South West Norfolk
- 424 South West Surrey
- 425 South West Wiltshire
- 426 Southampton, Itchen
- 427 Southampton, Test
- 428 Southend West
- 429 Southport
- 430 Spelthorne
- 431 St Albans
- 432 St Austell and Newquay

- 433 St Helens North
- 434 St Helens South and Whiston
- 435 St Ives
- 436 Stafford
- 437 Staffordshire Moorlands
- 438 Stalybridge and Hyde
- 439 Stevenage
- 440 Stockport
- 441 Stockton North
- 442 Stockton South
- 443 Stoke-on-Trent Central
- 444 Stoke-on-Trent North
- 445 Stoke-on-Trent South
- o 446 Stone

- 447 Stourbridge
- 448 Stratford-on-Avon
- 449 Streatham
- 450 Stretford and Urmston
- 451 Stroud
- 452 Suffolk Coastal
- 453 Sunderland Central
- 454 Surrey Heath
- 455 Sutton and Cheam
- 456 Sutton Coldfield
- 457 Tamworth
- 458 Tatton
- 459 Taunton Deane
- 460 Telford

- 461 Tewkesbury
- 462 The Cotswolds
- 463 The Wrekin
- 464 Thirsk and Malton
- 465 Thornbury and Yate
- 466 Thurrock
- 467 Tiverton and Honiton
- 468 Tonbridge and Malling
- 469 Tooting
- 470 Torbay
- 471 Torridge and West Devon
- 472 Totnes
- 473 Tottenham
- 474 Truro and Falmouth

475 Tunbridge Wells 0 Twickenham 476 Tynemouth 477 Uxbridge and South Ruislip 478 0 479 Vauxhall 0 Wakefield 480 481 Wallasey 482 Walsall North Walsall South 483 0 484 Walthamstow

0

0

485

486

487

488

Wansbeck

Wantage

Warley

Warrington North

Warrington South Warwick and Leamington Washington and Sunderland West Watford Waveney Wealden Weaver Vale Wellingborough Wells Welwyn Hatfield Wentworth and Dearne West Bromwich East West Bromwich West

West Dorset

- 503 West Ham
- 504 West Lancashire
- 505 West Suffolk
- 506 West Worcestershire
- 507 Westminster North
- 508 Westmorland and Lonsdale
- 509 Weston-Super-Mare
- 510 Wigan
- 511 Wimbledon
- 512 Winchester
- 513 Windsor
- 514 Wirral South
- 515 Wirral West
- 516 Witham

517 Witney 518 Woking Wokingham 519 0 Wolverhampton North East 520 0 521 Wolverhampton South East 522 Wolverhampton South West 523 Worcester 524 Workington Worsley and Eccles South 525 0 526 Worthing West

Wycombe

Wyre Forest

Wyre and Preston North

Wythenshawe and Sale East

527

528

529

530

- 531 Yeovil
- 532 York Central
- 533 York Outer
- 534 Ynys Mon
- 535 Delyn
- 536 Alyn and Deeside
- 537 Wrexham
- 538 Llanelli
- 539 Gower
- 540 Swansea West
- 541 Swansea East
- 542 Aberavon
- 543 Cardiff Central
- 544 Cardiff North

- 545 Rhondda
- 546 Torfaen
- 547 Monmouth
- 548 Newport East
- 549 O Newport West
- 550 Arfon
- 551 Aberconwy
- 552 Clwyd West
- 553 Vale of Clwyd
- 554 Dwyfor Meirionnydd
- 555 Clwyd South
- 556 Montgomeryshire
- 557 Ceredigion
- 558 Preseli Pembrokeshire

Carmarthen West and South 559 Pembrokeshire 560 Carmarthen East and Dinefwr 561 Brecon and Radnorshire 0 562 Neath 0 Cynon Valley 563 564 Merthyr Tydfil and Rhymney 565 Blaenau Gwent 566 Bridgend 567 Ogmore Pontypridd 568 Caerphilly 569 570 Islwyn Vale of Glamorgan 571

**Cardiff West** 

0 573 Cardiff South and Penarth 0 574 Aberdeen North 575 Aberdeen South 0 576 Airdrie and Shotts 0 577 Angus 578 Argyll and Bute Ayr, Carrick and Cumnock 579 580 Banff and Buchan 0 581 Berwickshire, Roxburgh and Selkirk 0 Caithness, Sutherland and Easter 582 Ross 0 Central Ayrshire 583 584 Coatbridge, Chryston and Bellshill Cumbernauld, Kilsyth and 0 585 Kirkintilloch East 0

**Dumfries and Galloway** 

Dumfriesshire, Clydesdale and 587 Tweeddale 0 588 **Dundee East** 589 **Dundee West** 0 **Dunfermline and West Fife** 590 0 591 East Dunbartonshire East Kilbride, Strathaven and 592 Lesmahagow 593 East Lothian 594 East Renfrewshire 595 Edinburgh East 0 Edinburgh North and Leith 596 0 **Edinburgh South** 597 **Edinburgh South West** 598 **Edinburgh West** 599 0

600

Falkirk

0 601 **Glasgow Central** 0 602 **Glasgow East** Glasgow North 603 0 Glasgow North East 604 0 Glasgow North West 605 606 **Glasgow South Glasgow South West** 607 608 Glenrothes 609 Gordon 0 610 Inverclyde 0 Inverness, Nairn, Badenoch and 611 Strathspey 612 Kilmarnock and Loudoun Kirkcaldy and Cowdenbeath 613

Lanark and Hamilton East

0

- 615 Linlithgow and East Falkirk 616 Livingston 617 Midlothian 0 618 Moray 0 619 Motherwell and Wishaw 620 Na h-Eileanan an Iar North Ayrshire and Arran 621 622 North East Fife 623 Ochil and South Perthshire 0
- Paisley and Renfrewshire North
  Paisley and Renfrewshire South
  Perth and North Perthshire
  Ross, Skye and Lochaber

Orkney and Shetland

629 Rutherglen and Hamilton West 630 Stirling 631 West Aberdeenshire and Kincardine 632 West Dunbartonshire 0 701 Belfast East 702 **Belfast North** 703 **Belfast South** 704 Belfast West 705 East Antrim 706 East Londonderry Fermanagh & South Tyrone 707 708 Foyle 709 Lagan Valley

710

Mid Ulster

- 711 Newry & Armagh
- 712 North Antrim
- 713 North Down
- 714 South Antrim
- 715 South Down
- 716 Strangford
- 717 Upper Bann
- 718 West Tyrone

new\_pcon Profile

Parliamentary Constituency (Westminster) 2024 boundaries routed from postcode.

- 1 Aberafan Maesteg
- 2 Aberdeen North
- 3 Aberdeen South
- 4 Aberdeenshire North and Moray East
- 5 Airdrie and Shotts
- 6 Aldershot
- 7 Aldridge-Brownhills
- 8 Alloa and Grangemouth
- 9 Altrincham and Sale West
- 10 Alyn and Deeside
- 11 Amber Valley
- 12 Angus and Perthshire Glens
- 13 Arbroath and Broughty Ferry
- 14 Argyll, Bute and South Lochaber
- 15 Arundel and South Downs
- 16 Ashfield
- 17 Ashford
- 18 Ashton-under-Lyne
- 19 Aylesbury
- 20 Ayr, Carrick and Cumnock
- 21 Banbury
- 22 Bangor Aberconwy
- 23 Barking
- 24 Barnsley North
- 25 Barnsley South
- 26 Barrow and Furness
- 27 Basildon and Billericay
- 28 Basingstoke
- 29 Bassetlaw
- 30 Bath
- 31 Bathgate and Linlithgow
- 32 Battersea
- 33 Beaconsfield
- 34 Beckenham and Penge
- 35 Bedford
- 36 Bermondsey and Old Southwark
- 37 Berwickshire, Roxburgh and Selkirk
- 38 Bethnal Green and Stepney

- 39 Beverley and Holderness
- 40 Bexhill and Battle
- 41 Bexleyheath and Crayford
- 42 Bicester and Woodstock
- 43 Birkenhead
- 44 Birmingham Edgbaston
- 45 Birmingham Erdington
- 46 Birmingham Hall Green and Moseley
- 47 Birmingham Hodge Hill and Solihull North
- 48 Birmingham Ladywood
- 49 Birmingham Northfield
- 50 Birmingham Perry Barr
- 51 Birmingham Selly Oak
- 52 Birmingham Yardley
- 53 Bishop Auckland
- 54 Blackburn
- 55 Blackley and Middleton South
- 56 Blackpool North and Fleetwood
- 57 Blackpool South
- 58 Blaenau Gwent and Rhymney
- 59 Blaydon and Consett
- 60 Blyth and Ashington
- 61 Bognor Regis and Littlehampton
- 62 Bolsover
- 63 Bolton North East
- 64 Bolton South and Walkden
- 65 Bolton West
- 66 Bootle
- 67 Boston and Skegness
- 68 Bournemouth East
- 69 Bournemouth West
- 70 Bracknell
- 71 Bradford East
- 72 Bradford South
- 73 Bradford West
- 74 Braintree
- 75 Brecon, Radnor and Cwm Tawe
- 76 Brent East
- 77 Brent West
- 78 Brentford and Isleworth
- 79 Brentwood and Ongar
- 80 Bridgend
- 81 Bridgwater
- 82 Bridlington and The Wolds

- 83 Brigg and Immingham
- 84 Brighton Kemptown and Peacehaven
- 85 Brighton Pavilion
- 86 Bristol Central
- 87 Bristol East
- 88 Bristol North East
- 89 Bristol North West
- 90 Bristol South
- 91 Broadland and Fakenham
- 92 Bromley and Biggin Hill
- 93 Bromsgrove
- 94 Broxbourne
- 95 Broxtowe
- 96 Buckingham and Bletchley
- 97 Burnley
- 98 Burton and Uttoxeter
- 99 Bury North
- 100 Bury South
- 101 Bury St Edmunds and Stowmarket
- 102 Caerfyrddin
- 103 Caerphilly
- 104 Caithness, Sutherland and Easter Ross
- 105 Calder Valley
- 106 Camborne and Redruth
- 107 Cambridge
- 108 Cannock Chase
- 109 Canterbury
- 110 Cardiff East
- 111 Cardiff North
- 112 Cardiff South and Penarth
- 113 Cardiff West
- 114 Carlisle
- 115 Carshalton and Wallington
- 116 Castle Point
- 117 Central Ayrshire
- 118 Central Devon
- 119 Central Suffolk and North Ipswich
- 120 Ceredigion Preseli
- 121 Chatham and Aylesford
- 122 Cheadle
- 123 Chelmsford
- 124 Chelsea and Fulham
- 125 Cheltenham
- 126 Chesham and Amersham

- 127 Chester North and Neston
- 128 Chester South and Eddisbury
- 129 Chesterfield
- 130 Chichester
- 131 Chingford and Woodford Green
- 132 Chippenham
- 133 Chipping Barnet
- 134 Chorley
- 135 Christchurch
- 136 Cities of London and Westminster
- 137 City of Durham
- 138 Clacton
- 139 Clapham and Brixton Hill
- 140 Clwyd East
- 141 Clwyd North
- 142 Coatbridge and Bellshill
- 143 Colchester
- 144 Colne Valley
- 145 Congleton
- 146 Corby and East Northamptonshire
- 147 Coventry East
- 148 Coventry North West
- 149 Coventry South
- 150 Cowdenbeath and Kirkcaldy
- 151 Cramlington and Killingworth
- 152 Crawley
- 153 Crewe and Nantwich
- 154 Croydon East
- 155 Croydon South
- 156 Croydon West
- 157 Cumbernauld and Kirkintilloch
- 158 Dagenham and Rainham
- 159 Darlington
- 160 Dartford
- 161 Daventry
- 162 Derby North
- 163 Derby South
- 164 Derbyshire Dales
- 165 Dewsbury and Batley
- 166 Didcot and Wantage
- 167 Doncaster Central
- 168 Doncaster East and the Isle of Axholme
- 169 Doncaster North
- 170 Dorking and Horley

- 171 Dover and Deal
- 172 Droitwich and Evesham
- 173 Dudley
- 174 Dulwich and West Norwood
- 175 Dumfries and Galloway
- 176 Dumfriesshire, Clydesdale and Tweeddale
- 177 Dundee Central
- 178 Dunfermline and Dollar
- 179 Dunstable and Leighton Buzzard
- 180 Dwyfor Meirionnydd
- 181 Ealing Central and Acton
- 182 Ealing North
- 183 Ealing Southall
- 184 Earley and Woodley
- 185 Easington
- 186 East Grinstead and Uckfield
- 187 East Ham
- 188 East Hampshire
- 189 East Kilbride and Strathaven
- 190 East Renfrewshire
- 191 East Surrey
- 192 East Thanet
- 193 East Wiltshire
- 194 East Worthing and Shoreham
- 195 Eastbourne
- 196 Eastleigh
- 197 Edinburgh East and Musselburgh
- 198 Edinburgh North and Leith
- 199 Edinburgh South
- 200 Edinburgh South West
- 201 Edinburgh West
- 202 Edmonton and Winchmore Hill
- 203 Ellesmere Port and Bromborough
- 204 Eltham and Chislehurst
- 205 Ely and East Cambridgeshire
- 206 Enfield North
- 207 Epping Forest
- 208 Epsom and Ewell
- 209 Erewash
- 210 Erith and Thamesmead
- 211 Esher and Walton
- 212 Exeter
- 213 Exmouth and Exeter East
- 214 Falkirk

- 215 Fareham and Waterlooville
- 216 Farnham and Bordon
- 217 Faversham and Mid Kent
- 218 Feltham and Heston
- 219 Filton and Bradley Stoke
- 220 Finchley and Golders Green
- 221 Folkestone and Hythe
- 222 Forest of Dean
- 223 Frome and East Somerset
- 224 Fylde
- 225 Gainsborough
- 226 Gateshead Central and Whickham
- 227 Gedling
- 228 Gillingham and Rainham
- 229 Glasgow East
- 230 Glasgow North
- 231 Glasgow North East
- 232 Glasgow South
- 233 Glasgow South West
- 234 Glasgow West
- 235 Glastonbury and Somerton
- 236 Glenrothes and Mid Fife
- 237 Gloucester
- 238 Godalming and Ash
- 239 Goole and Pocklington
- 240 Gordon and Buchan
- 241 Gorton and Denton
- 242 Gosport
- 243 Gower
- 244 Grantham and Bourne
- 245 Gravesham
- 246 Great Grimsby and Cleethorpes
- 247 Great Yarmouth
- 248 Greenwich and Woolwich
- 249 Guildford
- 250 Hackney North and Stoke Newington
- 251 Hackney South and Shoreditch
- 252 Halesowen
- 253 Halifax
- 254 Hamble Valley
- 255 Hamilton and Clyde Valley
- 256 Hammersmith and Chiswick
- 257 Hampstead and Highgate
- 258 Harborough, Oadby and Wigston

- 259 Harlow
- 260 Harpenden and Berkhamsted
- 261 Harrogate and Knaresborough
- 262 Harrow East
- 263 Harrow West
- 264 Hartlepool
- 265 Harwich and North Essex
- 266 Hastings and Rye
- 267 Havant
- 268 Hayes and Harlington
- 269 Hazel Grove
- 270 Hemel Hempstead
- 271 Hendon
- 272 Henley and Thame
- 273 Hereford and South Herefordshire
- 274 Herne Bay and Sandwich
- 275 Hertford and Stortford
- 276 Hertsmere
- 277 Hexham
- 278 Heywood and Middleton North
- 279 High Peak
- 280 Hinckley and Bosworth
- 281 Hitchin
- 282 Holborn and St Pancras
- 283 Honiton and Sidmouth
- 284 Hornchurch and Upminster
- 285 Hornsey and Friern Barnet
- 286 Horsham
- 287 Houghton and Sunderland South
- 288 Hove and Portslade
- 289 Huddersfield
- 290 Huntingdon
- 291 Hyndburn
- 292 Ilford North
- 293 Ilford South
- 294 Inverclyde and Renfrewshire West
- 295 Inverness, Skye and West Ross-shire
- 296 Ipswich
- 297 Isle of Wight East
- 298 Isle of Wight West
- 299 Islington North
- 300 Islington South and Finsbury
- 301 Jarrow and Gateshead East
- 302 Keighley and Ilkley

- 303 Kenilworth and Southam
- 304 Kensington and Bayswater
- 305 Kettering
- 306 Kilmarnock and Loudoun
- 307 Kingston and Surbiton
- 308 Kingston upon Hull East
- 309 Kingston upon Hull North and Cottingham
- 310 Kingston upon Hull West and Haltemprice
- 311 Kingswinford and South Staffordshire
- 312 Knowsley
- 313 Lancaster and Wyre
- 314 Leeds Central and Headingley
- 315 Leeds East
- 316 Leeds North East
- 317 Leeds North West
- 318 Leeds South
- 319 Leeds South West and Morley
- 320 Leeds West and Pudsey
- 321 Leicester East
- 322 Leicester South
- 323 Leicester West
- 324 Leigh and Atherton
- 325 Lewes
- 326 Lewisham East
- 327 Lewisham North
- 328 Lewisham West and East Dulwich
- 329 Leyton and Wanstead
- 330 Lichfield
- 331 Lincoln
- 332 Liverpool Garston
- 333 Liverpool Riverside
- 334 Liverpool Walton
- 335 Liverpool Wavertree
- 336 Liverpool West Derby
- 337 Livingston
- 338 Llanelli
- 339 Lothian East
- 340 Loughborough
- 341 Louth and Horncastle
- 342 Lowestoft
- 343 Luton North
- 344 Luton South and South Bedfordshire
- 345 Macclesfield
- 346 Maidenhead

- 347 Maidstone and Malling
- 348 Makerfield
- 349 Maldon
- 350 Manchester Central
- 351 Manchester Rusholme
- 352 Manchester Withington
- 353 Mansfield
- 354 Melksham and Devizes
- 355 Melton and Syston
- 356 Meriden and Solihull East
- 357 Merthyr Tydfil and Aberdare
- 358 Mid and South Pembrokeshire
- 359 Mid Bedfordshire
- 360 Mid Buckinghamshire
- 361 Mid Cheshire
- 362 Mid Derbyshire
- 363 Mid Dorset and North Poole
- 364 Mid Dunbartonshire
- 365 Mid Leicestershire
- 366 Mid Norfolk
- 367 Mid Sussex
- 368 Middlesbrough and Thornaby East
- 369 Middlesbrough South and East Cleveland
- 370 Midlothian
- 371 Milton Keynes Central
- 372 Milton Keynes North
- 373 Mitcham and Morden
- 374 Monmouthshire
- 375 Montgomeryshire and Glyndwr
- 376 Moray West, Nairn and Strathspey
- 377 Morecambe and Lunesdale
- 378 Motherwell, Wishaw and Carluke
- 379 Na h-Eileanan an Iar
- 380 Neath and Swansea East
- 381 New Forest East
- 382 New Forest West
- 383 Newark
- 384 Newbury
- 385 Newcastle upon Tyne Central and West
- 386 Newcastle upon Tyne East and Wallsend
- 387 Newcastle upon Tyne North
- 388 Newcastle-under-Lyme
- 389 Newport East
- 390 Newport West and Islwyn

- 391 Newton Abbot
- 392 Newton Aycliffe and Spennymoor
- 393 Normanton and Hemsworth
- 394 North Ayrshire and Arran
- 395 North Bedfordshire
- 396 North Cornwall
- 397 North Cotswolds
- 398 North Devon
- 399 North Dorset
- 400 North Durham
- 401 North East Cambridgeshire
- 402 North East Derbyshire
- 403 North East Fife
- 404 North East Hampshire
- 405 North East Hertfordshire
- 406 North East Somerset and Hanham
- 407 North Herefordshire
- 408 North Norfolk
- 409 North Northumberland
- 410 North Shropshire
- 411 North Somerset
- 412 North Warwickshire and Bedworth
- 413 North West Cambridgeshire
- 414 North West Essex
- 415 North West Hampshire
- 416 North West Leicestershire
- 417 North West Norfolk
- 418 Northampton North
- 419 Northampton South
- 420 Norwich North
- 421 Norwich South
- 422 Nottingham East
- 423 Nottingham North and Kimberley
- 424 Nottingham South
- 425 Nuneaton
- 426 Old Bexley and Sidcup
- 427 Oldham East and Saddleworth
- 428 Oldham West, Chadderton and Royton
- 429 Orkney and Shetland
- 430 Orpington
- 431 Ossett and Denby Dale
- 432 Oxford East
- 433 Oxford West and Abingdon
- 434 Paisley and Renfrewshire North

- 435 Paisley and Renfrewshire South
- 436 Peckham
- 437 Pendle and Clitheroe
- 438 Penistone and Stocksbridge
- 439 Penrith and Solway
- 440 Perth and Kinross-shire
- 441 Peterborough
- 442 Plymouth Moor View
- 443 Plymouth Sutton and Devonport
- 444 Pontefract, Castleford and Knottingley
- 445 Pontypridd
- 446 Poole
- 447 Poplar and Limehouse
- 448 Portsmouth North
- 449 Portsmouth South
- 450 Preston
- 451 Putney
- 452 Queen's Park and Maida Vale
- 453 Rawmarsh and Conisbrough
- 454 Rayleigh and Wickford
- 455 Reading Central
- 456 Reading West and Mid Berkshire
- 457 Redcar
- 458 Redditch
- 459 Reigate
- 460 Rhondda and Ogmore
- 461 Ribble Valley
- 462 Richmond and Northallerton
- 463 Richmond Park
- 464 Rochdale
- 465 Rochester and Strood
- 466 Romford
- 467 Romsey and Southampton North
- 468 Rossendale and Darwen
- 469 Rother Valley
- 470 Rotherham
- 471 Rugby
- 472 Ruislip, Northwood and Pinner
- 473 Runcorn and Helsby
- 474 Runnymede and Weybridge
- 475 Rushcliffe
- 476 Rutherglen
- 477 Rutland and Stamford
- 478 Salford

- 479 Salisbury
- 480 Scarborough and Whitby
- 481 Scunthorpe
- 482 Sefton Central
- 483 Selby
- 484 Sevenoaks
- 485 Sheffield Brightside and Hillsborough
- 486 Sheffield Central
- 487 Sheffield Hallam
- 488 Sheffield Heeley
- 489 Sheffield South East
- 490 Sherwood Forest
- 491 Shipley
- 492 Shrewsbury
- 493 Sittingbourne and Sheppey
- 494 Skipton and Ripon
- 495 Sleaford and North Hykeham
- 496 Slough
- 497 Smethwick
- 498 Solihull West and Shirley
- 499 South Basildon and East Thurrock
- 500 South Cambridgeshire
- 501 South Cotswolds
- 502 South Derbyshire
- 503 South Devon
- 504 South Dorset
- 505 South East Cornwall
- 506 South Holland and The Deepings
- 507 South Leicestershire
- 508 South Norfolk
- 509 South Northamptonshire
- 510 South Ribble
- 511 South Shields
- 512 South Shropshire
- 513 South Suffolk
- 514 South West Devon
- 515 South West Hertfordshire
- 516 South West Norfolk
- 517 South West Wiltshire
- 518 Southampton Itchen
- 519 Southampton Test
- 520 Southend East and Rochford
- 521 Southend West and Leigh
- 522 Southgate and Wood Green

- 523 Southport
- 524 Spelthorne
- 525 Spen Valley
- 526 St Albans
- 527 St Austell and Newquay
- 528 St Helens North
- 529 St Helens South and Whiston
- 530 St Ives
- 531 St Neots and Mid Cambridgeshire
- 532 Stafford
- 533 Staffordshire Moorlands
- 534 Stalybridge and Hyde
- 535 Stevenage
- 536 Stirling and Strathallan
- 537 Stockport
- 538 Stockton North
- 539 Stockton West
- 540 Stoke-on-Trent Central
- 541 Stoke-on-Trent North
- 542 Stoke-on-Trent South
- 543 Stone, Great Wyrley and Penkridge
- 544 Stourbridge
- 545 Stratford and Bow
- 546 Stratford-on-Avon
- 547 Streatham and Croydon North
- 548 Stretford and Urmston
- 549 Stroud
- 550 Suffolk Coastal
- 551 Sunderland Central
- 552 Surrey Heath
- 553 Sussex Weald
- 554 Sutton and Cheam
- 555 Sutton Coldfield
- 556 Swansea West
- 557 Swindon North
- 558 Swindon South
- 559 Tamworth
- 560 Tatton
- 561 Taunton and Wellington
- 562 Telford
- 563 Tewkesbury
- 564 The Wrekin
- 565 Thirsk and Malton
- 566 Thornbury and Yate

- 567 Thurrock
- 568 Tipton and Wednesbury
- 569 Tiverton and Minehead
- 570 Tonbridge
- 571 Tooting
- 572 Torbay
- 573 Torfaen
- 574 Torridge and Tavistock
- 575 Tottenham
- 576 Truro and Falmouth
- 577 Tunbridge Wells
- 578 Twickenham
- 579 Tynemouth
- 580 Uxbridge and South Ruislip
- 581 Vale of Glamorgan
- 582 Vauxhall and Camberwell Green
- 583 Wakefield and Rothwell
- 584 Wallasey
- 585 Walsall and Bloxwich
- 586 Walthamstow
- 587 Warrington North
- 588 Warrington South
- 589 Warwick and Leamington
- 590 Washington and Gateshead South
- 591 Watford
- 592 Waveney Valley
- 593 Weald of Kent
- 594 Wellingborough and Rushden
- 595 Wells and Mendip Hills
- 596 Welwyn Hatfield
- 597 West Aberdeenshire and Kincardine
- 598 West Bromwich
- 599 West Dorset
- 600 West Dunbartonshire
- 601 West Ham and Beckton
- 602 West Lancashire
- 603 West Suffolk
- 604 West Worcestershire
- 605 Westmorland and Lonsdale
- 606 Weston-super-Mare
- 607 Wetherby and Easingwold
- 608 Whitehaven and Workington
- 609 Widnes and Halewood
- 610 Wigan

- 611 Wimbledon
- 612 Winchester
- 613 Windsor
- 614 Wirral West
- 615 Witham
- 616 Witney
- 617 Woking
- 618 Wokingham
- 619 Wolverhampton North East
- 620 Wolverhampton South East
- 621 Wolverhampton West
- 622 Worcester
- 623 Worsley and Eccles
- 624 Worthing West
- 625 Wrexham
- 626 Wycombe
- 627 Wyre Forest
- 628 Wythenshawe and Sale East
- 629 Yeovil
- 630 Ynys Mon
- 631 York Central
- 632 York Outer

# Changelog

This section records the significant changes made to the British Election Study Internet Panel for each version, starting with version 24.0.

## Version 24.0

#### **Datafixes**

- Ensured maximum completeness of geographic variables at each wave, drawing on profiles data and survey data where this is missing
- Added ONS codes for both Westminster Parliamentary Constituency (pcon\_code) and Local Authority (oslaua code) to help with merges with other data sources
- Condensed education/p\_education and edlevel/p\_edlevel variables down to one variable each, prioritising survey data and supplementing this with Profiles data where unavailable
- Corrected some missing rows in wave 2 and 3 attributable to respondents being under-18 (and added an under-18 indicator variable for each wave to help filter these respondents)
- Combined the following occupational variables as topups where appropriate: workingStatus, prevJob, selfOccStatus, selfOccStatusLast, selfOccSupervise, selfOccSuperviseLast, selfOccOrgSizeLast, selfOccEmployees, selfOccEmployeesLast, selfNumEmployees, selfNumEmployeesLast
- Added combined parental occupation and education topup variables (parentOccStatus parentOccSupervise parentOccEmployees parentNumEmployees parentOccOrgSize

parentEducation)

- Merged parental vote topup variables for W20, W22 and W23 (motherVote and fatherVote)
- Added ageW9 to the panel file
- Corrected some miscoding of pccVote and happyEULeave variables
- Fixed coding of DKs in smallEmergency2 variable
- Fixed small miscoding of p\_country\_birth
- Dropped xsexualityW10 as supplanted by p\_sexualityW10
- Merged renationaliseRail topup question in W12 to create renationaliseRailW11W12
- Corrected coding of DKs in EconImpactW23 variables
- Added homenorm variable to both datafile and documentation.

#### MII

- Added coded MII up to W24
- Recoded some MII responses from previous waves to ensure consistency across coders (and added previous MII coding to legacy file)
- Changed MII collapse coding to put living costs in economy not inequality and added collpased categories for new post-W20 codes

#### Labelling

- Improved value and variable labelling throughout, by systematically identifying variables with missing value and variable labels
- Clarified value labels for euRefVoteAfter and scotReferendumIntention
- Created a single JACSsubjectW19 variable with value labels

### **Documentation**

- Included much more detail on MII coding in documentation
- Updated retention statistics for wave 21 onwards to be in a consistent format with previous waves
- Added p\_hh\_children to documentation

## Version 25.0

#### **Datafixes**

- Added housing wealth variables (homeOwn2W23 buyHouseYearW23 homeFinanceW23 inheritMoneyW23 inheritChangeCircsW23 homeOwn2W25 homeFinanceW25 inheritMoneyW25 inheritChangeCircsW25).
- Ensured maximum completeness of p\_gender and p\_socgrade variables at each wave, drawing on profiles data and survey data where this is missing.
- Corrected the string file to restrict it to only include string variables

## Labelling

• Fixed labelling issue with winConstituencyIndW17 and winConstituencyIndW18 – this was labelled as UKIP but should have been an independent candidate.

#### **Documentation**

- Added p\_education, p\_edlevel, and p\_edlevelUni to the documentation.
- Logged problem with mansfieldMayorW25 question wording in the documentation.

## Version 25.2

#### **Datafixes**

- Added immigEcon back to wave 21
- Resolved the incorrect ages displaying for 11 respondents in the panel
- Added ns sec and ns sec analytic top-up information for waves W10-W15
- Recorded change of p\_oslaua to oslaua in the documentation
- Recorded change in labelling of p\_eurefvote variable in the documentation

## Version 29.0

#### **Datafixes**

• Five defunct constituencies located in the Scottish constituencies, listed below. These are coded as missing for now, but we will resolve in a future update.

S14000006 - old pano Ayr, Carrick and Cumnock

S14000008 - old pano Berwickshire, Roxburgh and Selkirk

S14000010 - old pano Central Ayrshire

S14000040 - old pano Kilmarnock and Loudoun

S14000058 - old pano West Aberdeenshire and Kincardine